

Global Indoor Sports Flooring Market Growth 2024-2030

https://marketpublishers.com/r/GE778A660D97EN.html

Date: March 2024

Pages: 154

Price: US\$ 3,660.00 (Single User License)

ID: GE778A660D97EN

Abstracts

The report requires updating with new data and is sent in 48 hours after order is placed.

According to our LPI (LP Information) latest study, the global Indoor Sports Flooring market size was valued at US\$ 1980.1 million in 2023. With growing demand in downstream market, the Indoor Sports Flooring is forecast to a readjusted size of US\$ 2738.4 million by 2030 with a CAGR of 4.7% during review period.

The research report highlights the growth potential of the global Indoor Sports Flooring market. Indoor Sports Flooring are expected to show stable growth in the future market. However, product differentiation, reducing costs, and supply chain optimization remain crucial for the widespread adoption of Indoor Sports Flooring. Market players need to invest in research and development, forge strategic partnerships, and align their offerings with evolving consumer preferences to capitalize on the immense opportunities presented by the Indoor Sports Flooring market.

Sports Flooring is a kind of extremely durable and economical to maintain flooring, it providing a surface on which multiple actions, such as running, walking, and jumping—are all comfortable and safe.

Key Features:

The report on Indoor Sports Flooring market reflects various aspects and provide valuable insights into the industry.

Market Size and Growth: The research report provide an overview of the current size and growth of the Indoor Sports Flooring market. It may include historical data, market



segmentation by Type (e.g., PVC Sports Flooring, Wood Sports Flooring), and regional breakdowns.

Market Drivers and Challenges: The report can identify and analyse the factors driving the growth of the Indoor Sports Flooring market, such as government regulations, environmental concerns, technological advancements, and changing consumer preferences. It can also highlight the challenges faced by the industry, including infrastructure limitations, range anxiety, and high upfront costs.

Competitive Landscape: The research report provides analysis of the competitive landscape within the Indoor Sports Flooring market. It includes profiles of key players, their market share, strategies, and product offerings. The report can also highlight emerging players and their potential impact on the market.

Technological Developments: The research report can delve into the latest technological developments in the Indoor Sports Flooring industry. This include advancements in Indoor Sports Flooring technology, Indoor Sports Flooring new entrants, Indoor Sports Flooring new investment, and other innovations that are shaping the future of Indoor Sports Flooring.

Downstream Procumbent Preference: The report can shed light on customer procumbent behaviour and adoption trends in the Indoor Sports Flooring market. It includes factors influencing customer 'purchasing decisions, preferences for Indoor Sports Flooring product.

Government Policies and Incentives: The research report analyse the impact of government policies and incentives on the Indoor Sports Flooring market. This may include an assessment of regulatory frameworks, subsidies, tax incentives, and other measures aimed at promoting Indoor Sports Flooring market. The report also evaluates the effectiveness of these policies in driving market growth.

Environmental Impact and Sustainability: The research report assess the environmental impact and sustainability aspects of the Indoor Sports Flooring market.

Market Forecasts and Future Outlook: Based on the analysis conducted, the research report provide market forecasts and outlook for the Indoor Sports Flooring industry. This includes projections of market size, growth rates, regional trends, and predictions on technological advancements and policy developments.



Recommendations and Opportunities: The report conclude with recommendations for industry stakeholders, policymakers, and investors. It highlights potential opportunities for market players to capitalize on emerging trends, overcome challenges, and contribute to the growth and development of the Indoor Sports Flooring market.

Market Segmentation:

Indoor Sports Flooring market is split by Type and by Application. For the period 2019-2030, the growth among segments provides accurate calculations and forecasts for consumption value by Type, and by Application in terms of volume and value.

by Material

PVC Sports Flooring

Wood Sports Flooring

Engineered Flooring

Others

by Sports

Basketball

Handball

Badminton


Segmentation by application

Sports Arena

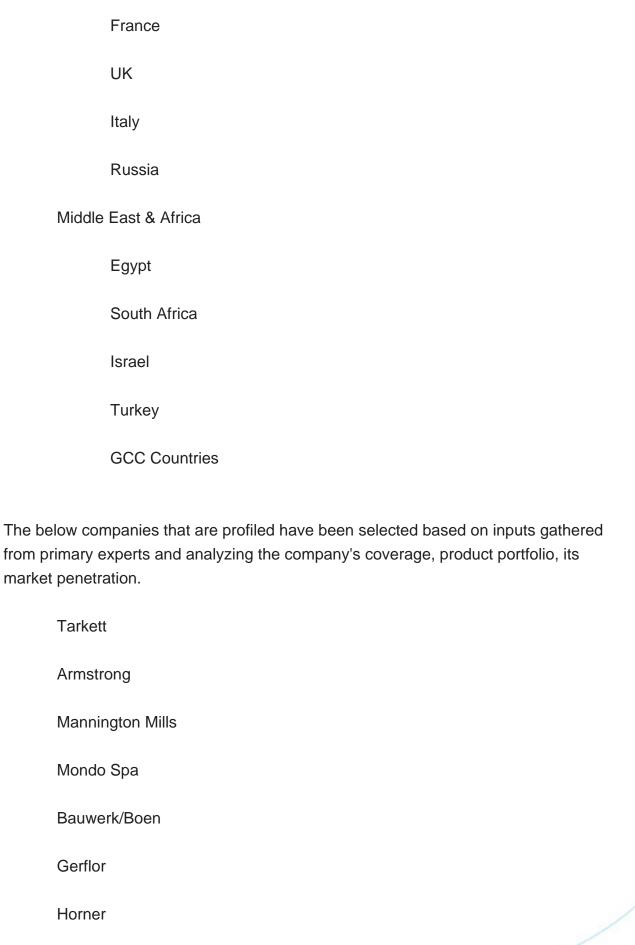
Squash

Table Tennis

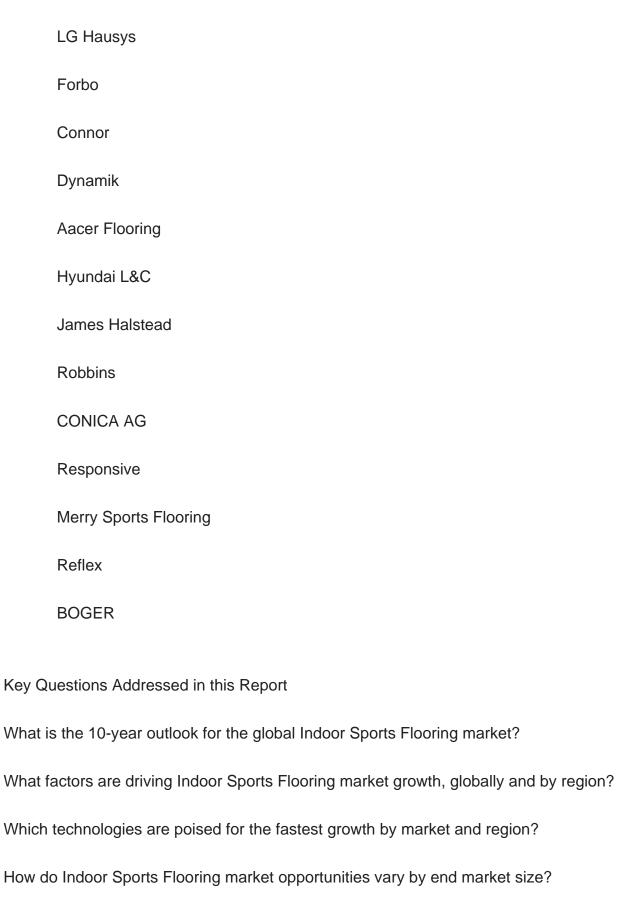












Global Indoor Sports Flooring Market Growth 2024-2030

How does Indoor Sports Flooring break out type, application?



Contents

1 SCOPE OF THE REPORT

- 1.1 Market Introduction
- 1.2 Years Considered
- 1.3 Research Objectives
- 1.4 Market Research Methodology
- 1.5 Research Process and Data Source
- 1.6 Economic Indicators
- 1.7 Currency Considered
- 1.8 Market Estimation Caveats

2 EXECUTIVE SUMMARY

- 2.1 World Market Overview
 - 2.1.1 Global Indoor Sports Flooring Annual Sales 2019-2030
- 2.1.2 World Current & Future Analysis for Indoor Sports Flooring by Geographic Region, 2019, 2023 & 2030
- 2.1.3 World Current & Future Analysis for Indoor Sports Flooring by Country/Region, 2019, 2023 & 2030
- 2.2 Indoor Sports Flooring Segment by Type
 - 2.2.1 PVC Sports Flooring
 - 2.2.2 Wood Sports Flooring
 - 2.2.3 Engineered Flooring
 - 2.2.4 Others
- 2.3 Indoor Sports Flooring Sales by Type
 - 2.3.1 Global Indoor Sports Flooring Sales Market Share by Type (2019-2024)
 - 2.3.2 Global Indoor Sports Flooring Revenue and Market Share by Type (2019-2024)
 - 2.3.3 Global Indoor Sports Flooring Sale Price by Type (2019-2024)
- 2.4 Indoor Sports Flooring Segment by Application
 - 2.4.1 Sports Arena
 - 2.4.2 School/Gym Halls
 - 2.4.3 Fitness Centers
 - 2.4.4 Dance Centers
 - 2.4.5 Others
- 2.5 Indoor Sports Flooring Sales by Application
- 2.5.1 Global Indoor Sports Flooring Sale Market Share by Application (2019-2024)
- 2.5.2 Global Indoor Sports Flooring Revenue and Market Share by Application



(2019-2024)

2.5.3 Global Indoor Sports Flooring Sale Price by Application (2019-2024)

3 GLOBAL INDOOR SPORTS FLOORING BY COMPANY

- 3.1 Global Indoor Sports Flooring Breakdown Data by Company
- 3.1.1 Global Indoor Sports Flooring Annual Sales by Company (2019-2024)
- 3.1.2 Global Indoor Sports Flooring Sales Market Share by Company (2019-2024)
- 3.2 Global Indoor Sports Flooring Annual Revenue by Company (2019-2024)
 - 3.2.1 Global Indoor Sports Flooring Revenue by Company (2019-2024)
 - 3.2.2 Global Indoor Sports Flooring Revenue Market Share by Company (2019-2024)
- 3.3 Global Indoor Sports Flooring Sale Price by Company
- 3.4 Key Manufacturers Indoor Sports Flooring Producing Area Distribution, Sales Area, Product Type
 - 3.4.1 Key Manufacturers Indoor Sports Flooring Product Location Distribution
 - 3.4.2 Players Indoor Sports Flooring Products Offered
- 3.5 Market Concentration Rate Analysis
 - 3.5.1 Competition Landscape Analysis
 - 3.5.2 Concentration Ratio (CR3, CR5 and CR10) & (2019-2024)
- 3.6 New Products and Potential Entrants
- 3.7 Mergers & Acquisitions, Expansion

4 WORLD HISTORIC REVIEW FOR INDOOR SPORTS FLOORING BY GEOGRAPHIC REGION

- 4.1 World Historic Indoor Sports Flooring Market Size by Geographic Region (2019-2024)
 - 4.1.1 Global Indoor Sports Flooring Annual Sales by Geographic Region (2019-2024)
- 4.1.2 Global Indoor Sports Flooring Annual Revenue by Geographic Region (2019-2024)
- 4.2 World Historic Indoor Sports Flooring Market Size by Country/Region (2019-2024)
 - 4.2.1 Global Indoor Sports Flooring Annual Sales by Country/Region (2019-2024)
- 4.2.2 Global Indoor Sports Flooring Annual Revenue by Country/Region (2019-2024)
- 4.3 Americas Indoor Sports Flooring Sales Growth
- 4.4 APAC Indoor Sports Flooring Sales Growth
- 4.5 Europe Indoor Sports Flooring Sales Growth
- 4.6 Middle East & Africa Indoor Sports Flooring Sales Growth

5 AMERICAS



- 5.1 Americas Indoor Sports Flooring Sales by Country
 - 5.1.1 Americas Indoor Sports Flooring Sales by Country (2019-2024)
 - 5.1.2 Americas Indoor Sports Flooring Revenue by Country (2019-2024)
- 5.2 Americas Indoor Sports Flooring Sales by Type
- 5.3 Americas Indoor Sports Flooring Sales by Application
- 5.4 United States
- 5.5 Canada
- 5.6 Mexico
- 5.7 Brazil

6 APAC

- 6.1 APAC Indoor Sports Flooring Sales by Region
 - 6.1.1 APAC Indoor Sports Flooring Sales by Region (2019-2024)
- 6.1.2 APAC Indoor Sports Flooring Revenue by Region (2019-2024)
- 6.2 APAC Indoor Sports Flooring Sales by Type
- 6.3 APAC Indoor Sports Flooring Sales by Application
- 6.4 China
- 6.5 Japan
- 6.6 South Korea
- 6.7 Southeast Asia
- 6.8 India
- 6.9 Australia
- 6.10 China Taiwan

7 EUROPE

- 7.1 Europe Indoor Sports Flooring by Country
 - 7.1.1 Europe Indoor Sports Flooring Sales by Country (2019-2024)
 - 7.1.2 Europe Indoor Sports Flooring Revenue by Country (2019-2024)
- 7.2 Europe Indoor Sports Flooring Sales by Type
- 7.3 Europe Indoor Sports Flooring Sales by Application
- 7.4 Germany
- 7.5 France
- 7.6 UK
- 7.7 Italy
- 7.8 Russia



8 MIDDLE EAST & AFRICA

- 8.1 Middle East & Africa Indoor Sports Flooring by Country
 - 8.1.1 Middle East & Africa Indoor Sports Flooring Sales by Country (2019-2024)
 - 8.1.2 Middle East & Africa Indoor Sports Flooring Revenue by Country (2019-2024)
- 8.2 Middle East & Africa Indoor Sports Flooring Sales by Type
- 8.3 Middle East & Africa Indoor Sports Flooring Sales by Application
- 8.4 Egypt
- 8.5 South Africa
- 8.6 Israel
- 8.7 Turkey
- 8.8 GCC Countries

9 MARKET DRIVERS, CHALLENGES AND TRENDS

- 9.1 Market Drivers & Growth Opportunities
- 9.2 Market Challenges & Risks
- 9.3 Industry Trends

10 MANUFACTURING COST STRUCTURE ANALYSIS

- 10.1 Raw Material and Suppliers
- 10.2 Manufacturing Cost Structure Analysis of Indoor Sports Flooring
- 10.3 Manufacturing Process Analysis of Indoor Sports Flooring
- 10.4 Industry Chain Structure of Indoor Sports Flooring

11 MARKETING, DISTRIBUTORS AND CUSTOMER

- 11.1 Sales Channel
 - 11.1.1 Direct Channels
 - 11.1.2 Indirect Channels
- 11.2 Indoor Sports Flooring Distributors
- 11.3 Indoor Sports Flooring Customer

12 WORLD FORECAST REVIEW FOR INDOOR SPORTS FLOORING BY GEOGRAPHIC REGION

- 12.1 Global Indoor Sports Flooring Market Size Forecast by Region
- 12.1.1 Global Indoor Sports Flooring Forecast by Region (2025-2030)



- 12.1.2 Global Indoor Sports Flooring Annual Revenue Forecast by Region (2025-2030)
- 12.2 Americas Forecast by Country
- 12.3 APAC Forecast by Region
- 12.4 Europe Forecast by Country
- 12.5 Middle East & Africa Forecast by Country
- 12.6 Global Indoor Sports Flooring Forecast by Type
- 12.7 Global Indoor Sports Flooring Forecast by Application

13 KEY PLAYERS ANALYSIS

- 13.1 Tarkett
- 13.1.1 Tarkett Company Information
- 13.1.2 Tarkett Indoor Sports Flooring Product Portfolios and Specifications
- 13.1.3 Tarkett Indoor Sports Flooring Sales, Revenue, Price and Gross Margin (2019-2024)
 - 13.1.4 Tarkett Main Business Overview
 - 13.1.5 Tarkett Latest Developments
- 13.2 Armstrong
 - 13.2.1 Armstrong Company Information
 - 13.2.2 Armstrong Indoor Sports Flooring Product Portfolios and Specifications
- 13.2.3 Armstrong Indoor Sports Flooring Sales, Revenue, Price and Gross Margin (2019-2024)
 - 13.2.4 Armstrong Main Business Overview
 - 13.2.5 Armstrong Latest Developments
- 13.3 Mannington Mills
 - 13.3.1 Mannington Mills Company Information
- 13.3.2 Mannington Mills Indoor Sports Flooring Product Portfolios and Specifications
- 13.3.3 Mannington Mills Indoor Sports Flooring Sales, Revenue, Price and Gross Margin (2019-2024)
 - 13.3.4 Mannington Mills Main Business Overview
 - 13.3.5 Mannington Mills Latest Developments
- 13.4 Mondo Spa
 - 13.4.1 Mondo Spa Company Information
 - 13.4.2 Mondo Spa Indoor Sports Flooring Product Portfolios and Specifications
- 13.4.3 Mondo Spa Indoor Sports Flooring Sales, Revenue, Price and Gross Margin (2019-2024)
 - 13.4.4 Mondo Spa Main Business Overview
 - 13.4.5 Mondo Spa Latest Developments



- 13.5 Bauwerk/Boen
 - 13.5.1 Bauwerk/Boen Company Information
 - 13.5.2 Bauwerk/Boen Indoor Sports Flooring Product Portfolios and Specifications
- 13.5.3 Bauwerk/Boen Indoor Sports Flooring Sales, Revenue, Price and Gross Margin (2019-2024)
 - 13.5.4 Bauwerk/Boen Main Business Overview
- 13.5.5 Bauwerk/Boen Latest Developments
- 13.6 Gerflor
 - 13.6.1 Gerflor Company Information
 - 13.6.2 Gerflor Indoor Sports Flooring Product Portfolios and Specifications
- 13.6.3 Gerflor Indoor Sports Flooring Sales, Revenue, Price and Gross Margin (2019-2024)
 - 13.6.4 Gerflor Main Business Overview
 - 13.6.5 Gerflor Latest Developments
- 13.7 Horner
 - 13.7.1 Horner Company Information
 - 13.7.2 Horner Indoor Sports Flooring Product Portfolios and Specifications
- 13.7.3 Horner Indoor Sports Flooring Sales, Revenue, Price and Gross Margin (2019-2024)
 - 13.7.4 Horner Main Business Overview
 - 13.7.5 Horner Latest Developments
- 13.8 LG Hausys
 - 13.8.1 LG Hausys Company Information
 - 13.8.2 LG Hausys Indoor Sports Flooring Product Portfolios and Specifications
- 13.8.3 LG Hausys Indoor Sports Flooring Sales, Revenue, Price and Gross Margin (2019-2024)
 - 13.8.4 LG Hausys Main Business Overview
 - 13.8.5 LG Hausys Latest Developments
- 13.9 Forbo
 - 13.9.1 Forbo Company Information
 - 13.9.2 Forbo Indoor Sports Flooring Product Portfolios and Specifications
- 13.9.3 Forbo Indoor Sports Flooring Sales, Revenue, Price and Gross Margin (2019-2024)
 - 13.9.4 Forbo Main Business Overview
 - 13.9.5 Forbo Latest Developments
- 13.10 Connor
 - 13.10.1 Connor Company Information
 - 13.10.2 Connor Indoor Sports Flooring Product Portfolios and Specifications
- 13.10.3 Connor Indoor Sports Flooring Sales, Revenue, Price and Gross Margin



(2019-2024)

- 13.10.4 Connor Main Business Overview
- 13.10.5 Connor Latest Developments
- 13.11 Dynamik
- 13.11.1 Dynamik Company Information
- 13.11.2 Dynamik Indoor Sports Flooring Product Portfolios and Specifications
- 13.11.3 Dynamik Indoor Sports Flooring Sales, Revenue, Price and Gross Margin (2019-2024)
 - 13.11.4 Dynamik Main Business Overview
 - 13.11.5 Dynamik Latest Developments
- 13.12 Aacer Flooring
 - 13.12.1 Aacer Flooring Company Information
 - 13.12.2 Aacer Flooring Indoor Sports Flooring Product Portfolios and Specifications
- 13.12.3 Aacer Flooring Indoor Sports Flooring Sales, Revenue, Price and Gross Margin (2019-2024)
 - 13.12.4 Aacer Flooring Main Business Overview
 - 13.12.5 Aacer Flooring Latest Developments
- 13.13 Hyundai L&C
 - 13.13.1 Hyundai L&C Company Information
 - 13.13.2 Hyundai L&C Indoor Sports Flooring Product Portfolios and Specifications
- 13.13.3 Hyundai L&C Indoor Sports Flooring Sales, Revenue, Price and Gross Margin (2019-2024)
 - 13.13.4 Hyundai L&C Main Business Overview
 - 13.13.5 Hyundai L&C Latest Developments
- 13.14 James Halstead
 - 13.14.1 James Halstead Company Information
 - 13.14.2 James Halstead Indoor Sports Flooring Product Portfolios and Specifications
- 13.14.3 James Halstead Indoor Sports Flooring Sales, Revenue, Price and Gross Margin (2019-2024)
 - 13.14.4 James Halstead Main Business Overview
 - 13.14.5 James Halstead Latest Developments
- 13.15 Robbins
 - 13.15.1 Robbins Company Information
 - 13.15.2 Robbins Indoor Sports Flooring Product Portfolios and Specifications
- 13.15.3 Robbins Indoor Sports Flooring Sales, Revenue, Price and Gross Margin (2019-2024)
 - 13.15.4 Robbins Main Business Overview
 - 13.15.5 Robbins Latest Developments
- 13.16 CONICA AG



- 13.16.1 CONICA AG Company Information
- 13.16.2 CONICA AG Indoor Sports Flooring Product Portfolios and Specifications
- 13.16.3 CONICA AG Indoor Sports Flooring Sales, Revenue, Price and Gross Margin (2019-2024)
 - 13.16.4 CONICA AG Main Business Overview
 - 13.16.5 CONICA AG Latest Developments
- 13.17 Responsive
 - 13.17.1 Responsive Company Information
 - 13.17.2 Responsive Indoor Sports Flooring Product Portfolios and Specifications
- 13.17.3 Responsive Indoor Sports Flooring Sales, Revenue, Price and Gross Margin (2019-2024)
 - 13.17.4 Responsive Main Business Overview
 - 13.17.5 Responsive Latest Developments
- 13.18 Merry Sports Flooring
 - 13.18.1 Merry Sports Flooring Company Information
- 13.18.2 Merry Sports Flooring Indoor Sports Flooring Product Portfolios and Specifications
- 13.18.3 Merry Sports Flooring Indoor Sports Flooring Sales, Revenue, Price and Gross Margin (2019-2024)
 - 13.18.4 Merry Sports Flooring Main Business Overview
 - 13.18.5 Merry Sports Flooring Latest Developments
- 13.19 Reflex
 - 13.19.1 Reflex Company Information
 - 13.19.2 Reflex Indoor Sports Flooring Product Portfolios and Specifications
- 13.19.3 Reflex Indoor Sports Flooring Sales, Revenue, Price and Gross Margin (2019-2024)
 - 13.19.4 Reflex Main Business Overview
 - 13.19.5 Reflex Latest Developments
- 13.20 BOGER
 - 13.20.1 BOGER Company Information
 - 13.20.2 BOGER Indoor Sports Flooring Product Portfolios and Specifications
- 13.20.3 BOGER Indoor Sports Flooring Sales, Revenue, Price and Gross Margin (2019-2024)
 - 13.20.4 BOGER Main Business Overview
 - 13.20.5 BOGER Latest Developments

14 RESEARCH FINDINGS AND CONCLUSION



List Of Tables

LIST OF TABLES

- Table 1. Indoor Sports Flooring Annual Sales CAGR by Geographic Region (2019, 2023 & 2030) & (\$ millions)
- Table 2. Indoor Sports Flooring Annual Sales CAGR by Country/Region (2019, 2023 & 2030) & (\$ millions)
- Table 3. Major Players of PVC Sports Flooring
- Table 4. Major Players of Wood Sports Flooring
- Table 5. Major Players of Engineered Flooring
- Table 6. Major Players of Others
- Table 7. Global Indoor Sports Flooring Sales by Type (2019-2024) & (K Sqm)
- Table 8. Global Indoor Sports Flooring Sales Market Share by Type (2019-2024)
- Table 9. Global Indoor Sports Flooring Revenue by Type (2019-2024) & (\$ million)
- Table 10. Global Indoor Sports Flooring Revenue Market Share by Type (2019-2024)
- Table 11. Global Indoor Sports Flooring Sale Price by Type (2019-2024) & (USD/Sqm)
- Table 12. Global Indoor Sports Flooring Sales by Application (2019-2024) & (K Sqm)
- Table 13. Global Indoor Sports Flooring Sales Market Share by Application (2019-2024)
- Table 14. Global Indoor Sports Flooring Revenue by Application (2019-2024)
- Table 15. Global Indoor Sports Flooring Revenue Market Share by Application (2019-2024)
- Table 16. Global Indoor Sports Flooring Sale Price by Application (2019-2024) & (USD/Sqm)
- Table 17. Global Indoor Sports Flooring Sales by Company (2019-2024) & (K Sqm)
- Table 18. Global Indoor Sports Flooring Sales Market Share by Company (2019-2024)
- Table 19. Global Indoor Sports Flooring Revenue by Company (2019-2024) (\$ Millions)
- Table 20. Global Indoor Sports Flooring Revenue Market Share by Company (2019-2024)
- Table 21. Global Indoor Sports Flooring Sale Price by Company (2019-2024) & (USD/Sqm)
- Table 22. Key Manufacturers Indoor Sports Flooring Producing Area Distribution and Sales Area
- Table 23. Players Indoor Sports Flooring Products Offered
- Table 24. Indoor Sports Flooring Concentration Ratio (CR3, CR5 and CR10) & (2019-2024)
- Table 25. New Products and Potential Entrants
- Table 26. Mergers & Acquisitions, Expansion
- Table 27. Global Indoor Sports Flooring Sales by Geographic Region (2019-2024) & (K



Sqm)

- Table 28. Global Indoor Sports Flooring Sales Market Share Geographic Region (2019-2024)
- Table 29. Global Indoor Sports Flooring Revenue by Geographic Region (2019-2024) & (\$ millions)
- Table 30. Global Indoor Sports Flooring Revenue Market Share by Geographic Region (2019-2024)
- Table 31. Global Indoor Sports Flooring Sales by Country/Region (2019-2024) & (K Sqm)
- Table 32. Global Indoor Sports Flooring Sales Market Share by Country/Region (2019-2024)
- Table 33. Global Indoor Sports Flooring Revenue by Country/Region (2019-2024) & (\$ millions)
- Table 34. Global Indoor Sports Flooring Revenue Market Share by Country/Region (2019-2024)
- Table 35. Americas Indoor Sports Flooring Sales by Country (2019-2024) & (K Sqm)
- Table 36. Americas Indoor Sports Flooring Sales Market Share by Country (2019-2024)
- Table 37. Americas Indoor Sports Flooring Revenue by Country (2019-2024) & (\$ Millions)
- Table 38. Americas Indoor Sports Flooring Revenue Market Share by Country (2019-2024)
- Table 39. Americas Indoor Sports Flooring Sales by Type (2019-2024) & (K Sqm)
- Table 40. Americas Indoor Sports Flooring Sales by Application (2019-2024) & (K Sqm)
- Table 41. APAC Indoor Sports Flooring Sales by Region (2019-2024) & (K Sqm)
- Table 42. APAC Indoor Sports Flooring Sales Market Share by Region (2019-2024)
- Table 43. APAC Indoor Sports Flooring Revenue by Region (2019-2024) & (\$ Millions)
- Table 44. APAC Indoor Sports Flooring Revenue Market Share by Region (2019-2024)
- Table 45. APAC Indoor Sports Flooring Sales by Type (2019-2024) & (K Sqm)
- Table 46. APAC Indoor Sports Flooring Sales by Application (2019-2024) & (K Sqm)
- Table 47. Europe Indoor Sports Flooring Sales by Country (2019-2024) & (K Sqm)
- Table 48. Europe Indoor Sports Flooring Sales Market Share by Country (2019-2024)
- Table 49. Europe Indoor Sports Flooring Revenue by Country (2019-2024) & (\$ Millions)
- Table 50. Europe Indoor Sports Flooring Revenue Market Share by Country (2019-2024)
- Table 51. Europe Indoor Sports Flooring Sales by Type (2019-2024) & (K Sqm)
- Table 52. Europe Indoor Sports Flooring Sales by Application (2019-2024) & (K Sqm)
- Table 53. Middle East & Africa Indoor Sports Flooring Sales by Country (2019-2024) & (K Sqm)



- Table 54. Middle East & Africa Indoor Sports Flooring Sales Market Share by Country (2019-2024)
- Table 55. Middle East & Africa Indoor Sports Flooring Revenue by Country (2019-2024) & (\$ Millions)
- Table 56. Middle East & Africa Indoor Sports Flooring Revenue Market Share by Country (2019-2024)
- Table 57. Middle East & Africa Indoor Sports Flooring Sales by Type (2019-2024) & (K Sqm)
- Table 58. Middle East & Africa Indoor Sports Flooring Sales by Application (2019-2024) & (K Sqm)
- Table 59. Key Market Drivers & Growth Opportunities of Indoor Sports Flooring
- Table 60. Key Market Challenges & Risks of Indoor Sports Flooring
- Table 61. Key Industry Trends of Indoor Sports Flooring
- Table 62. Indoor Sports Flooring Raw Material
- Table 63. Key Suppliers of Raw Materials
- Table 64. Indoor Sports Flooring Distributors List
- Table 65. Indoor Sports Flooring Customer List
- Table 66. Global Indoor Sports Flooring Sales Forecast by Region (2025-2030) & (K Sqm)
- Table 67. Global Indoor Sports Flooring Revenue Forecast by Region (2025-2030) & (\$ millions)
- Table 68. Americas Indoor Sports Flooring Sales Forecast by Country (2025-2030) & (K Sgm)
- Table 69. Americas Indoor Sports Flooring Revenue Forecast by Country (2025-2030) & (\$ millions)
- Table 70. APAC Indoor Sports Flooring Sales Forecast by Region (2025-2030) & (K Sqm)
- Table 71. APAC Indoor Sports Flooring Revenue Forecast by Region (2025-2030) & (\$ millions)
- Table 72. Europe Indoor Sports Flooring Sales Forecast by Country (2025-2030) & (K Sqm)
- Table 73. Europe Indoor Sports Flooring Revenue Forecast by Country (2025-2030) & (\$ millions)
- Table 74. Middle East & Africa Indoor Sports Flooring Sales Forecast by Country (2025-2030) & (K Sqm)
- Table 75. Middle East & Africa Indoor Sports Flooring Revenue Forecast by Country (2025-2030) & (\$ millions)
- Table 76. Global Indoor Sports Flooring Sales Forecast by Type (2025-2030) & (K Sqm)
- Table 77. Global Indoor Sports Flooring Revenue Forecast by Type (2025-2030) & (\$



Millions)

Table 78. Global Indoor Sports Flooring Sales Forecast by Application (2025-2030) & (K Sqm)

Table 79. Global Indoor Sports Flooring Revenue Forecast by Application (2025-2030) & (\$ Millions)

Table 80. Tarkett Basic Information, Indoor Sports Flooring Manufacturing Base, Sales Area and Its Competitors

Table 81. Tarkett Indoor Sports Flooring Product Portfolios and Specifications

Table 82. Tarkett Indoor Sports Flooring Sales (K Sqm), Revenue (\$ Million), Price (USD/Sqm) and Gross Margin (2019-2024)

Table 83. Tarkett Main Business

Table 84. Tarkett Latest Developments

Table 85. Armstrong Basic Information, Indoor Sports Flooring Manufacturing Base,

Sales Area and Its Competitors

Table 86. Armstrong Indoor Sports Flooring Product Portfolios and Specifications

Table 87. Armstrong Indoor Sports Flooring Sales (K Sqm), Revenue (\$ Million), Price (USD/Sqm) and Gross Margin (2019-2024)

Table 88. Armstrong Main Business

Table 89. Armstrong Latest Developments

Table 90. Mannington Mills Basic Information, Indoor Sports Flooring Manufacturing

Base, Sales Area and Its Competitors

Table 91. Mannington Mills Indoor Sports Flooring Product Portfolios and Specifications

Table 92. Mannington Mills Indoor Sports Flooring Sales (K Sqm), Revenue (\$ Million),

Price (USD/Sqm) and Gross Margin (2019-2024)

Table 93. Mannington Mills Main Business

Table 94. Mannington Mills Latest Developments

Table 95. Mondo Spa Basic Information, Indoor Sports Flooring Manufacturing Base,

Sales Area and Its Competitors

Table 96. Mondo Spa Indoor Sports Flooring Product Portfolios and Specifications

Table 97. Mondo Spa Indoor Sports Flooring Sales (K Sqm), Revenue (\$ Million), Price (USD/Sqm) and Gross Margin (2019-2024)

Table 98. Mondo Spa Main Business

Table 99. Mondo Spa Latest Developments

Table 100. Bauwerk/Boen Basic Information, Indoor Sports Flooring Manufacturing

Base, Sales Area and Its Competitors

Table 101. Bauwerk/Boen Indoor Sports Flooring Product Portfolios and Specifications

Table 102. Bauwerk/Boen Indoor Sports Flooring Sales (K Sqm), Revenue (\$ Million),

Price (USD/Sqm) and Gross Margin (2019-2024)

Table 103. Bauwerk/Boen Main Business



Table 104. Bauwerk/Boen Latest Developments

Table 105. Gerflor Basic Information, Indoor Sports Flooring Manufacturing Base, Sales Area and Its Competitors

Table 106. Gerflor Indoor Sports Flooring Product Portfolios and Specifications

Table 107. Gerflor Indoor Sports Flooring Sales (K Sqm), Revenue (\$ Million), Price (USD/Sqm) and Gross Margin (2019-2024)

Table 108. Gerflor Main Business

Table 109. Gerflor Latest Developments

Table 110. Horner Basic Information, Indoor Sports Flooring Manufacturing Base, Sales Area and Its Competitors

Table 111. Horner Indoor Sports Flooring Product Portfolios and Specifications

Table 112. Horner Indoor Sports Flooring Sales (K Sqm), Revenue (\$ Million), Price (USD/Sqm) and Gross Margin (2019-2024)

Table 113. Horner Main Business

Table 114. Horner Latest Developments

Table 115. LG Hausys Basic Information, Indoor Sports Flooring Manufacturing Base,

Sales Area and Its Competitors

Table 116. LG Hausys Indoor Sports Flooring Product Portfolios and Specifications

Table 117. LG Hausys Indoor Sports Flooring Sales (K Sqm), Revenue (\$ Million), Price (USD/Sqm) and Gross Margin (2019-2024)

Table 118. LG Hausys Main Business

Table 119. LG Hausys Latest Developments

Table 120. Forbo Basic Information, Indoor Sports Flooring Manufacturing Base, Sales Area and Its Competitors

Table 121. Forbo Indoor Sports Flooring Product Portfolios and Specifications

Table 122. Forbo Indoor Sports Flooring Sales (K Sqm), Revenue (\$ Million), Price (USD/Sqm) and Gross Margin (2019-2024)

Table 123. Forbo Main Business

Table 124. Forbo Latest Developments

Table 125. Connor Basic Information, Indoor Sports Flooring Manufacturing Base, Sales Area and Its Competitors

Table 126. Connor Indoor Sports Flooring Product Portfolios and Specifications

Table 127. Connor Indoor Sports Flooring Sales (K Sqm), Revenue (\$ Million), Price (USD/Sqm) and Gross Margin (2019-2024)

Table 128. Connor Main Business

Table 129. Connor Latest Developments

Table 130. Dynamik Basic Information, Indoor Sports Flooring Manufacturing Base,

Sales Area and Its Competitors

Table 131. Dynamik Indoor Sports Flooring Product Portfolios and Specifications



Table 132. Dynamik Indoor Sports Flooring Sales (K Sqm), Revenue (\$ Million), Price (USD/Sqm) and Gross Margin (2019-2024)

Table 133. Dynamik Main Business

Table 134. Dynamik Latest Developments

Table 135. Aacer Flooring Basic Information, Indoor Sports Flooring Manufacturing

Base, Sales Area and Its Competitors

Table 136. Aacer Flooring Indoor Sports Flooring Product Portfolios and Specifications

Table 137. Aacer Flooring Indoor Sports Flooring Sales (K Sqm), Revenue (\$ Million),

Price (USD/Sqm) and Gross Margin (2019-2024)

Table 138. Aacer Flooring Main Business

Table 139. Aacer Flooring Latest Developments

Table 140. Hyundai L&C Basic Information, Indoor Sports Flooring Manufacturing Base,

Sales Area and Its Competitors

Table 141. Hyundai L&C Indoor Sports Flooring Product Portfolios and Specifications

Table 142. Hyundai L&C Indoor Sports Flooring Sales (K Sqm), Revenue (\$ Million),

Price (USD/Sqm) and Gross Margin (2019-2024)

Table 143. Hyundai L&C Main Business

Table 144. Hyundai L&C Latest Developments

Table 145. James Halstead Basic Information, Indoor Sports Flooring Manufacturing

Base, Sales Area and Its Competitors

Table 146. James Halstead Indoor Sports Flooring Product Portfolios and Specifications

Table 147. James Halstead Indoor Sports Flooring Sales (K Sqm), Revenue (\$ Million),

Price (USD/Sqm) and Gross Margin (2019-2024)

Table 148. James Halstead Main Business

Table 149. James Halstead Latest Developments

Table 150. Robbins Basic Information, Indoor Sports Flooring Manufacturing Base,

Sales Area and Its Competitors

Table 151. Robbins Indoor Sports Flooring Product Portfolios and Specifications

Table 152. Robbins Indoor Sports Flooring Sales (K Sqm), Revenue (\$ Million), Price

(USD/Sqm) and Gross Margin (2019-2024)

Table 153. Robbins Main Business

Table 154. Robbins Latest Developments

Table 155. CONICA AG Basic Information, Indoor Sports Flooring Manufacturing Base,

Sales Area and Its Competitors

Table 156. CONICA AG Indoor Sports Flooring Product Portfolios and Specifications

Table 157. CONICA AG Indoor Sports Flooring Sales (K Sqm), Revenue (\$ Million),

Price (USD/Sqm) and Gross Margin (2019-2024)

Table 158. CONICA AG Main Business

Table 159. CONICA AG Latest Developments



Table 160. Responsive Basic Information, Indoor Sports Flooring Manufacturing Base, Sales Area and Its Competitors

Table 161. Responsive Indoor Sports Flooring Product Portfolios and Specifications

Table 162. Responsive Indoor Sports Flooring Sales (K Sqm), Revenue (\$ Million),

Price (USD/Sqm) and Gross Margin (2019-2024)

Table 163. Responsive Main Business

Table 164. Responsive Latest Developments

Table 165. Merry Sports Flooring Basic Information, Indoor Sports Flooring

Manufacturing Base, Sales Area and Its Competitors

Table 166. Merry Sports Flooring Indoor Sports Flooring Product Portfolios and Specifications

Table 167. Merry Sports Flooring Indoor Sports Flooring Sales (K Sqm), Revenue (\$ Million), Price (USD/Sqm) and Gross Margin (2019-2024)

Table 168. Merry Sports Flooring Main Business

Table 169. Merry Sports Flooring Latest Developments

Table 170. Reflex Basic Information, Indoor Sports Flooring Manufacturing Base, Sales Area and Its Competitors

Table 171. Reflex Indoor Sports Flooring Product Portfolios and Specifications

Table 172. Reflex Indoor Sports Flooring Sales (K Sqm), Revenue (\$ Million), Price (USD/Sqm) and Gross Margin (2019-2024)

Table 173. Reflex Main Business

Table 174. Reflex Latest Developments

Table 175. BOGER Basic Information, Indoor Sports Flooring Manufacturing Base,

Sales Area and Its Competitors

Table 176. BOGER Indoor Sports Flooring Product Portfolios and Specifications

Table 177. BOGER Indoor Sports Flooring Sales (K Sqm), Revenue (\$ Million), Price (USD/Sqm) and Gross Margin (2019-2024)

Table 178. BOGER Main Business

Table 179. BOGER Latest Developments



List Of Figures

LIST OF FIGURES

- Figure 1. Picture of Indoor Sports Flooring
- Figure 2. Indoor Sports Flooring Report Years Considered
- Figure 3. Research Objectives
- Figure 4. Research Methodology
- Figure 5. Research Process and Data Source
- Figure 6. Global Indoor Sports Flooring Sales Growth Rate 2019-2030 (K Sqm)
- Figure 7. Global Indoor Sports Flooring Revenue Growth Rate 2019-2030 (\$ Millions)
- Figure 8. Indoor Sports Flooring Sales by Region (2019, 2023 & 2030) & (\$ Millions)
- Figure 9. Product Picture of PVC Sports Flooring
- Figure 10. Product Picture of Wood Sports Flooring
- Figure 11. Product Picture of Engineered Flooring
- Figure 12. Product Picture of Others
- Figure 13. Global Indoor Sports Flooring Sales Market Share by Type in 2023
- Figure 14. Global Indoor Sports Flooring Revenue Market Share by Type (2019-2024)
- Figure 15. Indoor Sports Flooring Consumed in Sports Arena
- Figure 16. Global Indoor Sports Flooring Market: Sports Arena (2019-2024) & (K Sqm)
- Figure 17. Indoor Sports Flooring Consumed in School/Gym Halls
- Figure 18. Global Indoor Sports Flooring Market: School/Gym Halls (2019-2024) & (K Sqm)
- Figure 19. Indoor Sports Flooring Consumed in Fitness Centers
- Figure 20. Global Indoor Sports Flooring Market: Fitness Centers (2019-2024) & (K Sqm)
- Figure 21. Indoor Sports Flooring Consumed in Dance Centers
- Figure 22. Global Indoor Sports Flooring Market: Dance Centers (2019-2024) & (K Sqm)
- Figure 23. Indoor Sports Flooring Consumed in Others
- Figure 24. Global Indoor Sports Flooring Market: Others (2019-2024) & (K Sqm)
- Figure 25. Global Indoor Sports Flooring Sales Market Share by Application (2023)
- Figure 26. Global Indoor Sports Flooring Revenue Market Share by Application in 2023
- Figure 27. Indoor Sports Flooring Sales Market by Company in 2023 (K Sqm)
- Figure 28. Global Indoor Sports Flooring Sales Market Share by Company in 2023
- Figure 29. Indoor Sports Flooring Revenue Market by Company in 2023 (\$ Million)
- Figure 30. Global Indoor Sports Flooring Revenue Market Share by Company in 2023
- Figure 31. Global Indoor Sports Flooring Sales Market Share by Geographic Region (2019-2024)



- Figure 32. Global Indoor Sports Flooring Revenue Market Share by Geographic Region in 2023
- Figure 33. Americas Indoor Sports Flooring Sales 2019-2024 (K Sqm)
- Figure 34. Americas Indoor Sports Flooring Revenue 2019-2024 (\$ Millions)
- Figure 35. APAC Indoor Sports Flooring Sales 2019-2024 (K Sqm)
- Figure 36. APAC Indoor Sports Flooring Revenue 2019-2024 (\$ Millions)
- Figure 37. Europe Indoor Sports Flooring Sales 2019-2024 (K Sqm)
- Figure 38. Europe Indoor Sports Flooring Revenue 2019-2024 (\$ Millions)
- Figure 39. Middle East & Africa Indoor Sports Flooring Sales 2019-2024 (K Sqm)
- Figure 40. Middle East & Africa Indoor Sports Flooring Revenue 2019-2024 (\$ Millions)
- Figure 41. Americas Indoor Sports Flooring Sales Market Share by Country in 2023
- Figure 42. Americas Indoor Sports Flooring Revenue Market Share by Country in 2023
- Figure 43. Americas Indoor Sports Flooring Sales Market Share by Type (2019-2024)
- Figure 44. Americas Indoor Sports Flooring Sales Market Share by Application (2019-2024)
- Figure 45. United States Indoor Sports Flooring Revenue Growth 2019-2024 (\$ Millions)
- Figure 46. Canada Indoor Sports Flooring Revenue Growth 2019-2024 (\$ Millions)
- Figure 47. Mexico Indoor Sports Flooring Revenue Growth 2019-2024 (\$ Millions)
- Figure 48. Brazil Indoor Sports Flooring Revenue Growth 2019-2024 (\$ Millions)
- Figure 49. APAC Indoor Sports Flooring Sales Market Share by Region in 2023
- Figure 50. APAC Indoor Sports Flooring Revenue Market Share by Regions in 2023
- Figure 51. APAC Indoor Sports Flooring Sales Market Share by Type (2019-2024)
- Figure 52. APAC Indoor Sports Flooring Sales Market Share by Application (2019-2024)
- Figure 53. China Indoor Sports Flooring Revenue Growth 2019-2024 (\$ Millions)
- Figure 54. Japan Indoor Sports Flooring Revenue Growth 2019-2024 (\$ Millions)
- Figure 55. South Korea Indoor Sports Flooring Revenue Growth 2019-2024 (\$ Millions)
- Figure 56. Southeast Asia Indoor Sports Flooring Revenue Growth 2019-2024 (\$ Millions)
- Figure 57. India Indoor Sports Flooring Revenue Growth 2019-2024 (\$ Millions)
- Figure 58. Australia Indoor Sports Flooring Revenue Growth 2019-2024 (\$ Millions)
- Figure 59. China Taiwan Indoor Sports Flooring Revenue Growth 2019-2024 (\$ Millions)
- Figure 60. Europe Indoor Sports Flooring Sales Market Share by Country in 2023
- Figure 61. Europe Indoor Sports Flooring Revenue Market Share by Country in 2023
- Figure 62. Europe Indoor Sports Flooring Sales Market Share by Type (2019-2024)
- Figure 63. Europe Indoor Sports Flooring Sales Market Share by Application (2019-2024)
- Figure 64. Germany Indoor Sports Flooring Revenue Growth 2019-2024 (\$ Millions)
- Figure 65. France Indoor Sports Flooring Revenue Growth 2019-2024 (\$ Millions)



- Figure 66. UK Indoor Sports Flooring Revenue Growth 2019-2024 (\$ Millions)
- Figure 67. Italy Indoor Sports Flooring Revenue Growth 2019-2024 (\$ Millions)
- Figure 68. Russia Indoor Sports Flooring Revenue Growth 2019-2024 (\$ Millions)
- Figure 69. Middle East & Africa Indoor Sports Flooring Sales Market Share by Country in 2023
- Figure 70. Middle East & Africa Indoor Sports Flooring Revenue Market Share by Country in 2023
- Figure 71. Middle East & Africa Indoor Sports Flooring Sales Market Share by Type (2019-2024)
- Figure 72. Middle East & Africa Indoor Sports Flooring Sales Market Share by Application (2019-2024)
- Figure 73. Egypt Indoor Sports Flooring Revenue Growth 2019-2024 (\$ Millions)
- Figure 74. South Africa Indoor Sports Flooring Revenue Growth 2019-2024 (\$ Millions)
- Figure 75. Israel Indoor Sports Flooring Revenue Growth 2019-2024 (\$ Millions)
- Figure 76. Turkey Indoor Sports Flooring Revenue Growth 2019-2024 (\$ Millions)
- Figure 77. GCC Country Indoor Sports Flooring Revenue Growth 2019-2024 (\$ Millions)
- Figure 78. Manufacturing Cost Structure Analysis of Indoor Sports Flooring in 2023
- Figure 79. Manufacturing Process Analysis of Indoor Sports Flooring
- Figure 80. Industry Chain Structure of Indoor Sports Flooring
- Figure 81. Channels of Distribution
- Figure 82. Global Indoor Sports Flooring Sales Market Forecast by Region (2025-2030)
- Figure 83. Global Indoor Sports Flooring Revenue Market Share Forecast by Region (2025-2030)
- Figure 84. Global Indoor Sports Flooring Sales Market Share Forecast by Type (2025-2030)
- Figure 85. Global Indoor Sports Flooring Revenue Market Share Forecast by Type (2025-2030)
- Figure 86. Global Indoor Sports Flooring Sales Market Share Forecast by Application (2025-2030)
- Figure 87. Global Indoor Sports Flooring Revenue Market Share Forecast by Application (2025-2030)



I would like to order

Product name: Global Indoor Sports Flooring Market Growth 2024-2030
Product link: https://marketpublishers.com/r/GE778A660D97EN.html

Price: US\$ 3,660.00 (Single User License / Electronic Delivery)

If you want to order Corporate License or Hard Copy, please, contact our Customer

Service:

info@marketpublishers.com

Payment

To pay by Credit Card (Visa, MasterCard, American Express, PayPal), please, click button on product page https://marketpublishers.com/r/GE778A660D97EN.html

To pay by Wire Transfer, please, fill in your contact details in the form below:

riist name.	
Last name:	
Email:	
Company:	
Address:	
City:	
Zip code:	
Country:	
Tel:	
Fax:	
Your message:	
	**All fields are required
	Custumer signature

To place an order via fax simply print this form, fill in the information below and fax the completed form to +44 20 7900 3970

& Conditions at https://marketpublishers.com/docs/terms.html

Please, note that by ordering from marketpublishers.com you are agreeing to our Terms