

Global Indoor Location Beacon Market Growth 2023-2029

https://marketpublishers.com/r/G9002C7FF3B1EN.html

Date: December 2023

Pages: 118

Price: US\$ 3,660.00 (Single User License)

ID: G9002C7FF3B1EN

Abstracts

The report requires updating with new data and is sent in 48 hours after order is placed.

According to our LPI (LP Information) latest study, the global Indoor Location Beacon market size was valued at US\$ million in 2022. With growing demand in downstream market, the Indoor Location Beacon is forecast to a readjusted size of US\$ million by 2029 with a CAGR of % during review period.

The research report highlights the growth potential of the global Indoor Location Beacon market. Indoor Location Beacon are expected to show stable growth in the future market. However, product differentiation, reducing costs, and supply chain optimization remain crucial for the widespread adoption of Indoor Location Beacon. Market players need to invest in research and development, forge strategic partnerships, and align their offerings with evolving consumer preferences to capitalize on the immense opportunities presented by the Indoor Location Beacon market.

Key Features:

The report on Indoor Location Beacon market reflects various aspects and provide valuable insights into the industry.

Market Size and Growth: The research report provide an overview of the current size and growth of the Indoor Location Beacon market. It may include historical data, market segmentation by Type (e.g., WiFi Beacons, Bluetooth Beacons), and regional breakdowns.

Market Drivers and Challenges: The report can identify and analyse the factors driving



the growth of the Indoor Location Beacon market, such as government regulations, environmental concerns, technological advancements, and changing consumer preferences. It can also highlight the challenges faced by the industry, including infrastructure limitations, range anxiety, and high upfront costs.

Competitive Landscape: The research report provides analysis of the competitive landscape within the Indoor Location Beacon market. It includes profiles of key players, their market share, strategies, and product offerings. The report can also highlight emerging players and their potential impact on the market.

Technological Developments: The research report can delve into the latest technological developments in the Indoor Location Beacon industry. This include advancements in Indoor Location Beacon technology, Indoor Location Beacon new entrants, Indoor Location Beacon new investment, and other innovations that are shaping the future of Indoor Location Beacon.

Downstream Procumbent Preference: The report can shed light on customer procumbent behaviour and adoption trends in the Indoor Location Beacon market. It includes factors influencing customer 'purchasing decisions, preferences for Indoor Location Beacon product.

Government Policies and Incentives: The research report analyse the impact of government policies and incentives on the Indoor Location Beacon market. This may include an assessment of regulatory frameworks, subsidies, tax incentives, and other measures aimed at promoting Indoor Location Beacon market. The report also evaluates the effectiveness of these policies in driving market growth.

Environmental Impact and Sustainability: The research report assess the environmental impact and sustainability aspects of the Indoor Location Beacon market.

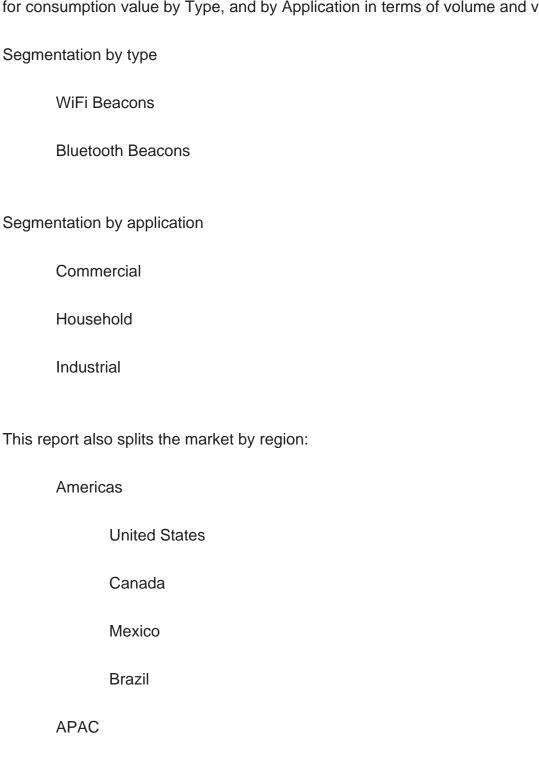
Market Forecasts and Future Outlook: Based on the analysis conducted, the research report provide market forecasts and outlook for the Indoor Location Beacon industry. This includes projections of market size, growth rates, regional trends, and predictions on technological advancements and policy developments.

Recommendations and Opportunities: The report conclude with recommendations for industry stakeholders, policymakers, and investors. It highlights potential opportunities for market players to capitalize on emerging trends, overcome challenges, and contribute to the growth and development of the Indoor Location Beacon market.



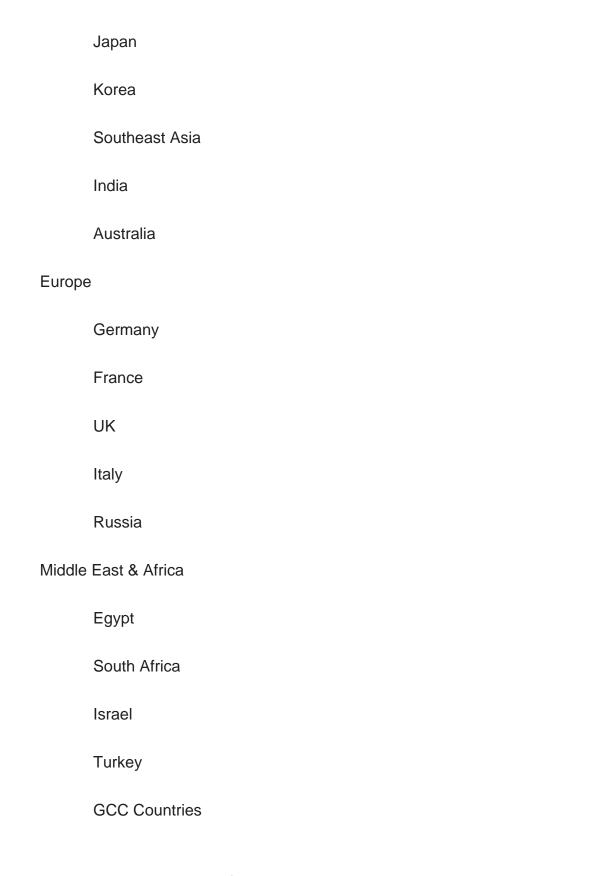
Market Segmentation:

Indoor Location Beacon market is split by Type and by Application. For the period 2018-2029, the growth among segments provides accurate calculations and forecasts for consumption value by Type, and by Application in terms of volume and value.



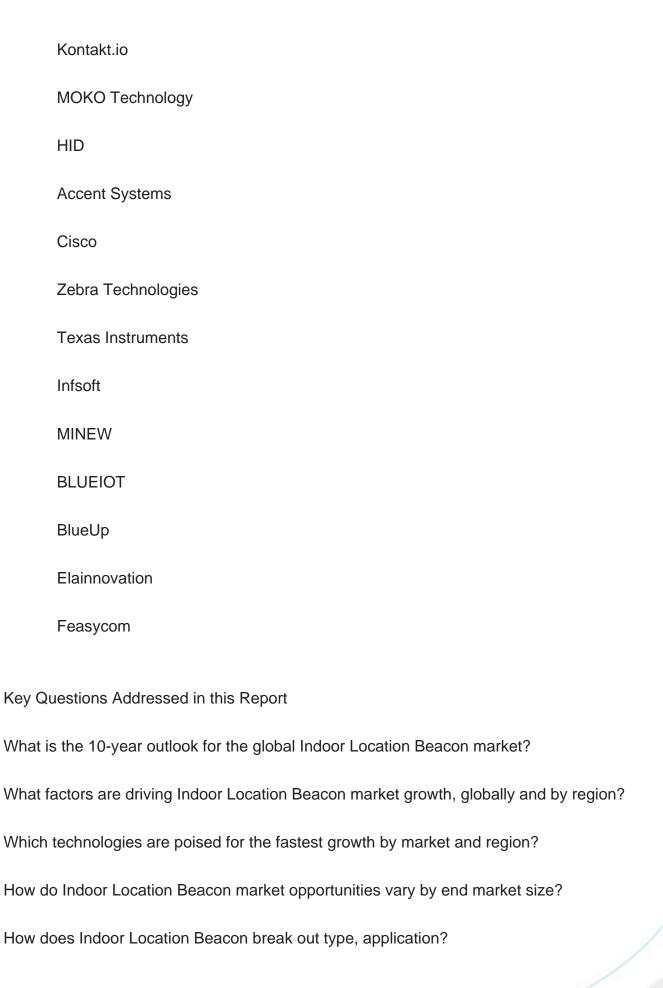
China





The below companies that are profiled have been selected based on inputs gathered from primary experts and analyzing the company's coverage, product portfolio, its market penetration.







Contents

1 SCOPE OF THE REPORT

- 1.1 Market Introduction
- 1.2 Years Considered
- 1.3 Research Objectives
- 1.4 Market Research Methodology
- 1.5 Research Process and Data Source
- 1.6 Economic Indicators
- 1.7 Currency Considered
- 1.8 Market Estimation Caveats

2 EXECUTIVE SUMMARY

- 2.1 World Market Overview
 - 2.1.1 Global Indoor Location Beacon Annual Sales 2018-2029
- 2.1.2 World Current & Future Analysis for Indoor Location Beacon by Geographic Region, 2018, 2022 & 2029
- 2.1.3 World Current & Future Analysis for Indoor Location Beacon by Country/Region, 2018, 2022 & 2029
- 2.2 Indoor Location Beacon Segment by Type
 - 2.2.1 WiFi Beacons
 - 2.2.2 Bluetooth Beacons
- 2.3 Indoor Location Beacon Sales by Type
 - 2.3.1 Global Indoor Location Beacon Sales Market Share by Type (2018-2023)
 - 2.3.2 Global Indoor Location Beacon Revenue and Market Share by Type (2018-2023)
 - 2.3.3 Global Indoor Location Beacon Sale Price by Type (2018-2023)
- 2.4 Indoor Location Beacon Segment by Application
 - 2.4.1 Commercial
 - 2.4.2 Household
 - 2.4.3 Industrial
- 2.5 Indoor Location Beacon Sales by Application
 - 2.5.1 Global Indoor Location Beacon Sale Market Share by Application (2018-2023)
- 2.5.2 Global Indoor Location Beacon Revenue and Market Share by Application (2018-2023)
 - 2.5.3 Global Indoor Location Beacon Sale Price by Application (2018-2023)

3 GLOBAL INDOOR LOCATION BEACON BY COMPANY



- 3.1 Global Indoor Location Beacon Breakdown Data by Company
 - 3.1.1 Global Indoor Location Beacon Annual Sales by Company (2018-2023)
 - 3.1.2 Global Indoor Location Beacon Sales Market Share by Company (2018-2023)
- 3.2 Global Indoor Location Beacon Annual Revenue by Company (2018-2023)
 - 3.2.1 Global Indoor Location Beacon Revenue by Company (2018-2023)
- 3.2.2 Global Indoor Location Beacon Revenue Market Share by Company (2018-2023)
- 3.3 Global Indoor Location Beacon Sale Price by Company
- 3.4 Key Manufacturers Indoor Location Beacon Producing Area Distribution, Sales Area, Product Type
 - 3.4.1 Key Manufacturers Indoor Location Beacon Product Location Distribution
 - 3.4.2 Players Indoor Location Beacon Products Offered
- 3.5 Market Concentration Rate Analysis
 - 3.5.1 Competition Landscape Analysis
 - 3.5.2 Concentration Ratio (CR3, CR5 and CR10) & (2018-2023)
- 3.6 New Products and Potential Entrants
- 3.7 Mergers & Acquisitions, Expansion

4 WORLD HISTORIC REVIEW FOR INDOOR LOCATION BEACON BY GEOGRAPHIC REGION

- 4.1 World Historic Indoor Location Beacon Market Size by Geographic Region (2018-2023)
 - 4.1.1 Global Indoor Location Beacon Annual Sales by Geographic Region (2018-2023)
- 4.1.2 Global Indoor Location Beacon Annual Revenue by Geographic Region (2018-2023)
- 4.2 World Historic Indoor Location Beacon Market Size by Country/Region (2018-2023)
- 4.2.1 Global Indoor Location Beacon Annual Sales by Country/Region (2018-2023)
- 4.2.2 Global Indoor Location Beacon Annual Revenue by Country/Region (2018-2023)
- 4.3 Americas Indoor Location Beacon Sales Growth
- 4.4 APAC Indoor Location Beacon Sales Growth
- 4.5 Europe Indoor Location Beacon Sales Growth
- 4.6 Middle East & Africa Indoor Location Beacon Sales Growth

5 AMERICAS

- 5.1 Americas Indoor Location Beacon Sales by Country
 - 5.1.1 Americas Indoor Location Beacon Sales by Country (2018-2023)
 - 5.1.2 Americas Indoor Location Beacon Revenue by Country (2018-2023)



- 5.2 Americas Indoor Location Beacon Sales by Type
- 5.3 Americas Indoor Location Beacon Sales by Application
- 5.4 United States
- 5.5 Canada
- 5.6 Mexico
- 5.7 Brazil

6 APAC

- 6.1 APAC Indoor Location Beacon Sales by Region
 - 6.1.1 APAC Indoor Location Beacon Sales by Region (2018-2023)
 - 6.1.2 APAC Indoor Location Beacon Revenue by Region (2018-2023)
- 6.2 APAC Indoor Location Beacon Sales by Type
- 6.3 APAC Indoor Location Beacon Sales by Application
- 6.4 China
- 6.5 Japan
- 6.6 South Korea
- 6.7 Southeast Asia
- 6.8 India
- 6.9 Australia
- 6.10 China Taiwan

7 EUROPE

- 7.1 Europe Indoor Location Beacon by Country
- 7.1.1 Europe Indoor Location Beacon Sales by Country (2018-2023)
- 7.1.2 Europe Indoor Location Beacon Revenue by Country (2018-2023)
- 7.2 Europe Indoor Location Beacon Sales by Type
- 7.3 Europe Indoor Location Beacon Sales by Application
- 7.4 Germany
- 7.5 France
- 7.6 UK
- 7.7 Italy
- 7.8 Russia

8 MIDDLE EAST & AFRICA

- 8.1 Middle East & Africa Indoor Location Beacon by Country
 - 8.1.1 Middle East & Africa Indoor Location Beacon Sales by Country (2018-2023)



- 8.1.2 Middle East & Africa Indoor Location Beacon Revenue by Country (2018-2023)
- 8.2 Middle East & Africa Indoor Location Beacon Sales by Type
- 8.3 Middle East & Africa Indoor Location Beacon Sales by Application
- 8.4 Egypt
- 8.5 South Africa
- 8.6 Israel
- 8.7 Turkey
- 8.8 GCC Countries

9 MARKET DRIVERS, CHALLENGES AND TRENDS

- 9.1 Market Drivers & Growth Opportunities
- 9.2 Market Challenges & Risks
- 9.3 Industry Trends

10 MANUFACTURING COST STRUCTURE ANALYSIS

- 10.1 Raw Material and Suppliers
- 10.2 Manufacturing Cost Structure Analysis of Indoor Location Beacon
- 10.3 Manufacturing Process Analysis of Indoor Location Beacon
- 10.4 Industry Chain Structure of Indoor Location Beacon

11 MARKETING, DISTRIBUTORS AND CUSTOMER

- 11.1 Sales Channel
 - 11.1.1 Direct Channels
 - 11.1.2 Indirect Channels
- 11.2 Indoor Location Beacon Distributors
- 11.3 Indoor Location Beacon Customer

12 WORLD FORECAST REVIEW FOR INDOOR LOCATION BEACON BY GEOGRAPHIC REGION

- 12.1 Global Indoor Location Beacon Market Size Forecast by Region
 - 12.1.1 Global Indoor Location Beacon Forecast by Region (2024-2029)
- 12.1.2 Global Indoor Location Beacon Annual Revenue Forecast by Region (2024-2029)
- 12.2 Americas Forecast by Country
- 12.3 APAC Forecast by Region



- 12.4 Europe Forecast by Country
- 12.5 Middle East & Africa Forecast by Country
- 12.6 Global Indoor Location Beacon Forecast by Type
- 12.7 Global Indoor Location Beacon Forecast by Application

13 KEY PLAYERS ANALYSIS

- 13.1 Kontakt.io
 - 13.1.1 Kontakt.io Company Information
 - 13.1.2 Kontakt.io Indoor Location Beacon Product Portfolios and Specifications
- 13.1.3 Kontakt.io Indoor Location Beacon Sales, Revenue, Price and Gross Margin (2018-2023)
 - 13.1.4 Kontakt.io Main Business Overview
 - 13.1.5 Kontakt.io Latest Developments
- 13.2 MOKO Technology
 - 13.2.1 MOKO Technology Company Information
- 13.2.2 MOKO Technology Indoor Location Beacon Product Portfolios and Specifications
- 13.2.3 MOKO Technology Indoor Location Beacon Sales, Revenue, Price and Gross Margin (2018-2023)
 - 13.2.4 MOKO Technology Main Business Overview
 - 13.2.5 MOKO Technology Latest Developments
- 13.3 HID
 - 13.3.1 HID Company Information
 - 13.3.2 HID Indoor Location Beacon Product Portfolios and Specifications
- 13.3.3 HID Indoor Location Beacon Sales, Revenue, Price and Gross Margin (2018-2023)
 - 13.3.4 HID Main Business Overview
 - 13.3.5 HID Latest Developments
- 13.4 Accent Systems
 - 13.4.1 Accent Systems Company Information
 - 13.4.2 Accent Systems Indoor Location Beacon Product Portfolios and Specifications
- 13.4.3 Accent Systems Indoor Location Beacon Sales, Revenue, Price and Gross Margin (2018-2023)
 - 13.4.4 Accent Systems Main Business Overview
 - 13.4.5 Accent Systems Latest Developments
- 13.5 Cisco
 - 13.5.1 Cisco Company Information
 - 13.5.2 Cisco Indoor Location Beacon Product Portfolios and Specifications



- 13.5.3 Cisco Indoor Location Beacon Sales, Revenue, Price and Gross Margin (2018-2023)
 - 13.5.4 Cisco Main Business Overview
 - 13.5.5 Cisco Latest Developments
- 13.6 Zebra Technologies
 - 13.6.1 Zebra Technologies Company Information
- 13.6.2 Zebra Technologies Indoor Location Beacon Product Portfolios and Specifications
- 13.6.3 Zebra Technologies Indoor Location Beacon Sales, Revenue, Price and Gross Margin (2018-2023)
 - 13.6.4 Zebra Technologies Main Business Overview
 - 13.6.5 Zebra Technologies Latest Developments
- 13.7 Texas Instruments
- 13.7.1 Texas Instruments Company Information
- 13.7.2 Texas Instruments Indoor Location Beacon Product Portfolios and Specifications
- 13.7.3 Texas Instruments Indoor Location Beacon Sales, Revenue, Price and Gross Margin (2018-2023)
 - 13.7.4 Texas Instruments Main Business Overview
 - 13.7.5 Texas Instruments Latest Developments
- 13.8 Infsoft
 - 13.8.1 Infsoft Company Information
 - 13.8.2 Infsoft Indoor Location Beacon Product Portfolios and Specifications
- 13.8.3 Infsoft Indoor Location Beacon Sales, Revenue, Price and Gross Margin (2018-2023)
 - 13.8.4 Infsoft Main Business Overview
 - 13.8.5 Infsoft Latest Developments
- **13.9 MINEW**
 - 13.9.1 MINEW Company Information
 - 13.9.2 MINEW Indoor Location Beacon Product Portfolios and Specifications
- 13.9.3 MINEW Indoor Location Beacon Sales, Revenue, Price and Gross Margin (2018-2023)
 - 13.9.4 MINEW Main Business Overview
 - 13.9.5 MINEW Latest Developments
- **13.10 BLUEIOT**
 - 13.10.1 BLUEIOT Company Information
 - 13.10.2 BLUEIOT Indoor Location Beacon Product Portfolios and Specifications
- 13.10.3 BLUEIOT Indoor Location Beacon Sales, Revenue, Price and Gross Margin (2018-2023)



- 13.10.4 BLUEIOT Main Business Overview
- 13.10.5 BLUEIOT Latest Developments
- 13.11 BlueUp
- 13.11.1 BlueUp Company Information
- 13.11.2 BlueUp Indoor Location Beacon Product Portfolios and Specifications
- 13.11.3 BlueUp Indoor Location Beacon Sales, Revenue, Price and Gross Margin (2018-2023)
 - 13.11.4 BlueUp Main Business Overview
 - 13.11.5 BlueUp Latest Developments
- 13.12 Elainnovation
- 13.12.1 Elainnovation Company Information
- 13.12.2 Elainnovation Indoor Location Beacon Product Portfolios and Specifications
- 13.12.3 Elainnovation Indoor Location Beacon Sales, Revenue, Price and Gross Margin (2018-2023)
 - 13.12.4 Elainnovation Main Business Overview
 - 13.12.5 Elainnovation Latest Developments
- 13.13 Feasycom
 - 13.13.1 Feasycom Company Information
 - 13.13.2 Feasycom Indoor Location Beacon Product Portfolios and Specifications
- 13.13.3 Feasycom Indoor Location Beacon Sales, Revenue, Price and Gross Margin (2018-2023)
 - 13.13.4 Feasycom Main Business Overview
 - 13.13.5 Feasycom Latest Developments

14 RESEARCH FINDINGS AND CONCLUSION



List Of Tables

LIST OF TABLES

- Table 1. Indoor Location Beacon Annual Sales CAGR by Geographic Region (2018, 2022 & 2029) & (\$ millions)
- Table 2. Indoor Location Beacon Annual Sales CAGR by Country/Region (2018, 2022 & 2029) & (\$ millions)
- Table 3. Major Players of WiFi Beacons
- Table 4. Major Players of Bluetooth Beacons
- Table 5. Global Indoor Location Beacon Sales by Type (2018-2023) & (K Units)
- Table 6. Global Indoor Location Beacon Sales Market Share by Type (2018-2023)
- Table 7. Global Indoor Location Beacon Revenue by Type (2018-2023) & (\$ million)
- Table 8. Global Indoor Location Beacon Revenue Market Share by Type (2018-2023)
- Table 9. Global Indoor Location Beacon Sale Price by Type (2018-2023) & (US\$/Unit)
- Table 10. Global Indoor Location Beacon Sales by Application (2018-2023) & (K Units)
- Table 11. Global Indoor Location Beacon Sales Market Share by Application (2018-2023)
- Table 12. Global Indoor Location Beacon Revenue by Application (2018-2023)
- Table 13. Global Indoor Location Beacon Revenue Market Share by Application (2018-2023)
- Table 14. Global Indoor Location Beacon Sale Price by Application (2018-2023) & (US\$/Unit)
- Table 15. Global Indoor Location Beacon Sales by Company (2018-2023) & (K Units)
- Table 16. Global Indoor Location Beacon Sales Market Share by Company (2018-2023)
- Table 17. Global Indoor Location Beacon Revenue by Company (2018-2023) (\$ Millions)
- Table 18. Global Indoor Location Beacon Revenue Market Share by Company (2018-2023)
- Table 19. Global Indoor Location Beacon Sale Price by Company (2018-2023) & (US\$/Unit)
- Table 20. Key Manufacturers Indoor Location Beacon Producing Area Distribution and Sales Area
- Table 21. Players Indoor Location Beacon Products Offered
- Table 22. Indoor Location Beacon Concentration Ratio (CR3, CR5 and CR10) & (2018-2023)
- Table 23. New Products and Potential Entrants
- Table 24. Mergers & Acquisitions, Expansion
- Table 25. Global Indoor Location Beacon Sales by Geographic Region (2018-2023) &



(K Units)

- Table 26. Global Indoor Location Beacon Sales Market Share Geographic Region (2018-2023)
- Table 27. Global Indoor Location Beacon Revenue by Geographic Region (2018-2023) & (\$ millions)
- Table 28. Global Indoor Location Beacon Revenue Market Share by Geographic Region (2018-2023)
- Table 29. Global Indoor Location Beacon Sales by Country/Region (2018-2023) & (K Units)
- Table 30. Global Indoor Location Beacon Sales Market Share by Country/Region (2018-2023)
- Table 31. Global Indoor Location Beacon Revenue by Country/Region (2018-2023) & (\$ millions)
- Table 32. Global Indoor Location Beacon Revenue Market Share by Country/Region (2018-2023)
- Table 33. Americas Indoor Location Beacon Sales by Country (2018-2023) & (K Units)
- Table 34. Americas Indoor Location Beacon Sales Market Share by Country (2018-2023)
- Table 35. Americas Indoor Location Beacon Revenue by Country (2018-2023) & (\$ Millions)
- Table 36. Americas Indoor Location Beacon Revenue Market Share by Country (2018-2023)
- Table 37. Americas Indoor Location Beacon Sales by Type (2018-2023) & (K Units)
- Table 38. Americas Indoor Location Beacon Sales by Application (2018-2023) & (K Units)
- Table 39. APAC Indoor Location Beacon Sales by Region (2018-2023) & (K Units)
- Table 40. APAC Indoor Location Beacon Sales Market Share by Region (2018-2023)
- Table 41. APAC Indoor Location Beacon Revenue by Region (2018-2023) & (\$ Millions)
- Table 42. APAC Indoor Location Beacon Revenue Market Share by Region (2018-2023)
- Table 43. APAC Indoor Location Beacon Sales by Type (2018-2023) & (K Units)
- Table 44. APAC Indoor Location Beacon Sales by Application (2018-2023) & (K Units)
- Table 45. Europe Indoor Location Beacon Sales by Country (2018-2023) & (K Units)
- Table 46. Europe Indoor Location Beacon Sales Market Share by Country (2018-2023)
- Table 47. Europe Indoor Location Beacon Revenue by Country (2018-2023) & (\$ Millions)
- Table 48. Europe Indoor Location Beacon Revenue Market Share by Country (2018-2023)
- Table 49. Europe Indoor Location Beacon Sales by Type (2018-2023) & (K Units)



- Table 50. Europe Indoor Location Beacon Sales by Application (2018-2023) & (K Units)
- Table 51. Middle East & Africa Indoor Location Beacon Sales by Country (2018-2023) & (K Units)
- Table 52. Middle East & Africa Indoor Location Beacon Sales Market Share by Country (2018-2023)
- Table 53. Middle East & Africa Indoor Location Beacon Revenue by Country (2018-2023) & (\$ Millions)
- Table 54. Middle East & Africa Indoor Location Beacon Revenue Market Share by Country (2018-2023)
- Table 55. Middle East & Africa Indoor Location Beacon Sales by Type (2018-2023) & (K Units)
- Table 56. Middle East & Africa Indoor Location Beacon Sales by Application (2018-2023) & (K Units)
- Table 57. Key Market Drivers & Growth Opportunities of Indoor Location Beacon
- Table 58. Key Market Challenges & Risks of Indoor Location Beacon
- Table 59. Key Industry Trends of Indoor Location Beacon
- Table 60. Indoor Location Beacon Raw Material
- Table 61. Key Suppliers of Raw Materials
- Table 62. Indoor Location Beacon Distributors List
- Table 63. Indoor Location Beacon Customer List
- Table 64. Global Indoor Location Beacon Sales Forecast by Region (2024-2029) & (K Units)
- Table 65. Global Indoor Location Beacon Revenue Forecast by Region (2024-2029) & (\$ millions)
- Table 66. Americas Indoor Location Beacon Sales Forecast by Country (2024-2029) & (K Units)
- Table 67. Americas Indoor Location Beacon Revenue Forecast by Country (2024-2029) & (\$ millions)
- Table 68. APAC Indoor Location Beacon Sales Forecast by Region (2024-2029) & (K Units)
- Table 69. APAC Indoor Location Beacon Revenue Forecast by Region (2024-2029) & (\$ millions)
- Table 70. Europe Indoor Location Beacon Sales Forecast by Country (2024-2029) & (K Units)
- Table 71. Europe Indoor Location Beacon Revenue Forecast by Country (2024-2029) & (\$ millions)
- Table 72. Middle East & Africa Indoor Location Beacon Sales Forecast by Country (2024-2029) & (K Units)
- Table 73. Middle East & Africa Indoor Location Beacon Revenue Forecast by Country



(2024-2029) & (\$ millions)

Table 74. Global Indoor Location Beacon Sales Forecast by Type (2024-2029) & (K Units)

Table 75. Global Indoor Location Beacon Revenue Forecast by Type (2024-2029) & (\$ Millions)

Table 76. Global Indoor Location Beacon Sales Forecast by Application (2024-2029) & (K Units)

Table 77. Global Indoor Location Beacon Revenue Forecast by Application (2024-2029) & (\$ Millions)

Table 78. Kontakt.io Basic Information, Indoor Location Beacon Manufacturing Base, Sales Area and Its Competitors

Table 79. Kontakt.io Indoor Location Beacon Product Portfolios and Specifications

Table 80. Kontakt.io Indoor Location Beacon Sales (K Units), Revenue (\$ Million), Price (US\$/Unit) and Gross Margin (2018-2023)

Table 81. Kontakt.io Main Business

Table 82. Kontakt.io Latest Developments

Table 83. MOKO Technology Basic Information, Indoor Location Beacon Manufacturing Base, Sales Area and Its Competitors

Table 84. MOKO Technology Indoor Location Beacon Product Portfolios and Specifications

Table 85. MOKO Technology Indoor Location Beacon Sales (K Units), Revenue (\$ Million), Price (US\$/Unit) and Gross Margin (2018-2023)

Table 86. MOKO Technology Main Business

Table 87. MOKO Technology Latest Developments

Table 88. HID Basic Information, Indoor Location Beacon Manufacturing Base, Sales Area and Its Competitors

Table 89. HID Indoor Location Beacon Product Portfolios and Specifications

Table 90. HID Indoor Location Beacon Sales (K Units), Revenue (\$ Million), Price (US\$/Unit) and Gross Margin (2018-2023)

Table 91. HID Main Business

Table 92. HID Latest Developments

Table 93. Accent Systems Basic Information, Indoor Location Beacon Manufacturing

Base, Sales Area and Its Competitors

Table 94. Accent Systems Indoor Location Beacon Product Portfolios and Specifications

Table 95. Accent Systems Indoor Location Beacon Sales (K Units), Revenue (\$ Million),

Price (US\$/Unit) and Gross Margin (2018-2023)

Table 96. Accent Systems Main Business

Table 97. Accent Systems Latest Developments



Table 98. Cisco Basic Information, Indoor Location Beacon Manufacturing Base, Sales Area and Its Competitors

Table 99. Cisco Indoor Location Beacon Product Portfolios and Specifications

Table 100. Cisco Indoor Location Beacon Sales (K Units), Revenue (\$ Million), Price (US\$/Unit) and Gross Margin (2018-2023)

Table 101. Cisco Main Business

Table 102. Cisco Latest Developments

Table 103. Zebra Technologies Basic Information, Indoor Location Beacon

Manufacturing Base, Sales Area and Its Competitors

Table 104. Zebra Technologies Indoor Location Beacon Product Portfolios and Specifications

Table 105. Zebra Technologies Indoor Location Beacon Sales (K Units), Revenue (\$ Million), Price (US\$/Unit) and Gross Margin (2018-2023)

Table 106. Zebra Technologies Main Business

Table 107. Zebra Technologies Latest Developments

Table 108. Texas Instruments Basic Information, Indoor Location Beacon Manufacturing Base, Sales Area and Its Competitors

Table 109. Texas Instruments Indoor Location Beacon Product Portfolios and Specifications

Table 110. Texas Instruments Indoor Location Beacon Sales (K Units), Revenue (\$ Million), Price (US\$/Unit) and Gross Margin (2018-2023)

Table 111. Texas Instruments Main Business

Table 112. Texas Instruments Latest Developments

Table 113. Infsoft Basic Information, Indoor Location Beacon Manufacturing Base,

Sales Area and Its Competitors

Table 114. Infsoft Indoor Location Beacon Product Portfolios and Specifications

Table 115. Infsoft Indoor Location Beacon Sales (K Units), Revenue (\$ Million), Price (US\$/Unit) and Gross Margin (2018-2023)

Table 116. Infsoft Main Business

Table 117. Infsoft Latest Developments

Table 118. MINEW Basic Information, Indoor Location Beacon Manufacturing Base,

Sales Area and Its Competitors

Table 119. MINEW Indoor Location Beacon Product Portfolios and Specifications

Table 120. MINEW Indoor Location Beacon Sales (K Units), Revenue (\$ Million), Price

(US\$/Unit) and Gross Margin (2018-2023)

Table 121. MINEW Main Business

Table 122. MINEW Latest Developments

Table 123. BLUEIOT Basic Information, Indoor Location Beacon Manufacturing Base,

Sales Area and Its Competitors



Table 124. BLUEIOT Indoor Location Beacon Product Portfolios and Specifications

Table 125. BLUEIOT Indoor Location Beacon Sales (K Units), Revenue (\$ Million),

Price (US\$/Unit) and Gross Margin (2018-2023)

Table 126. BLUEIOT Main Business

Table 127. BLUEIOT Latest Developments

Table 128. BlueUp Basic Information, Indoor Location Beacon Manufacturing Base,

Sales Area and Its Competitors

Table 129. BlueUp Indoor Location Beacon Product Portfolios and Specifications

Table 130. BlueUp Indoor Location Beacon Sales (K Units), Revenue (\$ Million), Price

(US\$/Unit) and Gross Margin (2018-2023)

Table 131. BlueUp Main Business

Table 132. BlueUp Latest Developments

Table 133. Elainnovation Basic Information, Indoor Location Beacon Manufacturing

Base, Sales Area and Its Competitors

Table 134. Elainnovation Indoor Location Beacon Product Portfolios and Specifications

Table 135. Elainnovation Indoor Location Beacon Sales (K Units), Revenue (\$ Million),

Price (US\$/Unit) and Gross Margin (2018-2023)

Table 136. Elainnovation Main Business

Table 137. Elainnovation Latest Developments

Table 138. Feasycom Basic Information, Indoor Location Beacon Manufacturing Base,

Sales Area and Its Competitors

Table 139. Feasycom Indoor Location Beacon Product Portfolios and Specifications

Table 140. Feasycom Indoor Location Beacon Sales (K Units), Revenue (\$ Million),

Price (US\$/Unit) and Gross Margin (2018-2023)

Table 141. Feasycom Main Business

Table 142. Feasycom Latest Developments



List Of Figures

LIST OF FIGURES

- Figure 1. Picture of Indoor Location Beacon
- Figure 2. Indoor Location Beacon Report Years Considered
- Figure 3. Research Objectives
- Figure 4. Research Methodology
- Figure 5. Research Process and Data Source
- Figure 6. Global Indoor Location Beacon Sales Growth Rate 2018-2029 (K Units)
- Figure 7. Global Indoor Location Beacon Revenue Growth Rate 2018-2029 (\$ Millions)
- Figure 8. Indoor Location Beacon Sales by Region (2018, 2022 & 2029) & (\$ Millions)
- Figure 9. Product Picture of WiFi Beacons
- Figure 10. Product Picture of Bluetooth Beacons
- Figure 11. Global Indoor Location Beacon Sales Market Share by Type in 2022
- Figure 12. Global Indoor Location Beacon Revenue Market Share by Type (2018-2023)
- Figure 13. Indoor Location Beacon Consumed in Commercial
- Figure 14. Global Indoor Location Beacon Market: Commercial (2018-2023) & (K Units)
- Figure 15. Indoor Location Beacon Consumed in Household
- Figure 16. Global Indoor Location Beacon Market: Household (2018-2023) & (K Units)
- Figure 17. Indoor Location Beacon Consumed in Industrial
- Figure 18. Global Indoor Location Beacon Market: Industrial (2018-2023) & (K Units)
- Figure 19. Global Indoor Location Beacon Sales Market Share by Application (2022)
- Figure 20. Global Indoor Location Beacon Revenue Market Share by Application in 2022
- Figure 21. Indoor Location Beacon Sales Market by Company in 2022 (K Units)
- Figure 22. Global Indoor Location Beacon Sales Market Share by Company in 2022
- Figure 23. Indoor Location Beacon Revenue Market by Company in 2022 (\$ Million)
- Figure 24. Global Indoor Location Beacon Revenue Market Share by Company in 2022
- Figure 25. Global Indoor Location Beacon Sales Market Share by Geographic Region (2018-2023)
- Figure 26. Global Indoor Location Beacon Revenue Market Share by Geographic Region in 2022
- Figure 27. Americas Indoor Location Beacon Sales 2018-2023 (K Units)
- Figure 28. Americas Indoor Location Beacon Revenue 2018-2023 (\$ Millions)
- Figure 29. APAC Indoor Location Beacon Sales 2018-2023 (K Units)
- Figure 30. APAC Indoor Location Beacon Revenue 2018-2023 (\$ Millions)
- Figure 31. Europe Indoor Location Beacon Sales 2018-2023 (K Units)
- Figure 32. Europe Indoor Location Beacon Revenue 2018-2023 (\$ Millions)



- Figure 33. Middle East & Africa Indoor Location Beacon Sales 2018-2023 (K Units)
- Figure 34. Middle East & Africa Indoor Location Beacon Revenue 2018-2023 (\$ Millions)
- Figure 35. Americas Indoor Location Beacon Sales Market Share by Country in 2022
- Figure 36. Americas Indoor Location Beacon Revenue Market Share by Country in 2022
- Figure 37. Americas Indoor Location Beacon Sales Market Share by Type (2018-2023)
- Figure 38. Americas Indoor Location Beacon Sales Market Share by Application (2018-2023)
- Figure 39. United States Indoor Location Beacon Revenue Growth 2018-2023 (\$ Millions)
- Figure 40. Canada Indoor Location Beacon Revenue Growth 2018-2023 (\$ Millions)
- Figure 41. Mexico Indoor Location Beacon Revenue Growth 2018-2023 (\$ Millions)
- Figure 42. Brazil Indoor Location Beacon Revenue Growth 2018-2023 (\$ Millions)
- Figure 43. APAC Indoor Location Beacon Sales Market Share by Region in 2022
- Figure 44. APAC Indoor Location Beacon Revenue Market Share by Regions in 2022
- Figure 45. APAC Indoor Location Beacon Sales Market Share by Type (2018-2023)
- Figure 46. APAC Indoor Location Beacon Sales Market Share by Application (2018-2023)
- Figure 47. China Indoor Location Beacon Revenue Growth 2018-2023 (\$ Millions)
- Figure 48. Japan Indoor Location Beacon Revenue Growth 2018-2023 (\$ Millions)
- Figure 49. South Korea Indoor Location Beacon Revenue Growth 2018-2023 (\$ Millions)
- Figure 50. Southeast Asia Indoor Location Beacon Revenue Growth 2018-2023 (\$ Millions)
- Figure 51. India Indoor Location Beacon Revenue Growth 2018-2023 (\$ Millions)
- Figure 52. Australia Indoor Location Beacon Revenue Growth 2018-2023 (\$ Millions)
- Figure 53. China Taiwan Indoor Location Beacon Revenue Growth 2018-2023 (\$ Millions)
- Figure 54. Europe Indoor Location Beacon Sales Market Share by Country in 2022
- Figure 55. Europe Indoor Location Beacon Revenue Market Share by Country in 2022
- Figure 56. Europe Indoor Location Beacon Sales Market Share by Type (2018-2023)
- Figure 57. Europe Indoor Location Beacon Sales Market Share by Application (2018-2023)
- Figure 58. Germany Indoor Location Beacon Revenue Growth 2018-2023 (\$ Millions)
- Figure 59. France Indoor Location Beacon Revenue Growth 2018-2023 (\$ Millions)
- Figure 60. UK Indoor Location Beacon Revenue Growth 2018-2023 (\$ Millions)
- Figure 61. Italy Indoor Location Beacon Revenue Growth 2018-2023 (\$ Millions)
- Figure 62. Russia Indoor Location Beacon Revenue Growth 2018-2023 (\$ Millions)



Figure 63. Middle East & Africa Indoor Location Beacon Sales Market Share by Country in 2022

Figure 64. Middle East & Africa Indoor Location Beacon Revenue Market Share by Country in 2022

Figure 65. Middle East & Africa Indoor Location Beacon Sales Market Share by Type (2018-2023)

Figure 66. Middle East & Africa Indoor Location Beacon Sales Market Share by Application (2018-2023)

Figure 67. Egypt Indoor Location Beacon Revenue Growth 2018-2023 (\$ Millions)

Figure 68. South Africa Indoor Location Beacon Revenue Growth 2018-2023 (\$ Millions)

Figure 69. Israel Indoor Location Beacon Revenue Growth 2018-2023 (\$ Millions)

Figure 70. Turkey Indoor Location Beacon Revenue Growth 2018-2023 (\$ Millions)

Figure 71. GCC Country Indoor Location Beacon Revenue Growth 2018-2023 (\$ Millions)

Figure 72. Manufacturing Cost Structure Analysis of Indoor Location Beacon in 2022

Figure 73. Manufacturing Process Analysis of Indoor Location Beacon

Figure 74. Industry Chain Structure of Indoor Location Beacon

Figure 75. Channels of Distribution

Figure 76. Global Indoor Location Beacon Sales Market Forecast by Region (2024-2029)

Figure 77. Global Indoor Location Beacon Revenue Market Share Forecast by Region (2024-2029)

Figure 78. Global Indoor Location Beacon Sales Market Share Forecast by Type (2024-2029)

Figure 79. Global Indoor Location Beacon Revenue Market Share Forecast by Type (2024-2029)

Figure 80. Global Indoor Location Beacon Sales Market Share Forecast by Application (2024-2029)

Figure 81. Global Indoor Location Beacon Revenue Market Share Forecast by Application (2024-2029)



I would like to order

Product name: Global Indoor Location Beacon Market Growth 2023-2029

Product link: https://marketpublishers.com/r/G9002C7FF3B1EN.html

Price: US\$ 3,660.00 (Single User License / Electronic Delivery)

If you want to order Corporate License or Hard Copy, please, contact our Customer

Service:

info@marketpublishers.com

Payment

To pay by Credit Card (Visa, MasterCard, American Express, PayPal), please, click button on product page https://marketpublishers.com/r/G9002C7FF3B1EN.html

To pay by Wire Transfer, please, fill in your contact details in the form below:

First name:	
Last name:	
Email:	
Company:	
Address:	
City:	
Zip code:	
Country:	
Tel:	
Fax:	
Your message:	
	**All fields are required
	Custumer signature

Please, note that by ordering from marketpublishers.com you are agreeing to our Terms & Conditions at https://marketpublishers.com/docs/terms.html

To place an order via fax simply print this form, fill in the information below and fax the completed form to +44 20 7900 3970