

Global Individual Quick Freezing Machine Market Growth 2024-2030

https://marketpublishers.com/r/GFE045E1F8D6EN.html

Date: August 2024

Pages: 162

Price: US\$ 3,660.00 (Single User License)

ID: GFE045E1F8D6EN

Abstracts

The report requires updating with new data and is sent in 48 hours after order is placed.

According to our LPI (LP Information) latest study, the global Individual Quick Freezing Machine market size was valued at US\$ million in 2023. With growing demand in downstream market, the Individual Quick Freezing Machine is forecast to a readjusted size of US\$ million by 2030 with a CAGR of % during review period.

The research report highlights the growth potential of the global Individual Quick Freezing Machine market. Individual Quick Freezing Machine are expected to show stable growth in the future market. However, product differentiation, reducing costs, and supply chain optimization remain crucial for the widespread adoption of Individual Quick Freezing Machine. Market players need to invest in research and development, forge strategic partnerships, and align their offerings with evolving consumer preferences to capitalize on the immense opportunities presented by the Individual Quick Freezing Machine market.

Individual quick freezing is a special freezing method in which each and every product is frozen individually, even if multiple product types are frozen in the same area. For instance, every pea or each corn kennel is individually frozen completely and they do not lump together like a single block of ice.

The continuous expansion of the public's demand for individual freezing, the continuous development of quick freezing technology, and the continuous regulation of the entire freezing industry are the key factors driving the growth of the Individual Quick Freezing Machine market revenue.



Key Features:

The report on Individual Quick Freezing Machine market reflects various aspects and provide valuable insights into the industry.

Market Size and Growth: The research report provide an overview of the current size and growth of the Individual Quick Freezing Machine market. It may include historical data, market segmentation by Type (e.g., Spiral, Tunnel), and regional breakdowns.

Market Drivers and Challenges: The report can identify and analyse the factors driving the growth of the Individual Quick Freezing Machine market, such as government regulations, environmental concerns, technological advancements, and changing consumer preferences. It can also highlight the challenges faced by the industry, including infrastructure limitations, range anxiety, and high upfront costs.

Competitive Landscape: The research report provides analysis of the competitive landscape within the Individual Quick Freezing Machine market. It includes profiles of key players, their market share, strategies, and product offerings. The report can also highlight emerging players and their potential impact on the market.

Technological Developments: The research report can delve into the latest technological developments in the Individual Quick Freezing Machine industry. This include advancements in Individual Quick Freezing Machine technology, Individual Quick Freezing Machine new entrants, Individual Quick Freezing Machine new investment, and other innovations that are shaping the future of Individual Quick Freezing Machine.

Downstream Procumbent Preference: The report can shed light on customer procumbent behaviour and adoption trends in the Individual Quick Freezing Machine market. It includes factors influencing customer ' purchasing decisions, preferences for Individual Quick Freezing Machine product.

Government Policies and Incentives: The research report analyse the impact of government policies and incentives on the Individual Quick Freezing Machine market. This may include an assessment of regulatory frameworks, subsidies, tax incentives, and other measures aimed at promoting Individual Quick Freezing Machine market. The report also evaluates the effectiveness of these policies in driving market growth.

Environmental Impact and Sustainability: The research report assess the environmental



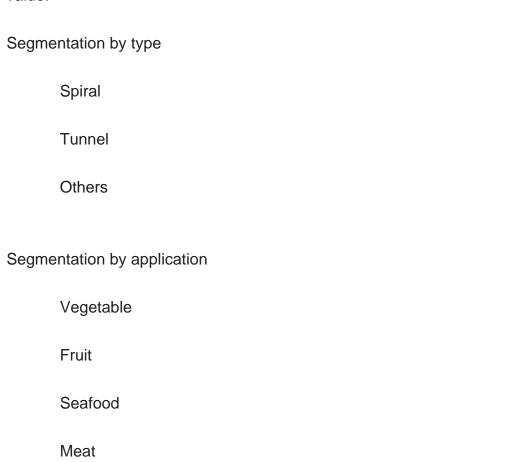
impact and sustainability aspects of the Individual Quick Freezing Machine market.

Market Forecasts and Future Outlook: Based on the analysis conducted, the research report provide market forecasts and outlook for the Individual Quick Freezing Machine industry. This includes projections of market size, growth rates, regional trends, and predictions on technological advancements and policy developments.

Recommendations and Opportunities: The report conclude with recommendations for industry stakeholders, policymakers, and investors. It highlights potential opportunities for market players to capitalize on emerging trends, overcome challenges, and contribute to the growth and development of the Individual Quick Freezing Machine market.

Market Segmentation:

Individual Quick Freezing Machine market is split by Type and by Application. For the period 2019-2030, the growth among segments provides accurate calculations and forecasts for consumption value by Type, and by Application in terms of volume and value.

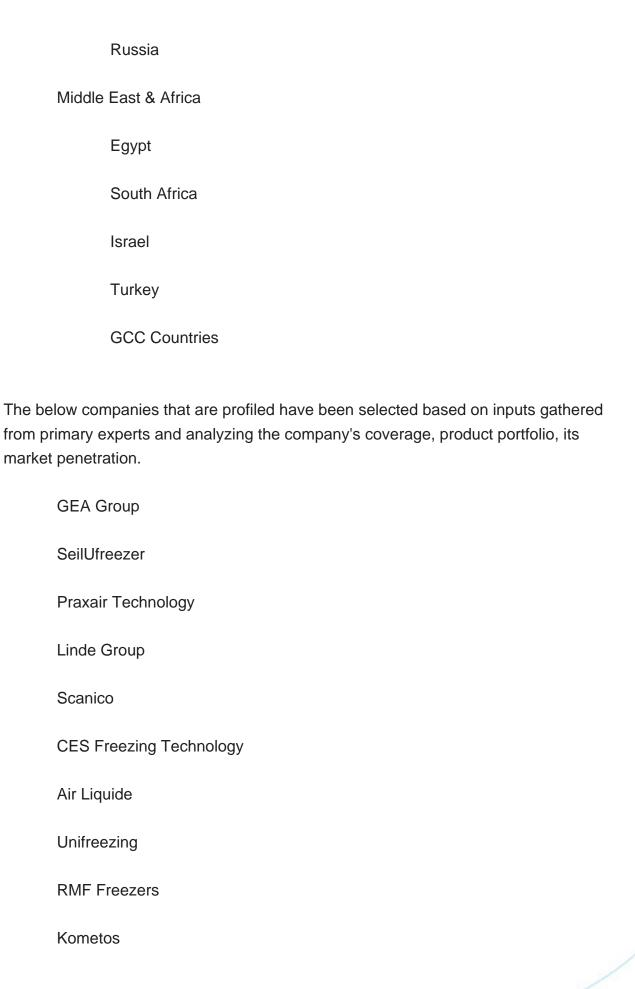




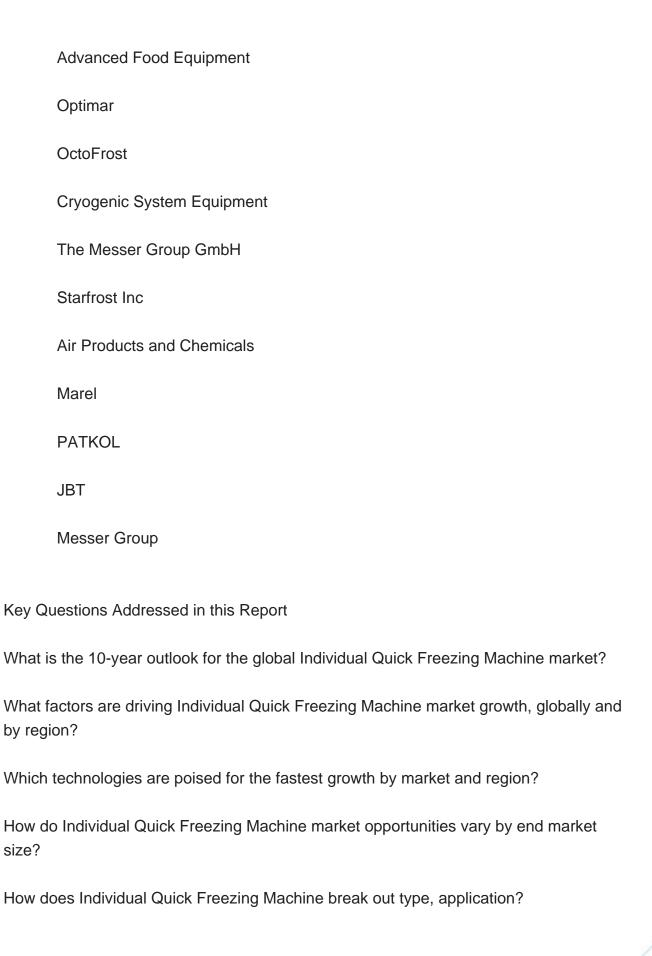
Others

nis report also splits the market by region:	
Americas	
	United States
	Canada
	Mexico
	Brazil
APAC	
	China
	Japan
	Korea
	Southeast Asia
	India
	Australia
Europe)
	Germany
	France
	UK
	Italy











Contents

1 SCOPE OF THE REPORT

- 1.1 Market Introduction
- 1.2 Years Considered
- 1.3 Research Objectives
- 1.4 Market Research Methodology
- 1.5 Research Process and Data Source
- 1.6 Economic Indicators
- 1.7 Currency Considered
- 1.8 Market Estimation Caveats

2 EXECUTIVE SUMMARY

- 2.1 World Market Overview
 - 2.1.1 Global Individual Quick Freezing Machine Annual Sales 2019-2030
- 2.1.2 World Current & Future Analysis for Individual Quick Freezing Machine by Geographic Region, 2019, 2023 & 2030
- 2.1.3 World Current & Future Analysis for Individual Quick Freezing Machine by Country/Region, 2019, 2023 & 2030
- 2.2 Individual Quick Freezing Machine Segment by Type
 - 2.2.1 Spiral
 - 2.2.2 Tunnel
 - 2.2.3 Others
- 2.3 Individual Quick Freezing Machine Sales by Type
- 2.3.1 Global Individual Quick Freezing Machine Sales Market Share by Type (2019-2024)
- 2.3.2 Global Individual Quick Freezing Machine Revenue and Market Share by Type (2019-2024)
- 2.3.3 Global Individual Quick Freezing Machine Sale Price by Type (2019-2024)
- 2.4 Individual Quick Freezing Machine Segment by Application
 - 2.4.1 Vegetable
 - 2.4.2 Fruit
 - 2.4.3 Seafood
 - 2.4.4 Meat
 - 2.4.5 Others
- 2.5 Individual Quick Freezing Machine Sales by Application
 - 2.5.1 Global Individual Quick Freezing Machine Sale Market Share by Application



(2019-2024)

- 2.5.2 Global Individual Quick Freezing Machine Revenue and Market Share by Application (2019-2024)
 - 2.5.3 Global Individual Quick Freezing Machine Sale Price by Application (2019-2024)

3 GLOBAL INDIVIDUAL QUICK FREEZING MACHINE BY COMPANY

- 3.1 Global Individual Quick Freezing Machine Breakdown Data by Company
- 3.1.1 Global Individual Quick Freezing Machine Annual Sales by Company (2019-2024)
- 3.1.2 Global Individual Quick Freezing Machine Sales Market Share by Company (2019-2024)
- 3.2 Global Individual Quick Freezing Machine Annual Revenue by Company (2019-2024)
 - 3.2.1 Global Individual Quick Freezing Machine Revenue by Company (2019-2024)
- 3.2.2 Global Individual Quick Freezing Machine Revenue Market Share by Company (2019-2024)
- 3.3 Global Individual Quick Freezing Machine Sale Price by Company
- 3.4 Key Manufacturers Individual Quick Freezing Machine Producing Area Distribution, Sales Area, Product Type
- 3.4.1 Key Manufacturers Individual Quick Freezing Machine Product Location Distribution
- 3.4.2 Players Individual Quick Freezing Machine Products Offered
- 3.5 Market Concentration Rate Analysis
 - 3.5.1 Competition Landscape Analysis
 - 3.5.2 Concentration Ratio (CR3, CR5 and CR10) & (2019-2024)
- 3.6 New Products and Potential Entrants
- 3.7 Mergers & Acquisitions, Expansion

4 WORLD HISTORIC REVIEW FOR INDIVIDUAL QUICK FREEZING MACHINE BY GEOGRAPHIC REGION

- 4.1 World Historic Individual Quick Freezing Machine Market Size by Geographic Region (2019-2024)
- 4.1.1 Global Individual Quick Freezing Machine Annual Sales by Geographic Region (2019-2024)
- 4.1.2 Global Individual Quick Freezing Machine Annual Revenue by Geographic Region (2019-2024)
- 4.2 World Historic Individual Quick Freezing Machine Market Size by Country/Region



(2019-2024)

- 4.2.1 Global Individual Quick Freezing Machine Annual Sales by Country/Region (2019-2024)
- 4.2.2 Global Individual Quick Freezing Machine Annual Revenue by Country/Region (2019-2024)
- 4.3 Americas Individual Quick Freezing Machine Sales Growth
- 4.4 APAC Individual Quick Freezing Machine Sales Growth
- 4.5 Europe Individual Quick Freezing Machine Sales Growth
- 4.6 Middle East & Africa Individual Quick Freezing Machine Sales Growth

5 AMERICAS

- 5.1 Americas Individual Quick Freezing Machine Sales by Country
 - 5.1.1 Americas Individual Quick Freezing Machine Sales by Country (2019-2024)
- 5.1.2 Americas Individual Quick Freezing Machine Revenue by Country (2019-2024)
- 5.2 Americas Individual Quick Freezing Machine Sales by Type
- 5.3 Americas Individual Quick Freezing Machine Sales by Application
- 5.4 United States
- 5.5 Canada
- 5.6 Mexico
- 5.7 Brazil

6 APAC

- 6.1 APAC Individual Quick Freezing Machine Sales by Region
 - 6.1.1 APAC Individual Quick Freezing Machine Sales by Region (2019-2024)
 - 6.1.2 APAC Individual Quick Freezing Machine Revenue by Region (2019-2024)
- 6.2 APAC Individual Quick Freezing Machine Sales by Type
- 6.3 APAC Individual Quick Freezing Machine Sales by Application
- 6.4 China
- 6.5 Japan
- 6.6 South Korea
- 6.7 Southeast Asia
- 6.8 India
- 6.9 Australia
- 6.10 China Taiwan

7 EUROPE



- 7.1 Europe Individual Quick Freezing Machine by Country
 - 7.1.1 Europe Individual Quick Freezing Machine Sales by Country (2019-2024)
 - 7.1.2 Europe Individual Quick Freezing Machine Revenue by Country (2019-2024)
- 7.2 Europe Individual Quick Freezing Machine Sales by Type
- 7.3 Europe Individual Quick Freezing Machine Sales by Application
- 7.4 Germany
- 7.5 France
- 7.6 UK
- 7.7 Italy
- 7.8 Russia

8 MIDDLE EAST & AFRICA

- 8.1 Middle East & Africa Individual Quick Freezing Machine by Country
- 8.1.1 Middle East & Africa Individual Quick Freezing Machine Sales by Country (2019-2024)
- 8.1.2 Middle East & Africa Individual Quick Freezing Machine Revenue by Country (2019-2024)
- 8.2 Middle East & Africa Individual Quick Freezing Machine Sales by Type
- 8.3 Middle East & Africa Individual Quick Freezing Machine Sales by Application
- 8.4 Egypt
- 8.5 South Africa
- 8.6 Israel
- 8.7 Turkey
- 8.8 GCC Countries

9 MARKET DRIVERS, CHALLENGES AND TRENDS

- 9.1 Market Drivers & Growth Opportunities
- 9.2 Market Challenges & Risks
- 9.3 Industry Trends

10 MANUFACTURING COST STRUCTURE ANALYSIS

- 10.1 Raw Material and Suppliers
- 10.2 Manufacturing Cost Structure Analysis of Individual Quick Freezing Machine
- 10.3 Manufacturing Process Analysis of Individual Quick Freezing Machine
- 10.4 Industry Chain Structure of Individual Quick Freezing Machine



11 MARKETING, DISTRIBUTORS AND CUSTOMER

- 11.1 Sales Channel
 - 11.1.1 Direct Channels
 - 11.1.2 Indirect Channels
- 11.2 Individual Quick Freezing Machine Distributors
- 11.3 Individual Quick Freezing Machine Customer

12 WORLD FORECAST REVIEW FOR INDIVIDUAL QUICK FREEZING MACHINE BY GEOGRAPHIC REGION

- 12.1 Global Individual Quick Freezing Machine Market Size Forecast by Region
- 12.1.1 Global Individual Quick Freezing Machine Forecast by Region (2025-2030)
- 12.1.2 Global Individual Quick Freezing Machine Annual Revenue Forecast by Region (2025-2030)
- 12.2 Americas Forecast by Country
- 12.3 APAC Forecast by Region
- 12.4 Europe Forecast by Country
- 12.5 Middle East & Africa Forecast by Country
- 12.6 Global Individual Quick Freezing Machine Forecast by Type
- 12.7 Global Individual Quick Freezing Machine Forecast by Application

13 KEY PLAYERS ANALYSIS

- 13.1 GEA Group
 - 13.1.1 GEA Group Company Information
- 13.1.2 GEA Group Individual Quick Freezing Machine Product Portfolios and Specifications
- 13.1.3 GEA Group Individual Quick Freezing Machine Sales, Revenue, Price and Gross Margin (2019-2024)
 - 13.1.4 GEA Group Main Business Overview
 - 13.1.5 GEA Group Latest Developments
- 13.2 SeilUfreezer
 - 13.2.1 SeilUfreezer Company Information
- 13.2.2 SeilUfreezer Individual Quick Freezing Machine Product Portfolios and Specifications
- 13.2.3 SeilUfreezer Individual Quick Freezing Machine Sales, Revenue, Price and Gross Margin (2019-2024)
 - 13.2.4 SeilUfreezer Main Business Overview



- 13.2.5 SeilUfreezer Latest Developments
- 13.3 Praxair Technology
 - 13.3.1 Praxair Technology Company Information
- 13.3.2 Praxair Technology Individual Quick Freezing Machine Product Portfolios and Specifications
- 13.3.3 Praxair Technology Individual Quick Freezing Machine Sales, Revenue, Price and Gross Margin (2019-2024)
 - 13.3.4 Praxair Technology Main Business Overview
 - 13.3.5 Praxair Technology Latest Developments
- 13.4 Linde Group
 - 13.4.1 Linde Group Company Information
- 13.4.2 Linde Group Individual Quick Freezing Machine Product Portfolios and Specifications
- 13.4.3 Linde Group Individual Quick Freezing Machine Sales, Revenue, Price and Gross Margin (2019-2024)
 - 13.4.4 Linde Group Main Business Overview
 - 13.4.5 Linde Group Latest Developments
- 13.5 Scanico
 - 13.5.1 Scanico Company Information
- 13.5.2 Scanico Individual Quick Freezing Machine Product Portfolios and Specifications
- 13.5.3 Scanico Individual Quick Freezing Machine Sales, Revenue, Price and Gross Margin (2019-2024)
 - 13.5.4 Scanico Main Business Overview
 - 13.5.5 Scanico Latest Developments
- 13.6 CES Freezing Technology
 - 13.6.1 CES Freezing Technology Company Information
 - 13.6.2 CES Freezing Technology Individual Quick Freezing Machine Product
- Portfolios and Specifications
- 13.6.3 CES Freezing Technology Individual Quick Freezing Machine Sales, Revenue, Price and Gross Margin (2019-2024)
 - 13.6.4 CES Freezing Technology Main Business Overview
 - 13.6.5 CES Freezing Technology Latest Developments
- 13.7 Air Liquide
 - 13.7.1 Air Liquide Company Information
- 13.7.2 Air Liquide Individual Quick Freezing Machine Product Portfolios and Specifications
- 13.7.3 Air Liquide Individual Quick Freezing Machine Sales, Revenue, Price and Gross Margin (2019-2024)



- 13.7.4 Air Liquide Main Business Overview
- 13.7.5 Air Liquide Latest Developments
- 13.8 Unifreezing
 - 13.8.1 Unifreezing Company Information
- 13.8.2 Unifreezing Individual Quick Freezing Machine Product Portfolios and Specifications
- 13.8.3 Unifreezing Individual Quick Freezing Machine Sales, Revenue, Price and Gross Margin (2019-2024)
 - 13.8.4 Unifreezing Main Business Overview
 - 13.8.5 Unifreezing Latest Developments
- 13.9 RMF Freezers
- 13.9.1 RMF Freezers Company Information
- 13.9.2 RMF Freezers Individual Quick Freezing Machine Product Portfolios and Specifications
- 13.9.3 RMF Freezers Individual Quick Freezing Machine Sales, Revenue, Price and Gross Margin (2019-2024)
 - 13.9.4 RMF Freezers Main Business Overview
 - 13.9.5 RMF Freezers Latest Developments
- 13.10 Kometos
 - 13.10.1 Kometos Company Information
- 13.10.2 Kometos Individual Quick Freezing Machine Product Portfolios and Specifications
- 13.10.3 Kometos Individual Quick Freezing Machine Sales, Revenue, Price and Gross Margin (2019-2024)
 - 13.10.4 Kometos Main Business Overview
 - 13.10.5 Kometos Latest Developments
- 13.11 Advanced Food Equipment
 - 13.11.1 Advanced Food Equipment Company Information
- 13.11.2 Advanced Food Equipment Individual Quick Freezing Machine Product Portfolios and Specifications
 - 13.11.3 Advanced Food Equipment Individual Quick Freezing Machine Sales,
- Revenue, Price and Gross Margin (2019-2024)
 - 13.11.4 Advanced Food Equipment Main Business Overview
 - 13.11.5 Advanced Food Equipment Latest Developments
- 13.12 Optimar
 - 13.12.1 Optimar Company Information
- 13.12.2 Optimar Individual Quick Freezing Machine Product Portfolios and Specifications
- 13.12.3 Optimar Individual Quick Freezing Machine Sales, Revenue, Price and Gross



Margin (2019-2024)

- 13.12.4 Optimar Main Business Overview
- 13.12.5 Optimar Latest Developments
- 13.13 OctoFrost
 - 13.13.1 OctoFrost Company Information
- 13.13.2 OctoFrost Individual Quick Freezing Machine Product Portfolios and Specifications
- 13.13.3 OctoFrost Individual Quick Freezing Machine Sales, Revenue, Price and Gross Margin (2019-2024)
 - 13.13.4 OctoFrost Main Business Overview
 - 13.13.5 OctoFrost Latest Developments
- 13.14 Cryogenic System Equipment
 - 13.14.1 Cryogenic System Equipment Company Information
- 13.14.2 Cryogenic System Equipment Individual Quick Freezing Machine Product Portfolios and Specifications
- 13.14.3 Cryogenic System Equipment Individual Quick Freezing Machine Sales, Revenue, Price and Gross Margin (2019-2024)
- 13.14.4 Cryogenic System Equipment Main Business Overview
- 13.14.5 Cryogenic System Equipment Latest Developments
- 13.15 The Messer Group GmbH
- 13.15.1 The Messer Group GmbH Company Information
- 13.15.2 The Messer Group GmbH Individual Quick Freezing Machine Product Portfolios and Specifications
- 13.15.3 The Messer Group GmbH Individual Quick Freezing Machine Sales, Revenue, Price and Gross Margin (2019-2024)
 - 13.15.4 The Messer Group GmbH Main Business Overview
 - 13.15.5 The Messer Group GmbH Latest Developments
- 13.16 Starfrost Inc
 - 13.16.1 Starfrost Inc Company Information
- 13.16.2 Starfrost Inc Individual Quick Freezing Machine Product Portfolios and Specifications
- 13.16.3 Starfrost Inc Individual Quick Freezing Machine Sales, Revenue, Price and Gross Margin (2019-2024)
 - 13.16.4 Starfrost Inc Main Business Overview
 - 13.16.5 Starfrost Inc Latest Developments
- 13.17 Air Products and Chemicals
 - 13.17.1 Air Products and Chemicals Company Information
- 13.17.2 Air Products and Chemicals Individual Quick Freezing Machine Product Portfolios and Specifications



13.17.3 Air Products and Chemicals Individual Quick Freezing Machine Sales,

Revenue, Price and Gross Margin (2019-2024)

- 13.17.4 Air Products and Chemicals Main Business Overview
- 13.17.5 Air Products and Chemicals Latest Developments
- 13.18 Marel
 - 13.18.1 Marel Company Information
 - 13.18.2 Marel Individual Quick Freezing Machine Product Portfolios and Specifications
- 13.18.3 Marel Individual Quick Freezing Machine Sales, Revenue, Price and Gross Margin (2019-2024)
 - 13.18.4 Marel Main Business Overview
 - 13.18.5 Marel Latest Developments
- 13.19 PATKOL
- 13.19.1 PATKOL Company Information
- 13.19.2 PATKOL Individual Quick Freezing Machine Product Portfolios and

Specifications

- 13.19.3 PATKOL Individual Quick Freezing Machine Sales, Revenue, Price and Gross Margin (2019-2024)
 - 13.19.4 PATKOL Main Business Overview
 - 13.19.5 PATKOL Latest Developments
- 13.20 JBT
 - 13.20.1 JBT Company Information
 - 13.20.2 JBT Individual Quick Freezing Machine Product Portfolios and Specifications
- 13.20.3 JBT Individual Quick Freezing Machine Sales, Revenue, Price and Gross

Margin (2019-2024)

- 13.20.4 JBT Main Business Overview
- 13.20.5 JBT Latest Developments
- 13.21 Messer Group
 - 13.21.1 Messer Group Company Information
- 13.21.2 Messer Group Individual Quick Freezing Machine Product Portfolios and Specifications
- 13.21.3 Messer Group Individual Quick Freezing Machine Sales, Revenue, Price and Gross Margin (2019-2024)
 - 13.21.4 Messer Group Main Business Overview
 - 13.21.5 Messer Group Latest Developments

14 RESEARCH FINDINGS AND CONCLUSION



List Of Tables

LIST OF TABLES

Table 1. Individual Quick Freezing Machine Annual Sales CAGR by Geographic Region (2019, 2023 & 2030) & (\$ millions)

Table 2. Individual Quick Freezing Machine Annual Sales CAGR by Country/Region (2019, 2023 & 2030) & (\$ millions)

Table 3. Major Players of Spiral

Table 4. Major Players of Tunnel

Table 5. Major Players of Others

Table 6. Global Individual Quick Freezing Machine Sales by Type (2019-2024) & (K Units)

Table 7. Global Individual Quick Freezing Machine Sales Market Share by Type (2019-2024)

Table 8. Global Individual Quick Freezing Machine Revenue by Type (2019-2024) & (\$million)

Table 9. Global Individual Quick Freezing Machine Revenue Market Share by Type (2019-2024)

Table 10. Global Individual Quick Freezing Machine Sale Price by Type (2019-2024) & (US\$/Unit)

Table 11. Global Individual Quick Freezing Machine Sales by Application (2019-2024) & (K Units)

Table 12. Global Individual Quick Freezing Machine Sales Market Share by Application (2019-2024)

Table 13. Global Individual Quick Freezing Machine Revenue by Application (2019-2024)

Table 14. Global Individual Quick Freezing Machine Revenue Market Share by Application (2019-2024)

Table 15. Global Individual Quick Freezing Machine Sale Price by Application (2019-2024) & (US\$/Unit)

Table 16. Global Individual Quick Freezing Machine Sales by Company (2019-2024) & (K Units)

Table 17. Global Individual Quick Freezing Machine Sales Market Share by Company (2019-2024)

Table 18. Global Individual Quick Freezing Machine Revenue by Company (2019-2024) (\$ Millions)

Table 19. Global Individual Quick Freezing Machine Revenue Market Share by Company (2019-2024)



- Table 20. Global Individual Quick Freezing Machine Sale Price by Company (2019-2024) & (US\$/Unit)
- Table 21. Key Manufacturers Individual Quick Freezing Machine Producing Area Distribution and Sales Area
- Table 22. Players Individual Quick Freezing Machine Products Offered
- Table 23. Individual Quick Freezing Machine Concentration Ratio (CR3, CR5 and CR10) & (2019-2024)
- Table 24. New Products and Potential Entrants
- Table 25. Mergers & Acquisitions, Expansion
- Table 26. Global Individual Quick Freezing Machine Sales by Geographic Region (2019-2024) & (K Units)
- Table 27. Global Individual Quick Freezing Machine Sales Market Share Geographic Region (2019-2024)
- Table 28. Global Individual Quick Freezing Machine Revenue by Geographic Region (2019-2024) & (\$ millions)
- Table 29. Global Individual Quick Freezing Machine Revenue Market Share by Geographic Region (2019-2024)
- Table 30. Global Individual Quick Freezing Machine Sales by Country/Region (2019-2024) & (K Units)
- Table 31. Global Individual Quick Freezing Machine Sales Market Share by Country/Region (2019-2024)
- Table 32. Global Individual Quick Freezing Machine Revenue by Country/Region (2019-2024) & (\$ millions)
- Table 33. Global Individual Quick Freezing Machine Revenue Market Share by Country/Region (2019-2024)
- Table 34. Americas Individual Quick Freezing Machine Sales by Country (2019-2024) & (K Units)
- Table 35. Americas Individual Quick Freezing Machine Sales Market Share by Country (2019-2024)
- Table 36. Americas Individual Quick Freezing Machine Revenue by Country (2019-2024) & (\$ Millions)
- Table 37. Americas Individual Quick Freezing Machine Revenue Market Share by Country (2019-2024)
- Table 38. Americas Individual Quick Freezing Machine Sales by Type (2019-2024) & (K Units)
- Table 39. Americas Individual Quick Freezing Machine Sales by Application (2019-2024) & (K Units)
- Table 40. APAC Individual Quick Freezing Machine Sales by Region (2019-2024) & (K Units)



- Table 41. APAC Individual Quick Freezing Machine Sales Market Share by Region (2019-2024)
- Table 42. APAC Individual Quick Freezing Machine Revenue by Region (2019-2024) & (\$ Millions)
- Table 43. APAC Individual Quick Freezing Machine Revenue Market Share by Region (2019-2024)
- Table 44. APAC Individual Quick Freezing Machine Sales by Type (2019-2024) & (K Units)
- Table 45. APAC Individual Quick Freezing Machine Sales by Application (2019-2024) & (K Units)
- Table 46. Europe Individual Quick Freezing Machine Sales by Country (2019-2024) & (K Units)
- Table 47. Europe Individual Quick Freezing Machine Sales Market Share by Country (2019-2024)
- Table 48. Europe Individual Quick Freezing Machine Revenue by Country (2019-2024) & (\$ Millions)
- Table 49. Europe Individual Quick Freezing Machine Revenue Market Share by Country (2019-2024)
- Table 50. Europe Individual Quick Freezing Machine Sales by Type (2019-2024) & (K Units)
- Table 51. Europe Individual Quick Freezing Machine Sales by Application (2019-2024) & (K Units)
- Table 52. Middle East & Africa Individual Quick Freezing Machine Sales by Country (2019-2024) & (K Units)
- Table 53. Middle East & Africa Individual Quick Freezing Machine Sales Market Share by Country (2019-2024)
- Table 54. Middle East & Africa Individual Quick Freezing Machine Revenue by Country (2019-2024) & (\$ Millions)
- Table 55. Middle East & Africa Individual Quick Freezing Machine Revenue Market Share by Country (2019-2024)
- Table 56. Middle East & Africa Individual Quick Freezing Machine Sales by Type (2019-2024) & (K Units)
- Table 57. Middle East & Africa Individual Quick Freezing Machine Sales by Application (2019-2024) & (K Units)
- Table 58. Key Market Drivers & Growth Opportunities of Individual Quick Freezing Machine
- Table 59. Key Market Challenges & Risks of Individual Quick Freezing Machine
- Table 60. Key Industry Trends of Individual Quick Freezing Machine
- Table 61. Individual Quick Freezing Machine Raw Material



- Table 62. Key Suppliers of Raw Materials
- Table 63. Individual Quick Freezing Machine Distributors List
- Table 64. Individual Quick Freezing Machine Customer List
- Table 65. Global Individual Quick Freezing Machine Sales Forecast by Region (2025-2030) & (K Units)
- Table 66. Global Individual Quick Freezing Machine Revenue Forecast by Region (2025-2030) & (\$ millions)
- Table 67. Americas Individual Quick Freezing Machine Sales Forecast by Country (2025-2030) & (K Units)
- Table 68. Americas Individual Quick Freezing Machine Revenue Forecast by Country (2025-2030) & (\$ millions)
- Table 69. APAC Individual Quick Freezing Machine Sales Forecast by Region (2025-2030) & (K Units)
- Table 70. APAC Individual Quick Freezing Machine Revenue Forecast by Region (2025-2030) & (\$ millions)
- Table 71. Europe Individual Quick Freezing Machine Sales Forecast by Country (2025-2030) & (K Units)
- Table 72. Europe Individual Quick Freezing Machine Revenue Forecast by Country (2025-2030) & (\$ millions)
- Table 73. Middle East & Africa Individual Quick Freezing Machine Sales Forecast by Country (2025-2030) & (K Units)
- Table 74. Middle East & Africa Individual Quick Freezing Machine Revenue Forecast by Country (2025-2030) & (\$ millions)
- Table 75. Global Individual Quick Freezing Machine Sales Forecast by Type (2025-2030) & (K Units)
- Table 76. Global Individual Quick Freezing Machine Revenue Forecast by Type (2025-2030) & (\$ Millions)
- Table 77. Global Individual Quick Freezing Machine Sales Forecast by Application (2025-2030) & (K Units)
- Table 78. Global Individual Quick Freezing Machine Revenue Forecast by Application (2025-2030) & (\$ Millions)
- Table 79. GEA Group Basic Information, Individual Quick Freezing Machine Manufacturing Base, Sales Area and Its Competitors
- Table 80. GEA Group Individual Quick Freezing Machine Product Portfolios and Specifications
- Table 81. GEA Group Individual Quick Freezing Machine Sales (K Units), Revenue (\$ Million), Price (US\$/Unit) and Gross Margin (2019-2024)
- Table 82. GEA Group Main Business
- Table 83. GEA Group Latest Developments



Table 84. SeilUfreezer Basic Information, Individual Quick Freezing Machine Manufacturing Base, Sales Area and Its Competitors

Table 85. SeilUfreezer Individual Quick Freezing Machine Product Portfolios and Specifications

Table 86. SeilUfreezer Individual Quick Freezing Machine Sales (K Units), Revenue (\$ Million), Price (US\$/Unit) and Gross Margin (2019-2024)

Table 87. SeilUfreezer Main Business

Table 88. SeilUfreezer Latest Developments

Table 89. Praxair Technology Basic Information, Individual Quick Freezing Machine Manufacturing Base, Sales Area and Its Competitors

Table 90. Praxair Technology Individual Quick Freezing Machine Product Portfolios and Specifications

Table 91. Praxair Technology Individual Quick Freezing Machine Sales (K Units),

Revenue (\$ Million), Price (US\$/Unit) and Gross Margin (2019-2024)

Table 92. Praxair Technology Main Business

Table 93. Praxair Technology Latest Developments

Table 94. Linde Group Basic Information, Individual Quick Freezing Machine

Manufacturing Base, Sales Area and Its Competitors

Table 95. Linde Group Individual Quick Freezing Machine Product Portfolios and Specifications

Table 96. Linde Group Individual Quick Freezing Machine Sales (K Units), Revenue (\$ Million), Price (US\$/Unit) and Gross Margin (2019-2024)

Table 97. Linde Group Main Business

Table 98. Linde Group Latest Developments

Table 99. Scanico Basic Information, Individual Quick Freezing Machine Manufacturing Base, Sales Area and Its Competitors

Table 100. Scanico Individual Quick Freezing Machine Product Portfolios and Specifications

Table 101. Scanico Individual Quick Freezing Machine Sales (K Units), Revenue (\$ Million), Price (US\$/Unit) and Gross Margin (2019-2024)

Table 102. Scanico Main Business

Table 103. Scanico Latest Developments

Table 104. CES Freezing Technology Basic Information, Individual Quick Freezing Machine Manufacturing Base, Sales Area and Its Competitors

Table 105. CES Freezing Technology Individual Quick Freezing Machine Product Portfolios and Specifications

Table 106. CES Freezing Technology Individual Quick Freezing Machine Sales (K Units), Revenue (\$ Million), Price (US\$/Unit) and Gross Margin (2019-2024)

Table 107. CES Freezing Technology Main Business



Table 108. CES Freezing Technology Latest Developments

Table 109. Air Liquide Basic Information, Individual Quick Freezing Machine

Manufacturing Base, Sales Area and Its Competitors

Table 110. Air Liquide Individual Quick Freezing Machine Product Portfolios and Specifications

Table 111. Air Liquide Individual Quick Freezing Machine Sales (K Units), Revenue (\$ Million), Price (US\$/Unit) and Gross Margin (2019-2024)

Table 112. Air Liquide Main Business

Table 113. Air Liquide Latest Developments

Table 114. Unifreezing Basic Information, Individual Quick Freezing Machine

Manufacturing Base, Sales Area and Its Competitors

Table 115. Unifreezing Individual Quick Freezing Machine Product Portfolios and Specifications

Table 116. Unifreezing Individual Quick Freezing Machine Sales (K Units), Revenue (\$ Million), Price (US\$/Unit) and Gross Margin (2019-2024)

Table 117. Unifreezing Main Business

Table 118. Unifreezing Latest Developments

Table 119. RMF Freezers Basic Information, Individual Quick Freezing Machine Manufacturing Base, Sales Area and Its Competitors

Table 120. RMF Freezers Individual Quick Freezing Machine Product Portfolios and Specifications

Table 121. RMF Freezers Individual Quick Freezing Machine Sales (K Units), Revenue (\$ Million), Price (US\$/Unit) and Gross Margin (2019-2024)

Table 122. RMF Freezers Main Business

Table 123. RMF Freezers Latest Developments

Table 124. Kometos Basic Information, Individual Quick Freezing Machine

Manufacturing Base, Sales Area and Its Competitors

Table 125. Kometos Individual Quick Freezing Machine Product Portfolios and Specifications

Table 126. Kometos Individual Quick Freezing Machine Sales (K Units), Revenue (\$ Million), Price (US\$/Unit) and Gross Margin (2019-2024)

Table 127. Kometos Main Business

Table 128. Kometos Latest Developments

Table 129. Advanced Food Equipment Basic Information, Individual Quick Freezing Machine Manufacturing Base, Sales Area and Its Competitors

Table 130. Advanced Food Equipment Individual Quick Freezing Machine Product Portfolios and Specifications

Table 131. Advanced Food Equipment Individual Quick Freezing Machine Sales (K Units), Revenue (\$ Million), Price (US\$/Unit) and Gross Margin (2019-2024)



Table 132. Advanced Food Equipment Main Business

Table 133. Advanced Food Equipment Latest Developments

Table 134. Optimar Basic Information, Individual Quick Freezing Machine

Manufacturing Base, Sales Area and Its Competitors

Table 135. Optimar Individual Quick Freezing Machine Product Portfolios and Specifications

Table 136. Optimar Individual Quick Freezing Machine Sales (K Units), Revenue (\$

Million), Price (US\$/Unit) and Gross Margin (2019-2024)

Table 137. Optimar Main Business

Table 138. Optimar Latest Developments

Table 139. OctoFrost Basic Information, Individual Quick Freezing Machine

Manufacturing Base, Sales Area and Its Competitors

Table 140. OctoFrost Individual Quick Freezing Machine Product Portfolios and Specifications

Table 141. OctoFrost Individual Quick Freezing Machine Sales (K Units), Revenue (\$

Million), Price (US\$/Unit) and Gross Margin (2019-2024)

Table 142. OctoFrost Main Business

Table 143. OctoFrost Latest Developments

Table 144. Cryogenic System Equipment Basic Information, Individual Quick Freezing

Machine Manufacturing Base, Sales Area and Its Competitors

Table 145. Cryogenic System Equipment Individual Quick Freezing Machine Product Portfolios and Specifications

Table 146. Cryogenic System Equipment Individual Quick Freezing Machine Sales (K

Units), Revenue (\$ Million), Price (US\$/Unit) and Gross Margin (2019-2024)

Table 147. Cryogenic System Equipment Main Business

Table 148. Cryogenic System Equipment Latest Developments

Table 149. The Messer Group GmbH Basic Information, Individual Quick Freezing

Machine Manufacturing Base, Sales Area and Its Competitors

Table 150. The Messer Group GmbH Individual Quick Freezing Machine Product

Portfolios and Specifications

Table 151. The Messer Group GmbH Individual Quick Freezing Machine Sales (K

Units), Revenue (\$ Million), Price (US\$/Unit) and Gross Margin (2019-2024)

Table 152. The Messer Group GmbH Main Business

Table 153. The Messer Group GmbH Latest Developments

Table 154. Starfrost Inc Basic Information, Individual Quick Freezing Machine

Manufacturing Base, Sales Area and Its Competitors

Table 155. Starfrost Inc Individual Quick Freezing Machine Product Portfolios and Specifications

Table 156. Starfrost Inc Individual Quick Freezing Machine Sales (K Units), Revenue (\$



Million), Price (US\$/Unit) and Gross Margin (2019-2024)

Table 157. Starfrost Inc Main Business

Table 158. Starfrost Inc Latest Developments

Table 159. Air Products and Chemicals Basic Information, Individual Quick Freezing Machine Manufacturing Base, Sales Area and Its Competitors

Table 160. Air Products and Chemicals Individual Quick Freezing Machine Product Portfolios and Specifications

Table 161. Air Products and Chemicals Individual Quick Freezing Machine Sales (K Units), Revenue (\$ Million), Price (US\$/Unit) and Gross Margin (2019-2024)

Table 162. Air Products and Chemicals Main Business

Table 163. Air Products and Chemicals Latest Developments

Table 164. Marel Basic Information, Individual Quick Freezing Machine Manufacturing Base, Sales Area and Its Competitors

Table 165. Marel Individual Quick Freezing Machine Product Portfolios and Specifications

Table 166. Marel Individual Quick Freezing Machine Sales (K Units), Revenue (\$ Million), Price (US\$/Unit) and Gross Margin (2019-2024)

Table 167. Marel Main Business

Table 168. Marel Latest Developments

Table 169. PATKOL Basic Information, Individual Quick Freezing Machine

Manufacturing Base, Sales Area and Its Competitors

Table 170. PATKOL Individual Quick Freezing Machine Product Portfolios and Specifications

Table 171. PATKOL Individual Quick Freezing Machine Sales (K Units), Revenue (\$ Million), Price (US\$/Unit) and Gross Margin (2019-2024)

Table 172. PATKOL Main Business

Table 173. PATKOL Latest Developments

Table 174. JBT Basic Information, Individual Quick Freezing Machine Manufacturing

Base, Sales Area and Its Competitors

Table 175. JBT Individual Quick Freezing Machine Product Portfolios and Specifications

Table 176. JBT Individual Quick Freezing Machine Sales (K Units), Revenue (\$ Million),

Price (US\$/Unit) and Gross Margin (2019-2024)

Table 177. JBT Main Business

Table 178. JBT Latest Developments

Table 179. Messer Group Basic Information, Individual Quick Freezing Machine Manufacturing Base, Sales Area and Its Competitors

Table 180. Messer Group Individual Quick Freezing Machine Product Portfolios and Specifications

Table 181. Messer Group Individual Quick Freezing Machine Sales (K Units), Revenue



(\$ Million), Price (US\$/Unit) and Gross Margin (2019-2024)

Table 182. Messer Group Main Business

Table 183. Messer Group Latest Developments



List Of Figures

LIST OF FIGURES

- Figure 1. Picture of Individual Quick Freezing Machine
- Figure 2. Individual Quick Freezing Machine Report Years Considered
- Figure 3. Research Objectives
- Figure 4. Research Methodology
- Figure 5. Research Process and Data Source
- Figure 6. Global Individual Quick Freezing Machine Sales Growth Rate 2019-2030 (K Units)
- Figure 7. Global Individual Quick Freezing Machine Revenue Growth Rate 2019-2030 (\$ Millions)
- Figure 8. Individual Quick Freezing Machine Sales by Region (2019, 2023 & 2030) & (\$ Millions)
- Figure 9. Product Picture of Spiral
- Figure 10. Product Picture of Tunnel
- Figure 11. Product Picture of Others
- Figure 12. Global Individual Quick Freezing Machine Sales Market Share by Type in 2023
- Figure 13. Global Individual Quick Freezing Machine Revenue Market Share by Type (2019-2024)
- Figure 14. Individual Quick Freezing Machine Consumed in Vegetable
- Figure 15. Global Individual Quick Freezing Machine Market: Vegetable (2019-2024) & (K Units)
- Figure 16. Individual Quick Freezing Machine Consumed in Fruit
- Figure 17. Global Individual Quick Freezing Machine Market: Fruit (2019-2024) & (K Units)
- Figure 18. Individual Quick Freezing Machine Consumed in Seafood
- Figure 19. Global Individual Quick Freezing Machine Market: Seafood (2019-2024) & (K Units)
- Figure 20. Individual Quick Freezing Machine Consumed in Meat
- Figure 21. Global Individual Quick Freezing Machine Market: Meat (2019-2024) & (K Units)
- Figure 22. Individual Quick Freezing Machine Consumed in Others
- Figure 23. Global Individual Quick Freezing Machine Market: Others (2019-2024) & (K Units)
- Figure 24. Global Individual Quick Freezing Machine Sales Market Share by Application (2023)



- Figure 25. Global Individual Quick Freezing Machine Revenue Market Share by Application in 2023
- Figure 26. Individual Quick Freezing Machine Sales Market by Company in 2023 (K Units)
- Figure 27. Global Individual Quick Freezing Machine Sales Market Share by Company in 2023
- Figure 28. Individual Quick Freezing Machine Revenue Market by Company in 2023 (\$ Million)
- Figure 29. Global Individual Quick Freezing Machine Revenue Market Share by Company in 2023
- Figure 30. Global Individual Quick Freezing Machine Sales Market Share by Geographic Region (2019-2024)
- Figure 31. Global Individual Quick Freezing Machine Revenue Market Share by Geographic Region in 2023
- Figure 32. Americas Individual Quick Freezing Machine Sales 2019-2024 (K Units)
- Figure 33. Americas Individual Quick Freezing Machine Revenue 2019-2024 (\$ Millions)
- Figure 34. APAC Individual Quick Freezing Machine Sales 2019-2024 (K Units)
- Figure 35. APAC Individual Quick Freezing Machine Revenue 2019-2024 (\$ Millions)
- Figure 36. Europe Individual Quick Freezing Machine Sales 2019-2024 (K Units)
- Figure 37. Europe Individual Quick Freezing Machine Revenue 2019-2024 (\$ Millions)
- Figure 38. Middle East & Africa Individual Quick Freezing Machine Sales 2019-2024 (K Units)
- Figure 39. Middle East & Africa Individual Quick Freezing Machine Revenue 2019-2024 (\$ Millions)
- Figure 40. Americas Individual Quick Freezing Machine Sales Market Share by Country in 2023
- Figure 41. Americas Individual Quick Freezing Machine Revenue Market Share by Country in 2023
- Figure 42. Americas Individual Quick Freezing Machine Sales Market Share by Type (2019-2024)
- Figure 43. Americas Individual Quick Freezing Machine Sales Market Share by Application (2019-2024)
- Figure 44. United States Individual Quick Freezing Machine Revenue Growth 2019-2024 (\$ Millions)
- Figure 45. Canada Individual Quick Freezing Machine Revenue Growth 2019-2024 (\$ Millions)
- Figure 46. Mexico Individual Quick Freezing Machine Revenue Growth 2019-2024 (\$ Millions)
- Figure 47. Brazil Individual Quick Freezing Machine Revenue Growth 2019-2024 (\$



Millions)

Figure 48. APAC Individual Quick Freezing Machine Sales Market Share by Region in 2023

Figure 49. APAC Individual Quick Freezing Machine Revenue Market Share by Regions in 2023

Figure 50. APAC Individual Quick Freezing Machine Sales Market Share by Type (2019-2024)

Figure 51. APAC Individual Quick Freezing Machine Sales Market Share by Application (2019-2024)

Figure 52. China Individual Quick Freezing Machine Revenue Growth 2019-2024 (\$ Millions)

Figure 53. Japan Individual Quick Freezing Machine Revenue Growth 2019-2024 (\$ Millions)

Figure 54. South Korea Individual Quick Freezing Machine Revenue Growth 2019-2024 (\$ Millions)

Figure 55. Southeast Asia Individual Quick Freezing Machine Revenue Growth 2019-2024 (\$ Millions)

Figure 56. India Individual Quick Freezing Machine Revenue Growth 2019-2024 (\$ Millions)

Figure 57. Australia Individual Quick Freezing Machine Revenue Growth 2019-2024 (\$ Millions)

Figure 58. China Taiwan Individual Quick Freezing Machine Revenue Growth 2019-2024 (\$ Millions)

Figure 59. Europe Individual Quick Freezing Machine Sales Market Share by Country in 2023

Figure 60. Europe Individual Quick Freezing Machine Revenue Market Share by Country in 2023

Figure 61. Europe Individual Quick Freezing Machine Sales Market Share by Type (2019-2024)

Figure 62. Europe Individual Quick Freezing Machine Sales Market Share by Application (2019-2024)

Figure 63. Germany Individual Quick Freezing Machine Revenue Growth 2019-2024 (\$ Millions)

Figure 64. France Individual Quick Freezing Machine Revenue Growth 2019-2024 (\$ Millions)

Figure 65. UK Individual Quick Freezing Machine Revenue Growth 2019-2024 (\$ Millions)

Figure 66. Italy Individual Quick Freezing Machine Revenue Growth 2019-2024 (\$ Millions)



Figure 67. Russia Individual Quick Freezing Machine Revenue Growth 2019-2024 (\$ Millions)

Figure 68. Middle East & Africa Individual Quick Freezing Machine Sales Market Share by Country in 2023

Figure 69. Middle East & Africa Individual Quick Freezing Machine Revenue Market Share by Country in 2023

Figure 70. Middle East & Africa Individual Quick Freezing Machine Sales Market Share by Type (2019-2024)

Figure 71. Middle East & Africa Individual Quick Freezing Machine Sales Market Share by Application (2019-2024)

Figure 72. Egypt Individual Quick Freezing Machine Revenue Growth 2019-2024 (\$ Millions)

Figure 73. South Africa Individual Quick Freezing Machine Revenue Growth 2019-2024 (\$ Millions)

Figure 74. Israel Individual Quick Freezing Machine Revenue Growth 2019-2024 (\$ Millions)

Figure 75. Turkey Individual Quick Freezing Machine Revenue Growth 2019-2024 (\$ Millions)

Figure 76. GCC Country Individual Quick Freezing Machine Revenue Growth 2019-2024 (\$ Millions)

Figure 77. Manufacturing Cost Structure Analysis of Individual Quick Freezing Machine in 2023

Figure 78. Manufacturing Process Analysis of Individual Quick Freezing Machine

Figure 79. Industry Chain Structure of Individual Quick Freezing Machine

Figure 80. Channels of Distribution

Figure 81. Global Individual Quick Freezing Machine Sales Market Forecast by Region (2025-2030)

Figure 82. Global Individual Quick Freezing Machine Revenue Market Share Forecast by Region (2025-2030)

Figure 83. Global Individual Quick Freezing Machine Sales Market Share Forecast by Type (2025-2030)

Figure 84. Global Individual Quick Freezing Machine Revenue Market Share Forecast by Type (2025-2030)

Figure 85. Global Individual Quick Freezing Machine Sales Market Share Forecast by Application (2025-2030)

Figure 86. Global Individual Quick Freezing Machine Revenue Market Share Forecast by Application (2025-2030)



I would like to order

Product name: Global Individual Quick Freezing Machine Market Growth 2024-2030

Product link: https://marketpublishers.com/r/GFE045E1F8D6EN.html

Price: US\$ 3,660.00 (Single User License / Electronic Delivery)

If you want to order Corporate License or Hard Copy, please, contact our Customer

Service:

info@marketpublishers.com

Payment

First name: Last name:

To pay by Credit Card (Visa, MasterCard, American Express, PayPal), please, click button on product page https://marketpublishers.com/r/GFE045E1F8D6EN.html

To pay by Wire Transfer, please, fill in your contact details in the form below:

Email:	
Company:	
Address:	
City:	
Zip code:	
Country:	
Tel:	
Fax:	
Your message:	
	**All fields are required
	Custumer signature

Please, note that by ordering from marketpublishers.com you are agreeing to our Terms & Conditions at https://marketpublishers.com/docs/terms.html

To place an order via fax simply print this form, fill in the information below and fax the completed form to +44 20 7900 3970