

Global Identity and Access Management Market Growth (Status and Outlook) 2020-2025

https://marketpublishers.com/r/G67E07B5BA7EN.html

Date: September 2020

Pages: 137

Price: US\$ 3,660.00 (Single User License)

ID: G67E07B5BA7EN

Abstracts

The report requires updating with new data and is sent in 48 hours after order is placed.

According to this study, over the next five years the Identity and Access Management market will register a 15.9%% CAGR in terms of revenue, the global market size will reach \$ 24140 million by 2025, from \$ 13400 million in 2019. In particular, this report presents the global revenue market share of key companies in Identity and Access Management business, shared in Chapter 3.

This report presents a comprehensive overview, market shares, and growth opportunities of Identity and Access Management market by product type, application, key manufacturers and key regions and countries.

This study specially analyses the impact of Covid-19 outbreak on the Identity and Access Management, covering the supply chain analysis, impact assessment to the Identity and Access Management market size growth rate in several scenarios, and the measures to be undertaken by Identity and Access Management companies in response to the COVID-19 epidemic.

Segmentation by type: breakdown data from 2015 to 2020 in Section 2.3; and forecast to 2025 in section 10.7.

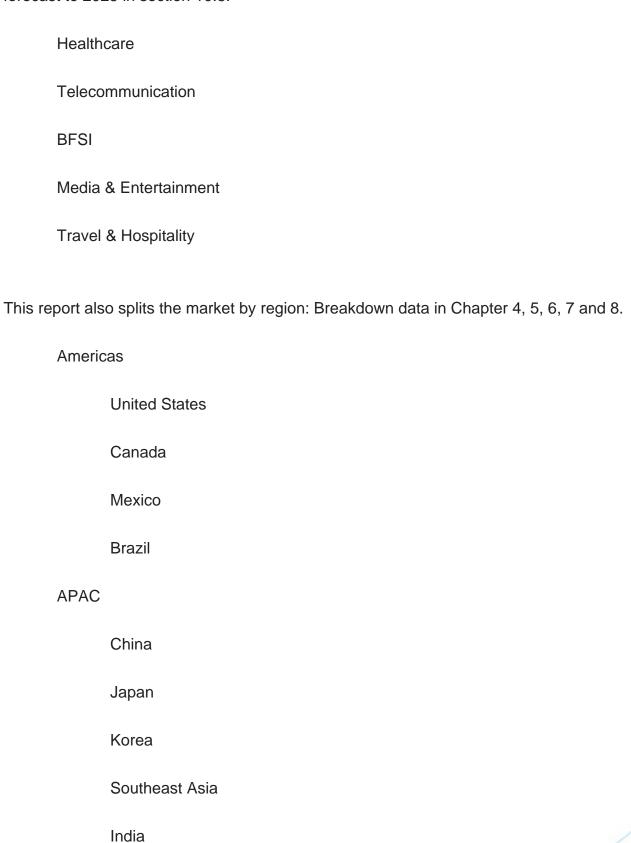
Cloud

Hybrid

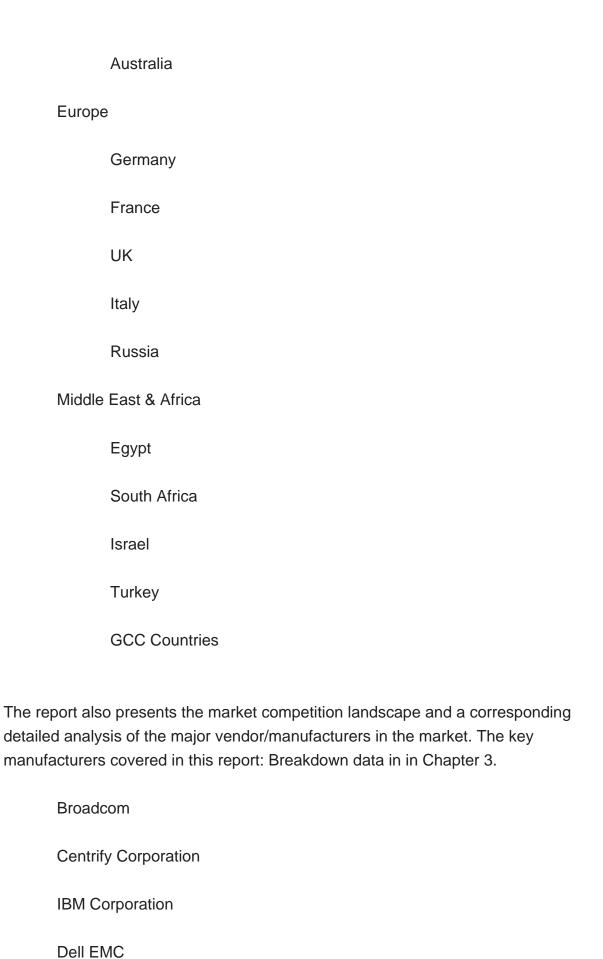
On-Premise



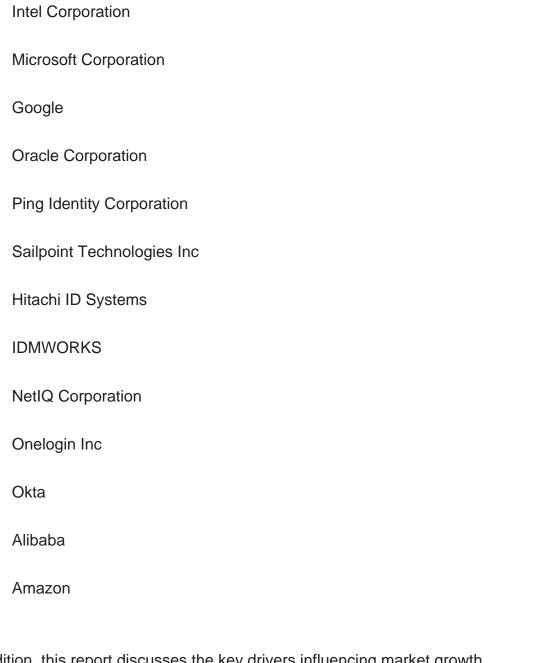
Segmentation by application: breakdown data from 2015 to 2020, in Section 2.4; and forecast to 2025 in section 10.8.











In addition, this report discusses the key drivers influencing market growth, opportunities, the challenges and the risks faced by key players and the market as a whole. It also analyzes key emerging trends and their impact on present and future development.

Research objectives

To study and analyze the global Identity and Access Management market size by key regions/countries, type and application, history data from 2015 to 2019, and forecast to 2025.



To understand the structure of Identity and Access Management market by identifying its various subsegments.

Focuses on the key global Identity and Access Management players, to define, describe and analyze the value, market share, market competition landscape, SWOT analysis and development plans in next few years.

To analyze the Identity and Access Management with respect to individual growth trends, future prospects, and their contribution to the total market.

To share detailed information about the key factors influencing the growth of the market (growth potential, opportunities, drivers, industry-specific challenges and risks).

To project the size of Identity and Access Management submarkets, with respect to key regions (along with their respective key countries).

To analyze competitive developments such as expansions, agreements, new product launches and acquisitions in the market.

To strategically profile the key players and comprehensively analyze their growth strategies.



Contents

1 SCOPE OF THE REPORT

- 1.1 Market Introduction
- 1.2 Research Objectives
- 1.3 Years Considered
- 1.4 Market Research Methodology
- 1.5 Economic Indicators
- 1.6 Currency Considered

2 EXECUTIVE SUMMARY

- 2.1 World Market Overview
 - 2.1.1 Global Identity and Access Management Market Size 2015-2025
 - 2.1.2 Identity and Access Management Market Size CAGR by Region
- 2.2 Identity and Access Management Segment by Type
 - 2.2.1 Cloud
 - 2.2.2 Cloud
 - 2.2.3 On-Premise
- 2.3 Identity and Access Management Market Size by Type
- 2.3.1 Global Identity and Access Management Market Size Market Share by Type (2015-2020)
- 2.3.2 Global Identity and Access Management Market Size Growth Rate by Type (2015-2020)
- 2.4 Identity and Access Management Segment by Application
 - 2.4.1 Healthcare
 - 2.4.2 Telecommunication
 - 2.4.3 BFSI
 - 2.4.4 Media & Entertainment
 - 2.4.5 Travel & Hospitality
- 2.5 Identity and Access Management Market Size by Application
- 2.5.1 Global Identity and Access Management Market Size Market Share by Application (2015-2020)
- 2.5.2 Global Identity and Access Management Market Size Growth Rate by Application (2015-2020)

3 GLOBAL IDENTITY AND ACCESS MANAGEMENT BY PLAYERS



- 3.1 Global Identity and Access Management Market Size Market Share by Players
- 3.1.1 Global Identity and Access Management Market Size by Players (2018-2020)
- 3.1.2 Global Identity and Access Management Market Size Market Share by Players (2018-2020)
- 3.2 Global Identity and Access Management Key Players Head office and Products Offered
- 3.3 Market Concentration Rate Analysis
 - 3.3.1 Competition Landscape Analysis
 - 3.3.2 Concentration Ratio (CR3, CR5 and CR10) (2018-2020)
- 3.4 New Products and Potential Entrants
- 3.5 Mergers & Acquisitions, Expansion

4 IDENTITY AND ACCESS MANAGEMENT BY REGIONS

- 4.1 Identity and Access Management Market Size by Regions
- 4.2 Americas Identity and Access Management Market Size Growth
- 4.3 APAC Identity and Access Management Market Size Growth
- 4.4 Europe Identity and Access Management Market Size Growth
- 4.5 Middle East & Africa Identity and Access Management Market Size Growth

5 AMERICAS

- 5.1 Americas Identity and Access Management Market Size by Countries
- 5.2 Americas Identity and Access Management Market Size by Type
- 5.3 Americas Identity and Access Management Market Size by Application
- 5.4 United States
- 5.5 Canada
- 5.6 Mexico
- 5.7 Key Economic Indicators of Few Americas Countries

6 APAC

- 6.1 APAC Identity and Access Management Market Size by Regions
- 6.2 APAC Identity and Access Management Market Size by Type
- 6.3 APAC Identity and Access Management Market Size by Application
- 6.4 China
- 6.5 Japan
- 6.6 Korea
- 6.7 Southeast Asia



- 6.8 India
- 6.9 Australia
- 6.10 Key Economic Indicators of Few APAC Regions

7 EUROPE

- 7.1 Europe Identity and Access Management by Countries
- 7.2 Europe Identity and Access Management Market Size by Type
- 7.3 Europe Identity and Access Management Market Size by Application
- 7.4 Germany
- 7.5 France
- 7.6 UK
- 7.7 Italy
- 7.8 Russia
- 7.9 Key Economic Indicators of Few Europe Countries

8 MIDDLE EAST & AFRICA

- 8.1 Middle East & Africa Identity and Access Management by Countries
- 8.2 Middle East & Africa Identity and Access Management Market Size by Type
- 8.3 Middle East & Africa Identity and Access Management Market Size by Application
- 8.4 Egypt
- 8.5 South Africa
- 8.6 Israel
- 8.7 Turkey
- 8.8 GCC Countries

9 MARKET DRIVERS, CHALLENGES AND TRENDS

- 9.1 Market Drivers and Impact
 - 9.1.1 Growing Demand from Key Regions
- 9.1.2 Growing Demand from Key Applications and Potential Industries
- 9.2 Market Challenges and Impact
- 9.3 Market Trends

10 GLOBAL IDENTITY AND ACCESS MANAGEMENT MARKET FORECAST

- 10.1 Global Identity and Access Management Market Size Forecast (2021-2025)
- 10.2 Global Identity and Access Management Forecast by Regions



- 10.2.1 Global Identity and Access Management Forecast by Regions (2021-2025)
- 10.2.2 Americas Market Forecast
- 10.2.3 APAC Market Forecast
- 10.2.4 Europe Market Forecast
- 10.2.5 Middle East & Africa Market Forecast
- 10.3 Americas Forecast by Countries
 - 10.3.1 United States Market Forecast
 - 10.3.2 Canada Market Forecast
 - 10.3.3 Mexico Market Forecast
 - 10.3.4 Brazil Market Forecast
- 10.4 APAC Forecast by Countries
 - 10.4.1 China Market Forecast
 - 10.4.2 Japan Market Forecast
 - 10.4.3 Korea Market Forecast
 - 10.4.4 Southeast Asia Market Forecast
 - 10.4.5 India Market Forecast
 - 10.4.6 Australia Market Forecast
- 10.5 Europe Forecast by Countries
 - 10.5.1 Germany Market Forecast
 - 10.5.2 France Market Forecast
 - 10.5.3 UK Market Forecast
 - 10.5.4 Italy Market Forecast
 - 10.5.5 Russia Market Forecast
 - 10.5.6 Spain Market Forecast
- 10.6 Middle East & Africa Forecast by Countries
 - 10.6.1 Egypt Market Forecast
 - 10.6.2 South Africa Market Forecast
 - 10.6.3 Israel Market Forecast
 - 10.6.4 Turkey Market Forecast
- 10.6.5 GCC Countries Market Forecast
- 10.7 Global Identity and Access Management Forecast by Type
- 10.8 Global Identity and Access Management Forecast by Application

11 KEY PLAYERS ANALYSIS

- 11.1 Broadcom
 - 11.1.1 Company Details
 - 11.1.2 Identity and Access Management Product Offered
 - 11.1.3 Broadcom Identity and Access Management Revenue, Gross Margin and



Market Share (2018-2020)

- 11.1.4 Main Business Overview
- 11.1.5 Broadcom News
- 11.2 Centrify Corporation
 - 11.2.1 Company Details
 - 11.2.2 Identity and Access Management Product Offered
- 11.2.3 Centrify Corporation Identity and Access Management Revenue, Gross Margin and Market Share (2018-2020)
 - 11.2.4 Main Business Overview
 - 11.2.5 Centrify Corporation News
- 11.3 IBM Corporation
 - 11.3.1 Company Details
 - 11.3.2 Identity and Access Management Product Offered
- 11.3.3 IBM Corporation Identity and Access Management Revenue, Gross Margin and Market Share (2018-2020)
 - 11.3.4 Main Business Overview
 - 11.3.5 IBM Corporation News
- 11.4 Dell EMC
 - 11.4.1 Company Details
 - 11.4.2 Identity and Access Management Product Offered
- 11.4.3 Dell EMC Identity and Access Management Revenue, Gross Margin and Market Share (2018-2020)
 - 11.4.4 Main Business Overview
 - 11.4.5 Dell EMC News
- 11.5 Intel Corporation
 - 11.5.1 Company Details
 - 11.5.2 Identity and Access Management Product Offered
- 11.5.3 Intel Corporation Identity and Access Management Revenue, Gross Margin and Market Share (2018-2020)
 - 11.5.4 Main Business Overview
 - 11.5.5 Intel Corporation News
- 11.6 Microsoft Corporation
 - 11.6.1 Company Details
 - 11.6.2 Identity and Access Management Product Offered
- 11.6.3 Microsoft Corporation Identity and Access Management Revenue, Gross
- Margin and Market Share (2018-2020)
 - 11.6.4 Main Business Overview
 - 11.6.5 Microsoft Corporation News
- 11.7 Google



- 11.7.1 Company Details
- 11.7.2 Identity and Access Management Product Offered
- 11.7.3 Google Identity and Access Management Revenue, Gross Margin and Market Share (2018-2020)
 - 11.7.4 Main Business Overview
 - 11.7.5 Google News
- 11.8 Oracle Corporation
 - 11.8.1 Company Details
 - 11.8.2 Identity and Access Management Product Offered
- 11.8.3 Oracle Corporation Identity and Access Management Revenue, Gross Margin and Market Share (2018-2020)
 - 11.8.4 Main Business Overview
 - 11.8.5 Oracle Corporation News
- 11.9 Ping Identity Corporation
 - 11.9.1 Company Details
 - 11.9.2 Identity and Access Management Product Offered
- 11.9.3 Ping Identity Corporation Identity and Access Management Revenue, Gross Margin and Market Share (2018-2020)
 - 11.9.4 Main Business Overview
 - 11.9.5 Ping Identity Corporation News
- 11.10 Sailpoint Technologies Inc
 - 11.10.1 Company Details
 - 11.10.2 Identity and Access Management Product Offered
- 11.10.3 Sailpoint Technologies Inc Identity and Access Management Revenue, Gross Margin and Market Share (2018-2020)
 - 11.10.4 Main Business Overview
 - 11.10.5 Sailpoint Technologies Inc News
- 11.11 Hitachi ID Systems
- 11.12 IDMWORKS
- 11.13 NetIQ Corporation
- 11.14 Onelogin Inc
- 11.15 Okta
- 11.16 Alibaba
- 11.17 Amazon

12 RESEARCH FINDINGS AND CONCLUSION



List Of Tables

LIST OF TABLES

- Table 1. Research Methodology
- Table 2. Data Source
- Table 3. Identity and Access Management Market Size CAGR by Region 2015-2025 (\$ Millions)
- Table 4. Major Players of Cloud
- Table 5. Major Players of Hybrid
- Table 6. Major Players of On-Premise
- Table 7. Identity and Access Management Market Size by Type (2014-2019) (\$ Millions)
- Table 8. Global Identity and Access Management Market Size Market Share by Type (2015-2020)
- Table 9. Global Identity and Access Management Market Size by Application (2015-2020) (\$ Millions)
- Table 10. Global Identity and Access Management Market Size Market Share by Application (2015-2020)
- Table 11. Global Identity and Access Management Revenue by Players (2018-2020) (\$ Millions)
- Table 12. Global Identity and Access Management Revenue Market Share by Players (2018-2020)
- Table 13. Global Identity and Access Management Key Players Head office and Products Offered
- Table 14. Identity and Access Management Concentration Ratio (CR3, CR5 and CR10) (2018-2020)
- Table 15. New Products and Potential Entrants
- Table 16. Mergers & Acquisitions, Expansion
- Table 17. Global Identity and Access Management Market Size by Regions 2015-2020 (\$ Millions)
- Table 18. Global Identity and Access Management Market Size Market Share by Regions 2015-2020
- Table 19. Americas Identity and Access Management Market Size by Countries (2015-2020) (\$ Millions)
- Table 20. Americas Identity and Access Management Market Size Market Share by Countries (2015-2020)
- Table 21. Americas Identity and Access Management Market Size by Type (2015-2020) (\$ Millions)
- Table 22. Americas Identity and Access Management Market Size Market Share by



Type (2015-2020)

Table 23. Americas Identity and Access Management Market Size by Application (2015-2020) (\$ Millions)

Table 24. Americas Identity and Access Management Market Size Market Share by Application (2015-2020)

Table 25. APAC Identity and Access Management Market Size by Regions (2015-2020) (\$ Millions)

Table 26. APAC Identity and Access Management Market Size Market Share by Regions (2015-2020)

Table 27. APAC Identity and Access Management Market Size by Type (2015-2020) (\$ Millions)

Table 28. APAC Identity and Access Management Market Size Market Share by Type (2015-2020)

Table 29. APAC Identity and Access Management Market Size by Application (2015-2020) (\$ Millions)

Table 30. APAC Identity and Access Management Market Size Market Share by Application (2015-2020)

Table 31. Europe Identity and Access Management Market Size by Countries (2015-2020) (\$ Millions)

Table 32. Europe Identity and Access Management Market Size Market Share by Countries (2015-2020)

Table 33. Europe Identity and Access Management Market Size by Type (2015-2020) (\$ Millions)

Table 34. Europe Identity and Access Management Market Size Market Share by Type (2015-2020)

Table 35. Europe Identity and Access Management Market Size by Application (2015-2020) (\$ Millions)

Table 36. Europe Identity and Access Management Market Size Market Share by Application (2015-2020)

Table 37. Middle East & Africa Identity and Access Management Market Size by Countries (2015-2020) (\$ Millions)

Table 38. Middle East & Africa Identity and Access Management Market Size Market Share by Countries (2015-2020)

Table 39. Middle East & Africa Identity and Access Management Market Size by Type (2015-2020) (\$ Millions)

Table 40. Middle East & Africa Identity and Access Management Market Size Market Share by Type (2015-2020)

Table 41. Middle East & Africa Identity and Access Management Market Size by Application (2015-2020) (\$ Millions)



- Table 42. Middle East & Africa Identity and Access Management Market Size Market Share by Application (2015-2020)
- Table 43. Key and Potential Regions of Identity and Access Management
- Table 44. Key Application and Potential Industries of Identity and Access Management
- Table 45. Key Challenges of Identity and Access Management
- Table 46. Key Trends of Identity and Access Management
- Table 47. Global Identity and Access Management Market Size Forecast by Regions (2021-2025) (\$ Millions)
- Table 48. Global Identity and Access Management Market Size Market Share Forecast by Regions
- Table 49. Global Identity and Access Management Market Size Forecast by Type (2021-2025) (\$ Millions)
- Table 50. Global Identity and Access Management Market Size Market Share Forecast by Type (2021-2025)
- Table 51. Global Identity and Access Management Market Size Forecast by Application (2021-2025) (\$ Millions)
- Table 52. Global Identity and Access Management Market Size Market Share Forecast by Application (2021-2025)
- Table 53. Broadcom Details, Company Total Revenue (in \$ million), Head Office,
- Identity and Access Management Major Market Areas and Its Competitors
- Table 54. Broadcom Identity and Access Management Product Offered
- Table 55. Broadcom Identity and Access Management Revenue and Gross Margin (2018-2020E)
- Table 56. Broadcom Main Business
- Table 57. Broadcom Latest Developments
- Table 58. Centrify Corporation Details, Company Total Revenue (in \$ million), Head
- Office, Identity and Access Management Major Market Areas and Its Competitors
- Table 59. Centrify Corporation Identity and Access Management Product Offered
- Table 60. Centrify Corporation Main Business
- Table 61. Centrify Corporation Identity and Access Management Revenue and Gross Margin (2018-2020E)
- Table 62. Centrify Corporation Latest Developments
- Table 63. IBM Corporation Details, Company Total Revenue (in \$ million), Head Office,
- Identity and Access Management Major Market Areas and Its Competitors
- Table 64. IBM Corporation Identity and Access Management Product Offered
- Table 65. IBM Corporation Main Business
- Table 66. IBM Corporation Identity and Access Management Revenue and Gross Margin (2018-2020E)
- Table 67. IBM Corporation Latest Developments



Table 68. Dell EMC Details, Company Total Revenue (in \$ million), Head Office, Identity and Access Management Major Market Areas and Its Competitors

Table 69. Dell EMC Identity and Access Management Product Offered

Table 70. Dell EMC Main Business

Table 71. Dell EMC Identity and Access Management Revenue and Gross Margin (2018-2020E)

Table 72. Dell EMC Latest Developments

Table 73. Intel Corporation Details, Company Total Revenue (in \$ million), Head Office, Identity and Access Management Major Market Areas and Its Competitors

Table 74. Intel Corporation Identity and Access Management Product Offered

Table 75. Intel Corporation Main Business

Table 76. Intel Corporation Identity and Access Management Revenue and Gross Margin (2018-2020E)

Table 77. Intel Corporation Latest Developments

Table 78. Microsoft Corporation Details, Company Total Revenue (in \$ million), Head

Office, Identity and Access Management Major Market Areas and Its Competitors

Table 79. Microsoft Corporation Identity and Access Management Product Offered

Table 80. Microsoft Corporation Main Business

Table 81. Microsoft Corporation Identity and Access Management Revenue and Gross Margin (2018-2020E)

Table 82. Microsoft Corporation Latest Developments

Table 83. Google Details, Company Total Revenue (in \$ million), Head Office, Identity and Access Management Major Market Areas and Its Competitors

Table 84. Google Identity and Access Management Product Offered

Table 85. Google Main Business

Table 86. Google Identity and Access Management Revenue and Gross Margin (2018-2020E)

Table 87. Google Latest Developments

Table 88. Oracle Corporation Details, Company Total Revenue (in \$ million), Head

Office, Identity and Access Management Major Market Areas and Its Competitors

Table 89. Oracle Corporation Identity and Access Management Product Offered

Table 90. Oracle Corporation Main Business

Table 91. Oracle Corporation Identity and Access Management Revenue and Gross Margin (2018-2020E)

Table 92. Oracle Corporation Latest Developments

Table 93. Ping Identity Corporation Details, Company Total Revenue (in \$ million),

Head Office, Identity and Access Management Major Market Areas and Its Competitors

Table 94. Ping Identity Corporation Identity and Access Management Product Offered

Table 95. Ping Identity Corporation Main Business



Table 96. Ping Identity Corporation Identity and Access Management Revenue and Gross Margin (2018-2020E)

Table 97. Ping Identity Corporation Latest Developments

Table 98. Sailpoint Technologies Inc Details, Company Total Revenue (in \$ million),

Head Office, Identity and Access Management Major Market Areas and Its Competitors

Table 99. Sailpoint Technologies Inc Identity and Access Management Product Offered

Table 100. Sailpoint Technologies Inc Main Business

Table 101. Sailpoint Technologies Inc Identity and Access Management Revenue and Gross Margin (2018-2020E)

Table 102. Sailpoint Technologies Inc Latest Developments

Table 103. Hitachi ID Systems Details, Company Total Revenue (in \$ million), Head Office, Identity and Access Management Major Market Areas and Its Competitors

Table 104. IDMWORKS Details, Company Total Revenue (in \$ million), Head Office,

Identity and Access Management Major Market Areas and Its Competitors

Table 105. NetIQ Corporation Details, Company Total Revenue (in \$ million), Head

Office, Identity and Access Management Major Market Areas and Its Competitors

Table 106. Onelogin Inc Details, Company Total Revenue (in \$ million), Head Office,

Identity and Access Management Major Market Areas and Its Competitors

Table 107. Okta Details, Company Total Revenue (in \$ million), Head Office, Identity and Access Management Major Market Areas and Its Competitors

Table 108. Alibaba Details, Company Total Revenue (in \$ million), Head Office, Identity and Access Management Major Market Areas and Its Competitors

Table 109. Amazon Details, Company Total Revenue (in \$ million), Head Office, Identity and Access Management Major Market Areas and Its Competitors



List Of Figures

LIST OF FIGURES

- Figure 1. Identity and Access Management Report Years Considered
- Figure 2. Market Research Methodology
- Figure 3. Global Identity and Access Management Market Size Growth Rate 2015-2025 (\$ Millions)
- Figure 4. Global Identity and Access Management Market Size Market Share by Type (2015-2020)
- Figure 5. Global Cloud Market Size Growth Rate
- Figure 6. Global Hybrid Market Size Growth Rate
- Figure 7. Global On-Premise Market Size Growth Rate
- Figure 8. Identity and Access Management in Healthcare
- Figure 9. Global Identity and Access Management Market: Healthcare (2015-2020) (\$ Millions)
- Figure 10. Identity and Access Management in Telecommunication
- Figure 11. Global Identity and Access Management Market: Telecommunication (2015-2020) (\$ Millions)
- Figure 12. Identity and Access Management in BFSI
- Figure 13. Global Identity and Access Management Market: BFSI (2015-2020) (\$ Millions)
- Figure 14. Global BFSI YoY Growth (\$ Millions)
- Figure 15. Identity and Access Management in Media & Entertainment
- Figure 16. Global Identity and Access Management Market: Media & Entertainment (2015-2020) (\$ Millions)
- Figure 17. Global Media & Entertainment YoY Growth (\$ Millions)
- Figure 18. Identity and Access Management in Travel & Hospitality
- Figure 19. Global Identity and Access Management Market: Travel & Hospitality (2015-2020) (\$ Millions)
- Figure 20. Global Travel & Hospitality YoY Growth (\$ Millions)
- Figure 21. Global Identity and Access Management Market Size Market Share by Application in 2019
- Figure 22. Global Identity and Access Management Market Size Market Share by Regions 2015-2020
- Figure 23. Americas Identity and Access Management Market Size 2015-2020 (\$ Millions)
- Figure 24. APAC Identity and Access Management Market Size 2015-2020 (\$ Millions)
- Figure 25. Europe Identity and Access Management Market Size 2015-2020 (\$ Millions)



- Figure 26. Middle East & Africa Identity and Access Management Market Size 2015-2020 (\$ Millions)
- Figure 27. Americas Identity and Access Management Market Size Market Share by Countries in 2019
- Figure 28. Americas Identity and Access Management Market Size Market Share by Type in 2019
- Figure 29. Americas Identity and Access Management Market Size Market Share by Application in 2019
- Figure 30. United States Identity and Access Management Market Size Growth 2015-2020 (\$ Millions)
- Figure 31. Canada Identity and Access Management Market Size Growth 2015-2020 (\$ Millions)
- Figure 32. Mexico Identity and Access Management Market Size Growth 2015-2020 (\$ Millions)
- Figure 33. APAC Identity and Access Management Market Size Market Share by Regions in 2019
- Figure 34. APAC Identity and Access Management Market Size Market Share by Type in 2019
- Figure 35. APAC Identity and Access Management Market Size Market Share by Application in 2019
- Figure 36. China Identity and Access Management Market Size Growth 2015-2020 (\$ Millions)
- Figure 37. Japan Identity and Access Management Market Size Growth 2015-2020 (\$ Millions)
- Figure 38. Korea Identity and Access Management Market Size Growth 2015-2020 (\$ Millions)
- Figure 39. Southeast Asia Identity and Access Management Market Size Growth 2015-2020 (\$ Millions)
- Figure 40. India Identity and Access Management Market Size Growth 2015-2020 (\$ Millions)
- Figure 41. Australia Identity and Access Management Market Size Growth 2015-2020 (\$ Millions)
- Figure 42. Europe Identity and Access Management Market Size Market Share by Countries in 2019
- Figure 43. Europe Identity and Access Management Market Size Market Share by Type in 2019
- Figure 44. Europe Identity and Access Management Market Size Market Share by Application in 2019
- Figure 45. Germany Identity and Access Management Market Size Growth 2015-2020



(\$ Millions)

- Figure 46. France Identity and Access Management Market Size Growth 2015-2020 (\$ Millions)
- Figure 47. UK Identity and Access Management Market Size Growth 2015-2020 (\$ Millions)
- Figure 48. Italy Identity and Access Management Market Size Growth 2015-2020 (\$ Millions)
- Figure 49. Russia Identity and Access Management Market Size Growth 2015-2020 (\$ Millions)
- Figure 50. Spain Identity and Access Management Market Size Growth 2015-2020 (\$ Millions)
- Figure 51. Middle East & Africa Identity and Access Management Market Size Market Share by Countries in 2019
- Figure 52. Middle East & Africa Identity and Access Management Market Size Market Share by Type in 2019
- Figure 53. Middle East & Africa Identity and Access Management Market Size Market Share by Application in 2019
- Figure 54. Egypt Identity and Access Management Market Size Growth 2015-2020 (\$ Millions)
- Figure 55. South Africa Identity and Access Management Market Size Growth 2015-2020 (\$ Millions)
- Figure 56. Israel Identity and Access Management Market Size Growth 2015-2020 (\$ Millions)
- Figure 57. Turkey Identity and Access Management Market Size Growth 2015-2020 (\$ Millions)
- Figure 58. GCC Countries Identity and Access Management Market Size Growth 2015-2020 (\$ Millions)
- Figure 59. Global Identity and Access Management arket Size Forecast (2021-2025) (\$ Millions)
- Figure 60. Americas Identity and Access Management Market Size 2021-2025 (\$ Millions)
- Figure 61. APAC Identity and Access Management Market Size 2021-2025 (\$ Millions)
- Figure 62. Europe Identity and Access Management Market Size 2021-2025 (\$ Millions)
- Figure 63. Middle East & Africa Identity and Access Management Market Size 2021-2025 (\$ Millions)
- Figure 64. United States Identity and Access Management Market Size 2021-2025 (\$ Millions)
- Figure 65. Canada Identity and Access Management Market Size 2021-2025 (\$ Millions)



- Figure 66. Mexico Identity and Access Management Market Size 2021-2025 (\$ Millions)
- Figure 67. Brazil Identity and Access Management Market Size 2021-2025 (\$ Millions)
- Figure 68. China Identity and Access Management Market Size 2021-2025 (\$ Millions)
- Figure 69. Japan Identity and Access Management Market Size 2021-2025 (\$ Millions)
- Figure 70. Korea Identity and Access Management Market Size 2021-2025 (\$ Millions)
- Figure 71. Southeast Asia Identity and Access Management Market Size 2021-2025 (\$ Millions)
- Figure 72. India Identity and Access Management Market Size 2021-2025 (\$ Millions)
- Figure 73. Australia Identity and Access Management Market Size 2021-2025 (\$ Millions)
- Figure 74. Germany Identity and Access Management Market Size 2021-2025 (\$ Millions)
- Figure 75. France Identity and Access Management Market Size 2021-2025 (\$ Millions)
- Figure 76. UK Identity and Access Management Market Size 2021-2025 (\$ Millions)
- Figure 77. Italy Identity and Access Management Market Size 2021-2025 (\$ Millions)
- Figure 78. Russia Identity and Access Management Market Size 2021-2025 (\$ Millions)
- Figure 79. Spain Identity and Access Management Market Size 2021-2025 (\$ Millions)
- Figure 80. Egypt Identity and Access Management Market Size 2021-2025 (\$ Millions)
- Figure 81. South Africa Identity and Access Management Market Size 2021-2025 (\$ Millions)
- Figure 82. Israel Identity and Access Management Market Size 2021-2025 (\$ Millions)
- Figure 83. Turkey Identity and Access Management Market Size 2021-2025 (\$ Millions)
- Figure 84. GCC Countries Identity and Access Management Market Size 2021-2025 (\$ Millions)



I would like to order

Product name: Global Identity and Access Management Market Growth (Status and Outlook) 2020-2025

Product link: https://marketpublishers.com/r/G67E07B5BA7EN.html

Price: US\$ 3,660.00 (Single User License / Electronic Delivery)

If you want to order Corporate License or Hard Copy, please, contact our Customer

Service:

info@marketpublishers.com

Payment

To pay by Credit Card (Visa, MasterCard, American Express, PayPal), please, click button on product page https://marketpublishers.com/r/G67E07B5BA7EN.html

To pay by Wire Transfer, please, fill in your contact details in the form below:

First name:		
Last name:		
Email:		
Company:		
Address:		
City:		
Zip code:		
Country:		
Tel:		
Fax:		
Your message:		
	**All fields are required	
	Custumer signature	

Please, note that by ordering from marketpublishers.com you are agreeing to our Terms & Conditions at https://marketpublishers.com/docs/terms.html

To place an order via fax simply print this form, fill in the information below and fax the completed form to +44 20 7900 3970