

Global Hydrogen Peroxide Catalyst Market Growth 2024-2030

https://marketpublishers.com/r/GDBF96DCE695EN.html

Date: June 2024

Pages: 113

Price: US\$ 3,660.00 (Single User License)

ID: GDBF96DCE695EN

Abstracts

The report requires updating with new data and is sent in 48 hours after order is placed.

According to our LPI (LP Information) latest study, the global Hydrogen Peroxide Catalyst market size was valued at US\$ million in 2023. With growing demand in downstream market, the Hydrogen Peroxide Catalyst is forecast to a readjusted size of US\$ million by 2030 with a CAGR of % during review period.

The research report highlights the growth potential of the global Hydrogen Peroxide Catalyst market. Hydrogen Peroxide Catalyst are expected to show stable growth in the future market. However, product differentiation, reducing costs, and supply chain optimization remain crucial for the widespread adoption of Hydrogen Peroxide Catalyst. Market players need to invest in research and development, forge strategic partnerships, and align their offerings with evolving consumer preferences to capitalize on the immense opportunities presented by the Hydrogen Peroxide Catalyst market.

The main components of hydrogen peroxide catalyst are high-purity aluminum and palladium.

Key Features:

The report on Hydrogen Peroxide Catalyst market reflects various aspects and provide valuable insights into the industry.

Market Size and Growth: The research report provide an overview of the current size and growth of the Hydrogen Peroxide Catalyst market. It may include historical data, market segmentation by Type (e.g., Aluminum ?95%, Aluminum ?96%), and regional



breakdowns.

Market Drivers and Challenges: The report can identify and analyse the factors driving the growth of the Hydrogen Peroxide Catalyst market, such as government regulations, environmental concerns, technological advancements, and changing consumer preferences. It can also highlight the challenges faced by the industry, including infrastructure limitations, range anxiety, and high upfront costs.

Competitive Landscape: The research report provides analysis of the competitive landscape within the Hydrogen Peroxide Catalyst market. It includes profiles of key players, their market share, strategies, and product offerings. The report can also highlight emerging players and their potential impact on the market.

Technological Developments: The research report can delve into the latest technological developments in the Hydrogen Peroxide Catalyst industry. This include advancements in Hydrogen Peroxide Catalyst technology, Hydrogen Peroxide Catalyst new entrants, Hydrogen Peroxide Catalyst new investment, and other innovations that are shaping the future of Hydrogen Peroxide Catalyst.

Downstream Procumbent Preference: The report can shed light on customer procumbent behaviour and adoption trends in the Hydrogen Peroxide Catalyst market. It includes factors influencing customer 'purchasing decisions, preferences for Hydrogen Peroxide Catalyst product.

Government Policies and Incentives: The research report analyse the impact of government policies and incentives on the Hydrogen Peroxide Catalyst market. This may include an assessment of regulatory frameworks, subsidies, tax incentives, and other measures aimed at promoting Hydrogen Peroxide Catalyst market. The report also evaluates the effectiveness of these policies in driving market growth.

Environmental Impact and Sustainability: The research report assess the environmental impact and sustainability aspects of the Hydrogen Peroxide Catalyst market.

Market Forecasts and Future Outlook: Based on the analysis conducted, the research report provide market forecasts and outlook for the Hydrogen Peroxide Catalyst industry. This includes projections of market size, growth rates, regional trends, and predictions on technological advancements and policy developments.

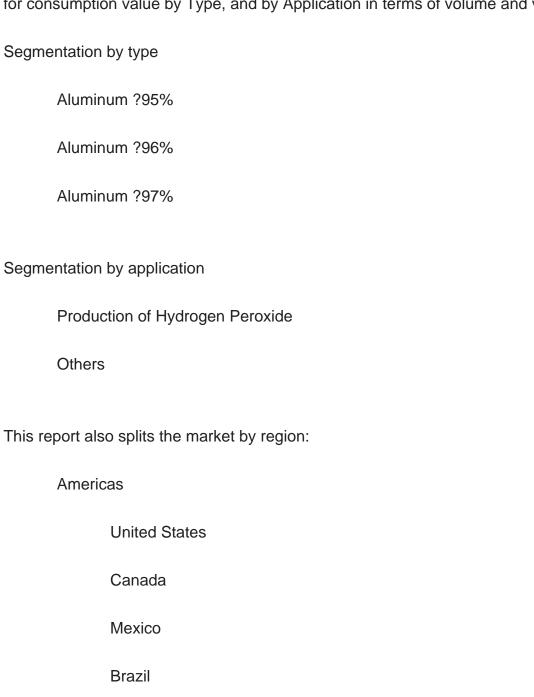
Recommendations and Opportunities: The report conclude with recommendations for



industry stakeholders, policymakers, and investors. It highlights potential opportunities for market players to capitalize on emerging trends, overcome challenges, and contribute to the growth and development of the Hydrogen Peroxide Catalyst market.

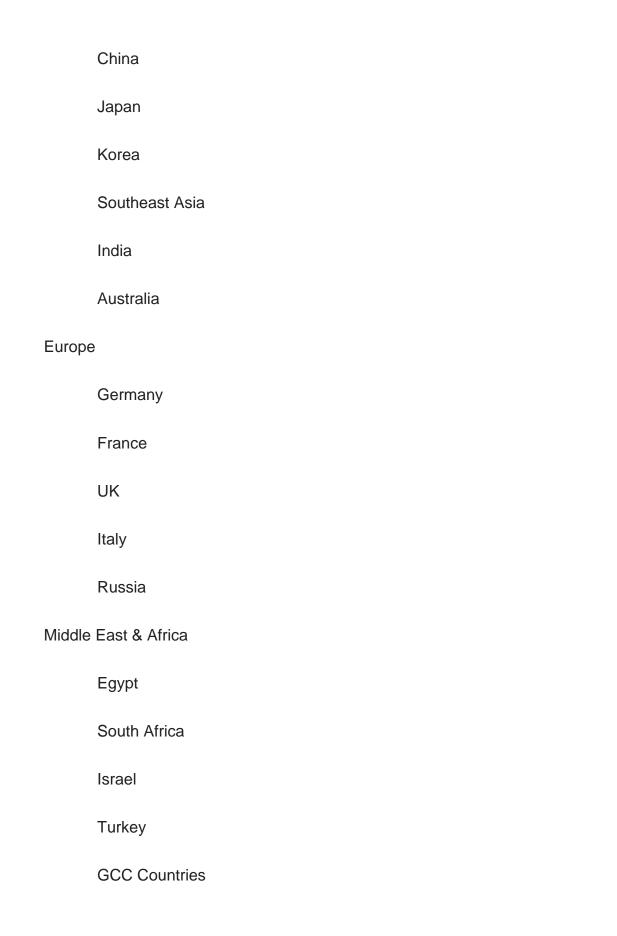
Market Segmentation:

Hydrogen Peroxide Catalyst market is split by Type and by Application. For the period 2019-2030, the growth among segments provides accurate calculations and forecasts for consumption value by Type, and by Application in terms of volume and value.



APAC

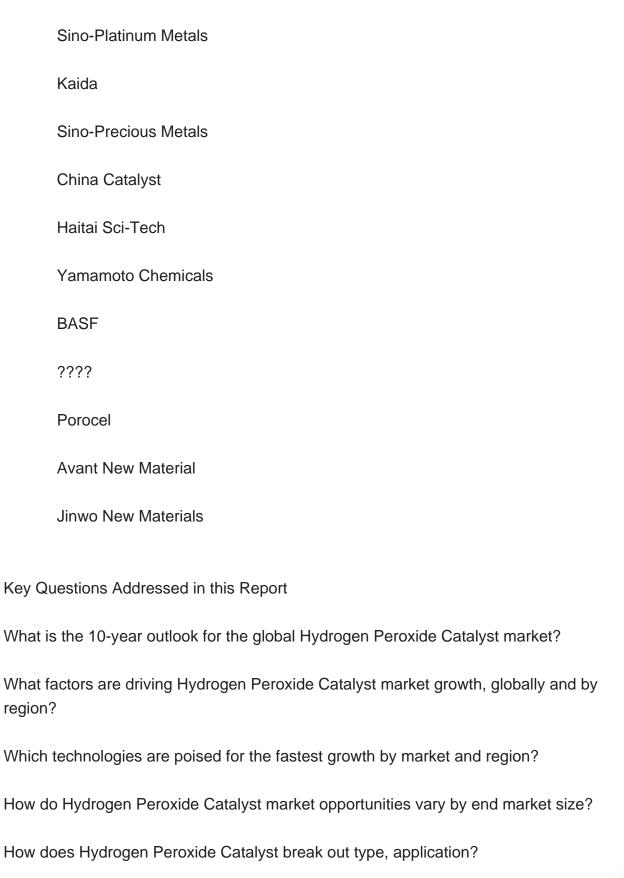




The below companies that are profiled have been selected based on inputs gathered



from primary experts and analyzing the company's coverage, product portfolio, its market penetration.





Contents

1 SCOPE OF THE REPORT

- 1.1 Market Introduction
- 1.2 Years Considered
- 1.3 Research Objectives
- 1.4 Market Research Methodology
- 1.5 Research Process and Data Source
- 1.6 Economic Indicators
- 1.7 Currency Considered
- 1.8 Market Estimation Caveats

2 EXECUTIVE SUMMARY

- 2.1 World Market Overview
 - 2.1.1 Global Hydrogen Peroxide Catalyst Annual Sales 2019-2030
- 2.1.2 World Current & Future Analysis for Hydrogen Peroxide Catalyst by Geographic Region, 2019, 2023 & 2030
- 2.1.3 World Current & Future Analysis for Hydrogen Peroxide Catalyst by Country/Region, 2019, 2023 & 2030
- 2.2 Hydrogen Peroxide Catalyst Segment by Type
 - 2.2.1 Aluminum ?95%
 - 2.2.2 Aluminum ?96%
 - 2.2.3 Aluminum ?97%
- 2.3 Hydrogen Peroxide Catalyst Sales by Type
 - 2.3.1 Global Hydrogen Peroxide Catalyst Sales Market Share by Type (2019-2024)
- 2.3.2 Global Hydrogen Peroxide Catalyst Revenue and Market Share by Type (2019-2024)
- 2.3.3 Global Hydrogen Peroxide Catalyst Sale Price by Type (2019-2024)
- 2.4 Hydrogen Peroxide Catalyst Segment by Application
 - 2.4.1 Production of Hydrogen Peroxide
 - 2.4.2 Others
- 2.5 Hydrogen Peroxide Catalyst Sales by Application
- 2.5.1 Global Hydrogen Peroxide Catalyst Sale Market Share by Application (2019-2024)
- 2.5.2 Global Hydrogen Peroxide Catalyst Revenue and Market Share by Application (2019-2024)
- 2.5.3 Global Hydrogen Peroxide Catalyst Sale Price by Application (2019-2024)



3 GLOBAL HYDROGEN PEROXIDE CATALYST BY COMPANY

- 3.1 Global Hydrogen Peroxide Catalyst Breakdown Data by Company
 - 3.1.1 Global Hydrogen Peroxide Catalyst Annual Sales by Company (2019-2024)
- 3.1.2 Global Hydrogen Peroxide Catalyst Sales Market Share by Company (2019-2024)
- 3.2 Global Hydrogen Peroxide Catalyst Annual Revenue by Company (2019-2024)
 - 3.2.1 Global Hydrogen Peroxide Catalyst Revenue by Company (2019-2024)
- 3.2.2 Global Hydrogen Peroxide Catalyst Revenue Market Share by Company (2019-2024)
- 3.3 Global Hydrogen Peroxide Catalyst Sale Price by Company
- 3.4 Key Manufacturers Hydrogen Peroxide Catalyst Producing Area Distribution, Sales Area, Product Type
 - 3.4.1 Key Manufacturers Hydrogen Peroxide Catalyst Product Location Distribution
 - 3.4.2 Players Hydrogen Peroxide Catalyst Products Offered
- 3.5 Market Concentration Rate Analysis
 - 3.5.1 Competition Landscape Analysis
 - 3.5.2 Concentration Ratio (CR3, CR5 and CR10) & (2019-2024)
- 3.6 New Products and Potential Entrants
- 3.7 Mergers & Acquisitions, Expansion

4 WORLD HISTORIC REVIEW FOR HYDROGEN PEROXIDE CATALYST BY GEOGRAPHIC REGION

- 4.1 World Historic Hydrogen Peroxide Catalyst Market Size by Geographic Region (2019-2024)
- 4.1.1 Global Hydrogen Peroxide Catalyst Annual Sales by Geographic Region (2019-2024)
- 4.1.2 Global Hydrogen Peroxide Catalyst Annual Revenue by Geographic Region (2019-2024)
- 4.2 World Historic Hydrogen Peroxide Catalyst Market Size by Country/Region (2019-2024)
- 4.2.1 Global Hydrogen Peroxide Catalyst Annual Sales by Country/Region (2019-2024)
- 4.2.2 Global Hydrogen Peroxide Catalyst Annual Revenue by Country/Region (2019-2024)
- 4.3 Americas Hydrogen Peroxide Catalyst Sales Growth
- 4.4 APAC Hydrogen Peroxide Catalyst Sales Growth



- 4.5 Europe Hydrogen Peroxide Catalyst Sales Growth
- 4.6 Middle East & Africa Hydrogen Peroxide Catalyst Sales Growth

5 AMERICAS

- 5.1 Americas Hydrogen Peroxide Catalyst Sales by Country
 - 5.1.1 Americas Hydrogen Peroxide Catalyst Sales by Country (2019-2024)
- 5.1.2 Americas Hydrogen Peroxide Catalyst Revenue by Country (2019-2024)
- 5.2 Americas Hydrogen Peroxide Catalyst Sales by Type
- 5.3 Americas Hydrogen Peroxide Catalyst Sales by Application
- 5.4 United States
- 5.5 Canada
- 5.6 Mexico
- 5.7 Brazil

6 APAC

- 6.1 APAC Hydrogen Peroxide Catalyst Sales by Region
 - 6.1.1 APAC Hydrogen Peroxide Catalyst Sales by Region (2019-2024)
 - 6.1.2 APAC Hydrogen Peroxide Catalyst Revenue by Region (2019-2024)
- 6.2 APAC Hydrogen Peroxide Catalyst Sales by Type
- 6.3 APAC Hydrogen Peroxide Catalyst Sales by Application
- 6.4 China
- 6.5 Japan
- 6.6 South Korea
- 6.7 Southeast Asia
- 6.8 India
- 6.9 Australia
- 6.10 China Taiwan

7 EUROPE

- 7.1 Europe Hydrogen Peroxide Catalyst by Country
- 7.1.1 Europe Hydrogen Peroxide Catalyst Sales by Country (2019-2024)
- 7.1.2 Europe Hydrogen Peroxide Catalyst Revenue by Country (2019-2024)
- 7.2 Europe Hydrogen Peroxide Catalyst Sales by Type
- 7.3 Europe Hydrogen Peroxide Catalyst Sales by Application
- 7.4 Germany
- 7.5 France



- 7.6 UK
- 7.7 Italy
- 7.8 Russia

8 MIDDLE EAST & AFRICA

- 8.1 Middle East & Africa Hydrogen Peroxide Catalyst by Country
 - 8.1.1 Middle East & Africa Hydrogen Peroxide Catalyst Sales by Country (2019-2024)
- 8.1.2 Middle East & Africa Hydrogen Peroxide Catalyst Revenue by Country (2019-2024)
- 8.2 Middle East & Africa Hydrogen Peroxide Catalyst Sales by Type
- 8.3 Middle East & Africa Hydrogen Peroxide Catalyst Sales by Application
- 8.4 Egypt
- 8.5 South Africa
- 8.6 Israel
- 8.7 Turkey
- 8.8 GCC Countries

9 MARKET DRIVERS, CHALLENGES AND TRENDS

- 9.1 Market Drivers & Growth Opportunities
- 9.2 Market Challenges & Risks
- 9.3 Industry Trends

10 MANUFACTURING COST STRUCTURE ANALYSIS

- 10.1 Raw Material and Suppliers
- 10.2 Manufacturing Cost Structure Analysis of Hydrogen Peroxide Catalyst
- 10.3 Manufacturing Process Analysis of Hydrogen Peroxide Catalyst
- 10.4 Industry Chain Structure of Hydrogen Peroxide Catalyst

11 MARKETING, DISTRIBUTORS AND CUSTOMER

- 11.1 Sales Channel
 - 11.1.1 Direct Channels
 - 11.1.2 Indirect Channels
- 11.2 Hydrogen Peroxide Catalyst Distributors
- 11.3 Hydrogen Peroxide Catalyst Customer



12 WORLD FORECAST REVIEW FOR HYDROGEN PEROXIDE CATALYST BY GEOGRAPHIC REGION

- 12.1 Global Hydrogen Peroxide Catalyst Market Size Forecast by Region
 - 12.1.1 Global Hydrogen Peroxide Catalyst Forecast by Region (2025-2030)
- 12.1.2 Global Hydrogen Peroxide Catalyst Annual Revenue Forecast by Region (2025-2030)
- 12.2 Americas Forecast by Country
- 12.3 APAC Forecast by Region
- 12.4 Europe Forecast by Country
- 12.5 Middle East & Africa Forecast by Country
- 12.6 Global Hydrogen Peroxide Catalyst Forecast by Type
- 12.7 Global Hydrogen Peroxide Catalyst Forecast by Application

13 KEY PLAYERS ANALYSIS

- 13.1 Sino-Platinum Metals
 - 13.1.1 Sino-Platinum Metals Company Information
- 13.1.2 Sino-Platinum Metals Hydrogen Peroxide Catalyst Product Portfolios and Specifications
- 13.1.3 Sino-Platinum Metals Hydrogen Peroxide Catalyst Sales, Revenue, Price and Gross Margin (2019-2024)
 - 13.1.4 Sino-Platinum Metals Main Business Overview
 - 13.1.5 Sino-Platinum Metals Latest Developments
- 13.2 Kaida
 - 13.2.1 Kaida Company Information
 - 13.2.2 Kaida Hydrogen Peroxide Catalyst Product Portfolios and Specifications
- 13.2.3 Kaida Hydrogen Peroxide Catalyst Sales, Revenue, Price and Gross Margin (2019-2024)
 - 13.2.4 Kaida Main Business Overview
 - 13.2.5 Kaida Latest Developments
- 13.3 Sino-Precious Metals
 - 13.3.1 Sino-Precious Metals Company Information
- 13.3.2 Sino-Precious Metals Hydrogen Peroxide Catalyst Product Portfolios and Specifications
- 13.3.3 Sino-Precious Metals Hydrogen Peroxide Catalyst Sales, Revenue, Price and Gross Margin (2019-2024)
 - 13.3.4 Sino-Precious Metals Main Business Overview
 - 13.3.5 Sino-Precious Metals Latest Developments



- 13.4 China Catalyst
 - 13.4.1 China Catalyst Company Information
- 13.4.2 China Catalyst Hydrogen Peroxide Catalyst Product Portfolios and

Specifications

- 13.4.3 China Catalyst Hydrogen Peroxide Catalyst Sales, Revenue, Price and Gross Margin (2019-2024)
 - 13.4.4 China Catalyst Main Business Overview
 - 13.4.5 China Catalyst Latest Developments
- 13.5 Haitai Sci-Tech
 - 13.5.1 Haitai Sci-Tech Company Information
- 13.5.2 Haitai Sci-Tech Hydrogen Peroxide Catalyst Product Portfolios and

Specifications

- 13.5.3 Haitai Sci-Tech Hydrogen Peroxide Catalyst Sales, Revenue, Price and Gross Margin (2019-2024)
 - 13.5.4 Haitai Sci-Tech Main Business Overview
 - 13.5.5 Haitai Sci-Tech Latest Developments
- 13.6 Yamamoto Chemicals
 - 13.6.1 Yamamoto Chemicals Company Information
- 13.6.2 Yamamoto Chemicals Hydrogen Peroxide Catalyst Product Portfolios and Specifications
- 13.6.3 Yamamoto Chemicals Hydrogen Peroxide Catalyst Sales, Revenue, Price and Gross Margin (2019-2024)
 - 13.6.4 Yamamoto Chemicals Main Business Overview
 - 13.6.5 Yamamoto Chemicals Latest Developments
- 13.7 BASF
 - 13.7.1 BASF Company Information
 - 13.7.2 BASF Hydrogen Peroxide Catalyst Product Portfolios and Specifications
- 13.7.3 BASF Hydrogen Peroxide Catalyst Sales, Revenue, Price and Gross Margin (2019-2024)
 - 13.7.4 BASF Main Business Overview
 - 13.7.5 BASF Latest Developments
- 13.8 ????
- 13.8.1 ???? Company Information
- 13.8.2 ???? Hydrogen Peroxide Catalyst Product Portfolios and Specifications
- 13.8.3 ???? Hydrogen Peroxide Catalyst Sales, Revenue, Price and Gross Margin (2019-2024)
 - 13.8.4 ???? Main Business Overview
 - 13.8.5 ???? Latest Developments
- 13.9 Porocel



- 13.9.1 Porocel Company Information
- 13.9.2 Porocel Hydrogen Peroxide Catalyst Product Portfolios and Specifications
- 13.9.3 Porocel Hydrogen Peroxide Catalyst Sales, Revenue, Price and Gross Margin (2019-2024)
 - 13.9.4 Porocel Main Business Overview
 - 13.9.5 Porocel Latest Developments
- 13.10 Avant New Material
 - 13.10.1 Avant New Material Company Information
- 13.10.2 Avant New Material Hydrogen Peroxide Catalyst Product Portfolios and Specifications
- 13.10.3 Avant New Material Hydrogen Peroxide Catalyst Sales, Revenue, Price and Gross Margin (2019-2024)
 - 13.10.4 Avant New Material Main Business Overview
- 13.10.5 Avant New Material Latest Developments
- 13.11 Jinwo New Materials
 - 13.11.1 Jinwo New Materials Company Information
- 13.11.2 Jinwo New Materials Hydrogen Peroxide Catalyst Product Portfolios and Specifications
- 13.11.3 Jinwo New Materials Hydrogen Peroxide Catalyst Sales, Revenue, Price and Gross Margin (2019-2024)
 - 13.11.4 Jinwo New Materials Main Business Overview
 - 13.11.5 Jinwo New Materials Latest Developments

14 RESEARCH FINDINGS AND CONCLUSION



List Of Tables

LIST OF TABLES

- Table 1. Hydrogen Peroxide Catalyst Annual Sales CAGR by Geographic Region (2019, 2023 & 2030) & (\$ millions)
- Table 2. Hydrogen Peroxide Catalyst Annual Sales CAGR by Country/Region (2019, 2023 & 2030) & (\$ millions)
- Table 3. Major Players of Aluminum ?95%
- Table 4. Major Players of Aluminum ?96%
- Table 5. Major Players of Aluminum ?97%
- Table 6. Global Hydrogen Peroxide Catalyst Sales by Type (2019-2024) & (Tons)
- Table 7. Global Hydrogen Peroxide Catalyst Sales Market Share by Type (2019-2024)
- Table 8. Global Hydrogen Peroxide Catalyst Revenue by Type (2019-2024) & (\$ million)
- Table 9. Global Hydrogen Peroxide Catalyst Revenue Market Share by Type (2019-2024)
- Table 10. Global Hydrogen Peroxide Catalyst Sale Price by Type (2019-2024) & (US\$/Ton)
- Table 11. Global Hydrogen Peroxide Catalyst Sales by Application (2019-2024) & (Tons)
- Table 12. Global Hydrogen Peroxide Catalyst Sales Market Share by Application (2019-2024)
- Table 13. Global Hydrogen Peroxide Catalyst Revenue by Application (2019-2024)
- Table 14. Global Hydrogen Peroxide Catalyst Revenue Market Share by Application (2019-2024)
- Table 15. Global Hydrogen Peroxide Catalyst Sale Price by Application (2019-2024) & (US\$/Ton)
- Table 16. Global Hydrogen Peroxide Catalyst Sales by Company (2019-2024) & (Tons)
- Table 17. Global Hydrogen Peroxide Catalyst Sales Market Share by Company (2019-2024)
- Table 18. Global Hydrogen Peroxide Catalyst Revenue by Company (2019-2024) (\$ Millions)
- Table 19. Global Hydrogen Peroxide Catalyst Revenue Market Share by Company (2019-2024)
- Table 20. Global Hydrogen Peroxide Catalyst Sale Price by Company (2019-2024) & (US\$/Ton)
- Table 21. Key Manufacturers Hydrogen Peroxide Catalyst Producing Area Distribution and Sales Area
- Table 22. Players Hydrogen Peroxide Catalyst Products Offered



- Table 23. Hydrogen Peroxide Catalyst Concentration Ratio (CR3, CR5 and CR10) & (2019-2024)
- Table 24. New Products and Potential Entrants
- Table 25. Mergers & Acquisitions, Expansion
- Table 26. Global Hydrogen Peroxide Catalyst Sales by Geographic Region (2019-2024) & (Tons)
- Table 27. Global Hydrogen Peroxide Catalyst Sales Market Share Geographic Region (2019-2024)
- Table 28. Global Hydrogen Peroxide Catalyst Revenue by Geographic Region (2019-2024) & (\$ millions)
- Table 29. Global Hydrogen Peroxide Catalyst Revenue Market Share by Geographic Region (2019-2024)
- Table 30. Global Hydrogen Peroxide Catalyst Sales by Country/Region (2019-2024) & (Tons)
- Table 31. Global Hydrogen Peroxide Catalyst Sales Market Share by Country/Region (2019-2024)
- Table 32. Global Hydrogen Peroxide Catalyst Revenue by Country/Region (2019-2024) & (\$ millions)
- Table 33. Global Hydrogen Peroxide Catalyst Revenue Market Share by Country/Region (2019-2024)
- Table 34. Americas Hydrogen Peroxide Catalyst Sales by Country (2019-2024) & (Tons)
- Table 35. Americas Hydrogen Peroxide Catalyst Sales Market Share by Country (2019-2024)
- Table 36. Americas Hydrogen Peroxide Catalyst Revenue by Country (2019-2024) & (\$ Millions)
- Table 37. Americas Hydrogen Peroxide Catalyst Revenue Market Share by Country (2019-2024)
- Table 38. Americas Hydrogen Peroxide Catalyst Sales by Type (2019-2024) & (Tons)
- Table 39. Americas Hydrogen Peroxide Catalyst Sales by Application (2019-2024) & (Tons)
- Table 40. APAC Hydrogen Peroxide Catalyst Sales by Region (2019-2024) & (Tons)
- Table 41. APAC Hydrogen Peroxide Catalyst Sales Market Share by Region (2019-2024)
- Table 42. APAC Hydrogen Peroxide Catalyst Revenue by Region (2019-2024) & (\$ Millions)
- Table 43. APAC Hydrogen Peroxide Catalyst Revenue Market Share by Region (2019-2024)
- Table 44. APAC Hydrogen Peroxide Catalyst Sales by Type (2019-2024) & (Tons)



- Table 45. APAC Hydrogen Peroxide Catalyst Sales by Application (2019-2024) & (Tons)
- Table 46. Europe Hydrogen Peroxide Catalyst Sales by Country (2019-2024) & (Tons)
- Table 47. Europe Hydrogen Peroxide Catalyst Sales Market Share by Country (2019-2024)
- Table 48. Europe Hydrogen Peroxide Catalyst Revenue by Country (2019-2024) & (\$ Millions)
- Table 49. Europe Hydrogen Peroxide Catalyst Revenue Market Share by Country (2019-2024)
- Table 50. Europe Hydrogen Peroxide Catalyst Sales by Type (2019-2024) & (Tons)
- Table 51. Europe Hydrogen Peroxide Catalyst Sales by Application (2019-2024) & (Tons)
- Table 52. Middle East & Africa Hydrogen Peroxide Catalyst Sales by Country (2019-2024) & (Tons)
- Table 53. Middle East & Africa Hydrogen Peroxide Catalyst Sales Market Share by Country (2019-2024)
- Table 54. Middle East & Africa Hydrogen Peroxide Catalyst Revenue by Country (2019-2024) & (\$ Millions)
- Table 55. Middle East & Africa Hydrogen Peroxide Catalyst Revenue Market Share by Country (2019-2024)
- Table 56. Middle East & Africa Hydrogen Peroxide Catalyst Sales by Type (2019-2024) & (Tons)
- Table 57. Middle East & Africa Hydrogen Peroxide Catalyst Sales by Application (2019-2024) & (Tons)
- Table 58. Key Market Drivers & Growth Opportunities of Hydrogen Peroxide Catalyst
- Table 59. Key Market Challenges & Risks of Hydrogen Peroxide Catalyst
- Table 60. Key Industry Trends of Hydrogen Peroxide Catalyst
- Table 61. Hydrogen Peroxide Catalyst Raw Material
- Table 62. Key Suppliers of Raw Materials
- Table 63. Hydrogen Peroxide Catalyst Distributors List
- Table 64. Hydrogen Peroxide Catalyst Customer List
- Table 65. Global Hydrogen Peroxide Catalyst Sales Forecast by Region (2025-2030) & (Tons)
- Table 66. Global Hydrogen Peroxide Catalyst Revenue Forecast by Region (2025-2030) & (\$ millions)
- Table 67. Americas Hydrogen Peroxide Catalyst Sales Forecast by Country (2025-2030) & (Tons)
- Table 68. Americas Hydrogen Peroxide Catalyst Revenue Forecast by Country (2025-2030) & (\$ millions)



Table 69. APAC Hydrogen Peroxide Catalyst Sales Forecast by Region (2025-2030) & (Tons)

Table 70. APAC Hydrogen Peroxide Catalyst Revenue Forecast by Region (2025-2030) & (\$ millions)

Table 71. Europe Hydrogen Peroxide Catalyst Sales Forecast by Country (2025-2030) & (Tons)

Table 72. Europe Hydrogen Peroxide Catalyst Revenue Forecast by Country (2025-2030) & (\$ millions)

Table 73. Middle East & Africa Hydrogen Peroxide Catalyst Sales Forecast by Country (2025-2030) & (Tons)

Table 74. Middle East & Africa Hydrogen Peroxide Catalyst Revenue Forecast by Country (2025-2030) & (\$ millions)

Table 75. Global Hydrogen Peroxide Catalyst Sales Forecast by Type (2025-2030) & (Tons)

Table 76. Global Hydrogen Peroxide Catalyst Revenue Forecast by Type (2025-2030) & (\$ Millions)

Table 77. Global Hydrogen Peroxide Catalyst Sales Forecast by Application (2025-2030) & (Tons)

Table 78. Global Hydrogen Peroxide Catalyst Revenue Forecast by Application (2025-2030) & (\$ Millions)

Table 79. Sino-Platinum Metals Basic Information, Hydrogen Peroxide Catalyst Manufacturing Base, Sales Area and Its Competitors

Table 80. Sino-Platinum Metals Hydrogen Peroxide Catalyst Product Portfolios and Specifications

Table 81. Sino-Platinum Metals Hydrogen Peroxide Catalyst Sales (Tons), Revenue (\$ Million), Price (US\$/Ton) and Gross Margin (2019-2024)

Table 82. Sino-Platinum Metals Main Business

Table 83. Sino-Platinum Metals Latest Developments

Table 84. Kaida Basic Information, Hydrogen Peroxide Catalyst Manufacturing Base, Sales Area and Its Competitors

Table 85. Kaida Hydrogen Peroxide Catalyst Product Portfolios and Specifications

Table 86. Kaida Hydrogen Peroxide Catalyst Sales (Tons), Revenue (\$ Million), Price (US\$/Ton) and Gross Margin (2019-2024)

Table 87. Kaida Main Business

Table 88. Kaida Latest Developments

Table 89. Sino-Precious Metals Basic Information, Hydrogen Peroxide Catalyst Manufacturing Base, Sales Area and Its Competitors

Table 90. Sino-Precious Metals Hydrogen Peroxide Catalyst Product Portfolios and Specifications



Table 91. Sino-Precious Metals Hydrogen Peroxide Catalyst Sales (Tons), Revenue (\$ Million), Price (US\$/Ton) and Gross Margin (2019-2024)

Table 92. Sino-Precious Metals Main Business

Table 93. Sino-Precious Metals Latest Developments

Table 94. China Catalyst Basic Information, Hydrogen Peroxide Catalyst Manufacturing

Base, Sales Area and Its Competitors

Table 95. China Catalyst Hydrogen Peroxide Catalyst Product Portfolios and Specifications

Table 96. China Catalyst Hydrogen Peroxide Catalyst Sales (Tons), Revenue (\$

Million), Price (US\$/Ton) and Gross Margin (2019-2024)

Table 97. China Catalyst Main Business

Table 98. China Catalyst Latest Developments

Table 99. Haitai Sci-Tech Basic Information, Hydrogen Peroxide Catalyst Manufacturing

Base, Sales Area and Its Competitors

Table 100. Haitai Sci-Tech Hydrogen Peroxide Catalyst Product Portfolios and

Specifications

Table 101. Haitai Sci-Tech Hydrogen Peroxide Catalyst Sales (Tons), Revenue (\$

Million), Price (US\$/Ton) and Gross Margin (2019-2024)

Table 102. Haitai Sci-Tech Main Business

Table 103. Haitai Sci-Tech Latest Developments

Table 104. Yamamoto Chemicals Basic Information, Hydrogen Peroxide Catalyst

Manufacturing Base, Sales Area and Its Competitors

Table 105. Yamamoto Chemicals Hydrogen Peroxide Catalyst Product Portfolios and Specifications

Table 106. Yamamoto Chemicals Hydrogen Peroxide Catalyst Sales (Tons), Revenue

(\$ Million), Price (US\$/Ton) and Gross Margin (2019-2024)

Table 107. Yamamoto Chemicals Main Business

Table 108. Yamamoto Chemicals Latest Developments

Table 109. BASF Basic Information, Hydrogen Peroxide Catalyst Manufacturing Base,

Sales Area and Its Competitors

Table 110. BASF Hydrogen Peroxide Catalyst Product Portfolios and Specifications

Table 111. BASF Hydrogen Peroxide Catalyst Sales (Tons), Revenue (\$ Million), Price

(US\$/Ton) and Gross Margin (2019-2024)

Table 112. BASF Main Business

Table 113. BASF Latest Developments

Table 114. ???? Basic Information, Hydrogen Peroxide Catalyst Manufacturing Base,

Sales Area and Its Competitors

Table 115. ???? Hydrogen Peroxide Catalyst Product Portfolios and Specifications

Table 116. ???? Hydrogen Peroxide Catalyst Sales (Tons), Revenue (\$ Million), Price



(US\$/Ton) and Gross Margin (2019-2024)

Table 117. ???? Main Business

Table 118. ???? Latest Developments

Table 119. Porocel Basic Information, Hydrogen Peroxide Catalyst Manufacturing Base,

Sales Area and Its Competitors

Table 120. Porocel Hydrogen Peroxide Catalyst Product Portfolios and Specifications

Table 121. Porocel Hydrogen Peroxide Catalyst Sales (Tons), Revenue (\$ Million),

Price (US\$/Ton) and Gross Margin (2019-2024)

Table 122. Porocel Main Business

Table 123. Porocel Latest Developments

Table 124. Avant New Material Basic Information, Hydrogen Peroxide Catalyst

Manufacturing Base, Sales Area and Its Competitors

Table 125. Avant New Material Hydrogen Peroxide Catalyst Product Portfolios and Specifications

Table 126. Avant New Material Hydrogen Peroxide Catalyst Sales (Tons), Revenue (\$ Million), Price (US\$/Ton) and Gross Margin (2019-2024)

Table 127. Avant New Material Main Business

Table 128. Avant New Material Latest Developments

Table 129. Jinwo New Materials Basic Information, Hydrogen Peroxide Catalyst

Manufacturing Base, Sales Area and Its Competitors

Table 130. Jinwo New Materials Hydrogen Peroxide Catalyst Product Portfolios and Specifications

Table 131. Jinwo New Materials Hydrogen Peroxide Catalyst Sales (Tons), Revenue (\$ Million), Price (US\$/Ton) and Gross Margin (2019-2024)

Table 132. Jinwo New Materials Main Business

Table 133. Jinwo New Materials Latest Developments



List Of Figures

LIST OF FIGURES

- Figure 1. Picture of Hydrogen Peroxide Catalyst
- Figure 2. Hydrogen Peroxide Catalyst Report Years Considered
- Figure 3. Research Objectives
- Figure 4. Research Methodology
- Figure 5. Research Process and Data Source
- Figure 6. Global Hydrogen Peroxide Catalyst Sales Growth Rate 2019-2030 (Tons)
- Figure 7. Global Hydrogen Peroxide Catalyst Revenue Growth Rate 2019-2030 (\$ Millions)
- Figure 8. Hydrogen Peroxide Catalyst Sales by Region (2019, 2023 & 2030) & (\$ Millions)
- Figure 9. Product Picture of Aluminum ?95%
- Figure 10. Product Picture of Aluminum ?96%
- Figure 11. Product Picture of Aluminum ?97%
- Figure 12. Global Hydrogen Peroxide Catalyst Sales Market Share by Type in 2023
- Figure 13. Global Hydrogen Peroxide Catalyst Revenue Market Share by Type (2019-2024)
- Figure 14. Hydrogen Peroxide Catalyst Consumed in Production of Hydrogen Peroxide
- Figure 15. Global Hydrogen Peroxide Catalyst Market: Production of Hydrogen Peroxide (2019-2024) & (Tons)
- Figure 16. Hydrogen Peroxide Catalyst Consumed in Others
- Figure 17. Global Hydrogen Peroxide Catalyst Market: Others (2019-2024) & (Tons)
- Figure 18. Global Hydrogen Peroxide Catalyst Sales Market Share by Application (2023)
- Figure 19. Global Hydrogen Peroxide Catalyst Revenue Market Share by Application in 2023
- Figure 20. Hydrogen Peroxide Catalyst Sales Market by Company in 2023 (Tons)
- Figure 21. Global Hydrogen Peroxide Catalyst Sales Market Share by Company in 2023
- Figure 22. Hydrogen Peroxide Catalyst Revenue Market by Company in 2023 (\$ Million)
- Figure 23. Global Hydrogen Peroxide Catalyst Revenue Market Share by Company in 2023
- Figure 24. Global Hydrogen Peroxide Catalyst Sales Market Share by Geographic Region (2019-2024)
- Figure 25. Global Hydrogen Peroxide Catalyst Revenue Market Share by Geographic Region in 2023
- Figure 26. Americas Hydrogen Peroxide Catalyst Sales 2019-2024 (Tons)



- Figure 27. Americas Hydrogen Peroxide Catalyst Revenue 2019-2024 (\$ Millions)
- Figure 28. APAC Hydrogen Peroxide Catalyst Sales 2019-2024 (Tons)
- Figure 29. APAC Hydrogen Peroxide Catalyst Revenue 2019-2024 (\$ Millions)
- Figure 30. Europe Hydrogen Peroxide Catalyst Sales 2019-2024 (Tons)
- Figure 31. Europe Hydrogen Peroxide Catalyst Revenue 2019-2024 (\$ Millions)
- Figure 32. Middle East & Africa Hydrogen Peroxide Catalyst Sales 2019-2024 (Tons)
- Figure 33. Middle East & Africa Hydrogen Peroxide Catalyst Revenue 2019-2024 (\$ Millions)
- Figure 34. Americas Hydrogen Peroxide Catalyst Sales Market Share by Country in 2023
- Figure 35. Americas Hydrogen Peroxide Catalyst Revenue Market Share by Country in 2023
- Figure 36. Americas Hydrogen Peroxide Catalyst Sales Market Share by Type (2019-2024)
- Figure 37. Americas Hydrogen Peroxide Catalyst Sales Market Share by Application (2019-2024)
- Figure 38. United States Hydrogen Peroxide Catalyst Revenue Growth 2019-2024 (\$ Millions)
- Figure 39. Canada Hydrogen Peroxide Catalyst Revenue Growth 2019-2024 (\$ Millions)
- Figure 40. Mexico Hydrogen Peroxide Catalyst Revenue Growth 2019-2024 (\$ Millions)
- Figure 41. Brazil Hydrogen Peroxide Catalyst Revenue Growth 2019-2024 (\$ Millions)
- Figure 42. APAC Hydrogen Peroxide Catalyst Sales Market Share by Region in 2023
- Figure 43. APAC Hydrogen Peroxide Catalyst Revenue Market Share by Regions in 2023
- Figure 44. APAC Hydrogen Peroxide Catalyst Sales Market Share by Type (2019-2024)
- Figure 45. APAC Hydrogen Peroxide Catalyst Sales Market Share by Application (2019-2024)
- Figure 46. China Hydrogen Peroxide Catalyst Revenue Growth 2019-2024 (\$ Millions)
- Figure 47. Japan Hydrogen Peroxide Catalyst Revenue Growth 2019-2024 (\$ Millions)
- Figure 48. South Korea Hydrogen Peroxide Catalyst Revenue Growth 2019-2024 (\$ Millions)
- Figure 49. Southeast Asia Hydrogen Peroxide Catalyst Revenue Growth 2019-2024 (\$ Millions)
- Figure 50. India Hydrogen Peroxide Catalyst Revenue Growth 2019-2024 (\$ Millions)
- Figure 51. Australia Hydrogen Peroxide Catalyst Revenue Growth 2019-2024 (\$ Millions)
- Figure 52. China Taiwan Hydrogen Peroxide Catalyst Revenue Growth 2019-2024 (\$ Millions)
- Figure 53. Europe Hydrogen Peroxide Catalyst Sales Market Share by Country in 2023



- Figure 54. Europe Hydrogen Peroxide Catalyst Revenue Market Share by Country in 2023
- Figure 55. Europe Hydrogen Peroxide Catalyst Sales Market Share by Type (2019-2024)
- Figure 56. Europe Hydrogen Peroxide Catalyst Sales Market Share by Application (2019-2024)
- Figure 57. Germany Hydrogen Peroxide Catalyst Revenue Growth 2019-2024 (\$ Millions)
- Figure 58. France Hydrogen Peroxide Catalyst Revenue Growth 2019-2024 (\$ Millions)
- Figure 59. UK Hydrogen Peroxide Catalyst Revenue Growth 2019-2024 (\$ Millions)
- Figure 60. Italy Hydrogen Peroxide Catalyst Revenue Growth 2019-2024 (\$ Millions)
- Figure 61. Russia Hydrogen Peroxide Catalyst Revenue Growth 2019-2024 (\$ Millions)
- Figure 62. Middle East & Africa Hydrogen Peroxide Catalyst Sales Market Share by Country in 2023
- Figure 63. Middle East & Africa Hydrogen Peroxide Catalyst Revenue Market Share by Country in 2023
- Figure 64. Middle East & Africa Hydrogen Peroxide Catalyst Sales Market Share by Type (2019-2024)
- Figure 65. Middle East & Africa Hydrogen Peroxide Catalyst Sales Market Share by Application (2019-2024)
- Figure 66. Egypt Hydrogen Peroxide Catalyst Revenue Growth 2019-2024 (\$ Millions)
- Figure 67. South Africa Hydrogen Peroxide Catalyst Revenue Growth 2019-2024 (\$ Millions)
- Figure 68. Israel Hydrogen Peroxide Catalyst Revenue Growth 2019-2024 (\$ Millions)
- Figure 69. Turkey Hydrogen Peroxide Catalyst Revenue Growth 2019-2024 (\$ Millions)
- Figure 70. GCC Country Hydrogen Peroxide Catalyst Revenue Growth 2019-2024 (\$ Millions)
- Figure 71. Manufacturing Cost Structure Analysis of Hydrogen Peroxide Catalyst in 2023
- Figure 72. Manufacturing Process Analysis of Hydrogen Peroxide Catalyst
- Figure 73. Industry Chain Structure of Hydrogen Peroxide Catalyst
- Figure 74. Channels of Distribution
- Figure 75. Global Hydrogen Peroxide Catalyst Sales Market Forecast by Region (2025-2030)
- Figure 76. Global Hydrogen Peroxide Catalyst Revenue Market Share Forecast by Region (2025-2030)
- Figure 77. Global Hydrogen Peroxide Catalyst Sales Market Share Forecast by Type (2025-2030)
- Figure 78. Global Hydrogen Peroxide Catalyst Revenue Market Share Forecast by Type



(2025-2030)

Figure 79. Global Hydrogen Peroxide Catalyst Sales Market Share Forecast by Application (2025-2030)

Figure 80. Global Hydrogen Peroxide Catalyst Revenue Market Share Forecast by Application (2025-2030)



I would like to order

Product name: Global Hydrogen Peroxide Catalyst Market Growth 2024-2030

Product link: https://marketpublishers.com/r/GDBF96DCE695EN.html

Price: US\$ 3,660.00 (Single User License / Electronic Delivery)

If you want to order Corporate License or Hard Copy, please, contact our Customer

Service:

info@marketpublishers.com

Payment

To pay by Credit Card (Visa, MasterCard, American Express, PayPal), please, click button on product page https://marketpublishers.com/r/GDBF96DCE695EN.html

To pay by Wire Transfer, please, fill in your contact details in the form below:

First name:		
Last name:		
Email:		
Company:		
Address:		
City:		
Zip code:		
Country:		
Tel:		
Fax:		
Your message:		
	**All fields are required	
	Custumer signature	

Please, note that by ordering from marketpublishers.com you are agreeing to our Terms & Conditions at https://marketpublishers.com/docs/terms.html

To place an order via fax simply print this form, fill in the information below and fax the completed form to +44 20 7900 3970