

Global Hydrocolloid Wound Dressing Pads Market Growth 2024-2030

https://marketpublishers.com/r/G78BB57C538DEN.html

Date: July 2024

Pages: 141

Price: US\$ 3,660.00 (Single User License)

ID: G78BB57C538DEN

Abstracts

The report requires updating with new data and is sent in 48 hours after order is placed.

Hydrocolloid wound dressings are an essential component of modern wound care, widely used for managing various types of wounds. Here is a detailed introduction to hydrocolloid wound dressings, covering their composition, mechanism of action, applications, advantages, and considerations.

The global Hydrocolloid Wound Dressing Pads market size is projected to grow from US\$ million in 2024 to US\$ million in 2030; it is expected to grow at a CAGR of %from 2024 to 2030.

LP Information, Inc. (LPI) 'newest research report, the "Hydrocolloid Wound Dressing Pads Industry Forecast" looks at past sales and reviews total world Hydrocolloid Wound Dressing Pads sales in 2023, providing a comprehensive analysis by region and market sector of projected Hydrocolloid Wound Dressing Pads sales for 2024 through 2030. With Hydrocolloid Wound Dressing Pads sales broken down by region, market sector and sub-sector, this report provides a detailed analysis in US\$ millions of the world Hydrocolloid Wound Dressing Pads industry.

This Insight Report provides a comprehensive analysis of the global Hydrocolloid Wound Dressing Pads landscape and highlights key trends related to product segmentation, company formation, revenue, and market share, latest development, and M&A activity. This report also analyzes the strategies of leading global companies with a focus on Hydrocolloid Wound Dressing Pads portfolios and capabilities, market entry strategies, market positions, and geographic footprints, to better understand these firms' unique position in an accelerating global Hydrocolloid Wound Dressing Pads



market.

This Insight Report evaluates the key market trends, drivers, and affecting factors shaping the global outlook for Hydrocolloid Wound Dressing Pads and breaks down the forecast by Type, by Application, geography, and market size to highlight emerging pockets of opportunity. With a transparent methodology based on hundreds of bottom-up qualitative and quantitative market inputs, this study forecast offers a highly nuanced view of the current state and future trajectory in the global Hydrocolloid Wound Dressing Pads.

United States market for Hydrocolloid Wound Dressing Pads is estimated to increase from US\$ million in 2023 to US\$ million by 2030, at a CAGR of % from 2024 through 2030.

China market for Hydrocolloid Wound Dressing Pads is estimated to increase from US\$ million in 2023 to US\$ million by 2030, at a CAGR of % from 2024 through 2030.

Europe market for Hydrocolloid Wound Dressing Pads is estimated to increase from US\$ million in 2023 to US\$ million by 2030, at a CAGR of % from 2024 through 2030.

Global key Hydrocolloid Wound Dressing Pads players cover Solventum, Convatec, DermaRite Industries, Essity, Hartmann, etc. In terms of revenue, the global two largest companies occupied for a share nearly

% in 2023.

This report presents a comprehensive overview, market shares, and growth opportunities of Hydrocolloid Wound Dressing Pads market by product type, application, key manufacturers and key regions and countries.

Segmentation by Type:

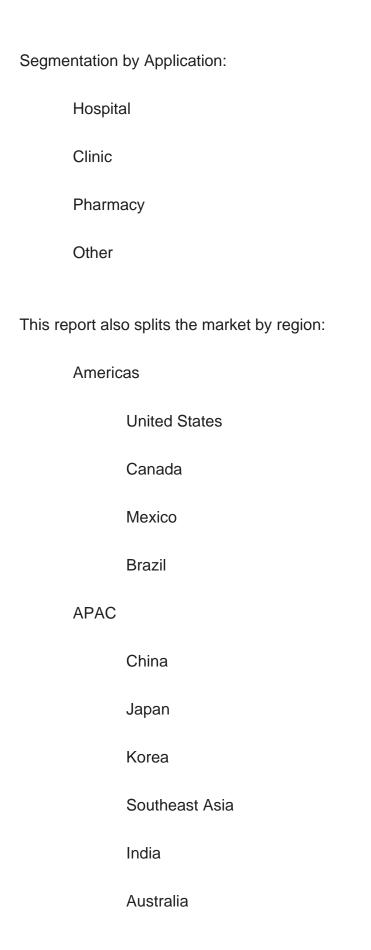
4x4 inches

6x6 inches

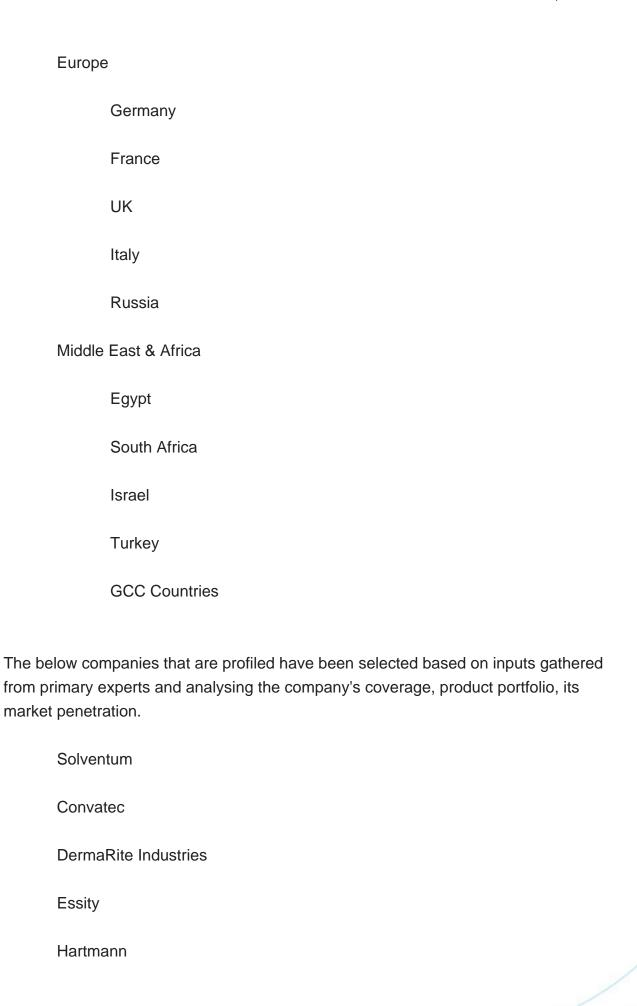
8x8 inches

Other

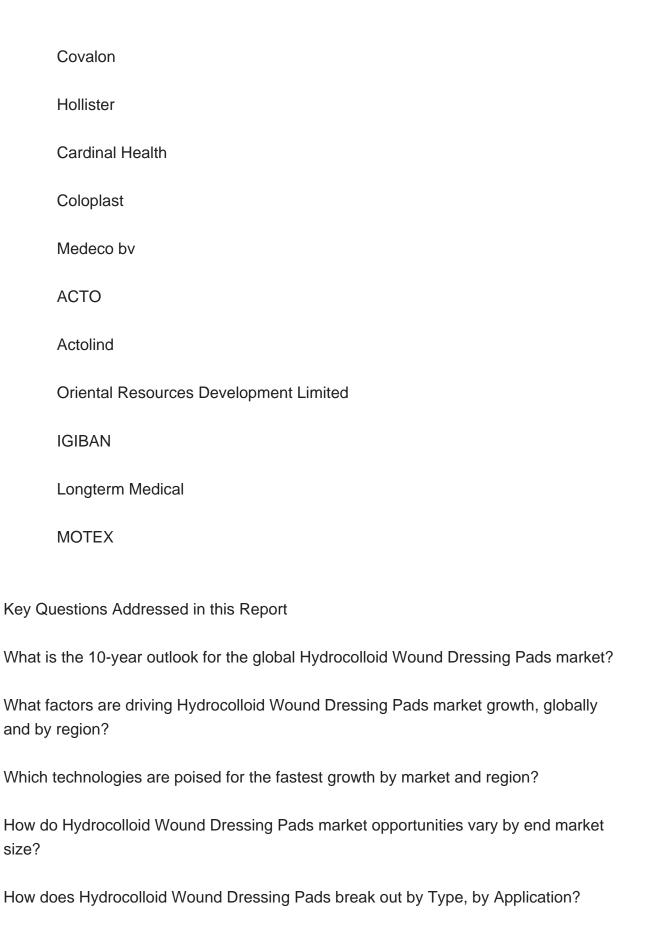














Contents

1 SCOPE OF THE REPORT

- 1.1 Market Introduction
- 1.2 Years Considered
- 1.3 Research Objectives
- 1.4 Market Research Methodology
- 1.5 Research Process and Data Source
- 1.6 Economic Indicators
- 1.7 Currency Considered
- 1.8 Market Estimation Caveats

2 EXECUTIVE SUMMARY

- 2.1 World Market Overview
 - 2.1.1 Global Hydrocolloid Wound Dressing Pads Annual Sales 2019-2030
- 2.1.2 World Current & Future Analysis for Hydrocolloid Wound Dressing Pads by Geographic Region, 2019, 2023 & 2030
- 2.1.3 World Current & Future Analysis for Hydrocolloid Wound Dressing Pads by Country/Region, 2019, 2023 & 2030
- 2.2 Hydrocolloid Wound Dressing Pads Segment by Type
 - 2.2.1 4x4 inches
 - 2.2.2 6x6 inches
 - 2.2.3 8x8 inches
 - 2.2.4 Other
- 2.3 Hydrocolloid Wound Dressing Pads Sales by Type
- 2.3.1 Global Hydrocolloid Wound Dressing Pads Sales Market Share by Type (2019-2024)
- 2.3.2 Global Hydrocolloid Wound Dressing Pads Revenue and Market Share by Type (2019-2024)
 - 2.3.3 Global Hydrocolloid Wound Dressing Pads Sale Price by Type (2019-2024)
- 2.4 Hydrocolloid Wound Dressing Pads Segment by Application
 - 2.4.1 Hospital
 - 2.4.2 Clinic
 - 2.4.3 Pharmacy
 - 2.4.4 Other
- 2.5 Hydrocolloid Wound Dressing Pads Sales by Application
- 2.5.1 Global Hydrocolloid Wound Dressing Pads Sale Market Share by Application



(2019-2024)

- 2.5.2 Global Hydrocolloid Wound Dressing Pads Revenue and Market Share by Application (2019-2024)
- 2.5.3 Global Hydrocolloid Wound Dressing Pads Sale Price by Application (2019-2024)

3 GLOBAL BY COMPANY

- 3.1 Global Hydrocolloid Wound Dressing Pads Breakdown Data by Company
- 3.1.1 Global Hydrocolloid Wound Dressing Pads Annual Sales by Company (2019-2024)
- 3.1.2 Global Hydrocolloid Wound Dressing Pads Sales Market Share by Company (2019-2024)
- 3.2 Global Hydrocolloid Wound Dressing Pads Annual Revenue by Company (2019-2024)
 - 3.2.1 Global Hydrocolloid Wound Dressing Pads Revenue by Company (2019-2024)
- 3.2.2 Global Hydrocolloid Wound Dressing Pads Revenue Market Share by Company (2019-2024)
- 3.3 Global Hydrocolloid Wound Dressing Pads Sale Price by Company
- 3.4 Key Manufacturers Hydrocolloid Wound Dressing Pads Producing Area Distribution, Sales Area, Product Type
- 3.4.1 Key Manufacturers Hydrocolloid Wound Dressing Pads Product Location Distribution
- 3.4.2 Players Hydrocolloid Wound Dressing Pads Products Offered
- 3.5 Market Concentration Rate Analysis
 - 3.5.1 Competition Landscape Analysis
 - 3.5.2 Concentration Ratio (CR3, CR5 and CR10) & (2019-2024)
- 3.6 New Products and Potential Entrants
- 3.7 Market M&A Activity & Strategy

4 WORLD HISTORIC REVIEW FOR HYDROCOLLOID WOUND DRESSING PADS BY GEOGRAPHIC REGION

- 4.1 World Historic Hydrocolloid Wound Dressing Pads Market Size by Geographic Region (2019-2024)
- 4.1.1 Global Hydrocolloid Wound Dressing Pads Annual Sales by Geographic Region (2019-2024)
- 4.1.2 Global Hydrocolloid Wound Dressing Pads Annual Revenue by Geographic Region (2019-2024)



- 4.2 World Historic Hydrocolloid Wound Dressing Pads Market Size by Country/Region (2019-2024)
- 4.2.1 Global Hydrocolloid Wound Dressing Pads Annual Sales by Country/Region (2019-2024)
- 4.2.2 Global Hydrocolloid Wound Dressing Pads Annual Revenue by Country/Region (2019-2024)
- 4.3 Americas Hydrocolloid Wound Dressing Pads Sales Growth
- 4.4 APAC Hydrocolloid Wound Dressing Pads Sales Growth
- 4.5 Europe Hydrocolloid Wound Dressing Pads Sales Growth
- 4.6 Middle East & Africa Hydrocolloid Wound Dressing Pads Sales Growth

5 AMERICAS

- 5.1 Americas Hydrocolloid Wound Dressing Pads Sales by Country
- 5.1.1 Americas Hydrocolloid Wound Dressing Pads Sales by Country (2019-2024)
- 5.1.2 Americas Hydrocolloid Wound Dressing Pads Revenue by Country (2019-2024)
- 5.2 Americas Hydrocolloid Wound Dressing Pads Sales by Type (2019-2024)
- 5.3 Americas Hydrocolloid Wound Dressing Pads Sales by Application (2019-2024)
- 5.4 United States
- 5.5 Canada
- 5.6 Mexico
- 5.7 Brazil

6 APAC

- 6.1 APAC Hydrocolloid Wound Dressing Pads Sales by Region
 - 6.1.1 APAC Hydrocolloid Wound Dressing Pads Sales by Region (2019-2024)
 - 6.1.2 APAC Hydrocolloid Wound Dressing Pads Revenue by Region (2019-2024)
- 6.2 APAC Hydrocolloid Wound Dressing Pads Sales by Type (2019-2024)
- 6.3 APAC Hydrocolloid Wound Dressing Pads Sales by Application (2019-2024)
- 6.4 China
- 6.5 Japan
- 6.6 South Korea
- 6.7 Southeast Asia
- 6.8 India
- 6.9 Australia
- 6.10 China Taiwan

7 EUROPE



- 7.1 Europe Hydrocolloid Wound Dressing Pads by Country
 - 7.1.1 Europe Hydrocolloid Wound Dressing Pads Sales by Country (2019-2024)
 - 7.1.2 Europe Hydrocolloid Wound Dressing Pads Revenue by Country (2019-2024)
- 7.2 Europe Hydrocolloid Wound Dressing Pads Sales by Type (2019-2024)
- 7.3 Europe Hydrocolloid Wound Dressing Pads Sales by Application (2019-2024)
- 7.4 Germany
- 7.5 France
- 7.6 UK
- 7.7 Italy
- 7.8 Russia

8 MIDDLE EAST & AFRICA

- 8.1 Middle East & Africa Hydrocolloid Wound Dressing Pads by Country
- 8.1.1 Middle East & Africa Hydrocolloid Wound Dressing Pads Sales by Country (2019-2024)
- 8.1.2 Middle East & Africa Hydrocolloid Wound Dressing Pads Revenue by Country (2019-2024)
- 8.2 Middle East & Africa Hydrocolloid Wound Dressing Pads Sales by Type (2019-2024)
- 8.3 Middle East & Africa Hydrocolloid Wound Dressing Pads Sales by Application (2019-2024)
- 8.4 Egypt
- 8.5 South Africa
- 8.6 Israel
- 8.7 Turkey
- 8.8 GCC Countries

9 MARKET DRIVERS, CHALLENGES AND TRENDS

- 9.1 Market Drivers & Growth Opportunities
- 9.2 Market Challenges & Risks
- 9.3 Industry Trends

10 MANUFACTURING COST STRUCTURE ANALYSIS

- 10.1 Raw Material and Suppliers
- 10.2 Manufacturing Cost Structure Analysis of Hydrocolloid Wound Dressing Pads



- 10.3 Manufacturing Process Analysis of Hydrocolloid Wound Dressing Pads
- 10.4 Industry Chain Structure of Hydrocolloid Wound Dressing Pads

11 MARKETING, DISTRIBUTORS AND CUSTOMER

- 11.1 Sales Channel
 - 11.1.1 Direct Channels
 - 11.1.2 Indirect Channels
- 11.2 Hydrocolloid Wound Dressing Pads Distributors
- 11.3 Hydrocolloid Wound Dressing Pads Customer

12 WORLD FORECAST REVIEW FOR HYDROCOLLOID WOUND DRESSING PADS BY GEOGRAPHIC REGION

- 12.1 Global Hydrocolloid Wound Dressing Pads Market Size Forecast by Region
- 12.1.1 Global Hydrocolloid Wound Dressing Pads Forecast by Region (2025-2030)
- 12.1.2 Global Hydrocolloid Wound Dressing Pads Annual Revenue Forecast by Region (2025-2030)
- 12.2 Americas Forecast by Country (2025-2030)
- 12.3 APAC Forecast by Region (2025-2030)
- 12.4 Europe Forecast by Country (2025-2030)
- 12.5 Middle East & Africa Forecast by Country (2025-2030)
- 12.6 Global Hydrocolloid Wound Dressing Pads Forecast by Type (2025-2030)
- 12.7 Global Hydrocolloid Wound Dressing Pads Forecast by Application (2025-2030)

13 KEY PLAYERS ANALYSIS

- 13.1 Solventum
 - 13.1.1 Solventum Company Information
- 13.1.2 Solventum Hydrocolloid Wound Dressing Pads Product Portfolios and Specifications
- 13.1.3 Solventum Hydrocolloid Wound Dressing Pads Sales, Revenue, Price and Gross Margin (2019-2024)
 - 13.1.4 Solventum Main Business Overview
 - 13.1.5 Solventum Latest Developments
- 13.2 Convatec
 - 13.2.1 Convatec Company Information
- 13.2.2 Convatec Hydrocolloid Wound Dressing Pads Product Portfolios and Specifications



- 13.2.3 Convatec Hydrocolloid Wound Dressing Pads Sales, Revenue, Price and Gross Margin (2019-2024)
 - 13.2.4 Convatec Main Business Overview
 - 13.2.5 Convatec Latest Developments
- 13.3 DermaRite Industries
 - 13.3.1 DermaRite Industries Company Information
- 13.3.2 DermaRite Industries Hydrocolloid Wound Dressing Pads Product Portfolios and Specifications
- 13.3.3 DermaRite Industries Hydrocolloid Wound Dressing Pads Sales, Revenue, Price and Gross Margin (2019-2024)
 - 13.3.4 DermaRite Industries Main Business Overview
 - 13.3.5 DermaRite Industries Latest Developments
- 13.4 Essity
 - 13.4.1 Essity Company Information
 - 13.4.2 Essity Hydrocolloid Wound Dressing Pads Product Portfolios and Specifications
- 13.4.3 Essity Hydrocolloid Wound Dressing Pads Sales, Revenue, Price and Gross Margin (2019-2024)
 - 13.4.4 Essity Main Business Overview
 - 13.4.5 Essity Latest Developments
- 13.5 Hartmann
- 13.5.1 Hartmann Company Information
- 13.5.2 Hartmann Hydrocolloid Wound Dressing Pads Product Portfolios and Specifications
- 13.5.3 Hartmann Hydrocolloid Wound Dressing Pads Sales, Revenue, Price and Gross Margin (2019-2024)
 - 13.5.4 Hartmann Main Business Overview
 - 13.5.5 Hartmann Latest Developments
- 13.6 Covalon
 - 13.6.1 Covalon Company Information
- 13.6.2 Covalon Hydrocolloid Wound Dressing Pads Product Portfolios and Specifications
- 13.6.3 Covalon Hydrocolloid Wound Dressing Pads Sales, Revenue, Price and Gross Margin (2019-2024)
 - 13.6.4 Covalon Main Business Overview
 - 13.6.5 Covalon Latest Developments
- 13.7 Hollister
 - 13.7.1 Hollister Company Information
- 13.7.2 Hollister Hydrocolloid Wound Dressing Pads Product Portfolios and Specifications



- 13.7.3 Hollister Hydrocolloid Wound Dressing Pads Sales, Revenue, Price and Gross Margin (2019-2024)
 - 13.7.4 Hollister Main Business Overview
 - 13.7.5 Hollister Latest Developments
- 13.8 Cardinal Health
- 13.8.1 Cardinal Health Company Information
- 13.8.2 Cardinal Health Hydrocolloid Wound Dressing Pads Product Portfolios and Specifications
- 13.8.3 Cardinal Health Hydrocolloid Wound Dressing Pads Sales, Revenue, Price and Gross Margin (2019-2024)
 - 13.8.4 Cardinal Health Main Business Overview
 - 13.8.5 Cardinal Health Latest Developments
- 13.9 Coloplast
 - 13.9.1 Coloplast Company Information
- 13.9.2 Coloplast Hydrocolloid Wound Dressing Pads Product Portfolios and Specifications
- 13.9.3 Coloplast Hydrocolloid Wound Dressing Pads Sales, Revenue, Price and Gross Margin (2019-2024)
 - 13.9.4 Coloplast Main Business Overview
 - 13.9.5 Coloplast Latest Developments
- 13.10 Medeco by
 - 13.10.1 Medeco by Company Information
- 13.10.2 Medeco by Hydrocolloid Wound Dressing Pads Product Portfolios and Specifications
- 13.10.3 Medeco by Hydrocolloid Wound Dressing Pads Sales, Revenue, Price and Gross Margin (2019-2024)
 - 13.10.4 Medeco by Main Business Overview
 - 13.10.5 Medeco by Latest Developments
- 13.11 ACTO
 - 13.11.1 ACTO Company Information
- 13.11.2 ACTO Hydrocolloid Wound Dressing Pads Product Portfolios and

Specifications

- 13.11.3 ACTO Hydrocolloid Wound Dressing Pads Sales, Revenue, Price and Gross Margin (2019-2024)
 - 13.11.4 ACTO Main Business Overview
 - 13.11.5 ACTO Latest Developments
- 13.12 Actolind
 - 13.12.1 Actolind Company Information
 - 13.12.2 Actolind Hydrocolloid Wound Dressing Pads Product Portfolios and



Specifications

- 13.12.3 Actolind Hydrocolloid Wound Dressing Pads Sales, Revenue, Price and Gross Margin (2019-2024)
 - 13.12.4 Actolind Main Business Overview
 - 13.12.5 Actolind Latest Developments
- 13.13 Oriental Resources Development Limited
 - 13.13.1 Oriental Resources Development Limited Company Information
- 13.13.2 Oriental Resources Development Limited Hydrocolloid Wound Dressing Pads Product Portfolios and Specifications
- 13.13.3 Oriental Resources Development Limited Hydrocolloid Wound Dressing Pads Sales, Revenue, Price and Gross Margin (2019-2024)
 - 13.13.4 Oriental Resources Development Limited Main Business Overview
 - 13.13.5 Oriental Resources Development Limited Latest Developments
- 13.14 IGIBAN
 - 13.14.1 IGIBAN Company Information
- 13.14.2 IGIBAN Hydrocolloid Wound Dressing Pads Product Portfolios and Specifications
- 13.14.3 IGIBAN Hydrocolloid Wound Dressing Pads Sales, Revenue, Price and Gross Margin (2019-2024)
 - 13.14.4 IGIBAN Main Business Overview
 - 13.14.5 IGIBAN Latest Developments
- 13.15 Longterm Medical
- 13.15.1 Longterm Medical Company Information
- 13.15.2 Longterm Medical Hydrocolloid Wound Dressing Pads Product Portfolios and Specifications
- 13.15.3 Longterm Medical Hydrocolloid Wound Dressing Pads Sales, Revenue, Price and Gross Margin (2019-2024)
 - 13.15.4 Longterm Medical Main Business Overview
 - 13.15.5 Longterm Medical Latest Developments
- 13.16 MOTEX
 - 13.16.1 MOTEX Company Information
- 13.16.2 MOTEX Hydrocolloid Wound Dressing Pads Product Portfolios and Specifications
- 13.16.3 MOTEX Hydrocolloid Wound Dressing Pads Sales, Revenue, Price and Gross Margin (2019-2024)
 - 13.16.4 MOTEX Main Business Overview
 - 13.16.5 MOTEX Latest Developments

14 RESEARCH FINDINGS AND CONCLUSION







List Of Tables

LIST OF TABLES

Table 1. Hydrocolloid Wound Dressing Pads Annual Sales CAGR by Geographic Region (2019, 2023 & 2030) & (\$ millions)

Table 2. Hydrocolloid Wound Dressing Pads Annual Sales CAGR by Country/Region (2019, 2023 & 2030) & (\$ millions)

Table 3. Major Players of 4x4 inches

Table 4. Major Players of 6x6 inches

Table 5. Major Players of 8x8 inches

Table 6. Major Players of Other

Table 7. Global Hydrocolloid Wound Dressing Pads Sales by Type (2019-2024) & (K Pcs)

Table 8. Global Hydrocolloid Wound Dressing Pads Sales Market Share by Type (2019-2024)

Table 9. Global Hydrocolloid Wound Dressing Pads Revenue by Type (2019-2024) & (\$million)

Table 10. Global Hydrocolloid Wound Dressing Pads Revenue Market Share by Type (2019-2024)

Table 11. Global Hydrocolloid Wound Dressing Pads Sale Price by Type (2019-2024) & (US\$/Pc)

Table 12. Global Hydrocolloid Wound Dressing Pads Sale by Application (2019-2024) & (K Pcs)

Table 13. Global Hydrocolloid Wound Dressing Pads Sale Market Share by Application (2019-2024)

Table 14. Global Hydrocolloid Wound Dressing Pads Revenue by Application (2019-2024) & (\$ million)

Table 15. Global Hydrocolloid Wound Dressing Pads Revenue Market Share by Application (2019-2024)

Table 16. Global Hydrocolloid Wound Dressing Pads Sale Price by Application (2019-2024) & (US\$/Pc)

Table 17. Global Hydrocolloid Wound Dressing Pads Sales by Company (2019-2024) & (K Pcs)

Table 18. Global Hydrocolloid Wound Dressing Pads Sales Market Share by Company (2019-2024)

Table 19. Global Hydrocolloid Wound Dressing Pads Revenue by Company (2019-2024) & (\$ millions)

Table 20. Global Hydrocolloid Wound Dressing Pads Revenue Market Share by



Company (2019-2024)

Table 21. Global Hydrocolloid Wound Dressing Pads Sale Price by Company (2019-2024) & (US\$/Pc)

Table 22. Key Manufacturers Hydrocolloid Wound Dressing Pads Producing Area Distribution and Sales Area

Table 23. Players Hydrocolloid Wound Dressing Pads Products Offered

Table 24. Hydrocolloid Wound Dressing Pads Concentration Ratio (CR3, CR5 and CR10) & (2019-2024)

Table 25. New Products and Potential Entrants

Table 26. Market M&A Activity & Strategy

Table 27. Global Hydrocolloid Wound Dressing Pads Sales by Geographic Region (2019-2024) & (K Pcs)

Table 28. Global Hydrocolloid Wound Dressing Pads Sales Market Share Geographic Region (2019-2024)

Table 29. Global Hydrocolloid Wound Dressing Pads Revenue by Geographic Region (2019-2024) & (\$ millions)

Table 30. Global Hydrocolloid Wound Dressing Pads Revenue Market Share by Geographic Region (2019-2024)

Table 31. Global Hydrocolloid Wound Dressing Pads Sales by Country/Region (2019-2024) & (K Pcs)

Table 32. Global Hydrocolloid Wound Dressing Pads Sales Market Share by Country/Region (2019-2024)

Table 33. Global Hydrocolloid Wound Dressing Pads Revenue by Country/Region (2019-2024) & (\$ millions)

Table 34. Global Hydrocolloid Wound Dressing Pads Revenue Market Share by Country/Region (2019-2024)

Table 35. Americas Hydrocolloid Wound Dressing Pads Sales by Country (2019-2024) & (K Pcs)

Table 36. Americas Hydrocolloid Wound Dressing Pads Sales Market Share by Country (2019-2024)

Table 37. Americas Hydrocolloid Wound Dressing Pads Revenue by Country (2019-2024) & (\$ millions)

Table 38. Americas Hydrocolloid Wound Dressing Pads Sales by Type (2019-2024) & (K Pcs)

Table 39. Americas Hydrocolloid Wound Dressing Pads Sales by Application (2019-2024) & (K Pcs)

Table 40. APAC Hydrocolloid Wound Dressing Pads Sales by Region (2019-2024) & (K Pcs)

Table 41. APAC Hydrocolloid Wound Dressing Pads Sales Market Share by Region



(2019-2024)

Table 42. APAC Hydrocolloid Wound Dressing Pads Revenue by Region (2019-2024) & (\$ millions)

Table 43. APAC Hydrocolloid Wound Dressing Pads Sales by Type (2019-2024) & (K Pcs)

Table 44. APAC Hydrocolloid Wound Dressing Pads Sales by Application (2019-2024) & (K Pcs)

Table 45. Europe Hydrocolloid Wound Dressing Pads Sales by Country (2019-2024) & (K Pcs)

Table 46. Europe Hydrocolloid Wound Dressing Pads Revenue by Country (2019-2024) & (\$ millions)

Table 47. Europe Hydrocolloid Wound Dressing Pads Sales by Type (2019-2024) & (K Pcs)

Table 48. Europe Hydrocolloid Wound Dressing Pads Sales by Application (2019-2024) & (K Pcs)

Table 49. Middle East & Africa Hydrocolloid Wound Dressing Pads Sales by Country (2019-2024) & (K Pcs)

Table 50. Middle East & Africa Hydrocolloid Wound Dressing Pads Revenue Market Share by Country (2019-2024)

Table 51. Middle East & Africa Hydrocolloid Wound Dressing Pads Sales by Type (2019-2024) & (K Pcs)

Table 52. Middle East & Africa Hydrocolloid Wound Dressing Pads Sales by Application (2019-2024) & (K Pcs)

Table 53. Key Market Drivers & Growth Opportunities of Hydrocolloid Wound Dressing Pads

Table 54. Key Market Challenges & Risks of Hydrocolloid Wound Dressing Pads

Table 55. Key Industry Trends of Hydrocolloid Wound Dressing Pads

Table 56. Hydrocolloid Wound Dressing Pads Raw Material

Table 57. Key Suppliers of Raw Materials

Table 58. Hydrocolloid Wound Dressing Pads Distributors List

Table 59. Hydrocolloid Wound Dressing Pads Customer List

Table 60. Global Hydrocolloid Wound Dressing Pads Sales Forecast by Region (2025-2030) & (K Pcs)

Table 61. Global Hydrocolloid Wound Dressing Pads Revenue Forecast by Region (2025-2030) & (\$ millions)

Table 62. Americas Hydrocolloid Wound Dressing Pads Sales Forecast by Country (2025-2030) & (K Pcs)

Table 63. Americas Hydrocolloid Wound Dressing Pads Annual Revenue Forecast by Country (2025-2030) & (\$ millions)



Table 64. APAC Hydrocolloid Wound Dressing Pads Sales Forecast by Region (2025-2030) & (K Pcs)

Table 65. APAC Hydrocolloid Wound Dressing Pads Annual Revenue Forecast by Region (2025-2030) & (\$ millions)

Table 66. Europe Hydrocolloid Wound Dressing Pads Sales Forecast by Country (2025-2030) & (K Pcs)

Table 67. Europe Hydrocolloid Wound Dressing Pads Revenue Forecast by Country (2025-2030) & (\$ millions)

Table 68. Middle East & Africa Hydrocolloid Wound Dressing Pads Sales Forecast by Country (2025-2030) & (K Pcs)

Table 69. Middle East & Africa Hydrocolloid Wound Dressing Pads Revenue Forecast by Country (2025-2030) & (\$ millions)

Table 70. Global Hydrocolloid Wound Dressing Pads Sales Forecast by Type (2025-2030) & (K Pcs)

Table 71. Global Hydrocolloid Wound Dressing Pads Revenue Forecast by Type (2025-2030) & (\$ millions)

Table 72. Global Hydrocolloid Wound Dressing Pads Sales Forecast by Application (2025-2030) & (K Pcs)

Table 73. Global Hydrocolloid Wound Dressing Pads Revenue Forecast by Application (2025-2030) & (\$ millions)

Table 74. Solventum Basic Information, Hydrocolloid Wound Dressing Pads Manufacturing Base, Sales Area and Its Competitors

Table 75. Solventum Hydrocolloid Wound Dressing Pads Product Portfolios and Specifications

Table 76. Solventum Hydrocolloid Wound Dressing Pads Sales (K Pcs), Revenue (\$ Million), Price (US\$/Pc) and Gross Margin (2019-2024)

Table 77. Solventum Main Business

Table 78. Solventum Latest Developments

Table 79. Convatec Basic Information, Hydrocolloid Wound Dressing Pads Manufacturing Base, Sales Area and Its Competitors

Table 80. Convatec Hydrocolloid Wound Dressing Pads Product Portfolios and Specifications

Table 81. Convatec Hydrocolloid Wound Dressing Pads Sales (K Pcs), Revenue (\$ Million), Price (US\$/Pc) and Gross Margin (2019-2024)

Table 82. Convatec Main Business

Table 83. Convatec Latest Developments

Table 84. DermaRite Industries Basic Information, Hydrocolloid Wound Dressing Pads Manufacturing Base, Sales Area and Its Competitors

Table 85. DermaRite Industries Hydrocolloid Wound Dressing Pads Product Portfolios



and Specifications

Table 86. DermaRite Industries Hydrocolloid Wound Dressing Pads Sales (K Pcs),

Revenue (\$ Million), Price (US\$/Pc) and Gross Margin (2019-2024)

Table 87. DermaRite Industries Main Business

Table 88. DermaRite Industries Latest Developments

Table 89. Essity Basic Information, Hydrocolloid Wound Dressing Pads Manufacturing

Base, Sales Area and Its Competitors

Table 90. Essity Hydrocolloid Wound Dressing Pads Product Portfolios and

Specifications

Table 91. Essity Hydrocolloid Wound Dressing Pads Sales (K Pcs), Revenue (\$ Million),

Price (US\$/Pc) and Gross Margin (2019-2024)

Table 92. Essity Main Business

Table 93. Essity Latest Developments

Table 94. Hartmann Basic Information, Hydrocolloid Wound Dressing Pads

Manufacturing Base, Sales Area and Its Competitors

Table 95. Hartmann Hydrocolloid Wound Dressing Pads Product Portfolios and

Specifications

Table 96. Hartmann Hydrocolloid Wound Dressing Pads Sales (K Pcs), Revenue (\$

Million), Price (US\$/Pc) and Gross Margin (2019-2024)

Table 97. Hartmann Main Business

Table 98. Hartmann Latest Developments

Table 99. Covalon Basic Information, Hydrocolloid Wound Dressing Pads

Manufacturing Base, Sales Area and Its Competitors

Table 100. Covalon Hydrocolloid Wound Dressing Pads Product Portfolios and

Specifications

Table 101. Covalon Hydrocolloid Wound Dressing Pads Sales (K Pcs), Revenue (\$

Million), Price (US\$/Pc) and Gross Margin (2019-2024)

Table 102. Covalon Main Business

Table 103. Covalon Latest Developments

Table 104. Hollister Basic Information, Hydrocolloid Wound Dressing Pads

Manufacturing Base, Sales Area and Its Competitors

Table 105. Hollister Hydrocolloid Wound Dressing Pads Product Portfolios and

Specifications

Table 106. Hollister Hydrocolloid Wound Dressing Pads Sales (K Pcs), Revenue (\$

Million), Price (US\$/Pc) and Gross Margin (2019-2024)

Table 107. Hollister Main Business

Table 108. Hollister Latest Developments

Table 109. Cardinal Health Basic Information, Hydrocolloid Wound Dressing Pads

Manufacturing Base, Sales Area and Its Competitors



Table 110. Cardinal Health Hydrocolloid Wound Dressing Pads Product Portfolios and Specifications

Table 111. Cardinal Health Hydrocolloid Wound Dressing Pads Sales (K Pcs), Revenue (\$ Million), Price (US\$/Pc) and Gross Margin (2019-2024)

Table 112. Cardinal Health Main Business

Table 113. Cardinal Health Latest Developments

Table 114. Coloplast Basic Information, Hydrocolloid Wound Dressing Pads

Manufacturing Base, Sales Area and Its Competitors

Table 115. Coloplast Hydrocolloid Wound Dressing Pads Product Portfolios and Specifications

Table 116. Coloplast Hydrocolloid Wound Dressing Pads Sales (K Pcs), Revenue (\$ Million), Price (US\$/Pc) and Gross Margin (2019-2024)

Table 117. Coloplast Main Business

Table 118. Coloplast Latest Developments

Table 119. Medeco by Basic Information, Hydrocolloid Wound Dressing Pads

Manufacturing Base, Sales Area and Its Competitors

Table 120. Medeco by Hydrocolloid Wound Dressing Pads Product Portfolios and Specifications

Table 121. Medeco by Hydrocolloid Wound Dressing Pads Sales (K Pcs), Revenue (\$ Million), Price (US\$/Pc) and Gross Margin (2019-2024)

Table 122. Medeco by Main Business

Table 123. Medeco by Latest Developments

Table 124. ACTO Basic Information, Hydrocolloid Wound Dressing Pads Manufacturing Base, Sales Area and Its Competitors

Table 125. ACTO Hydrocolloid Wound Dressing Pads Product Portfolios and Specifications

Table 126. ACTO Hydrocolloid Wound Dressing Pads Sales (K Pcs), Revenue (\$ Million), Price (US\$/Pc) and Gross Margin (2019-2024)

Table 127. ACTO Main Business

Table 128. ACTO Latest Developments

Table 129. Actolind Basic Information, Hydrocolloid Wound Dressing Pads

Manufacturing Base, Sales Area and Its Competitors

Table 130. Actolind Hydrocolloid Wound Dressing Pads Product Portfolios and Specifications

Table 131. Actolind Hydrocolloid Wound Dressing Pads Sales (K Pcs), Revenue (\$

Million), Price (US\$/Pc) and Gross Margin (2019-2024)

Table 132. Actolind Main Business

Table 133. Actolind Latest Developments

Table 134. Oriental Resources Development Limited Basic Information, Hydrocolloid



Wound Dressing Pads Manufacturing Base, Sales Area and Its Competitors

Table 135. Oriental Resources Development Limited Hydrocolloid Wound Dressing Pads Product Portfolios and Specifications

Table 136. Oriental Resources Development Limited Hydrocolloid Wound Dressing

Pads Sales (K Pcs), Revenue (\$ Million), Price (US\$/Pc) and Gross Margin (2019-2024)

Table 137. Oriental Resources Development Limited Main Business

Table 138. Oriental Resources Development Limited Latest Developments

Table 139. IGIBAN Basic Information, Hydrocolloid Wound Dressing Pads

Manufacturing Base, Sales Area and Its Competitors

Table 140. IGIBAN Hydrocolloid Wound Dressing Pads Product Portfolios and Specifications

Table 141. IGIBAN Hydrocolloid Wound Dressing Pads Sales (K Pcs), Revenue (\$

Million), Price (US\$/Pc) and Gross Margin (2019-2024)

Table 142. IGIBAN Main Business

Table 143. IGIBAN Latest Developments

Table 144. Longterm Medical Basic Information, Hydrocolloid Wound Dressing Pads Manufacturing Base, Sales Area and Its Competitors

Table 145. Longterm Medical Hydrocolloid Wound Dressing Pads Product Portfolios and Specifications

Table 146. Longterm Medical Hydrocolloid Wound Dressing Pads Sales (K Pcs),

Revenue (\$ Million), Price (US\$/Pc) and Gross Margin (2019-2024)

Table 147. Longterm Medical Main Business

Table 148. Longterm Medical Latest Developments

Table 149. MOTEX Basic Information, Hydrocolloid Wound Dressing Pads

Manufacturing Base, Sales Area and Its Competitors

Table 150. MOTEX Hydrocolloid Wound Dressing Pads Product Portfolios and Specifications

Table 151. MOTEX Hydrocolloid Wound Dressing Pads Sales (K Pcs), Revenue (\$

Million), Price (US\$/Pc) and Gross Margin (2019-2024)

Table 152. MOTEX Main Business

Table 153. MOTEX Latest Developments



List Of Figures

LIST OF FIGURES

- Figure 1. Picture of Hydrocolloid Wound Dressing Pads
- Figure 2. Hydrocolloid Wound Dressing Pads Report Years Considered
- Figure 3. Research Objectives
- Figure 4. Research Methodology
- Figure 5. Research Process and Data Source
- Figure 6. Global Hydrocolloid Wound Dressing Pads Sales Growth Rate 2019-2030 (K Pcs)
- Figure 7. Global Hydrocolloid Wound Dressing Pads Revenue Growth Rate 2019-2030 (\$ millions)
- Figure 8. Hydrocolloid Wound Dressing Pads Sales by Geographic Region (2019, 2023 & 2030) & (\$ millions)
- Figure 9. Hydrocolloid Wound Dressing Pads Sales Market Share by Country/Region (2023)
- Figure 10. Hydrocolloid Wound Dressing Pads Sales Market Share by Country/Region (2019, 2023 & 2030)
- Figure 11. Product Picture of 4x4 inches
- Figure 12. Product Picture of 6x6 inches
- Figure 13. Product Picture of 8x8 inches
- Figure 14. Product Picture of Other
- Figure 15. Global Hydrocolloid Wound Dressing Pads Sales Market Share by Type in 2023
- Figure 16. Global Hydrocolloid Wound Dressing Pads Revenue Market Share by Type (2019-2024)
- Figure 17. Hydrocolloid Wound Dressing Pads Consumed in Hospital
- Figure 18. Global Hydrocolloid Wound Dressing Pads Market: Hospital (2019-2024) & (K Pcs)
- Figure 19. Hydrocolloid Wound Dressing Pads Consumed in Clinic
- Figure 20. Global Hydrocolloid Wound Dressing Pads Market: Clinic (2019-2024) & (K Pcs)
- Figure 21. Hydrocolloid Wound Dressing Pads Consumed in Pharmacy
- Figure 22. Global Hydrocolloid Wound Dressing Pads Market: Pharmacy (2019-2024) & (K Pcs)
- Figure 23. Hydrocolloid Wound Dressing Pads Consumed in Other
- Figure 24. Global Hydrocolloid Wound Dressing Pads Market: Other (2019-2024) & (K Pcs)



- Figure 25. Global Hydrocolloid Wound Dressing Pads Sale Market Share by Application (2023)
- Figure 26. Global Hydrocolloid Wound Dressing Pads Revenue Market Share by Application in 2023
- Figure 27. Hydrocolloid Wound Dressing Pads Sales by Company in 2023 (K Pcs)
- Figure 28. Global Hydrocolloid Wound Dressing Pads Sales Market Share by Company in 2023
- Figure 29. Hydrocolloid Wound Dressing Pads Revenue by Company in 2023 (\$ millions)
- Figure 30. Global Hydrocolloid Wound Dressing Pads Revenue Market Share by Company in 2023
- Figure 31. Global Hydrocolloid Wound Dressing Pads Sales Market Share by Geographic Region (2019-2024)
- Figure 32. Global Hydrocolloid Wound Dressing Pads Revenue Market Share by Geographic Region in 2023
- Figure 33. Americas Hydrocolloid Wound Dressing Pads Sales 2019-2024 (K Pcs)
- Figure 34. Americas Hydrocolloid Wound Dressing Pads Revenue 2019-2024 (\$ millions)
- Figure 35. APAC Hydrocolloid Wound Dressing Pads Sales 2019-2024 (K Pcs)
- Figure 36. APAC Hydrocolloid Wound Dressing Pads Revenue 2019-2024 (\$ millions)
- Figure 37. Europe Hydrocolloid Wound Dressing Pads Sales 2019-2024 (K Pcs)
- Figure 38. Europe Hydrocolloid Wound Dressing Pads Revenue 2019-2024 (\$ millions)
- Figure 39. Middle East & Africa Hydrocolloid Wound Dressing Pads Sales 2019-2024 (K Pcs)
- Figure 40. Middle East & Africa Hydrocolloid Wound Dressing Pads Revenue 2019-2024 (\$ millions)
- Figure 41. Americas Hydrocolloid Wound Dressing Pads Sales Market Share by Country in 2023
- Figure 42. Americas Hydrocolloid Wound Dressing Pads Revenue Market Share by Country (2019-2024)
- Figure 43. Americas Hydrocolloid Wound Dressing Pads Sales Market Share by Type (2019-2024)
- Figure 44. Americas Hydrocolloid Wound Dressing Pads Sales Market Share by Application (2019-2024)
- Figure 45. United States Hydrocolloid Wound Dressing Pads Revenue Growth 2019-2024 (\$ millions)
- Figure 46. Canada Hydrocolloid Wound Dressing Pads Revenue Growth 2019-2024 (\$ millions)
- Figure 47. Mexico Hydrocolloid Wound Dressing Pads Revenue Growth 2019-2024 (\$



millions)

Figure 48. Brazil Hydrocolloid Wound Dressing Pads Revenue Growth 2019-2024 (\$ millions)

Figure 49. APAC Hydrocolloid Wound Dressing Pads Sales Market Share by Region in 2023

Figure 50. APAC Hydrocolloid Wound Dressing Pads Revenue Market Share by Region (2019-2024)

Figure 51. APAC Hydrocolloid Wound Dressing Pads Sales Market Share by Type (2019-2024)

Figure 52. APAC Hydrocolloid Wound Dressing Pads Sales Market Share by Application (2019-2024)

Figure 53. China Hydrocolloid Wound Dressing Pads Revenue Growth 2019-2024 (\$ millions)

Figure 54. Japan Hydrocolloid Wound Dressing Pads Revenue Growth 2019-2024 (\$ millions)

Figure 55. South Korea Hydrocolloid Wound Dressing Pads Revenue Growth 2019-2024 (\$ millions)

Figure 56. Southeast Asia Hydrocolloid Wound Dressing Pads Revenue Growth 2019-2024 (\$ millions)

Figure 57. India Hydrocolloid Wound Dressing Pads Revenue Growth 2019-2024 (\$ millions)

Figure 58. Australia Hydrocolloid Wound Dressing Pads Revenue Growth 2019-2024 (\$ millions)

Figure 59. China Taiwan Hydrocolloid Wound Dressing Pads Revenue Growth 2019-2024 (\$ millions)

Figure 60. Europe Hydrocolloid Wound Dressing Pads Sales Market Share by Country in 2023

Figure 61. Europe Hydrocolloid Wound Dressing Pads Revenue Market Share by Country (2019-2024)

Figure 62. Europe Hydrocolloid Wound Dressing Pads Sales Market Share by Type (2019-2024)

Figure 63. Europe Hydrocolloid Wound Dressing Pads Sales Market Share by Application (2019-2024)

Figure 64. Germany Hydrocolloid Wound Dressing Pads Revenue Growth 2019-2024 (\$ millions)

Figure 65. France Hydrocolloid Wound Dressing Pads Revenue Growth 2019-2024 (\$ millions)

Figure 66. UK Hydrocolloid Wound Dressing Pads Revenue Growth 2019-2024 (\$ millions)



- Figure 67. Italy Hydrocolloid Wound Dressing Pads Revenue Growth 2019-2024 (\$ millions)
- Figure 68. Russia Hydrocolloid Wound Dressing Pads Revenue Growth 2019-2024 (\$ millions)
- Figure 69. Middle East & Africa Hydrocolloid Wound Dressing Pads Sales Market Share by Country (2019-2024)
- Figure 70. Middle East & Africa Hydrocolloid Wound Dressing Pads Sales Market Share by Type (2019-2024)
- Figure 71. Middle East & Africa Hydrocolloid Wound Dressing Pads Sales Market Share by Application (2019-2024)
- Figure 72. Egypt Hydrocolloid Wound Dressing Pads Revenue Growth 2019-2024 (\$ millions)
- Figure 73. South Africa Hydrocolloid Wound Dressing Pads Revenue Growth 2019-2024 (\$ millions)
- Figure 74. Israel Hydrocolloid Wound Dressing Pads Revenue Growth 2019-2024 (\$ millions)
- Figure 75. Turkey Hydrocolloid Wound Dressing Pads Revenue Growth 2019-2024 (\$ millions)
- Figure 76. GCC Countries Hydrocolloid Wound Dressing Pads Revenue Growth 2019-2024 (\$ millions)
- Figure 77. Manufacturing Cost Structure Analysis of Hydrocolloid Wound Dressing Pads in 2023
- Figure 78. Manufacturing Process Analysis of Hydrocolloid Wound Dressing Pads
- Figure 79. Industry Chain Structure of Hydrocolloid Wound Dressing Pads
- Figure 80. Channels of Distribution
- Figure 81. Global Hydrocolloid Wound Dressing Pads Sales Market Forecast by Region (2025-2030)
- Figure 82. Global Hydrocolloid Wound Dressing Pads Revenue Market Share Forecast by Region (2025-2030)
- Figure 83. Global Hydrocolloid Wound Dressing Pads Sales Market Share Forecast by Type (2025-2030)
- Figure 84. Global Hydrocolloid Wound Dressing Pads Revenue Market Share Forecast by Type (2025-2030)
- Figure 85. Global Hydrocolloid Wound Dressing Pads Sales Market Share Forecast by Application (2025-2030)
- Figure 86. Global Hydrocolloid Wound Dressing Pads Revenue Market Share Forecast by Application (2025-2030)



I would like to order

Product name: Global Hydrocolloid Wound Dressing Pads Market Growth 2024-2030

Product link: https://marketpublishers.com/r/G78BB57C538DEN.html

Price: US\$ 3,660.00 (Single User License / Electronic Delivery)

If you want to order Corporate License or Hard Copy, please, contact our Customer

Service:

info@marketpublishers.com

Payment

First name: Last name:

To pay by Credit Card (Visa, MasterCard, American Express, PayPal), please, click button on product page https://marketpublishers.com/r/G78BB57C538DEN.html

Please, note that by ordering from marketpublishers.com you are agreeing to our Terms

To pay by Wire Transfer, please, fill in your contact details in the form below:

Email:	
Company:	
Address:	
City:	
Zip code:	
Country:	
Tel:	
Fax:	
Your message:	
	**All fields are required
	Custumer signature

& Conditions at https://marketpublishers.com/docs/terms.html

and fax the completed form to +44 20 7900 3970

To place an order via fax simply print this form, fill in the information below