

Global Hydraulic Demolition Machine and Breaker Market Growth 2023-2029

https://marketpublishers.com/r/G678433AB5DEN.html

Date: March 2023

Pages: 114

Price: US\$ 3,660.00 (Single User License)

ID: G678433AB5DEN

Abstracts

The report requires updating with new data and is sent in 48 hours after order is placed.

Hydraulic Demolition Machine and Breaker are the machines designed to knock down or break rigid structure. The hydraulic demolition machine and breaker have hydraulic system attached to the machine which provides perfect hydraulic flow through engine speed. Thus the system ensures hydraulic power need during the demolition and breaking process. A breaker is a powerful beating hammer fitted to an excavator for demolishing rocks or concrete structures. The breaker is powered with the help of auxiliary hydraulic system from the excavator and is operated by the foot-operated valve

LPI (LP Information)' newest research report, the "Hydraulic Demolition Machine and Breaker Industry Forecast" looks at past sales and reviews total world Hydraulic Demolition Machine and Breaker sales in 2022, providing a comprehensive analysis by region and market sector of projected Hydraulic Demolition Machine and Breaker sales for 2023 through 2029. With Hydraulic Demolition Machine and Breaker sales broken down by region, market sector and sub-sector, this report provides a detailed analysis in US\$ millions of the world Hydraulic Demolition Machine and Breaker industry.

This Insight Report provides a comprehensive analysis of the global Hydraulic Demolition Machine and Breaker landscape and highlights key trends related to product segmentation, company formation, revenue, and market share, latest development, and M&A activity. This report also analyzes the strategies of leading global companies with a focus on Hydraulic Demolition Machine and Breaker portfolios and capabilities, market entry strategies, market positions, and geographic footprints, to better understand these firms' unique position in an accelerating global Hydraulic Demolition Machine and Breaker market.



This Insight Report evaluates the key market trends, drivers, and affecting factors shaping the global outlook for Hydraulic Demolition Machine and Breaker and breaks down the forecast by type, by application, geography, and market size to highlight emerging pockets of opportunity. With a transparent methodology based on hundreds of bottom-up qualitative and quantitative market inputs, this study forecast offers a highly nuanced view of the current state and future trajectory in the global Hydraulic Demolition Machine and Breaker.

The global Hydraulic Demolition Machine and Breaker market size is projected to grow from US\$ million in 2022 to US\$ million in 2029; it is expected to grow at a CAGR of % from 2023 to 2029.

United States market for Hydraulic Demolition Machine and Breaker is estimated to increase from US\$ million in 2022 to US\$ million by 2029, at a CAGR of % from 2023 through 2029.

China market for Hydraulic Demolition Machine and Breaker is estimated to increase from US\$ million in 2022 to US\$ million by 2029, at a CAGR of % from 2023 through 2029.

Europe market for Hydraulic Demolition Machine and Breaker is estimated to increase from US\$ million in 2022 to US\$ million by 2029, at a CAGR of % from 2023 through 2029.

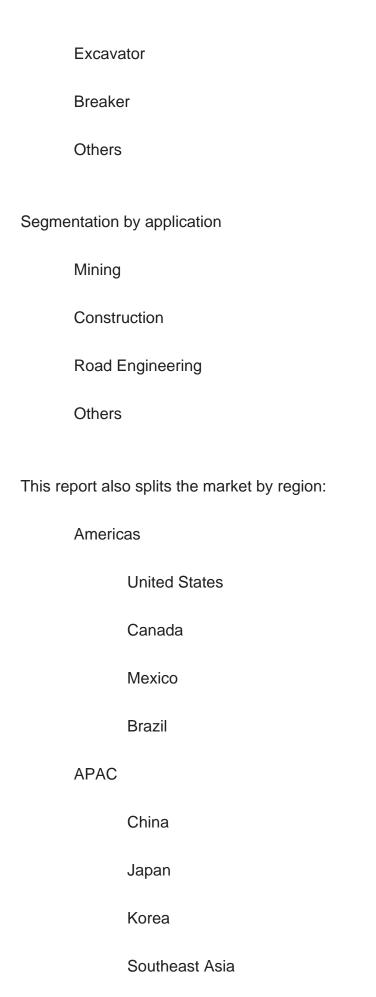
Global key Hydraulic Demolition Machine and Breaker players cover Atlas Copco Ltd., Volvo Construction Equipment North America, INDECO N.A., Caterpillar Inc., Komatsu Limited, Hitachi Construction Machinery, J C Bamford Excavator Ltd., Kobelco Construction Machinery and Sandvik Construction, etc. In terms of revenue, the global two largest companies occupied for a share nearly % in 2022.

This report presents a comprehensive overview, market shares, and growth opportunities of Hydraulic Demolition Machine and Breaker market by product type, application, key manufacturers and key regions and countries.


Market Segmentation:

Segmentation by type









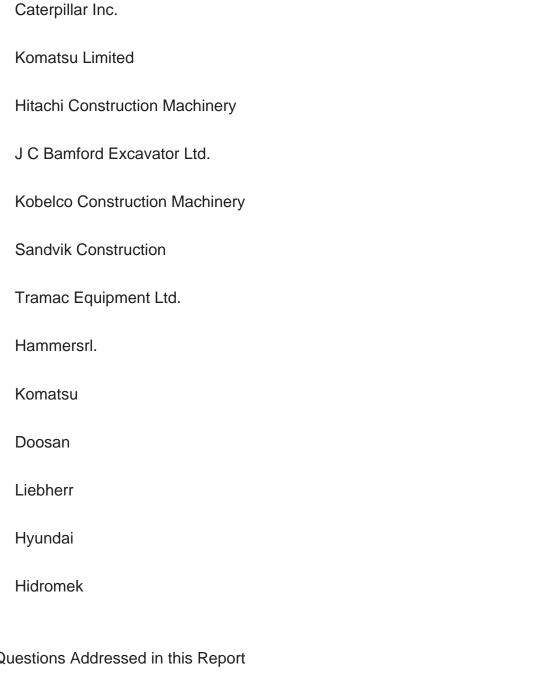
The below companies that are profiled have been selected based on inputs gathered from primary experts and analyzing the company's coverage, product portfolio, its market penetration.

Atlas Copco Ltd.

Volvo Construction Equipment North America

INDECO N.A.





Key Questions Addressed in this Report

What is the 10-year outlook for the global Hydraulic Demolition Machine and Breaker market?

What factors are driving Hydraulic Demolition Machine and Breaker market growth, globally and by region?

Which technologies are poised for the fastest growth by market and region?

How do Hydraulic Demolition Machine and Breaker market opportunities vary by end



market size?

How does Hydraulic Demolition Machine and Breaker break out type, application?

What are the influences of COVID-19 and Russia-Ukraine war?



Contents

1 SCOPE OF THE REPORT

- 1.1 Market Introduction
- 1.2 Years Considered
- 1.3 Research Objectives
- 1.4 Market Research Methodology
- 1.5 Research Process and Data Source
- 1.6 Economic Indicators
- 1.7 Currency Considered
- 1.8 Market Estimation Caveats

2 EXECUTIVE SUMMARY

- 2.1 World Market Overview
 - 2.1.1 Global Hydraulic Demolition Machine and Breaker Annual Sales 2018-2029
- 2.1.2 World Current & Future Analysis for Hydraulic Demolition Machine and Breaker by Geographic Region, 2018, 2022 & 2029
- 2.1.3 World Current & Future Analysis for Hydraulic Demolition Machine and Breaker by Country/Region, 2018, 2022 & 2029
- 2.2 Hydraulic Demolition Machine and Breaker Segment by Type
 - 2.2.1 Excavator
 - 2.2.2 Breaker
 - 2.2.3 Others
- 2.3 Hydraulic Demolition Machine and Breaker Sales by Type
- 2.3.1 Global Hydraulic Demolition Machine and Breaker Sales Market Share by Type (2018-2023)
- 2.3.2 Global Hydraulic Demolition Machine and Breaker Revenue and Market Share by Type (2018-2023)
- 2.3.3 Global Hydraulic Demolition Machine and Breaker Sale Price by Type (2018-2023)
- 2.4 Hydraulic Demolition Machine and Breaker Segment by Application
 - **2.4.1 Mining**
 - 2.4.2 Construction
 - 2.4.3 Road Engineering
 - 2.4.4 Others
- 2.5 Hydraulic Demolition Machine and Breaker Sales by Application
- 2.5.1 Global Hydraulic Demolition Machine and Breaker Sale Market Share by



Application (2018-2023)

- 2.5.2 Global Hydraulic Demolition Machine and Breaker Revenue and Market Share by Application (2018-2023)
- 2.5.3 Global Hydraulic Demolition Machine and Breaker Sale Price by Application (2018-2023)

3 GLOBAL HYDRAULIC DEMOLITION MACHINE AND BREAKER BY COMPANY

- 3.1 Global Hydraulic Demolition Machine and Breaker Breakdown Data by Company
- 3.1.1 Global Hydraulic Demolition Machine and Breaker Annual Sales by Company (2018-2023)
- 3.1.2 Global Hydraulic Demolition Machine and Breaker Sales Market Share by Company (2018-2023)
- 3.2 Global Hydraulic Demolition Machine and Breaker Annual Revenue by Company (2018-2023)
- 3.2.1 Global Hydraulic Demolition Machine and Breaker Revenue by Company (2018-2023)
- 3.2.2 Global Hydraulic Demolition Machine and Breaker Revenue Market Share by Company (2018-2023)
- 3.3 Global Hydraulic Demolition Machine and Breaker Sale Price by Company
- 3.4 Key Manufacturers Hydraulic Demolition Machine and Breaker Producing Area Distribution, Sales Area, Product Type
- 3.4.1 Key Manufacturers Hydraulic Demolition Machine and Breaker Product Location Distribution
- 3.4.2 Players Hydraulic Demolition Machine and Breaker Products Offered
- 3.5 Market Concentration Rate Analysis
 - 3.5.1 Competition Landscape Analysis
 - 3.5.2 Concentration Ratio (CR3, CR5 and CR10) & (2018-2023)
- 3.6 New Products and Potential Entrants
- 3.7 Mergers & Acquisitions, Expansion

4 WORLD HISTORIC REVIEW FOR HYDRAULIC DEMOLITION MACHINE AND BREAKER BY GEOGRAPHIC REGION

- 4.1 World Historic Hydraulic Demolition Machine and Breaker Market Size by Geographic Region (2018-2023)
- 4.1.1 Global Hydraulic Demolition Machine and Breaker Annual Sales by Geographic Region (2018-2023)
 - 4.1.2 Global Hydraulic Demolition Machine and Breaker Annual Revenue by



Geographic Region (2018-2023)

- 4.2 World Historic Hydraulic Demolition Machine and Breaker Market Size by Country/Region (2018-2023)
- 4.2.1 Global Hydraulic Demolition Machine and Breaker Annual Sales by Country/Region (2018-2023)
- 4.2.2 Global Hydraulic Demolition Machine and Breaker Annual Revenue by Country/Region (2018-2023)
- 4.3 Americas Hydraulic Demolition Machine and Breaker Sales Growth
- 4.4 APAC Hydraulic Demolition Machine and Breaker Sales Growth
- 4.5 Europe Hydraulic Demolition Machine and Breaker Sales Growth
- 4.6 Middle East & Africa Hydraulic Demolition Machine and Breaker Sales Growth

5 AMERICAS

- 5.1 Americas Hydraulic Demolition Machine and Breaker Sales by Country
- 5.1.1 Americas Hydraulic Demolition Machine and Breaker Sales by Country (2018-2023)
- 5.1.2 Americas Hydraulic Demolition Machine and Breaker Revenue by Country (2018-2023)
- 5.2 Americas Hydraulic Demolition Machine and Breaker Sales by Type
- 5.3 Americas Hydraulic Demolition Machine and Breaker Sales by Application
- 5.4 United States
- 5.5 Canada
- 5.6 Mexico
- 5.7 Brazil

6 APAC

- 6.1 APAC Hydraulic Demolition Machine and Breaker Sales by Region
 - 6.1.1 APAC Hydraulic Demolition Machine and Breaker Sales by Region (2018-2023)
- 6.1.2 APAC Hydraulic Demolition Machine and Breaker Revenue by Region (2018-2023)
- 6.2 APAC Hydraulic Demolition Machine and Breaker Sales by Type
- 6.3 APAC Hydraulic Demolition Machine and Breaker Sales by Application
- 6.4 China
- 6.5 Japan
- 6.6 South Korea
- 6.7 Southeast Asia
- 6.8 India



- 6.9 Australia
- 6.10 China Taiwan

7 EUROPE

- 7.1 Europe Hydraulic Demolition Machine and Breaker by Country
- 7.1.1 Europe Hydraulic Demolition Machine and Breaker Sales by Country (2018-2023)
- 7.1.2 Europe Hydraulic Demolition Machine and Breaker Revenue by Country (2018-2023)
- 7.2 Europe Hydraulic Demolition Machine and Breaker Sales by Type
- 7.3 Europe Hydraulic Demolition Machine and Breaker Sales by Application
- 7.4 Germany
- 7.5 France
- 7.6 UK
- 7.7 Italy
- 7.8 Russia

8 MIDDLE EAST & AFRICA

- 8.1 Middle East & Africa Hydraulic Demolition Machine and Breaker by Country
- 8.1.1 Middle East & Africa Hydraulic Demolition Machine and Breaker Sales by Country (2018-2023)
- 8.1.2 Middle East & Africa Hydraulic Demolition Machine and Breaker Revenue by Country (2018-2023)
- 8.2 Middle East & Africa Hydraulic Demolition Machine and Breaker Sales by Type
- 8.3 Middle East & Africa Hydraulic Demolition Machine and Breaker Sales by Application
- 8.4 Egypt
- 8.5 South Africa
- 8.6 Israel
- 8.7 Turkey
- 8.8 GCC Countries

9 MARKET DRIVERS, CHALLENGES AND TRENDS

- 9.1 Market Drivers & Growth Opportunities
- 9.2 Market Challenges & Risks
- 9.3 Industry Trends



10 MANUFACTURING COST STRUCTURE ANALYSIS

- 10.1 Raw Material and Suppliers
- 10.2 Manufacturing Cost Structure Analysis of Hydraulic Demolition Machine and Breaker
- 10.3 Manufacturing Process Analysis of Hydraulic Demolition Machine and Breaker
- 10.4 Industry Chain Structure of Hydraulic Demolition Machine and Breaker

11 MARKETING, DISTRIBUTORS AND CUSTOMER

- 11.1 Sales Channel
 - 11.1.1 Direct Channels
 - 11.1.2 Indirect Channels
- 11.2 Hydraulic Demolition Machine and Breaker Distributors
- 11.3 Hydraulic Demolition Machine and Breaker Customer

12 WORLD FORECAST REVIEW FOR HYDRAULIC DEMOLITION MACHINE AND BREAKER BY GEOGRAPHIC REGION

- 12.1 Global Hydraulic Demolition Machine and Breaker Market Size Forecast by Region 12.1.1 Global Hydraulic Demolition Machine and Breaker Forecast by Region
- (2024-2029)
- 12.1.2 Global Hydraulic Demolition Machine and Breaker Annual Revenue Forecast by Region (2024-2029)
- 12.2 Americas Forecast by Country
- 12.3 APAC Forecast by Region
- 12.4 Europe Forecast by Country
- 12.5 Middle East & Africa Forecast by Country
- 12.6 Global Hydraulic Demolition Machine and Breaker Forecast by Type
- 12.7 Global Hydraulic Demolition Machine and Breaker Forecast by Application

13 KEY PLAYERS ANALYSIS

- 13.1 Atlas Copco Ltd.
 - 13.1.1 Atlas Copco Ltd. Company Information
- 13.1.2 Atlas Copco Ltd. Hydraulic Demolition Machine and Breaker Product Portfolios and Specifications
 - 13.1.3 Atlas Copco Ltd. Hydraulic Demolition Machine and Breaker Sales, Revenue,



- Price and Gross Margin (2018-2023)
 - 13.1.4 Atlas Copco Ltd. Main Business Overview
 - 13.1.5 Atlas Copco Ltd. Latest Developments
- 13.2 Volvo Construction Equipment North America
- 13.2.1 Volvo Construction Equipment North America Company Information
- 13.2.2 Volvo Construction Equipment North America Hydraulic Demolition Machine and Breaker Product Portfolios and Specifications
- 13.2.3 Volvo Construction Equipment North America Hydraulic Demolition Machine and Breaker Sales, Revenue, Price and Gross Margin (2018-2023)
 - 13.2.4 Volvo Construction Equipment North America Main Business Overview
- 13.2.5 Volvo Construction Equipment North America Latest Developments 13.3 INDECO N.A.
 - 13.3.1 INDECO N.A. Company Information
- 13.3.2 INDECO N.A. Hydraulic Demolition Machine and Breaker Product Portfolios and Specifications
- 13.3.3 INDECO N.A. Hydraulic Demolition Machine and Breaker Sales, Revenue, Price and Gross Margin (2018-2023)
 - 13.3.4 INDECO N.A. Main Business Overview
 - 13.3.5 INDECO N.A. Latest Developments
- 13.4 Caterpillar Inc.
 - 13.4.1 Caterpillar Inc. Company Information
- 13.4.2 Caterpillar Inc. Hydraulic Demolition Machine and Breaker Product Portfolios and Specifications
- 13.4.3 Caterpillar Inc. Hydraulic Demolition Machine and Breaker Sales, Revenue, Price and Gross Margin (2018-2023)
 - 13.4.4 Caterpillar Inc. Main Business Overview
 - 13.4.5 Caterpillar Inc. Latest Developments
- 13.5 Komatsu Limited
 - 13.5.1 Komatsu Limited Company Information
- 13.5.2 Komatsu Limited Hydraulic Demolition Machine and Breaker Product Portfolios and Specifications
- 13.5.3 Komatsu Limited Hydraulic Demolition Machine and Breaker Sales, Revenue, Price and Gross Margin (2018-2023)
 - 13.5.4 Komatsu Limited Main Business Overview
 - 13.5.5 Komatsu Limited Latest Developments
- 13.6 Hitachi Construction Machinery
 - 13.6.1 Hitachi Construction Machinery Company Information
- 13.6.2 Hitachi Construction Machinery Hydraulic Demolition Machine and Breaker Product Portfolios and Specifications



- 13.6.3 Hitachi Construction Machinery Hydraulic Demolition Machine and Breaker Sales, Revenue, Price and Gross Margin (2018-2023)
- 13.6.4 Hitachi Construction Machinery Main Business Overview
- 13.6.5 Hitachi Construction Machinery Latest Developments
- 13.7 J C Bamford Excavator Ltd.
 - 13.7.1 J C Bamford Excavator Ltd. Company Information
- 13.7.2 J C Bamford Excavator Ltd. Hydraulic Demolition Machine and Breaker Product Portfolios and Specifications
- 13.7.3 J C Bamford Excavator Ltd. Hydraulic Demolition Machine and Breaker Sales, Revenue, Price and Gross Margin (2018-2023)
 - 13.7.4 J C Bamford Excavator Ltd. Main Business Overview
 - 13.7.5 J C Bamford Excavator Ltd. Latest Developments
- 13.8 Kobelco Construction Machinery
- 13.8.1 Kobelco Construction Machinery Company Information
- 13.8.2 Kobelco Construction Machinery Hydraulic Demolition Machine and Breaker Product Portfolios and Specifications
- 13.8.3 Kobelco Construction Machinery Hydraulic Demolition Machine and Breaker Sales, Revenue, Price and Gross Margin (2018-2023)
 - 13.8.4 Kobelco Construction Machinery Main Business Overview
 - 13.8.5 Kobelco Construction Machinery Latest Developments
- 13.9 Sandvik Construction
- 13.9.1 Sandvik Construction Company Information
- 13.9.2 Sandvik Construction Hydraulic Demolition Machine and Breaker Product Portfolios and Specifications
- 13.9.3 Sandvik Construction Hydraulic Demolition Machine and Breaker Sales, Revenue, Price and Gross Margin (2018-2023)
 - 13.9.4 Sandvik Construction Main Business Overview
 - 13.9.5 Sandvik Construction Latest Developments
- 13.10 Tramac Equipment Ltd.
 - 13.10.1 Tramac Equipment Ltd. Company Information
- 13.10.2 Tramac Equipment Ltd. Hydraulic Demolition Machine and Breaker Product Portfolios and Specifications
- 13.10.3 Tramac Equipment Ltd. Hydraulic Demolition Machine and Breaker Sales, Revenue, Price and Gross Margin (2018-2023)
 - 13.10.4 Tramac Equipment Ltd. Main Business Overview
 - 13.10.5 Tramac Equipment Ltd. Latest Developments
- 13.11 Hammersrl.
 - 13.11.1 Hammersrl. Company Information
- 13.11.2 Hammersrl. Hydraulic Demolition Machine and Breaker Product Portfolios and



Specifications

- 13.11.3 Hammersrl. Hydraulic Demolition Machine and Breaker Sales, Revenue, Price and Gross Margin (2018-2023)
 - 13.11.4 Hammersrl. Main Business Overview
 - 13.11.5 Hammersrl. Latest Developments
- 13.12 Komatsu
 - 13.12.1 Komatsu Company Information
- 13.12.2 Komatsu Hydraulic Demolition Machine and Breaker Product Portfolios and Specifications
- 13.12.3 Komatsu Hydraulic Demolition Machine and Breaker Sales, Revenue, Price and Gross Margin (2018-2023)
 - 13.12.4 Komatsu Main Business Overview
 - 13.12.5 Komatsu Latest Developments
- 13.13 Doosan
 - 13.13.1 Doosan Company Information
- 13.13.2 Doosan Hydraulic Demolition Machine and Breaker Product Portfolios and Specifications
- 13.13.3 Doosan Hydraulic Demolition Machine and Breaker Sales, Revenue, Price and Gross Margin (2018-2023)
 - 13.13.4 Doosan Main Business Overview
 - 13.13.5 Doosan Latest Developments
- 13.14 Liebherr
 - 13.14.1 Liebherr Company Information
- 13.14.2 Liebherr Hydraulic Demolition Machine and Breaker Product Portfolios and Specifications
- 13.14.3 Liebherr Hydraulic Demolition Machine and Breaker Sales, Revenue, Price and Gross Margin (2018-2023)
 - 13.14.4 Liebherr Main Business Overview
 - 13.14.5 Liebherr Latest Developments
- 13.15 Hyundai
 - 13.15.1 Hyundai Company Information
- 13.15.2 Hyundai Hydraulic Demolition Machine and Breaker Product Portfolios and Specifications
- 13.15.3 Hyundai Hydraulic Demolition Machine and Breaker Sales, Revenue, Price and Gross Margin (2018-2023)
 - 13.15.4 Hyundai Main Business Overview
 - 13.15.5 Hyundai Latest Developments
- 13.16 Hidromek
- 13.16.1 Hidromek Company Information



- 13.16.2 Hidromek Hydraulic Demolition Machine and Breaker Product Portfolios and Specifications
- 13.16.3 Hidromek Hydraulic Demolition Machine and Breaker Sales, Revenue, Price and Gross Margin (2018-2023)
 - 13.16.4 Hidromek Main Business Overview
 - 13.16.5 Hidromek Latest Developments

14 RESEARCH FINDINGS AND CONCLUSION



List Of Tables

LIST OF TABLES

Table 1. Hydraulic Demolition Machine and Breaker Annual Sales CAGR by Geographic Region (2018, 2022 & 2029) & (\$ millions)

Table 2. Hydraulic Demolition Machine and Breaker Annual Sales CAGR by Country/Region (2018, 2022 & 2029) & (\$ millions)

Table 3. Major Players of Excavator

Table 4. Major Players of Breaker

Table 5. Major Players of Others

Table 6. Global Hydraulic Demolition Machine and Breaker Sales by Type (2018-2023) & (K Units)

Table 7. Global Hydraulic Demolition Machine and Breaker Sales Market Share by Type (2018-2023)

Table 8. Global Hydraulic Demolition Machine and Breaker Revenue by Type (2018-2023) & (\$ million)

Table 9. Global Hydraulic Demolition Machine and Breaker Revenue Market Share by Type (2018-2023)

Table 10. Global Hydraulic Demolition Machine and Breaker Sale Price by Type (2018-2023) & (USD/Unit)

Table 11. Global Hydraulic Demolition Machine and Breaker Sales by Application (2018-2023) & (K Units)

Table 12. Global Hydraulic Demolition Machine and Breaker Sales Market Share by Application (2018-2023)

Table 13. Global Hydraulic Demolition Machine and Breaker Revenue by Application (2018-2023)

Table 14. Global Hydraulic Demolition Machine and Breaker Revenue Market Share by Application (2018-2023)

Table 15. Global Hydraulic Demolition Machine and Breaker Sale Price by Application (2018-2023) & (USD/Unit)

Table 16. Global Hydraulic Demolition Machine and Breaker Sales by Company (2018-2023) & (K Units)

Table 17. Global Hydraulic Demolition Machine and Breaker Sales Market Share by Company (2018-2023)

Table 18. Global Hydraulic Demolition Machine and Breaker Revenue by Company (2018-2023) (\$ Millions)

Table 19. Global Hydraulic Demolition Machine and Breaker Revenue Market Share by Company (2018-2023)



Table 20. Global Hydraulic Demolition Machine and Breaker Sale Price by Company (2018-2023) & (USD/Unit)

Table 21. Key Manufacturers Hydraulic Demolition Machine and Breaker Producing Area Distribution and Sales Area

Table 22. Players Hydraulic Demolition Machine and Breaker Products Offered

Table 23. Hydraulic Demolition Machine and Breaker Concentration Ratio (CR3, CR5 and CR10) & (2018-2023)

Table 24. New Products and Potential Entrants

Table 25. Mergers & Acquisitions, Expansion

Table 26. Global Hydraulic Demolition Machine and Breaker Sales by Geographic Region (2018-2023) & (K Units)

Table 27. Global Hydraulic Demolition Machine and Breaker Sales Market Share Geographic Region (2018-2023)

Table 28. Global Hydraulic Demolition Machine and Breaker Revenue by Geographic Region (2018-2023) & (\$ millions)

Table 29. Global Hydraulic Demolition Machine and Breaker Revenue Market Share by Geographic Region (2018-2023)

Table 30. Global Hydraulic Demolition Machine and Breaker Sales by Country/Region (2018-2023) & (K Units)

Table 31. Global Hydraulic Demolition Machine and Breaker Sales Market Share by Country/Region (2018-2023)

Table 32. Global Hydraulic Demolition Machine and Breaker Revenue by Country/Region (2018-2023) & (\$ millions)

Table 33. Global Hydraulic Demolition Machine and Breaker Revenue Market Share by Country/Region (2018-2023)

Table 34. Americas Hydraulic Demolition Machine and Breaker Sales by Country (2018-2023) & (K Units)

Table 35. Americas Hydraulic Demolition Machine and Breaker Sales Market Share by Country (2018-2023)

Table 36. Americas Hydraulic Demolition Machine and Breaker Revenue by Country (2018-2023) & (\$ Millions)

Table 37. Americas Hydraulic Demolition Machine and Breaker Revenue Market Share by Country (2018-2023)

Table 38. Americas Hydraulic Demolition Machine and Breaker Sales by Type (2018-2023) & (K Units)

Table 39. Americas Hydraulic Demolition Machine and Breaker Sales by Application (2018-2023) & (K Units)

Table 40. APAC Hydraulic Demolition Machine and Breaker Sales by Region (2018-2023) & (K Units)



Table 41. APAC Hydraulic Demolition Machine and Breaker Sales Market Share by Region (2018-2023)

Table 42. APAC Hydraulic Demolition Machine and Breaker Revenue by Region (2018-2023) & (\$ Millions)

Table 43. APAC Hydraulic Demolition Machine and Breaker Revenue Market Share by Region (2018-2023)

Table 44. APAC Hydraulic Demolition Machine and Breaker Sales by Type (2018-2023) & (K Units)

Table 45. APAC Hydraulic Demolition Machine and Breaker Sales by Application (2018-2023) & (K Units)

Table 46. Europe Hydraulic Demolition Machine and Breaker Sales by Country (2018-2023) & (K Units)

Table 47. Europe Hydraulic Demolition Machine and Breaker Sales Market Share by Country (2018-2023)

Table 48. Europe Hydraulic Demolition Machine and Breaker Revenue by Country (2018-2023) & (\$ Millions)

Table 49. Europe Hydraulic Demolition Machine and Breaker Revenue Market Share by Country (2018-2023)

Table 50. Europe Hydraulic Demolition Machine and Breaker Sales by Type (2018-2023) & (K Units)

Table 51. Europe Hydraulic Demolition Machine and Breaker Sales by Application (2018-2023) & (K Units)

Table 52. Middle East & Africa Hydraulic Demolition Machine and Breaker Sales by Country (2018-2023) & (K Units)

Table 53. Middle East & Africa Hydraulic Demolition Machine and Breaker Sales Market Share by Country (2018-2023)

Table 54. Middle East & Africa Hydraulic Demolition Machine and Breaker Revenue by Country (2018-2023) & (\$ Millions)

Table 55. Middle East & Africa Hydraulic Demolition Machine and Breaker Revenue Market Share by Country (2018-2023)

Table 56. Middle East & Africa Hydraulic Demolition Machine and Breaker Sales by Type (2018-2023) & (K Units)

Table 57. Middle East & Africa Hydraulic Demolition Machine and Breaker Sales by Application (2018-2023) & (K Units)

Table 58. Key Market Drivers & Growth Opportunities of Hydraulic Demolition Machine and Breaker

Table 59. Key Market Challenges & Risks of Hydraulic Demolition Machine and Breaker

Table 60. Key Industry Trends of Hydraulic Demolition Machine and Breaker

Table 61. Hydraulic Demolition Machine and Breaker Raw Material



- Table 62. Key Suppliers of Raw Materials
- Table 63. Hydraulic Demolition Machine and Breaker Distributors List
- Table 64. Hydraulic Demolition Machine and Breaker Customer List
- Table 65. Global Hydraulic Demolition Machine and Breaker Sales Forecast by Region (2024-2029) & (K Units)
- Table 66. Global Hydraulic Demolition Machine and Breaker Revenue Forecast by Region (2024-2029) & (\$ millions)
- Table 67. Americas Hydraulic Demolition Machine and Breaker Sales Forecast by Country (2024-2029) & (K Units)
- Table 68. Americas Hydraulic Demolition Machine and Breaker Revenue Forecast by Country (2024-2029) & (\$ millions)
- Table 69. APAC Hydraulic Demolition Machine and Breaker Sales Forecast by Region (2024-2029) & (K Units)
- Table 70. APAC Hydraulic Demolition Machine and Breaker Revenue Forecast by Region (2024-2029) & (\$ millions)
- Table 71. Europe Hydraulic Demolition Machine and Breaker Sales Forecast by Country (2024-2029) & (K Units)
- Table 72. Europe Hydraulic Demolition Machine and Breaker Revenue Forecast by Country (2024-2029) & (\$ millions)
- Table 73. Middle East & Africa Hydraulic Demolition Machine and Breaker Sales Forecast by Country (2024-2029) & (K Units)
- Table 74. Middle East & Africa Hydraulic Demolition Machine and Breaker Revenue Forecast by Country (2024-2029) & (\$ millions)
- Table 75. Global Hydraulic Demolition Machine and Breaker Sales Forecast by Type (2024-2029) & (K Units)
- Table 76. Global Hydraulic Demolition Machine and Breaker Revenue Forecast by Type (2024-2029) & (\$ Millions)
- Table 77. Global Hydraulic Demolition Machine and Breaker Sales Forecast by Application (2024-2029) & (K Units)
- Table 78. Global Hydraulic Demolition Machine and Breaker Revenue Forecast by Application (2024-2029) & (\$ Millions)
- Table 79. Atlas Copco Ltd. Basic Information, Hydraulic Demolition Machine and Breaker Manufacturing Base, Sales Area and Its Competitors
- Table 80. Atlas Copco Ltd. Hydraulic Demolition Machine and Breaker Product Portfolios and Specifications
- Table 81. Atlas Copco Ltd. Hydraulic Demolition Machine and Breaker Sales (K Units),
- Revenue (\$ Million), Price (USD/Unit) and Gross Margin (2018-2023)
- Table 82. Atlas Copco Ltd. Main Business
- Table 83. Atlas Copco Ltd. Latest Developments



Table 84. Volvo Construction Equipment North America Basic Information, Hydraulic Demolition Machine and Breaker Manufacturing Base, Sales Area and Its Competitors Table 85. Volvo Construction Equipment North America Hydraulic Demolition Machine and Breaker Product Portfolios and Specifications

Table 86. Volvo Construction Equipment North America Hydraulic Demolition Machine and Breaker Sales (K Units), Revenue (\$ Million), Price (USD/Unit) and Gross Margin (2018-2023)

Table 87. Volvo Construction Equipment North America Main Business

Table 88. Volvo Construction Equipment North America Latest Developments

Table 89. INDECO N.A. Basic Information, Hydraulic Demolition Machine and Breaker Manufacturing Base, Sales Area and Its Competitors

Table 90. INDECO N.A. Hydraulic Demolition Machine and Breaker Product Portfolios and Specifications

Table 91. INDECO N.A. Hydraulic Demolition Machine and Breaker Sales (K Units),

Revenue (\$ Million), Price (USD/Unit) and Gross Margin (2018-2023)

Table 92. INDECO N.A. Main Business

Table 93. INDECO N.A. Latest Developments

Table 94. Caterpillar Inc. Basic Information, Hydraulic Demolition Machine and Breaker Manufacturing Base, Sales Area and Its Competitors

Table 95. Caterpillar Inc. Hydraulic Demolition Machine and Breaker Product Portfolios and Specifications

Table 96. Caterpillar Inc. Hydraulic Demolition Machine and Breaker Sales (K Units),

Revenue (\$ Million), Price (USD/Unit) and Gross Margin (2018-2023)

Table 97. Caterpillar Inc. Main Business

Table 98. Caterpillar Inc. Latest Developments

Table 99. Komatsu Limited Basic Information, Hydraulic Demolition Machine and Breaker Manufacturing Base, Sales Area and Its Competitors

Table 100. Komatsu Limited Hydraulic Demolition Machine and Breaker Product Portfolios and Specifications

Table 101. Komatsu Limited Hydraulic Demolition Machine and Breaker Sales (K Units),

Revenue (\$ Million), Price (USD/Unit) and Gross Margin (2018-2023)

Table 102. Komatsu Limited Main Business

Table 103. Komatsu Limited Latest Developments

Table 104. Hitachi Construction Machinery Basic Information, Hydraulic Demolition

Machine and Breaker Manufacturing Base, Sales Area and Its Competitors

Table 105. Hitachi Construction Machinery Hydraulic Demolition Machine and Breaker Product Portfolios and Specifications

Table 106. Hitachi Construction Machinery Hydraulic Demolition Machine and Breaker Sales (K Units), Revenue (\$ Million), Price (USD/Unit) and Gross Margin (2018-2023)



Table 107. Hitachi Construction Machinery Main Business

Table 108. Hitachi Construction Machinery Latest Developments

Table 109. J C Bamford Excavator Ltd. Basic Information, Hydraulic Demolition

Machine and Breaker Manufacturing Base, Sales Area and Its Competitors

Table 110. J C Bamford Excavator Ltd. Hydraulic Demolition Machine and Breaker Product Portfolios and Specifications

Table 111. J C Bamford Excavator Ltd. Hydraulic Demolition Machine and Breaker

Sales (K Units), Revenue (\$ Million), Price (USD/Unit) and Gross Margin (2018-2023)

Table 112. J C Bamford Excavator Ltd. Main Business

Table 113. J C Bamford Excavator Ltd. Latest Developments

Table 114. Kobelco Construction Machinery Basic Information, Hydraulic Demolition

Machine and Breaker Manufacturing Base, Sales Area and Its Competitors

Table 115. Kobelco Construction Machinery Hydraulic Demolition Machine and Breaker Product Portfolios and Specifications

Table 116. Kobelco Construction Machinery Hydraulic Demolition Machine and Breaker

Sales (K Units), Revenue (\$ Million), Price (USD/Unit) and Gross Margin (2018-2023)

Table 117. Kobelco Construction Machinery Main Business

Table 118. Kobelco Construction Machinery Latest Developments

Table 119. Sandvik Construction Basic Information, Hydraulic Demolition Machine and

Breaker Manufacturing Base, Sales Area and Its Competitors

Table 120. Sandvik Construction Hydraulic Demolition Machine and Breaker Product Portfolios and Specifications

Table 121. Sandvik Construction Hydraulic Demolition Machine and Breaker Sales (K

Units), Revenue (\$ Million), Price (USD/Unit) and Gross Margin (2018-2023)

Table 122. Sandvik Construction Main Business

Table 123. Sandvik Construction Latest Developments

Table 124. Tramac Equipment Ltd. Basic Information, Hydraulic Demolition Machine

and Breaker Manufacturing Base, Sales Area and Its Competitors

Table 125. Tramac Equipment Ltd. Hydraulic Demolition Machine and Breaker Product Portfolios and Specifications

Table 126. Tramac Equipment Ltd. Hydraulic Demolition Machine and Breaker Sales (K

Units), Revenue (\$ Million), Price (USD/Unit) and Gross Margin (2018-2023)

Table 127. Tramac Equipment Ltd. Main Business

Table 128. Tramac Equipment Ltd. Latest Developments

Table 129. Hammersrl. Basic Information, Hydraulic Demolition Machine and Breaker Manufacturing Base, Sales Area and Its Competitors

Table 130. Hammersrl. Hydraulic Demolition Machine and Breaker Product Portfolios and Specifications

Table 131. Hammersrl. Hydraulic Demolition Machine and Breaker Sales (K Units),



Revenue (\$ Million), Price (USD/Unit) and Gross Margin (2018-2023)

Table 132. Hammersrl. Main Business

Table 133. Hammersrl. Latest Developments

Table 134. Komatsu Basic Information, Hydraulic Demolition Machine and Breaker

Manufacturing Base, Sales Area and Its Competitors

Table 135. Komatsu Hydraulic Demolition Machine and Breaker Product Portfolios and Specifications

Table 136. Komatsu Hydraulic Demolition Machine and Breaker Sales (K Units),

Revenue (\$ Million), Price (USD/Unit) and Gross Margin (2018-2023)

Table 137. Komatsu Main Business

Table 138. Komatsu Latest Developments

Table 139. Doosan Basic Information, Hydraulic Demolition Machine and Breaker

Manufacturing Base, Sales Area and Its Competitors

Table 140. Doosan Hydraulic Demolition Machine and Breaker Product Portfolios and Specifications

Table 141. Doosan Hydraulic Demolition Machine and Breaker Sales (K Units),

Revenue (\$ Million), Price (USD/Unit) and Gross Margin (2018-2023)

Table 142. Doosan Main Business

Table 143. Doosan Latest Developments

Table 144. Liebherr Basic Information, Hydraulic Demolition Machine and Breaker

Manufacturing Base, Sales Area and Its Competitors

Table 145. Liebherr Hydraulic Demolition Machine and Breaker Product Portfolios and Specifications

Table 146. Liebherr Hydraulic Demolition Machine and Breaker Sales (K Units),

Revenue (\$ Million), Price (USD/Unit) and Gross Margin (2018-2023)

Table 147. Liebherr Main Business

Table 148. Liebherr Latest Developments

Table 149. Hyundai Basic Information, Hydraulic Demolition Machine and Breaker

Manufacturing Base, Sales Area and Its Competitors

Table 150. Hyundai Hydraulic Demolition Machine and Breaker Product Portfolios and Specifications

Table 151. Hyundai Hydraulic Demolition Machine and Breaker Sales (K Units),

Revenue (\$ Million), Price (USD/Unit) and Gross Margin (2018-2023)

Table 152. Hyundai Main Business

Table 153. Hyundai Latest Developments

Table 154. Hidromek Basic Information, Hydraulic Demolition Machine and Breaker

Manufacturing Base, Sales Area and Its Competitors

Table 155. Hidromek Hydraulic Demolition Machine and Breaker Product Portfolios and Specifications



Table 156. Hidromek Hydraulic Demolition Machine and Breaker Sales (K Units),

Revenue (\$ Million), Price (USD/Unit) and Gross Margin (2018-2023)

Table 157. Hidromek Main Business

Table 158. Hidromek Latest Developments



List Of Figures

LIST OF FIGURES

- Figure 1. Picture of Hydraulic Demolition Machine and Breaker
- Figure 2. Hydraulic Demolition Machine and Breaker Report Years Considered
- Figure 3. Research Objectives
- Figure 4. Research Methodology
- Figure 5. Research Process and Data Source
- Figure 6. Global Hydraulic Demolition Machine and Breaker Sales Growth Rate 2018-2029 (K Units)
- Figure 7. Global Hydraulic Demolition Machine and Breaker Revenue Growth Rate 2018-2029 (\$ Millions)
- Figure 8. Hydraulic Demolition Machine and Breaker Sales by Region (2018, 2022 & 2029) & (\$ Millions)
- Figure 9. Product Picture of Excavator
- Figure 10. Product Picture of Breaker
- Figure 11. Product Picture of Others
- Figure 12. Global Hydraulic Demolition Machine and Breaker Sales Market Share by Type in 2022
- Figure 13. Global Hydraulic Demolition Machine and Breaker Revenue Market Share by Type (2018-2023)
- Figure 14. Hydraulic Demolition Machine and Breaker Consumed in Mining
- Figure 15. Global Hydraulic Demolition Machine and Breaker Market: Mining (2018-2023) & (K Units)
- Figure 16. Hydraulic Demolition Machine and Breaker Consumed in Construction
- Figure 17. Global Hydraulic Demolition Machine and Breaker Market: Construction (2018-2023) & (K Units)
- Figure 18. Hydraulic Demolition Machine and Breaker Consumed in Road Engineering
- Figure 19. Global Hydraulic Demolition Machine and Breaker Market: Road Engineering (2018-2023) & (K Units)
- Figure 20. Hydraulic Demolition Machine and Breaker Consumed in Others
- Figure 21. Global Hydraulic Demolition Machine and Breaker Market: Others (2018-2023) & (K Units)
- Figure 22. Global Hydraulic Demolition Machine and Breaker Sales Market Share by Application (2022)
- Figure 23. Global Hydraulic Demolition Machine and Breaker Revenue Market Share by Application in 2022
- Figure 24. Hydraulic Demolition Machine and Breaker Sales Market by Company in



2022 (K Units)

Figure 25. Global Hydraulic Demolition Machine and Breaker Sales Market Share by Company in 2022

Figure 26. Hydraulic Demolition Machine and Breaker Revenue Market by Company in 2022 (\$ Million)

Figure 27. Global Hydraulic Demolition Machine and Breaker Revenue Market Share by Company in 2022

Figure 28. Global Hydraulic Demolition Machine and Breaker Sales Market Share by Geographic Region (2018-2023)

Figure 29. Global Hydraulic Demolition Machine and Breaker Revenue Market Share by Geographic Region in 2022

Figure 30. Americas Hydraulic Demolition Machine and Breaker Sales 2018-2023 (K Units)

Figure 31. Americas Hydraulic Demolition Machine and Breaker Revenue 2018-2023 (\$ Millions)

Figure 32. APAC Hydraulic Demolition Machine and Breaker Sales 2018-2023 (K Units)

Figure 33. APAC Hydraulic Demolition Machine and Breaker Revenue 2018-2023 (\$ Millions)

Figure 34. Europe Hydraulic Demolition Machine and Breaker Sales 2018-2023 (K Units)

Figure 35. Europe Hydraulic Demolition Machine and Breaker Revenue 2018-2023 (\$ Millions)

Figure 36. Middle East & Africa Hydraulic Demolition Machine and Breaker Sales 2018-2023 (K Units)

Figure 37. Middle East & Africa Hydraulic Demolition Machine and Breaker Revenue 2018-2023 (\$ Millions)

Figure 38. Americas Hydraulic Demolition Machine and Breaker Sales Market Share by Country in 2022

Figure 39. Americas Hydraulic Demolition Machine and Breaker Revenue Market Share by Country in 2022

Figure 40. Americas Hydraulic Demolition Machine and Breaker Sales Market Share by Type (2018-2023)

Figure 41. Americas Hydraulic Demolition Machine and Breaker Sales Market Share by Application (2018-2023)

Figure 42. United States Hydraulic Demolition Machine and Breaker Revenue Growth 2018-2023 (\$ Millions)

Figure 43. Canada Hydraulic Demolition Machine and Breaker Revenue Growth 2018-2023 (\$ Millions)

Figure 44. Mexico Hydraulic Demolition Machine and Breaker Revenue Growth



2018-2023 (\$ Millions)

Figure 45. Brazil Hydraulic Demolition Machine and Breaker Revenue Growth 2018-2023 (\$ Millions)

Figure 46. APAC Hydraulic Demolition Machine and Breaker Sales Market Share by Region in 2022

Figure 47. APAC Hydraulic Demolition Machine and Breaker Revenue Market Share by Regions in 2022

Figure 48. APAC Hydraulic Demolition Machine and Breaker Sales Market Share by Type (2018-2023)

Figure 49. APAC Hydraulic Demolition Machine and Breaker Sales Market Share by Application (2018-2023)

Figure 50. China Hydraulic Demolition Machine and Breaker Revenue Growth 2018-2023 (\$ Millions)

Figure 51. Japan Hydraulic Demolition Machine and Breaker Revenue Growth 2018-2023 (\$ Millions)

Figure 52. South Korea Hydraulic Demolition Machine and Breaker Revenue Growth 2018-2023 (\$ Millions)

Figure 53. Southeast Asia Hydraulic Demolition Machine and Breaker Revenue Growth 2018-2023 (\$ Millions)

Figure 54. India Hydraulic Demolition Machine and Breaker Revenue Growth 2018-2023 (\$ Millions)

Figure 55. Australia Hydraulic Demolition Machine and Breaker Revenue Growth 2018-2023 (\$ Millions)

Figure 56. China Taiwan Hydraulic Demolition Machine and Breaker Revenue Growth 2018-2023 (\$ Millions)

Figure 57. Europe Hydraulic Demolition Machine and Breaker Sales Market Share by Country in 2022

Figure 58. Europe Hydraulic Demolition Machine and Breaker Revenue Market Share by Country in 2022

Figure 59. Europe Hydraulic Demolition Machine and Breaker Sales Market Share by Type (2018-2023)

Figure 60. Europe Hydraulic Demolition Machine and Breaker Sales Market Share by Application (2018-2023)

Figure 61. Germany Hydraulic Demolition Machine and Breaker Revenue Growth 2018-2023 (\$ Millions)

Figure 62. France Hydraulic Demolition Machine and Breaker Revenue Growth 2018-2023 (\$ Millions)

Figure 63. UK Hydraulic Demolition Machine and Breaker Revenue Growth 2018-2023 (\$ Millions)



Figure 64. Italy Hydraulic Demolition Machine and Breaker Revenue Growth 2018-2023 (\$ Millions)

Figure 65. Russia Hydraulic Demolition Machine and Breaker Revenue Growth 2018-2023 (\$ Millions)

Figure 66. Middle East & Africa Hydraulic Demolition Machine and Breaker Sales Market Share by Country in 2022

Figure 67. Middle East & Africa Hydraulic Demolition Machine and Breaker Revenue Market Share by Country in 2022

Figure 68. Middle East & Africa Hydraulic Demolition Machine and Breaker Sales Market Share by Type (2018-2023)

Figure 69. Middle East & Africa Hydraulic Demolition Machine and Breaker Sales Market Share by Application (2018-2023)

Figure 70. Egypt Hydraulic Demolition Machine and Breaker Revenue Growth 2018-2023 (\$ Millions)

Figure 71. South Africa Hydraulic Demolition Machine and Breaker Revenue Growth 2018-2023 (\$ Millions)

Figure 72. Israel Hydraulic Demolition Machine and Breaker Revenue Growth 2018-2023 (\$ Millions)

Figure 73. Turkey Hydraulic Demolition Machine and Breaker Revenue Growth 2018-2023 (\$ Millions)

Figure 74. GCC Country Hydraulic Demolition Machine and Breaker Revenue Growth 2018-2023 (\$ Millions)

Figure 75. Manufacturing Cost Structure Analysis of Hydraulic Demolition Machine and Breaker in 2022

Figure 76. Manufacturing Process Analysis of Hydraulic Demolition Machine and Breaker

Figure 77. Industry Chain Structure of Hydraulic Demolition Machine and Breaker

Figure 78. Channels of Distribution

Figure 79. Global Hydraulic Demolition Machine and Breaker Sales Market Forecast by Region (2024-2029)

Figure 80. Global Hydraulic Demolition Machine and Breaker Revenue Market Share Forecast by Region (2024-2029)

Figure 81. Global Hydraulic Demolition Machine and Breaker Sales Market Share Forecast by Type (2024-2029)

Figure 82. Global Hydraulic Demolition Machine and Breaker Revenue Market Share Forecast by Type (2024-2029)

Figure 83. Global Hydraulic Demolition Machine and Breaker Sales Market Share Forecast by Application (2024-2029)

Figure 84. Global Hydraulic Demolition Machine and Breaker Revenue Market Share



Forecast by Application (2024-2029)



I would like to order

Product name: Global Hydraulic Demolition Machine and Breaker Market Growth 2023-2029

Product link: https://marketpublishers.com/r/G678433AB5DEN.html

Price: US\$ 3,660.00 (Single User License / Electronic Delivery)

If you want to order Corporate License or Hard Copy, please, contact our Customer

Service:

info@marketpublishers.com

Payment

To pay by Credit Card (Visa, MasterCard, American Express, PayPal), please, click button on product page https://marketpublishers.com/r/G678433AB5DEN.html

To pay by Wire Transfer, please, fill in your contact details in the form below:

First name:	
Last name:	
Email:	
Company:	
Address:	
City:	
Zip code:	
Country:	
Tel:	
Fax:	
Your message:	
	**All fields are required
	Custumer signature

Please, note that by ordering from marketpublishers.com you are agreeing to our Terms & Conditions at https://marketpublishers.com/docs/terms.html

To place an order via fax simply print this form, fill in the information below and fax the completed form to +44 20 7900 3970