

Global Hydraulic Butt Fusion Welding Machines Market Growth 2023-2029

https://marketpublishers.com/r/G01307965532EN.html

Date: February 2023

Pages: 106

Price: US\$ 3,660.00 (Single User License)

ID: G01307965532EN

Abstracts

The report requires updating with new data and is sent in 48 hours after order is placed.

LPI (LP Information)' newest research report, the "Hydraulic Butt Fusion Welding Machines Industry Forecast" looks at past sales and reviews total world Hydraulic Butt Fusion Welding Machines sales in 2022, providing a comprehensive analysis by region and market sector of projected Hydraulic Butt Fusion Welding Machines sales for 2023 through 2029. With Hydraulic Butt Fusion Welding Machines sales broken down by region, market sector and sub-sector, this report provides a detailed analysis in US\$ millions of the world Hydraulic Butt Fusion Welding Machines industry.

This Insight Report provides a comprehensive analysis of the global Hydraulic Butt Fusion Welding Machines landscape and highlights key trends related to product segmentation, company formation, revenue, and market share, latest development, and M&A activity. This report also analyzes the strategies of leading global companies with a focus on Hydraulic Butt Fusion Welding Machines portfolios and capabilities, market entry strategies, market positions, and geographic footprints, to better understand these firms' unique position in an accelerating global Hydraulic Butt Fusion Welding Machines market.

This Insight Report evaluates the key market trends, drivers, and affecting factors shaping the global outlook for Hydraulic Butt Fusion Welding Machines and breaks down the forecast by type, by application, geography, and market size to highlight emerging pockets of opportunity. With a transparent methodology based on hundreds of bottom-up qualitative and quantitative market inputs, this study forecast offers a highly nuanced view of the current state and future trajectory in the global Hydraulic Butt Fusion Welding Machines.



The global Hydraulic Butt Fusion Welding Machines market size is projected to grow from US\$ million in 2022 to US\$ million in 2029; it is expected to grow at a CAGR of % from 2023 to 2029.

United States market for Hydraulic Butt Fusion Welding Machines is estimated to increase from US\$ million in 2022 to US\$ million by 2029, at a CAGR of % from 2023 through 2029.

China market for Hydraulic Butt Fusion Welding Machines is estimated to increase from US\$ million in 2022 to US\$ million by 2029, at a CAGR of % from 2023 through 2029.

Europe market for Hydraulic Butt Fusion Welding Machines is estimated to increase from US\$ million in 2022 to US\$ million by 2029, at a CAGR of % from 2023 through 2029.

Global key Hydraulic Butt Fusion Welding Machines players cover Mcelroy, Rothenberger, Ritmo Group, SAURON, Georg Fischer Piping Systems, SINWINCO, Fusion Utilities, Hiweld and Acuster-Bahisa, etc. In terms of revenue, the global two largest companies occupied for a share nearly % in 2022.

This report presents a comprehensive overview, market shares, and growth opportunities of Hydraulic Butt Fusion Welding Machines market by product type, application, key manufacturers and key regions and countries.

Market Segmentation:

Segmentation by type

Diameter 160 mm

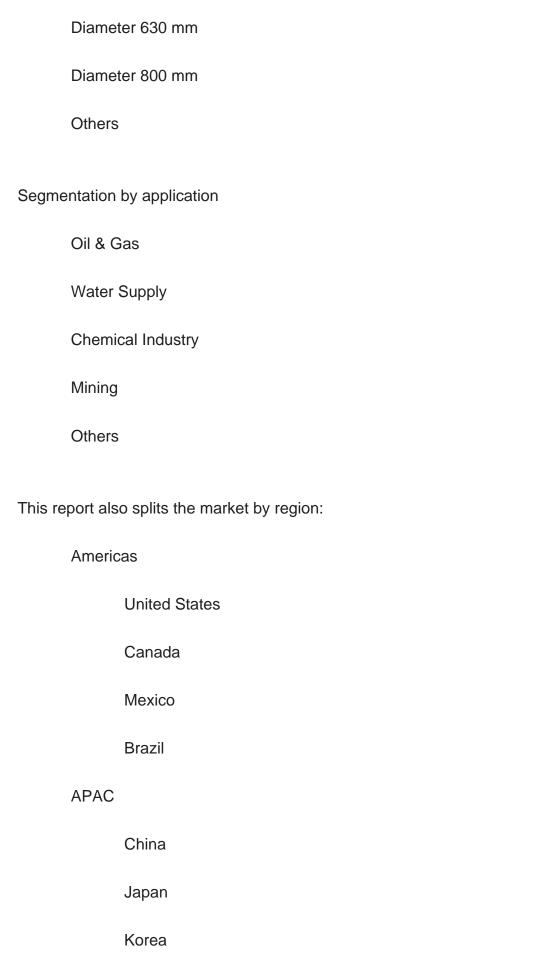
Diameter 250 mm

Diameter 315 mm


Diameter 400 mm

Diameter 500 mm







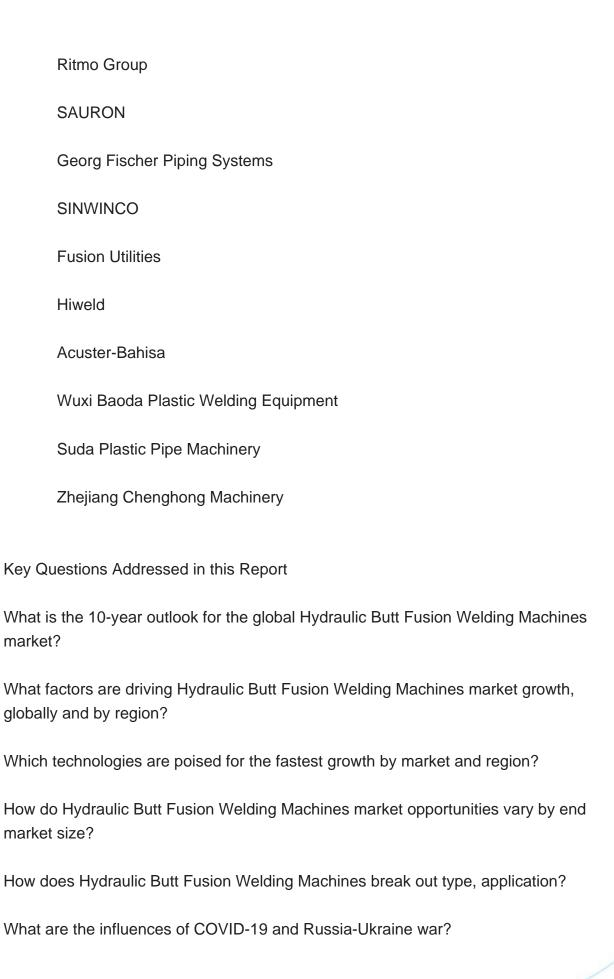


The below companies that are profiled have been selected based on inputs gathered from primary experts and analyzing the company's coverage, product portfolio, its market penetration.

Mcelroy

Rothenberger







Contents

1 SCOPE OF THE REPORT

- 1.1 Market Introduction
- 1.2 Years Considered
- 1.3 Research Objectives
- 1.4 Market Research Methodology
- 1.5 Research Process and Data Source
- 1.6 Economic Indicators
- 1.7 Currency Considered
- 1.8 Market Estimation Caveats

2 EXECUTIVE SUMMARY

- 2.1 World Market Overview
- 2.1.1 Global Hydraulic Butt Fusion Welding Machines Annual Sales 2018-2029
- 2.1.2 World Current & Future Analysis for Hydraulic Butt Fusion Welding Machines by Geographic Region, 2018, 2022 & 2029
- 2.1.3 World Current & Future Analysis for Hydraulic Butt Fusion Welding Machines by Country/Region, 2018, 2022 & 2029
- 2.2 Hydraulic Butt Fusion Welding Machines Segment by Type
 - 2.2.1 Diameter 160 mm
 - 2.2.2 Diameter 250 mm
 - 2.2.3 Diameter 315 mm
 - 2.2.4 Diameter 400 mm
 - 2.2.5 Diameter 500 mm
 - 2.2.6 Diameter 630 mm
 - 2.2.7 Diameter 800 mm
 - 2.2.8 Others
- 2.3 Hydraulic Butt Fusion Welding Machines Sales by Type
- 2.3.1 Global Hydraulic Butt Fusion Welding Machines Sales Market Share by Type (2018-2023)
- 2.3.2 Global Hydraulic Butt Fusion Welding Machines Revenue and Market Share by Type (2018-2023)
 - 2.3.3 Global Hydraulic Butt Fusion Welding Machines Sale Price by Type (2018-2023)
- 2.4 Hydraulic Butt Fusion Welding Machines Segment by Application
 - 2.4.1 Oil & Gas
 - 2.4.2 Water Supply



- 2.4.3 Chemical Industry
- 2.4.4 Mining
- 2.4.5 Others
- 2.5 Hydraulic Butt Fusion Welding Machines Sales by Application
- 2.5.1 Global Hydraulic Butt Fusion Welding Machines Sale Market Share by Application (2018-2023)
- 2.5.2 Global Hydraulic Butt Fusion Welding Machines Revenue and Market Share by Application (2018-2023)
- 2.5.3 Global Hydraulic Butt Fusion Welding Machines Sale Price by Application (2018-2023)

3 GLOBAL HYDRAULIC BUTT FUSION WELDING MACHINES BY COMPANY

- 3.1 Global Hydraulic Butt Fusion Welding Machines Breakdown Data by Company
- 3.1.1 Global Hydraulic Butt Fusion Welding Machines Annual Sales by Company (2018-2023)
- 3.1.2 Global Hydraulic Butt Fusion Welding Machines Sales Market Share by Company (2018-2023)
- 3.2 Global Hydraulic Butt Fusion Welding Machines Annual Revenue by Company (2018-2023)
- 3.2.1 Global Hydraulic Butt Fusion Welding Machines Revenue by Company (2018-2023)
- 3.2.2 Global Hydraulic Butt Fusion Welding Machines Revenue Market Share by Company (2018-2023)
- 3.3 Global Hydraulic Butt Fusion Welding Machines Sale Price by Company
- 3.4 Key Manufacturers Hydraulic Butt Fusion Welding Machines Producing Area Distribution, Sales Area, Product Type
- 3.4.1 Key Manufacturers Hydraulic Butt Fusion Welding Machines Product Location Distribution
- 3.4.2 Players Hydraulic Butt Fusion Welding Machines Products Offered
- 3.5 Market Concentration Rate Analysis
 - 3.5.1 Competition Landscape Analysis
 - 3.5.2 Concentration Ratio (CR3, CR5 and CR10) & (2018-2023)
- 3.6 New Products and Potential Entrants
- 3.7 Mergers & Acquisitions, Expansion

4 WORLD HISTORIC REVIEW FOR HYDRAULIC BUTT FUSION WELDING MACHINES BY GEOGRAPHIC REGION



- 4.1 World Historic Hydraulic Butt Fusion Welding Machines Market Size by Geographic Region (2018-2023)
- 4.1.1 Global Hydraulic Butt Fusion Welding Machines Annual Sales by Geographic Region (2018-2023)
- 4.1.2 Global Hydraulic Butt Fusion Welding Machines Annual Revenue by Geographic Region (2018-2023)
- 4.2 World Historic Hydraulic Butt Fusion Welding Machines Market Size by Country/Region (2018-2023)
- 4.2.1 Global Hydraulic Butt Fusion Welding Machines Annual Sales by Country/Region (2018-2023)
- 4.2.2 Global Hydraulic Butt Fusion Welding Machines Annual Revenue by Country/Region (2018-2023)
- 4.3 Americas Hydraulic Butt Fusion Welding Machines Sales Growth
- 4.4 APAC Hydraulic Butt Fusion Welding Machines Sales Growth
- 4.5 Europe Hydraulic Butt Fusion Welding Machines Sales Growth
- 4.6 Middle East & Africa Hydraulic Butt Fusion Welding Machines Sales Growth

5 AMERICAS

- 5.1 Americas Hydraulic Butt Fusion Welding Machines Sales by Country
- 5.1.1 Americas Hydraulic Butt Fusion Welding Machines Sales by Country (2018-2023)
- 5.1.2 Americas Hydraulic Butt Fusion Welding Machines Revenue by Country (2018-2023)
- 5.2 Americas Hydraulic Butt Fusion Welding Machines Sales by Type
- 5.3 Americas Hydraulic Butt Fusion Welding Machines Sales by Application
- 5.4 United States
- 5.5 Canada
- 5.6 Mexico
- 5.7 Brazil

6 APAC

- 6.1 APAC Hydraulic Butt Fusion Welding Machines Sales by Region
- 6.1.1 APAC Hydraulic Butt Fusion Welding Machines Sales by Region (2018-2023)
- 6.1.2 APAC Hydraulic Butt Fusion Welding Machines Revenue by Region (2018-2023)
- 6.2 APAC Hydraulic Butt Fusion Welding Machines Sales by Type
- 6.3 APAC Hydraulic Butt Fusion Welding Machines Sales by Application
- 6.4 China



- 6.5 Japan
- 6.6 South Korea
- 6.7 Southeast Asia
- 6.8 India
- 6.9 Australia
- 6.10 China Taiwan

7 EUROPE

- 7.1 Europe Hydraulic Butt Fusion Welding Machines by Country
- 7.1.1 Europe Hydraulic Butt Fusion Welding Machines Sales by Country (2018-2023)
- 7.1.2 Europe Hydraulic Butt Fusion Welding Machines Revenue by Country (2018-2023)
- 7.2 Europe Hydraulic Butt Fusion Welding Machines Sales by Type
- 7.3 Europe Hydraulic Butt Fusion Welding Machines Sales by Application
- 7.4 Germany
- 7.5 France
- 7.6 UK
- 7.7 Italy
- 7.8 Russia

8 MIDDLE EAST & AFRICA

- 8.1 Middle East & Africa Hydraulic Butt Fusion Welding Machines by Country
- 8.1.1 Middle East & Africa Hydraulic Butt Fusion Welding Machines Sales by Country (2018-2023)
- 8.1.2 Middle East & Africa Hydraulic Butt Fusion Welding Machines Revenue by Country (2018-2023)
- 8.2 Middle East & Africa Hydraulic Butt Fusion Welding Machines Sales by Type
- 8.3 Middle East & Africa Hydraulic Butt Fusion Welding Machines Sales by Application
- 8.4 Egypt
- 8.5 South Africa
- 8.6 Israel
- 8.7 Turkey
- 8.8 GCC Countries

9 MARKET DRIVERS, CHALLENGES AND TRENDS

9.1 Market Drivers & Growth Opportunities



- 9.2 Market Challenges & Risks
- 9.3 Industry Trends

10 MANUFACTURING COST STRUCTURE ANALYSIS

- 10.1 Raw Material and Suppliers
- 10.2 Manufacturing Cost Structure Analysis of Hydraulic Butt Fusion Welding Machines
- 10.3 Manufacturing Process Analysis of Hydraulic Butt Fusion Welding Machines
- 10.4 Industry Chain Structure of Hydraulic Butt Fusion Welding Machines

11 MARKETING, DISTRIBUTORS AND CUSTOMER

- 11.1 Sales Channel
 - 11.1.1 Direct Channels
 - 11.1.2 Indirect Channels
- 11.2 Hydraulic Butt Fusion Welding Machines Distributors
- 11.3 Hydraulic Butt Fusion Welding Machines Customer

12 WORLD FORECAST REVIEW FOR HYDRAULIC BUTT FUSION WELDING MACHINES BY GEOGRAPHIC REGION

- 12.1 Global Hydraulic Butt Fusion Welding Machines Market Size Forecast by Region 12.1.1 Global Hydraulic Butt Fusion Welding Machines Forecast by Region (2024-2029)
- 12.1.2 Global Hydraulic Butt Fusion Welding Machines Annual Revenue Forecast by Region (2024-2029)
- 12.2 Americas Forecast by Country
- 12.3 APAC Forecast by Region
- 12.4 Europe Forecast by Country
- 12.5 Middle East & Africa Forecast by Country
- 12.6 Global Hydraulic Butt Fusion Welding Machines Forecast by Type
- 12.7 Global Hydraulic Butt Fusion Welding Machines Forecast by Application

13 KEY PLAYERS ANALYSIS

- 13.1 Mcelroy
 - 13.1.1 Mcelroy Company Information
- 13.1.2 Mcelroy Hydraulic Butt Fusion Welding Machines Product Portfolios and Specifications



- 13.1.3 Mcelroy Hydraulic Butt Fusion Welding Machines Sales, Revenue, Price and Gross Margin (2018-2023)
 - 13.1.4 Mcelroy Main Business Overview
 - 13.1.5 Mcelroy Latest Developments
- 13.2 Rothenberger
- 13.2.1 Rothenberger Company Information
- 13.2.2 Rothenberger Hydraulic Butt Fusion Welding Machines Product Portfolios and Specifications
- 13.2.3 Rothenberger Hydraulic Butt Fusion Welding Machines Sales, Revenue, Price and Gross Margin (2018-2023)
 - 13.2.4 Rothenberger Main Business Overview
 - 13.2.5 Rothenberger Latest Developments
- 13.3 Ritmo Group
 - 13.3.1 Ritmo Group Company Information
- 13.3.2 Ritmo Group Hydraulic Butt Fusion Welding Machines Product Portfolios and Specifications
- 13.3.3 Ritmo Group Hydraulic Butt Fusion Welding Machines Sales, Revenue, Price and Gross Margin (2018-2023)
 - 13.3.4 Ritmo Group Main Business Overview
 - 13.3.5 Ritmo Group Latest Developments
- 13.4 SAURON
 - 13.4.1 SAURON Company Information
- 13.4.2 SAURON Hydraulic Butt Fusion Welding Machines Product Portfolios and Specifications
- 13.4.3 SAURON Hydraulic Butt Fusion Welding Machines Sales, Revenue, Price and Gross Margin (2018-2023)
 - 13.4.4 SAURON Main Business Overview
 - 13.4.5 SAURON Latest Developments
- 13.5 Georg Fischer Piping Systems
 - 13.5.1 Georg Fischer Piping Systems Company Information
- 13.5.2 Georg Fischer Piping Systems Hydraulic Butt Fusion Welding Machines
- **Product Portfolios and Specifications**
- 13.5.3 Georg Fischer Piping Systems Hydraulic Butt Fusion Welding Machines Sales, Revenue, Price and Gross Margin (2018-2023)
 - 13.5.4 Georg Fischer Piping Systems Main Business Overview
 - 13.5.5 Georg Fischer Piping Systems Latest Developments
- 13.6 SINWINCO
 - 13.6.1 SINWINCO Company Information
- 13.6.2 SINWINCO Hydraulic Butt Fusion Welding Machines Product Portfolios and



Specifications

- 13.6.3 SINWINCO Hydraulic Butt Fusion Welding Machines Sales, Revenue, Price and Gross Margin (2018-2023)
 - 13.6.4 SINWINCO Main Business Overview
 - 13.6.5 SINWINCO Latest Developments
- 13.7 Fusion Utilities
 - 13.7.1 Fusion Utilities Company Information
- 13.7.2 Fusion Utilities Hydraulic Butt Fusion Welding Machines Product Portfolios and Specifications
- 13.7.3 Fusion Utilities Hydraulic Butt Fusion Welding Machines Sales, Revenue, Price and Gross Margin (2018-2023)
 - 13.7.4 Fusion Utilities Main Business Overview
 - 13.7.5 Fusion Utilities Latest Developments
- 13.8 Hiweld
 - 13.8.1 Hiweld Company Information
- 13.8.2 Hiweld Hydraulic Butt Fusion Welding Machines Product Portfolios and Specifications
- 13.8.3 Hiweld Hydraulic Butt Fusion Welding Machines Sales, Revenue, Price and Gross Margin (2018-2023)
 - 13.8.4 Hiweld Main Business Overview
 - 13.8.5 Hiweld Latest Developments
- 13.9 Acuster-Bahisa
 - 13.9.1 Acuster-Bahisa Company Information
- 13.9.2 Acuster-Bahisa Hydraulic Butt Fusion Welding Machines Product Portfolios and Specifications
- 13.9.3 Acuster-Bahisa Hydraulic Butt Fusion Welding Machines Sales, Revenue, Price and Gross Margin (2018-2023)
 - 13.9.4 Acuster-Bahisa Main Business Overview
 - 13.9.5 Acuster-Bahisa Latest Developments
- 13.10 Wuxi Baoda Plastic Welding Equipment
 - 13.10.1 Wuxi Baoda Plastic Welding Equipment Company Information
- 13.10.2 Wuxi Baoda Plastic Welding Equipment Hydraulic Butt Fusion Welding Machines Product Portfolios and Specifications
- 13.10.3 Wuxi Baoda Plastic Welding Equipment Hydraulic Butt Fusion Welding Machines Sales, Revenue, Price and Gross Margin (2018-2023)
 - 13.10.4 Wuxi Baoda Plastic Welding Equipment Main Business Overview
 - 13.10.5 Wuxi Baoda Plastic Welding Equipment Latest Developments
- 13.11 Suda Plastic Pipe Machinery
- 13.11.1 Suda Plastic Pipe Machinery Company Information



- 13.11.2 Suda Plastic Pipe Machinery Hydraulic Butt Fusion Welding Machines Product Portfolios and Specifications
- 13.11.3 Suda Plastic Pipe Machinery Hydraulic Butt Fusion Welding Machines Sales, Revenue, Price and Gross Margin (2018-2023)
 - 13.11.4 Suda Plastic Pipe Machinery Main Business Overview
 - 13.11.5 Suda Plastic Pipe Machinery Latest Developments
- 13.12 Zhejiang Chenghong Machinery
 - 13.12.1 Zhejiang Chenghong Machinery Company Information
- 13.12.2 Zhejiang Chenghong Machinery Hydraulic Butt Fusion Welding Machines Product Portfolios and Specifications
- 13.12.3 Zhejiang Chenghong Machinery Hydraulic Butt Fusion Welding Machines Sales, Revenue, Price and Gross Margin (2018-2023)
 - 13.12.4 Zhejiang Chenghong Machinery Main Business Overview
 - 13.12.5 Zhejiang Chenghong Machinery Latest Developments

14 RESEARCH FINDINGS AND CONCLUSION



List Of Tables

LIST OF TABLES

Table 1. Hydraulic Butt Fusion Welding Machines Annual Sales CAGR by Geographic Region (2018, 2022 & 2029) & (\$ millions)

Table 2. Hydraulic Butt Fusion Welding Machines Annual Sales CAGR by

Country/Region (2018, 2022 & 2029) & (\$ millions)

Table 3. Major Players of Diameter 160 mm

Table 4. Major Players of Diameter 250 mm

Table 5. Major Players of Diameter 315 mm

Table 6. Major Players of Diameter 400 mm

Table 7. Major Players of Diameter 500 mm

Table 8. Major Players of Diameter 630 mm

Table 9. Major Players of Diameter 800 mm

Table 10. Major Players of Others

Table 11. Global Hydraulic Butt Fusion Welding Machines Sales by Type (2018-2023) & (K Units)

Table 12. Global Hydraulic Butt Fusion Welding Machines Sales Market Share by Type (2018-2023)

Table 13. Global Hydraulic Butt Fusion Welding Machines Revenue by Type (2018-2023) & (\$ million)

Table 14. Global Hydraulic Butt Fusion Welding Machines Revenue Market Share by Type (2018-2023)

Table 15. Global Hydraulic Butt Fusion Welding Machines Sale Price by Type (2018-2023) & (US\$/Unit)

Table 16. Global Hydraulic Butt Fusion Welding Machines Sales by Application (2018-2023) & (K Units)

Table 17. Global Hydraulic Butt Fusion Welding Machines Sales Market Share by Application (2018-2023)

Table 18. Global Hydraulic Butt Fusion Welding Machines Revenue by Application (2018-2023)

Table 19. Global Hydraulic Butt Fusion Welding Machines Revenue Market Share by Application (2018-2023)

Table 20. Global Hydraulic Butt Fusion Welding Machines Sale Price by Application (2018-2023) & (US\$/Unit)

Table 21. Global Hydraulic Butt Fusion Welding Machines Sales by Company (2018-2023) & (K Units)

Table 22. Global Hydraulic Butt Fusion Welding Machines Sales Market Share by



Company (2018-2023)

Table 23. Global Hydraulic Butt Fusion Welding Machines Revenue by Company (2018-2023) (\$ Millions)

Table 24. Global Hydraulic Butt Fusion Welding Machines Revenue Market Share by Company (2018-2023)

Table 25. Global Hydraulic Butt Fusion Welding Machines Sale Price by Company (2018-2023) & (US\$/Unit)

Table 26. Key Manufacturers Hydraulic Butt Fusion Welding Machines Producing Area Distribution and Sales Area

Table 27. Players Hydraulic Butt Fusion Welding Machines Products Offered

Table 28. Hydraulic Butt Fusion Welding Machines Concentration Ratio (CR3, CR5 and CR10) & (2018-2023)

Table 29. New Products and Potential Entrants

Table 30. Mergers & Acquisitions, Expansion

Table 31. Global Hydraulic Butt Fusion Welding Machines Sales by Geographic Region (2018-2023) & (K Units)

Table 32. Global Hydraulic Butt Fusion Welding Machines Sales Market Share Geographic Region (2018-2023)

Table 33. Global Hydraulic Butt Fusion Welding Machines Revenue by Geographic Region (2018-2023) & (\$ millions)

Table 34. Global Hydraulic Butt Fusion Welding Machines Revenue Market Share by Geographic Region (2018-2023)

Table 35. Global Hydraulic Butt Fusion Welding Machines Sales by Country/Region (2018-2023) & (K Units)

Table 36. Global Hydraulic Butt Fusion Welding Machines Sales Market Share by Country/Region (2018-2023)

Table 37. Global Hydraulic Butt Fusion Welding Machines Revenue by Country/Region (2018-2023) & (\$ millions)

Table 38. Global Hydraulic Butt Fusion Welding Machines Revenue Market Share by Country/Region (2018-2023)

Table 39. Americas Hydraulic Butt Fusion Welding Machines Sales by Country (2018-2023) & (K Units)

Table 40. Americas Hydraulic Butt Fusion Welding Machines Sales Market Share by Country (2018-2023)

Table 41. Americas Hydraulic Butt Fusion Welding Machines Revenue by Country (2018-2023) & (\$ Millions)

Table 42. Americas Hydraulic Butt Fusion Welding Machines Revenue Market Share by Country (2018-2023)

Table 43. Americas Hydraulic Butt Fusion Welding Machines Sales by Type



(2018-2023) & (K Units)

Table 44. Americas Hydraulic Butt Fusion Welding Machines Sales by Application (2018-2023) & (K Units)

Table 45. APAC Hydraulic Butt Fusion Welding Machines Sales by Region (2018-2023) & (K Units)

Table 46. APAC Hydraulic Butt Fusion Welding Machines Sales Market Share by Region (2018-2023)

Table 47. APAC Hydraulic Butt Fusion Welding Machines Revenue by Region (2018-2023) & (\$ Millions)

Table 48. APAC Hydraulic Butt Fusion Welding Machines Revenue Market Share by Region (2018-2023)

Table 49. APAC Hydraulic Butt Fusion Welding Machines Sales by Type (2018-2023) & (K Units)

Table 50. APAC Hydraulic Butt Fusion Welding Machines Sales by Application (2018-2023) & (K Units)

Table 51. Europe Hydraulic Butt Fusion Welding Machines Sales by Country (2018-2023) & (K Units)

Table 52. Europe Hydraulic Butt Fusion Welding Machines Sales Market Share by Country (2018-2023)

Table 53. Europe Hydraulic Butt Fusion Welding Machines Revenue by Country (2018-2023) & (\$ Millions)

Table 54. Europe Hydraulic Butt Fusion Welding Machines Revenue Market Share by Country (2018-2023)

Table 55. Europe Hydraulic Butt Fusion Welding Machines Sales by Type (2018-2023) & (K Units)

Table 56. Europe Hydraulic Butt Fusion Welding Machines Sales by Application (2018-2023) & (K Units)

Table 57. Middle East & Africa Hydraulic Butt Fusion Welding Machines Sales by Country (2018-2023) & (K Units)

Table 58. Middle East & Africa Hydraulic Butt Fusion Welding Machines Sales Market Share by Country (2018-2023)

Table 59. Middle East & Africa Hydraulic Butt Fusion Welding Machines Revenue by Country (2018-2023) & (\$ Millions)

Table 60. Middle East & Africa Hydraulic Butt Fusion Welding Machines Revenue Market Share by Country (2018-2023)

Table 61. Middle East & Africa Hydraulic Butt Fusion Welding Machines Sales by Type (2018-2023) & (K Units)

Table 62. Middle East & Africa Hydraulic Butt Fusion Welding Machines Sales by Application (2018-2023) & (K Units)



- Table 63. Key Market Drivers & Growth Opportunities of Hydraulic Butt Fusion Welding Machines
- Table 64. Key Market Challenges & Risks of Hydraulic Butt Fusion Welding Machines
- Table 65. Key Industry Trends of Hydraulic Butt Fusion Welding Machines
- Table 66. Hydraulic Butt Fusion Welding Machines Raw Material
- Table 67. Key Suppliers of Raw Materials
- Table 68. Hydraulic Butt Fusion Welding Machines Distributors List
- Table 69. Hydraulic Butt Fusion Welding Machines Customer List
- Table 70. Global Hydraulic Butt Fusion Welding Machines Sales Forecast by Region (2024-2029) & (K Units)
- Table 71. Global Hydraulic Butt Fusion Welding Machines Revenue Forecast by Region (2024-2029) & (\$ millions)
- Table 72. Americas Hydraulic Butt Fusion Welding Machines Sales Forecast by Country (2024-2029) & (K Units)
- Table 73. Americas Hydraulic Butt Fusion Welding Machines Revenue Forecast by Country (2024-2029) & (\$ millions)
- Table 74. APAC Hydraulic Butt Fusion Welding Machines Sales Forecast by Region (2024-2029) & (K Units)
- Table 75. APAC Hydraulic Butt Fusion Welding Machines Revenue Forecast by Region (2024-2029) & (\$ millions)
- Table 76. Europe Hydraulic Butt Fusion Welding Machines Sales Forecast by Country (2024-2029) & (K Units)
- Table 77. Europe Hydraulic Butt Fusion Welding Machines Revenue Forecast by Country (2024-2029) & (\$ millions)
- Table 78. Middle East & Africa Hydraulic Butt Fusion Welding Machines Sales Forecast by Country (2024-2029) & (K Units)
- Table 79. Middle East & Africa Hydraulic Butt Fusion Welding Machines Revenue Forecast by Country (2024-2029) & (\$ millions)
- Table 80. Global Hydraulic Butt Fusion Welding Machines Sales Forecast by Type (2024-2029) & (K Units)
- Table 81. Global Hydraulic Butt Fusion Welding Machines Revenue Forecast by Type (2024-2029) & (\$ Millions)
- Table 82. Global Hydraulic Butt Fusion Welding Machines Sales Forecast by Application (2024-2029) & (K Units)
- Table 83. Global Hydraulic Butt Fusion Welding Machines Revenue Forecast by Application (2024-2029) & (\$ Millions)
- Table 84. Mcelroy Basic Information, Hydraulic Butt Fusion Welding Machines Manufacturing Base, Sales Area and Its Competitors
- Table 85. Mcelroy Hydraulic Butt Fusion Welding Machines Product Portfolios and



Specifications

Table 86. Mcelroy Hydraulic Butt Fusion Welding Machines Sales (K Units), Revenue (\$ Million), Price (US\$/Unit) and Gross Margin (2018-2023)

Table 87. Mcelroy Main Business

Table 88. Mcelroy Latest Developments

Table 89. Rothenberger Basic Information, Hydraulic Butt Fusion Welding Machines Manufacturing Base, Sales Area and Its Competitors

Table 90. Rothenberger Hydraulic Butt Fusion Welding Machines Product Portfolios and Specifications

Table 91. Rothenberger Hydraulic Butt Fusion Welding Machines Sales (K Units),

Revenue (\$ Million), Price (US\$/Unit) and Gross Margin (2018-2023)

Table 92. Rothenberger Main Business

Table 93. Rothenberger Latest Developments

Table 94. Ritmo Group Basic Information, Hydraulic Butt Fusion Welding Machines Manufacturing Base, Sales Area and Its Competitors

Table 95. Ritmo Group Hydraulic Butt Fusion Welding Machines Product Portfolios and Specifications

Table 96. Ritmo Group Hydraulic Butt Fusion Welding Machines Sales (K Units),

Revenue (\$ Million), Price (US\$/Unit) and Gross Margin (2018-2023)

Table 97. Ritmo Group Main Business

Table 98. Ritmo Group Latest Developments

Table 99. SAURON Basic Information, Hydraulic Butt Fusion Welding Machines Manufacturing Base, Sales Area and Its Competitors

Table 100. SAURON Hydraulic Butt Fusion Welding Machines Product Portfolios and Specifications

Table 101. SAURON Hydraulic Butt Fusion Welding Machines Sales (K Units),

Revenue (\$ Million), Price (US\$/Unit) and Gross Margin (2018-2023)

Table 102. SAURON Main Business

Table 103. SAURON Latest Developments

Table 104. Georg Fischer Piping Systems Basic Information, Hydraulic Butt Fusion

Welding Machines Manufacturing Base, Sales Area and Its Competitors

Table 105. Georg Fischer Piping Systems Hydraulic Butt Fusion Welding Machines Product Portfolios and Specifications

Table 106. Georg Fischer Piping Systems Hydraulic Butt Fusion Welding Machines

Sales (K Units), Revenue (\$ Million), Price (US\$/Unit) and Gross Margin (2018-2023)

Table 107. Georg Fischer Piping Systems Main Business

Table 108. Georg Fischer Piping Systems Latest Developments

Table 109. SINWINCO Basic Information, Hydraulic Butt Fusion Welding Machines Manufacturing Base, Sales Area and Its Competitors



Table 110. SINWINCO Hydraulic Butt Fusion Welding Machines Product Portfolios and Specifications

Table 111. SINWINCO Hydraulic Butt Fusion Welding Machines Sales (K Units),

Revenue (\$ Million), Price (US\$/Unit) and Gross Margin (2018-2023)

Table 112. SINWINCO Main Business

Table 113. SINWINCO Latest Developments

Table 114. Fusion Utilities Basic Information, Hydraulic Butt Fusion Welding Machines Manufacturing Base, Sales Area and Its Competitors

Table 115. Fusion Utilities Hydraulic Butt Fusion Welding Machines Product Portfolios and Specifications

Table 116. Fusion Utilities Hydraulic Butt Fusion Welding Machines Sales (K Units),

Revenue (\$ Million), Price (US\$/Unit) and Gross Margin (2018-2023)

Table 117. Fusion Utilities Main Business

Table 118. Fusion Utilities Latest Developments

Table 119. Hiweld Basic Information, Hydraulic Butt Fusion Welding Machines

Manufacturing Base, Sales Area and Its Competitors

Table 120. Hiweld Hydraulic Butt Fusion Welding Machines Product Portfolios and Specifications

Table 121. Hiweld Hydraulic Butt Fusion Welding Machines Sales (K Units), Revenue (\$ Million), Price (US\$/Unit) and Gross Margin (2018-2023)

Table 122. Hiweld Main Business

Table 123. Hiweld Latest Developments

Table 124. Acuster-Bahisa Basic Information, Hydraulic Butt Fusion Welding Machines Manufacturing Base, Sales Area and Its Competitors

Table 125. Acuster-Bahisa Hydraulic Butt Fusion Welding Machines Product Portfolios and Specifications

Table 126. Acuster-Bahisa Hydraulic Butt Fusion Welding Machines Sales (K Units),

Revenue (\$ Million), Price (US\$/Unit) and Gross Margin (2018-2023)

Table 127. Acuster-Bahisa Main Business

Table 128. Acuster-Bahisa Latest Developments

Table 129. Wuxi Baoda Plastic Welding Equipment Basic Information, Hydraulic Butt

Fusion Welding Machines Manufacturing Base, Sales Area and Its Competitors

Table 130. Wuxi Baoda Plastic Welding Equipment Hydraulic Butt Fusion Welding Machines Product Portfolios and Specifications

Table 131. Wuxi Baoda Plastic Welding Equipment Hydraulic Butt Fusion Welding Machines Sales (K Units), Revenue (\$ Million), Price (US\$/Unit) and Gross Margin (2018-2023)

Table 132. Wuxi Baoda Plastic Welding Equipment Main Business

Table 133. Wuxi Baoda Plastic Welding Equipment Latest Developments



Table 134. Suda Plastic Pipe Machinery Basic Information, Hydraulic Butt Fusion Welding Machines Manufacturing Base, Sales Area and Its Competitors Table 135. Suda Plastic Pipe Machinery Hydraulic Butt Fusion Welding Machines Product Portfolios and Specifications

Table 136. Suda Plastic Pipe Machinery Hydraulic Butt Fusion Welding Machines Sales (K Units), Revenue (\$ Million), Price (US\$/Unit) and Gross Margin (2018-2023)

Table 137. Suda Plastic Pipe Machinery Main Business

Table 138. Suda Plastic Pipe Machinery Latest Developments

Table 139. Zhejiang Chenghong Machinery Basic Information, Hydraulic Butt Fusion Welding Machines Manufacturing Base, Sales Area and Its Competitors

Table 140. Zhejiang Chenghong Machinery Hydraulic Butt Fusion Welding Machines Product Portfolios and Specifications

Table 141. Zhejiang Chenghong Machinery Hydraulic Butt Fusion Welding Machines Sales (K Units), Revenue (\$ Million), Price (US\$/Unit) and Gross Margin (2018-2023)

Table 142. Zhejiang Chenghong Machinery Main Business

Table 143. Zhejiang Chenghong Machinery Latest Developments



List Of Figures

LIST OF FIGURES

- Figure 1. Picture of Hydraulic Butt Fusion Welding Machines
- Figure 2. Hydraulic Butt Fusion Welding Machines Report Years Considered
- Figure 3. Research Objectives
- Figure 4. Research Methodology
- Figure 5. Research Process and Data Source
- Figure 6. Global Hydraulic Butt Fusion Welding Machines Sales Growth Rate 2018-2029 (K Units)
- Figure 7. Global Hydraulic Butt Fusion Welding Machines Revenue Growth Rate 2018-2029 (\$ Millions)
- Figure 8. Hydraulic Butt Fusion Welding Machines Sales by Region (2018, 2022 & 2029) & (\$ Millions)
- Figure 9. Product Picture of Diameter 160 mm
- Figure 10. Product Picture of Diameter 250 mm
- Figure 11. Product Picture of Diameter 315 mm
- Figure 12. Product Picture of Diameter 400 mm
- Figure 13. Product Picture of Diameter 500 mm
- Figure 14. Product Picture of Diameter 630 mm
- Figure 15. Product Picture of Diameter 800 mm
- Figure 16. Product Picture of Others
- Figure 17. Global Hydraulic Butt Fusion Welding Machines Sales Market Share by Type in 2022
- Figure 18. Global Hydraulic Butt Fusion Welding Machines Revenue Market Share by Type (2018-2023)
- Figure 19. Hydraulic Butt Fusion Welding Machines Consumed in Oil & Gas
- Figure 20. Global Hydraulic Butt Fusion Welding Machines Market: Oil & Gas (2018-2023) & (K Units)
- Figure 21. Hydraulic Butt Fusion Welding Machines Consumed in Water Supply
- Figure 22. Global Hydraulic Butt Fusion Welding Machines Market: Water Supply (2018-2023) & (K Units)
- Figure 23. Hydraulic Butt Fusion Welding Machines Consumed in Chemical Industry
- Figure 24. Global Hydraulic Butt Fusion Welding Machines Market: Chemical Industry (2018-2023) & (K Units)
- Figure 25. Hydraulic Butt Fusion Welding Machines Consumed in Mining
- Figure 26. Global Hydraulic Butt Fusion Welding Machines Market: Mining (2018-2023) & (K Units)



- Figure 27. Hydraulic Butt Fusion Welding Machines Consumed in Others
- Figure 28. Global Hydraulic Butt Fusion Welding Machines Market: Others (2018-2023) & (K Units)
- Figure 29. Global Hydraulic Butt Fusion Welding Machines Sales Market Share by Application (2022)
- Figure 30. Global Hydraulic Butt Fusion Welding Machines Revenue Market Share by Application in 2022
- Figure 31. Hydraulic Butt Fusion Welding Machines Sales Market by Company in 2022 (K Units)
- Figure 32. Global Hydraulic Butt Fusion Welding Machines Sales Market Share by Company in 2022
- Figure 33. Hydraulic Butt Fusion Welding Machines Revenue Market by Company in 2022 (\$ Million)
- Figure 34. Global Hydraulic Butt Fusion Welding Machines Revenue Market Share by Company in 2022
- Figure 35. Global Hydraulic Butt Fusion Welding Machines Sales Market Share by Geographic Region (2018-2023)
- Figure 36. Global Hydraulic Butt Fusion Welding Machines Revenue Market Share by Geographic Region in 2022
- Figure 37. Americas Hydraulic Butt Fusion Welding Machines Sales 2018-2023 (K Units)
- Figure 38. Americas Hydraulic Butt Fusion Welding Machines Revenue 2018-2023 (\$ Millions)
- Figure 39. APAC Hydraulic Butt Fusion Welding Machines Sales 2018-2023 (K Units)
- Figure 40. APAC Hydraulic Butt Fusion Welding Machines Revenue 2018-2023 (\$ Millions)
- Figure 41. Europe Hydraulic Butt Fusion Welding Machines Sales 2018-2023 (K Units)
- Figure 42. Europe Hydraulic Butt Fusion Welding Machines Revenue 2018-2023 (\$ Millions)
- Figure 43. Middle East & Africa Hydraulic Butt Fusion Welding Machines Sales 2018-2023 (K Units)
- Figure 44. Middle East & Africa Hydraulic Butt Fusion Welding Machines Revenue 2018-2023 (\$ Millions)
- Figure 45. Americas Hydraulic Butt Fusion Welding Machines Sales Market Share by Country in 2022
- Figure 46. Americas Hydraulic Butt Fusion Welding Machines Revenue Market Share by Country in 2022
- Figure 47. Americas Hydraulic Butt Fusion Welding Machines Sales Market Share by Type (2018-2023)



Figure 48. Americas Hydraulic Butt Fusion Welding Machines Sales Market Share by Application (2018-2023)

Figure 49. United States Hydraulic Butt Fusion Welding Machines Revenue Growth 2018-2023 (\$ Millions)

Figure 50. Canada Hydraulic Butt Fusion Welding Machines Revenue Growth 2018-2023 (\$ Millions)

Figure 51. Mexico Hydraulic Butt Fusion Welding Machines Revenue Growth 2018-2023 (\$ Millions)

Figure 52. Brazil Hydraulic Butt Fusion Welding Machines Revenue Growth 2018-2023 (\$ Millions)

Figure 53. APAC Hydraulic Butt Fusion Welding Machines Sales Market Share by Region in 2022

Figure 54. APAC Hydraulic Butt Fusion Welding Machines Revenue Market Share by Regions in 2022

Figure 55. APAC Hydraulic Butt Fusion Welding Machines Sales Market Share by Type (2018-2023)

Figure 56. APAC Hydraulic Butt Fusion Welding Machines Sales Market Share by Application (2018-2023)

Figure 57. China Hydraulic Butt Fusion Welding Machines Revenue Growth 2018-2023 (\$ Millions)

Figure 58. Japan Hydraulic Butt Fusion Welding Machines Revenue Growth 2018-2023 (\$ Millions)

Figure 59. South Korea Hydraulic Butt Fusion Welding Machines Revenue Growth 2018-2023 (\$ Millions)

Figure 60. Southeast Asia Hydraulic Butt Fusion Welding Machines Revenue Growth 2018-2023 (\$ Millions)

Figure 61. India Hydraulic Butt Fusion Welding Machines Revenue Growth 2018-2023 (\$ Millions)

Figure 62. Australia Hydraulic Butt Fusion Welding Machines Revenue Growth 2018-2023 (\$ Millions)

Figure 63. China Taiwan Hydraulic Butt Fusion Welding Machines Revenue Growth 2018-2023 (\$ Millions)

Figure 64. Europe Hydraulic Butt Fusion Welding Machines Sales Market Share by Country in 2022

Figure 65. Europe Hydraulic Butt Fusion Welding Machines Revenue Market Share by Country in 2022

Figure 66. Europe Hydraulic Butt Fusion Welding Machines Sales Market Share by Type (2018-2023)

Figure 67. Europe Hydraulic Butt Fusion Welding Machines Sales Market Share by



Application (2018-2023)

Figure 68. Germany Hydraulic Butt Fusion Welding Machines Revenue Growth 2018-2023 (\$ Millions)

Figure 69. France Hydraulic Butt Fusion Welding Machines Revenue Growth 2018-2023 (\$ Millions)

Figure 70. UK Hydraulic Butt Fusion Welding Machines Revenue Growth 2018-2023 (\$ Millions)

Figure 71. Italy Hydraulic Butt Fusion Welding Machines Revenue Growth 2018-2023 (\$ Millions)

Figure 72. Russia Hydraulic Butt Fusion Welding Machines Revenue Growth 2018-2023 (\$ Millions)

Figure 73. Middle East & Africa Hydraulic Butt Fusion Welding Machines Sales Market Share by Country in 2022

Figure 74. Middle East & Africa Hydraulic Butt Fusion Welding Machines Revenue Market Share by Country in 2022

Figure 75. Middle East & Africa Hydraulic Butt Fusion Welding Machines Sales Market Share by Type (2018-2023)

Figure 76. Middle East & Africa Hydraulic Butt Fusion Welding Machines Sales Market Share by Application (2018-2023)

Figure 77. Egypt Hydraulic Butt Fusion Welding Machines Revenue Growth 2018-2023 (\$ Millions)

Figure 78. South Africa Hydraulic Butt Fusion Welding Machines Revenue Growth 2018-2023 (\$ Millions)

Figure 79. Israel Hydraulic Butt Fusion Welding Machines Revenue Growth 2018-2023 (\$ Millions)

Figure 80. Turkey Hydraulic Butt Fusion Welding Machines Revenue Growth 2018-2023 (\$ Millions)

Figure 81. GCC Country Hydraulic Butt Fusion Welding Machines Revenue Growth 2018-2023 (\$ Millions)

Figure 82. Manufacturing Cost Structure Analysis of Hydraulic Butt Fusion Welding Machines in 2022

Figure 83. Manufacturing Process Analysis of Hydraulic Butt Fusion Welding Machines

Figure 84. Industry Chain Structure of Hydraulic Butt Fusion Welding Machines

Figure 85. Channels of Distribution

Figure 86. Global Hydraulic Butt Fusion Welding Machines Sales Market Forecast by Region (2024-2029)

Figure 87. Global Hydraulic Butt Fusion Welding Machines Revenue Market Share Forecast by Region (2024-2029)

Figure 88. Global Hydraulic Butt Fusion Welding Machines Sales Market Share



Forecast by Type (2024-2029)

Figure 89. Global Hydraulic Butt Fusion Welding Machines Revenue Market Share Forecast by Type (2024-2029)

Figure 90. Global Hydraulic Butt Fusion Welding Machines Sales Market Share Forecast by Application (2024-2029)

Figure 91. Global Hydraulic Butt Fusion Welding Machines Revenue Market Share Forecast by Application (2024-2029)



I would like to order

Product name: Global Hydraulic Butt Fusion Welding Machines Market Growth 2023-2029

Product link: https://marketpublishers.com/r/G01307965532EN.html

Price: US\$ 3,660.00 (Single User License / Electronic Delivery)

If you want to order Corporate License or Hard Copy, please, contact our Customer

Service:

info@marketpublishers.com

Payment

To pay by Credit Card (Visa, MasterCard, American Express, PayPal), please, click button on product page https://marketpublishers.com/r/G01307965532EN.html

To pay by Wire Transfer, please, fill in your contact details in the form below:

| First name: | |
|---------------|---------------------------|
| Last name: | |
| Email: | |
| Company: | |
| Address: | |
| City: | |
| Zip code: | |
| Country: | |
| Tel: | |
| Fax: | |
| Your message: | |
| | |
| | |
| | |
| | **All fields are required |
| | Custumer signature |
| | |
| | |

Please, note that by ordering from marketpublishers.com you are agreeing to our Terms & Conditions at https://marketpublishers.com/docs/terms.html

To place an order via fax simply print this form, fill in the information below and fax the completed form to +44 20 7900 3970