

Global Hyaluronic Acid Elastomer Market Growth 2024-2030

https://marketpublishers.com/r/G819B1338D51EN.html

Date: June 2024

Pages: 95

Price: US\$ 3,660.00 (Single User License)

ID: G819B1338D51EN

Abstracts

The report requires updating with new data and is sent in 48 hours after order is placed.

According to our LPI (LP Information) latest study, the global Hyaluronic Acid Elastomer market size was valued at US\$ 2322.4 million in 2023. With growing demand in downstream market, the Hyaluronic Acid Elastomer is forecast to a readjusted size of US\$ 3819.3 million by 2030 with a CAGR of 7.4% during review period.

The research report highlights the growth potential of the global Hyaluronic Acid Elastomer market. Hyaluronic Acid Elastomer are expected to show stable growth in the future market. However, product differentiation, reducing costs, and supply chain optimization remain crucial for the widespread adoption of Hyaluronic Acid Elastomer. Market players need to invest in research and development, forge strategic partnerships, and align their offerings with evolving consumer preferences to capitalize on the immense opportunities presented by the Hyaluronic Acid Elastomer market.

Key Features:

The report on Hyaluronic Acid Elastomer market reflects various aspects and provide valuable insights into the industry.

Market Size and Growth: The research report provide an overview of the current size and growth of the Hyaluronic Acid Elastomer market. It may include historical data, market segmentation by Type (e.g., Injection Grade, Cosmetic Grade), and regional breakdowns.

Market Drivers and Challenges: The report can identify and analyse the factors driving



the growth of the Hyaluronic Acid Elastomer market, such as government regulations, environmental concerns, technological advancements, and changing consumer preferences. It can also highlight the challenges faced by the industry, including infrastructure limitations, range anxiety, and high upfront costs.

Competitive Landscape: The research report provides analysis of the competitive landscape within the Hyaluronic Acid Elastomer market. It includes profiles of key players, their market share, strategies, and product offerings. The report can also highlight emerging players and their potential impact on the market.

Technological Developments: The research report can delve into the latest technological developments in the Hyaluronic Acid Elastomer industry. This include advancements in Hyaluronic Acid Elastomer technology, Hyaluronic Acid Elastomer new entrants, Hyaluronic Acid Elastomer new investment, and other innovations that are shaping the future of Hyaluronic Acid Elastomer.

Downstream Procumbent Preference: The report can shed light on customer procumbent behaviour and adoption trends in the Hyaluronic Acid Elastomer market. It includes factors influencing customer 'purchasing decisions, preferences for Hyaluronic Acid Elastomer product.

Government Policies and Incentives: The research report analyse the impact of government policies and incentives on the Hyaluronic Acid Elastomer market. This may include an assessment of regulatory frameworks, subsidies, tax incentives, and other measures aimed at promoting Hyaluronic Acid Elastomer market. The report also evaluates the effectiveness of these policies in driving market growth.

Environmental Impact and Sustainability: The research report assess the environmental impact and sustainability aspects of the Hyaluronic Acid Elastomer market.

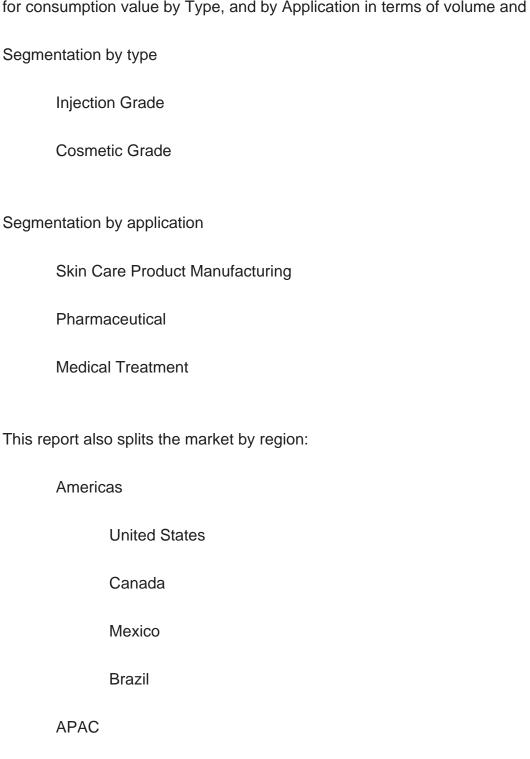
Market Forecasts and Future Outlook: Based on the analysis conducted, the research report provide market forecasts and outlook for the Hyaluronic Acid Elastomer industry. This includes projections of market size, growth rates, regional trends, and predictions on technological advancements and policy developments.

Recommendations and Opportunities: The report conclude with recommendations for industry stakeholders, policymakers, and investors. It highlights potential opportunities for market players to capitalize on emerging trends, overcome challenges, and contribute to the growth and development of the Hyaluronic Acid Elastomer market.



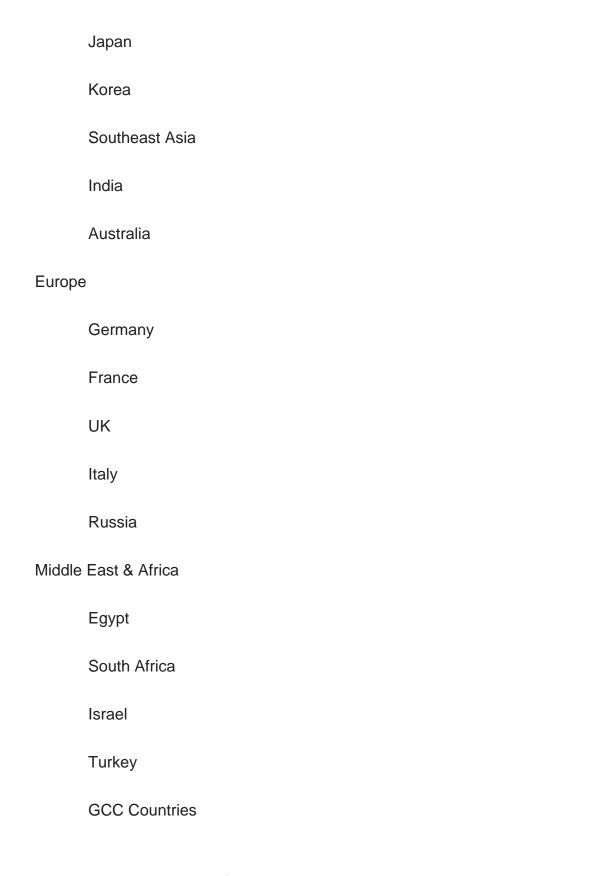
Market Segmentation:

Hyaluronic Acid Elastomer market is split by Type and by Application. For the period 2019-2030, the growth among segments provides accurate calculations and forecasts for consumption value by Type, and by Application in terms of volume and value.



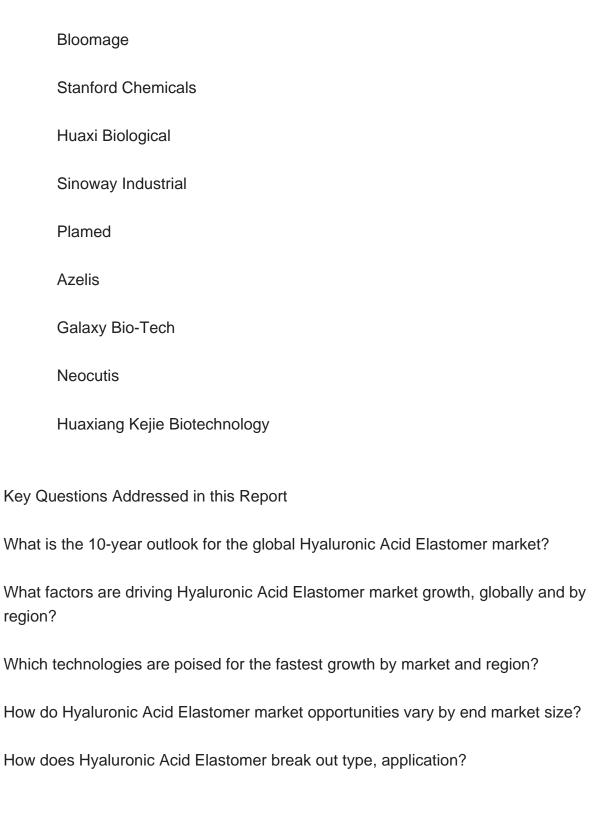
China





The below companies that are profiled have been selected based on inputs gathered from primary experts and analyzing the company's coverage, product portfolio, its market penetration.







Contents

1 SCOPE OF THE REPORT

- 1.1 Market Introduction
- 1.2 Years Considered
- 1.3 Research Objectives
- 1.4 Market Research Methodology
- 1.5 Research Process and Data Source
- 1.6 Economic Indicators
- 1.7 Currency Considered
- 1.8 Market Estimation Caveats

2 EXECUTIVE SUMMARY

- 2.1 World Market Overview
 - 2.1.1 Global Hyaluronic Acid Elastomer Annual Sales 2019-2030
- 2.1.2 World Current & Future Analysis for Hyaluronic Acid Elastomer by Geographic Region, 2019, 2023 & 2030
- 2.1.3 World Current & Future Analysis for Hyaluronic Acid Elastomer by Country/Region, 2019, 2023 & 2030
- 2.2 Hyaluronic Acid Elastomer Segment by Type
 - 2.2.1 Injection Grade
 - 2.2.2 Cosmetic Grade
- 2.3 Hyaluronic Acid Elastomer Sales by Type
 - 2.3.1 Global Hyaluronic Acid Elastomer Sales Market Share by Type (2019-2024)
- 2.3.2 Global Hyaluronic Acid Elastomer Revenue and Market Share by Type (2019-2024)
- 2.3.3 Global Hyaluronic Acid Elastomer Sale Price by Type (2019-2024)
- 2.4 Hyaluronic Acid Elastomer Segment by Application
 - 2.4.1 Skin Care Product Manufacturing
 - 2.4.2 Pharmaceutical
 - 2.4.3 Medical Treatment
- 2.5 Hyaluronic Acid Elastomer Sales by Application
- 2.5.1 Global Hyaluronic Acid Elastomer Sale Market Share by Application (2019-2024)
- 2.5.2 Global Hyaluronic Acid Elastomer Revenue and Market Share by Application (2019-2024)
 - 2.5.3 Global Hyaluronic Acid Elastomer Sale Price by Application (2019-2024)



3 GLOBAL HYALURONIC ACID ELASTOMER BY COMPANY

- 3.1 Global Hyaluronic Acid Elastomer Breakdown Data by Company
 - 3.1.1 Global Hyaluronic Acid Elastomer Annual Sales by Company (2019-2024)
 - 3.1.2 Global Hyaluronic Acid Elastomer Sales Market Share by Company (2019-2024)
- 3.2 Global Hyaluronic Acid Elastomer Annual Revenue by Company (2019-2024)
 - 3.2.1 Global Hyaluronic Acid Elastomer Revenue by Company (2019-2024)
- 3.2.2 Global Hyaluronic Acid Elastomer Revenue Market Share by Company (2019-2024)
- 3.3 Global Hyaluronic Acid Elastomer Sale Price by Company
- 3.4 Key Manufacturers Hyaluronic Acid Elastomer Producing Area Distribution, Sales Area, Product Type
 - 3.4.1 Key Manufacturers Hyaluronic Acid Elastomer Product Location Distribution
 - 3.4.2 Players Hyaluronic Acid Elastomer Products Offered
- 3.5 Market Concentration Rate Analysis
 - 3.5.1 Competition Landscape Analysis
 - 3.5.2 Concentration Ratio (CR3, CR5 and CR10) & (2019-2024)
- 3.6 New Products and Potential Entrants
- 3.7 Mergers & Acquisitions, Expansion

4 WORLD HISTORIC REVIEW FOR HYALURONIC ACID ELASTOMER BY GEOGRAPHIC REGION

- 4.1 World Historic Hyaluronic Acid Elastomer Market Size by Geographic Region (2019-2024)
- 4.1.1 Global Hyaluronic Acid Elastomer Annual Sales by Geographic Region (2019-2024)
- 4.1.2 Global Hyaluronic Acid Elastomer Annual Revenue by Geographic Region (2019-2024)
- 4.2 World Historic Hyaluronic Acid Elastomer Market Size by Country/Region (2019-2024)
 - 4.2.1 Global Hyaluronic Acid Elastomer Annual Sales by Country/Region (2019-2024)
- 4.2.2 Global Hyaluronic Acid Elastomer Annual Revenue by Country/Region (2019-2024)
- 4.3 Americas Hyaluronic Acid Elastomer Sales Growth
- 4.4 APAC Hyaluronic Acid Elastomer Sales Growth
- 4.5 Europe Hyaluronic Acid Elastomer Sales Growth
- 4.6 Middle East & Africa Hyaluronic Acid Elastomer Sales Growth



5 AMERICAS

- 5.1 Americas Hyaluronic Acid Elastomer Sales by Country
 - 5.1.1 Americas Hyaluronic Acid Elastomer Sales by Country (2019-2024)
 - 5.1.2 Americas Hyaluronic Acid Elastomer Revenue by Country (2019-2024)
- 5.2 Americas Hyaluronic Acid Elastomer Sales by Type
- 5.3 Americas Hyaluronic Acid Elastomer Sales by Application
- 5.4 United States
- 5.5 Canada
- 5.6 Mexico
- 5.7 Brazil

6 APAC

- 6.1 APAC Hyaluronic Acid Elastomer Sales by Region
 - 6.1.1 APAC Hyaluronic Acid Elastomer Sales by Region (2019-2024)
 - 6.1.2 APAC Hyaluronic Acid Elastomer Revenue by Region (2019-2024)
- 6.2 APAC Hyaluronic Acid Elastomer Sales by Type
- 6.3 APAC Hyaluronic Acid Elastomer Sales by Application
- 6.4 China
- 6.5 Japan
- 6.6 South Korea
- 6.7 Southeast Asia
- 6.8 India
- 6.9 Australia
- 6.10 China Taiwan

7 EUROPE

- 7.1 Europe Hyaluronic Acid Elastomer by Country
- 7.1.1 Europe Hyaluronic Acid Elastomer Sales by Country (2019-2024)
- 7.1.2 Europe Hyaluronic Acid Elastomer Revenue by Country (2019-2024)
- 7.2 Europe Hyaluronic Acid Elastomer Sales by Type
- 7.3 Europe Hyaluronic Acid Elastomer Sales by Application
- 7.4 Germany
- 7.5 France
- 7.6 UK
- 7.7 Italy
- 7.8 Russia



8 MIDDLE EAST & AFRICA

- 8.1 Middle East & Africa Hyaluronic Acid Elastomer by Country
 - 8.1.1 Middle East & Africa Hyaluronic Acid Elastomer Sales by Country (2019-2024)
- 8.1.2 Middle East & Africa Hyaluronic Acid Elastomer Revenue by Country (2019-2024)
- 8.2 Middle East & Africa Hyaluronic Acid Elastomer Sales by Type
- 8.3 Middle East & Africa Hyaluronic Acid Elastomer Sales by Application
- 8.4 Egypt
- 8.5 South Africa
- 8.6 Israel
- 8.7 Turkey
- 8.8 GCC Countries

9 MARKET DRIVERS, CHALLENGES AND TRENDS

- 9.1 Market Drivers & Growth Opportunities
- 9.2 Market Challenges & Risks
- 9.3 Industry Trends

10 MANUFACTURING COST STRUCTURE ANALYSIS

- 10.1 Raw Material and Suppliers
- 10.2 Manufacturing Cost Structure Analysis of Hyaluronic Acid Elastomer
- 10.3 Manufacturing Process Analysis of Hyaluronic Acid Elastomer
- 10.4 Industry Chain Structure of Hyaluronic Acid Elastomer

11 MARKETING, DISTRIBUTORS AND CUSTOMER

- 11.1 Sales Channel
 - 11.1.1 Direct Channels
 - 11.1.2 Indirect Channels
- 11.2 Hyaluronic Acid Elastomer Distributors
- 11.3 Hyaluronic Acid Elastomer Customer

12 WORLD FORECAST REVIEW FOR HYALURONIC ACID ELASTOMER BY GEOGRAPHIC REGION



- 12.1 Global Hyaluronic Acid Elastomer Market Size Forecast by Region
 - 12.1.1 Global Hyaluronic Acid Elastomer Forecast by Region (2025-2030)
- 12.1.2 Global Hyaluronic Acid Elastomer Annual Revenue Forecast by Region (2025-2030)
- 12.2 Americas Forecast by Country
- 12.3 APAC Forecast by Region
- 12.4 Europe Forecast by Country
- 12.5 Middle East & Africa Forecast by Country
- 12.6 Global Hyaluronic Acid Elastomer Forecast by Type
- 12.7 Global Hyaluronic Acid Elastomer Forecast by Application

13 KEY PLAYERS ANALYSIS

- 13.1 Bloomage
 - 13.1.1 Bloomage Company Information
- 13.1.2 Bloomage Hyaluronic Acid Elastomer Product Portfolios and Specifications
- 13.1.3 Bloomage Hyaluronic Acid Elastomer Sales, Revenue, Price and Gross Margin (2019-2024)
 - 13.1.4 Bloomage Main Business Overview
 - 13.1.5 Bloomage Latest Developments
- 13.2 Stanford Chemicals
 - 13.2.1 Stanford Chemicals Company Information
- 13.2.2 Stanford Chemicals Hyaluronic Acid Elastomer Product Portfolios and **Specifications**
- 13.2.3 Stanford Chemicals Hyaluronic Acid Elastomer Sales, Revenue, Price and Gross Margin (2019-2024)
 - 13.2.4 Stanford Chemicals Main Business Overview
 - 13.2.5 Stanford Chemicals Latest Developments
- 13.3 Huaxi Biological
 - 13.3.1 Huaxi Biological Company Information
- 13.3.2 Huaxi Biological Hyaluronic Acid Elastomer Product Portfolios and **Specifications**
- 13.3.3 Huaxi Biological Hyaluronic Acid Elastomer Sales, Revenue, Price and Gross Margin (2019-2024)
 - 13.3.4 Huaxi Biological Main Business Overview
 - 13.3.5 Huaxi Biological Latest Developments
- 13.4 Sinoway Industrial
- 13.4.1 Sinoway Industrial Company Information
- 13.4.2 Sinoway Industrial Hyaluronic Acid Elastomer Product Portfolios and



Specifications

- 13.4.3 Sinoway Industrial Hyaluronic Acid Elastomer Sales, Revenue, Price and Gross Margin (2019-2024)
 - 13.4.4 Sinoway Industrial Main Business Overview
 - 13.4.5 Sinoway Industrial Latest Developments
- 13.5 Plamed
 - 13.5.1 Plamed Company Information
 - 13.5.2 Plamed Hyaluronic Acid Elastomer Product Portfolios and Specifications
- 13.5.3 Plamed Hyaluronic Acid Elastomer Sales, Revenue, Price and Gross Margin (2019-2024)
 - 13.5.4 Plamed Main Business Overview
 - 13.5.5 Plamed Latest Developments
- 13.6 Azelis
 - 13.6.1 Azelis Company Information
 - 13.6.2 Azelis Hyaluronic Acid Elastomer Product Portfolios and Specifications
- 13.6.3 Azelis Hyaluronic Acid Elastomer Sales, Revenue, Price and Gross Margin (2019-2024)
 - 13.6.4 Azelis Main Business Overview
 - 13.6.5 Azelis Latest Developments
- 13.7 Galaxy Bio-Tech
 - 13.7.1 Galaxy Bio-Tech Company Information
- 13.7.2 Galaxy Bio-Tech Hyaluronic Acid Elastomer Product Portfolios and Specifications
- 13.7.3 Galaxy Bio-Tech Hyaluronic Acid Elastomer Sales, Revenue, Price and Gross Margin (2019-2024)
 - 13.7.4 Galaxy Bio-Tech Main Business Overview
 - 13.7.5 Galaxy Bio-Tech Latest Developments
- 13.8 Neocutis
 - 13.8.1 Neocutis Company Information
 - 13.8.2 Neocutis Hyaluronic Acid Elastomer Product Portfolios and Specifications
- 13.8.3 Neocutis Hyaluronic Acid Elastomer Sales, Revenue, Price and Gross Margin (2019-2024)
 - 13.8.4 Neocutis Main Business Overview
 - 13.8.5 Neocutis Latest Developments
- 13.9 Huaxiang Kejie Biotechnology
 - 13.9.1 Huaxiang Kejie Biotechnology Company Information
- 13.9.2 Huaxiang Kejie Biotechnology Hyaluronic Acid Elastomer Product Portfolios and Specifications
 - 13.9.3 Huaxiang Kejie Biotechnology Hyaluronic Acid Elastomer Sales, Revenue,



Price and Gross Margin (2019-2024)
13.9.4 Huaxiang Kejie Biotechnology Main Business Overview
13.9.5 Huaxiang Kejie Biotechnology Latest Developments

14 RESEARCH FINDINGS AND CONCLUSION



List Of Tables

LIST OF TABLES

- Table 1. Hyaluronic Acid Elastomer Annual Sales CAGR by Geographic Region (2019, 2023 & 2030) & (\$ millions)
- Table 2. Hyaluronic Acid Elastomer Annual Sales CAGR by Country/Region (2019, 2023 & 2030) & (\$ millions)
- Table 3. Major Players of Injection Grade
- Table 4. Major Players of Cosmetic Grade
- Table 5. Global Hyaluronic Acid Elastomer Sales by Type (2019-2024) & (Tons)
- Table 6. Global Hyaluronic Acid Elastomer Sales Market Share by Type (2019-2024)
- Table 7. Global Hyaluronic Acid Elastomer Revenue by Type (2019-2024) & (\$ million)
- Table 8. Global Hyaluronic Acid Elastomer Revenue Market Share by Type (2019-2024)
- Table 9. Global Hyaluronic Acid Elastomer Sale Price by Type (2019-2024) & (US\$/Ton)
- Table 10. Global Hyaluronic Acid Elastomer Sales by Application (2019-2024) & (Tons)
- Table 11. Global Hyaluronic Acid Elastomer Sales Market Share by Application (2019-2024)
- Table 12. Global Hyaluronic Acid Elastomer Revenue by Application (2019-2024)
- Table 13. Global Hyaluronic Acid Elastomer Revenue Market Share by Application (2019-2024)
- Table 14. Global Hyaluronic Acid Elastomer Sale Price by Application (2019-2024) & (US\$/Ton)
- Table 15. Global Hyaluronic Acid Elastomer Sales by Company (2019-2024) & (Tons)
- Table 16. Global Hyaluronic Acid Elastomer Sales Market Share by Company (2019-2024)
- Table 17. Global Hyaluronic Acid Elastomer Revenue by Company (2019-2024) (\$ Millions)
- Table 18. Global Hyaluronic Acid Elastomer Revenue Market Share by Company (2019-2024)
- Table 19. Global Hyaluronic Acid Elastomer Sale Price by Company (2019-2024) & (US\$/Ton)
- Table 20. Key Manufacturers Hyaluronic Acid Elastomer Producing Area Distribution and Sales Area
- Table 21. Players Hyaluronic Acid Elastomer Products Offered
- Table 22. Hyaluronic Acid Elastomer Concentration Ratio (CR3, CR5 and CR10) & (2019-2024)
- Table 23. New Products and Potential Entrants



- Table 24. Mergers & Acquisitions, Expansion
- Table 25. Global Hyaluronic Acid Elastomer Sales by Geographic Region (2019-2024) & (Tons)
- Table 26. Global Hyaluronic Acid Elastomer Sales Market Share Geographic Region (2019-2024)
- Table 27. Global Hyaluronic Acid Elastomer Revenue by Geographic Region (2019-2024) & (\$ millions)
- Table 28. Global Hyaluronic Acid Elastomer Revenue Market Share by Geographic Region (2019-2024)
- Table 29. Global Hyaluronic Acid Elastomer Sales by Country/Region (2019-2024) & (Tons)
- Table 30. Global Hyaluronic Acid Elastomer Sales Market Share by Country/Region (2019-2024)
- Table 31. Global Hyaluronic Acid Elastomer Revenue by Country/Region (2019-2024) & (\$ millions)
- Table 32. Global Hyaluronic Acid Elastomer Revenue Market Share by Country/Region (2019-2024)
- Table 33. Americas Hyaluronic Acid Elastomer Sales by Country (2019-2024) & (Tons)
- Table 34. Americas Hyaluronic Acid Elastomer Sales Market Share by Country (2019-2024)
- Table 35. Americas Hyaluronic Acid Elastomer Revenue by Country (2019-2024) & (\$ Millions)
- Table 36. Americas Hyaluronic Acid Elastomer Revenue Market Share by Country (2019-2024)
- Table 37. Americas Hyaluronic Acid Elastomer Sales by Type (2019-2024) & (Tons)
- Table 38. Americas Hyaluronic Acid Elastomer Sales by Application (2019-2024) & (Tons)
- Table 39. APAC Hyaluronic Acid Elastomer Sales by Region (2019-2024) & (Tons)
- Table 40. APAC Hyaluronic Acid Elastomer Sales Market Share by Region (2019-2024)
- Table 41. APAC Hyaluronic Acid Elastomer Revenue by Region (2019-2024) & (\$ Millions)
- Table 42. APAC Hyaluronic Acid Elastomer Revenue Market Share by Region (2019-2024)
- Table 43. APAC Hyaluronic Acid Elastomer Sales by Type (2019-2024) & (Tons)
- Table 44. APAC Hyaluronic Acid Elastomer Sales by Application (2019-2024) & (Tons)
- Table 45. Europe Hyaluronic Acid Elastomer Sales by Country (2019-2024) & (Tons)
- Table 46. Europe Hyaluronic Acid Elastomer Sales Market Share by Country (2019-2024)
- Table 47. Europe Hyaluronic Acid Elastomer Revenue by Country (2019-2024) & (\$



Millions)

Table 48. Europe Hyaluronic Acid Elastomer Revenue Market Share by Country (2019-2024)

Table 49. Europe Hyaluronic Acid Elastomer Sales by Type (2019-2024) & (Tons)

Table 50. Europe Hyaluronic Acid Elastomer Sales by Application (2019-2024) & (Tons)

Table 51. Middle East & Africa Hyaluronic Acid Elastomer Sales by Country (2019-2024) & (Tons)

Table 52. Middle East & Africa Hyaluronic Acid Elastomer Sales Market Share by Country (2019-2024)

Table 53. Middle East & Africa Hyaluronic Acid Elastomer Revenue by Country (2019-2024) & (\$ Millions)

Table 54. Middle East & Africa Hyaluronic Acid Elastomer Revenue Market Share by Country (2019-2024)

Table 55. Middle East & Africa Hyaluronic Acid Elastomer Sales by Type (2019-2024) & (Tons)

Table 56. Middle East & Africa Hyaluronic Acid Elastomer Sales by Application (2019-2024) & (Tons)

Table 57. Key Market Drivers & Growth Opportunities of Hyaluronic Acid Elastomer

Table 58. Key Market Challenges & Risks of Hyaluronic Acid Elastomer

Table 59. Key Industry Trends of Hyaluronic Acid Elastomer

Table 60. Hyaluronic Acid Elastomer Raw Material

Table 61. Key Suppliers of Raw Materials

Table 62. Hyaluronic Acid Elastomer Distributors List

Table 63. Hyaluronic Acid Elastomer Customer List

Table 64. Global Hyaluronic Acid Elastomer Sales Forecast by Region (2025-2030) & (Tons)

Table 65. Global Hyaluronic Acid Elastomer Revenue Forecast by Region (2025-2030) & (\$ millions)

Table 66. Americas Hyaluronic Acid Elastomer Sales Forecast by Country (2025-2030) & (Tons)

Table 67. Americas Hyaluronic Acid Elastomer Revenue Forecast by Country (2025-2030) & (\$ millions)

Table 68. APAC Hyaluronic Acid Elastomer Sales Forecast by Region (2025-2030) & (Tons)

Table 69. APAC Hyaluronic Acid Elastomer Revenue Forecast by Region (2025-2030) & (\$ millions)

Table 70. Europe Hyaluronic Acid Elastomer Sales Forecast by Country (2025-2030) & (Tons)

Table 71. Europe Hyaluronic Acid Elastomer Revenue Forecast by Country (2025-2030)



& (\$ millions)

Table 72. Middle East & Africa Hyaluronic Acid Elastomer Sales Forecast by Country (2025-2030) & (Tons)

Table 73. Middle East & Africa Hyaluronic Acid Elastomer Revenue Forecast by Country (2025-2030) & (\$ millions)

Table 74. Global Hyaluronic Acid Elastomer Sales Forecast by Type (2025-2030) & (Tons)

Table 75. Global Hyaluronic Acid Elastomer Revenue Forecast by Type (2025-2030) & (\$ Millions)

Table 76. Global Hyaluronic Acid Elastomer Sales Forecast by Application (2025-2030) & (Tons)

Table 77. Global Hyaluronic Acid Elastomer Revenue Forecast by Application (2025-2030) & (\$ Millions)

Table 78. Bloomage Basic Information, Hyaluronic Acid Elastomer Manufacturing Base, Sales Area and Its Competitors

Table 79. Bloomage Hyaluronic Acid Elastomer Product Portfolios and Specifications

Table 80. Bloomage Hyaluronic Acid Elastomer Sales (Tons), Revenue (\$ Million), Price (US\$/Ton) and Gross Margin (2019-2024)

Table 81. Bloomage Main Business

Table 82. Bloomage Latest Developments

Table 83. Stanford Chemicals Basic Information, Hyaluronic Acid Elastomer

Manufacturing Base, Sales Area and Its Competitors

Table 84. Stanford Chemicals Hyaluronic Acid Elastomer Product Portfolios and Specifications

Table 85. Stanford Chemicals Hyaluronic Acid Elastomer Sales (Tons), Revenue (\$ Million), Price (US\$/Ton) and Gross Margin (2019-2024)

Table 86. Stanford Chemicals Main Business

Table 87. Stanford Chemicals Latest Developments

Table 88. Huaxi Biological Basic Information, Hyaluronic Acid Elastomer Manufacturing Base, Sales Area and Its Competitors

Table 89. Huaxi Biological Hyaluronic Acid Elastomer Product Portfolios and Specifications

Table 90. Huaxi Biological Hyaluronic Acid Elastomer Sales (Tons), Revenue (\$ Million), Price (US\$/Ton) and Gross Margin (2019-2024)

Table 91. Huaxi Biological Main Business

Table 92. Huaxi Biological Latest Developments

Table 93. Sinoway Industrial Basic Information, Hyaluronic Acid Elastomer

Manufacturing Base, Sales Area and Its Competitors

Table 94. Sinoway Industrial Hyaluronic Acid Elastomer Product Portfolios and



Specifications

Table 95. Sinoway Industrial Hyaluronic Acid Elastomer Sales (Tons), Revenue (\$

Million), Price (US\$/Ton) and Gross Margin (2019-2024)

Table 96. Sinoway Industrial Main Business

Table 97. Sinoway Industrial Latest Developments

Table 98. Plamed Basic Information, Hyaluronic Acid Elastomer Manufacturing Base,

Sales Area and Its Competitors

Table 99. Plamed Hyaluronic Acid Elastomer Product Portfolios and Specifications

Table 100. Plamed Hyaluronic Acid Elastomer Sales (Tons), Revenue (\$ Million), Price

(US\$/Ton) and Gross Margin (2019-2024)

Table 101. Plamed Main Business

Table 102. Plamed Latest Developments

Table 103. Azelis Basic Information, Hyaluronic Acid Elastomer Manufacturing Base,

Sales Area and Its Competitors

Table 104. Azelis Hyaluronic Acid Elastomer Product Portfolios and Specifications

Table 105. Azelis Hyaluronic Acid Elastomer Sales (Tons), Revenue (\$ Million), Price

(US\$/Ton) and Gross Margin (2019-2024)

Table 106. Azelis Main Business

Table 107. Azelis Latest Developments

Table 108. Galaxy Bio-Tech Basic Information, Hyaluronic Acid Elastomer

Manufacturing Base, Sales Area and Its Competitors

Table 109. Galaxy Bio-Tech Hyaluronic Acid Elastomer Product Portfolios and

Specifications

Table 110. Galaxy Bio-Tech Hyaluronic Acid Elastomer Sales (Tons), Revenue (\$

Million), Price (US\$/Ton) and Gross Margin (2019-2024)

Table 111. Galaxy Bio-Tech Main Business

Table 112. Galaxy Bio-Tech Latest Developments

Table 113. Neocutis Basic Information, Hyaluronic Acid Elastomer Manufacturing Base,

Sales Area and Its Competitors

Table 114. Neocutis Hyaluronic Acid Elastomer Product Portfolios and Specifications

Table 115. Neocutis Hyaluronic Acid Elastomer Sales (Tons), Revenue (\$ Million), Price

(US\$/Ton) and Gross Margin (2019-2024)

Table 116. Neocutis Main Business

Table 117. Neocutis Latest Developments

Table 118. Huaxiang Kejie Biotechnology Basic Information, Hyaluronic Acid Elastomer

Manufacturing Base, Sales Area and Its Competitors

Table 119. Huaxiang Kejie Biotechnology Hyaluronic Acid Elastomer Product Portfolios

and Specifications

Table 120. Huaxiang Kejie Biotechnology Hyaluronic Acid Elastomer Sales (Tons),



Revenue (\$ Million), Price (US\$/Ton) and Gross Margin (2019-2024)

Table 121. Huaxiang Kejie Biotechnology Main Business

Table 122. Huaxiang Kejie Biotechnology Latest Developments



List Of Figures

LIST OF FIGURES

- Figure 1. Picture of Hyaluronic Acid Elastomer
- Figure 2. Hyaluronic Acid Elastomer Report Years Considered
- Figure 3. Research Objectives
- Figure 4. Research Methodology
- Figure 5. Research Process and Data Source
- Figure 6. Global Hyaluronic Acid Elastomer Sales Growth Rate 2019-2030 (Tons)
- Figure 7. Global Hyaluronic Acid Elastomer Revenue Growth Rate 2019-2030 (\$ Millions)
- Figure 8. Hyaluronic Acid Elastomer Sales by Region (2019, 2023 & 2030) & (\$ Millions)
- Figure 9. Product Picture of Injection Grade
- Figure 10. Product Picture of Cosmetic Grade
- Figure 11. Global Hyaluronic Acid Elastomer Sales Market Share by Type in 2023
- Figure 12. Global Hyaluronic Acid Elastomer Revenue Market Share by Type (2019-2024)
- Figure 13. Hyaluronic Acid Elastomer Consumed in Skin Care Product Manufacturing
- Figure 14. Global Hyaluronic Acid Elastomer Market: Skin Care Product Manufacturing (2019-2024) & (Tons)
- Figure 15. Hyaluronic Acid Elastomer Consumed in Pharmaceutical
- Figure 16. Global Hyaluronic Acid Elastomer Market: Pharmaceutical (2019-2024) & (Tons)
- Figure 17. Hyaluronic Acid Elastomer Consumed in Medical Treatment
- Figure 18. Global Hyaluronic Acid Elastomer Market: Medical Treatment (2019-2024) & (Tons)
- Figure 19. Global Hyaluronic Acid Elastomer Sales Market Share by Application (2023)
- Figure 20. Global Hyaluronic Acid Elastomer Revenue Market Share by Application in 2023
- Figure 21. Hyaluronic Acid Elastomer Sales Market by Company in 2023 (Tons)
- Figure 22. Global Hyaluronic Acid Elastomer Sales Market Share by Company in 2023
- Figure 23. Hyaluronic Acid Elastomer Revenue Market by Company in 2023 (\$ Million)
- Figure 24. Global Hyaluronic Acid Elastomer Revenue Market Share by Company in 2023
- Figure 25. Global Hyaluronic Acid Elastomer Sales Market Share by Geographic Region (2019-2024)
- Figure 26. Global Hyaluronic Acid Elastomer Revenue Market Share by Geographic Region in 2023



- Figure 27. Americas Hyaluronic Acid Elastomer Sales 2019-2024 (Tons)
- Figure 28. Americas Hyaluronic Acid Elastomer Revenue 2019-2024 (\$ Millions)
- Figure 29. APAC Hyaluronic Acid Elastomer Sales 2019-2024 (Tons)
- Figure 30. APAC Hyaluronic Acid Elastomer Revenue 2019-2024 (\$ Millions)
- Figure 31. Europe Hyaluronic Acid Elastomer Sales 2019-2024 (Tons)
- Figure 32. Europe Hyaluronic Acid Elastomer Revenue 2019-2024 (\$ Millions)
- Figure 33. Middle East & Africa Hyaluronic Acid Elastomer Sales 2019-2024 (Tons)
- Figure 34. Middle East & Africa Hyaluronic Acid Elastomer Revenue 2019-2024 (\$ Millions)
- Figure 35. Americas Hyaluronic Acid Elastomer Sales Market Share by Country in 2023
- Figure 36. Americas Hyaluronic Acid Elastomer Revenue Market Share by Country in 2023
- Figure 37. Americas Hyaluronic Acid Elastomer Sales Market Share by Type (2019-2024)
- Figure 38. Americas Hyaluronic Acid Elastomer Sales Market Share by Application (2019-2024)
- Figure 39. United States Hyaluronic Acid Elastomer Revenue Growth 2019-2024 (\$ Millions)
- Figure 40. Canada Hyaluronic Acid Elastomer Revenue Growth 2019-2024 (\$ Millions)
- Figure 41. Mexico Hyaluronic Acid Elastomer Revenue Growth 2019-2024 (\$ Millions)
- Figure 42. Brazil Hyaluronic Acid Elastomer Revenue Growth 2019-2024 (\$ Millions)
- Figure 43. APAC Hyaluronic Acid Elastomer Sales Market Share by Region in 2023
- Figure 44. APAC Hyaluronic Acid Elastomer Revenue Market Share by Regions in 2023
- Figure 45. APAC Hyaluronic Acid Elastomer Sales Market Share by Type (2019-2024)
- Figure 46. APAC Hyaluronic Acid Elastomer Sales Market Share by Application (2019-2024)
- Figure 47. China Hyaluronic Acid Elastomer Revenue Growth 2019-2024 (\$ Millions)
- Figure 48. Japan Hyaluronic Acid Elastomer Revenue Growth 2019-2024 (\$ Millions)
- Figure 49. South Korea Hyaluronic Acid Elastomer Revenue Growth 2019-2024 (\$ Millions)
- Figure 50. Southeast Asia Hyaluronic Acid Elastomer Revenue Growth 2019-2024 (\$ Millions)
- Figure 51. India Hyaluronic Acid Elastomer Revenue Growth 2019-2024 (\$ Millions)
- Figure 52. Australia Hyaluronic Acid Elastomer Revenue Growth 2019-2024 (\$ Millions)
- Figure 53. China Taiwan Hyaluronic Acid Elastomer Revenue Growth 2019-2024 (\$ Millions)
- Figure 54. Europe Hyaluronic Acid Elastomer Sales Market Share by Country in 2023
- Figure 55. Europe Hyaluronic Acid Elastomer Revenue Market Share by Country in 2023



- Figure 56. Europe Hyaluronic Acid Elastomer Sales Market Share by Type (2019-2024)
- Figure 57. Europe Hyaluronic Acid Elastomer Sales Market Share by Application (2019-2024)
- Figure 58. Germany Hyaluronic Acid Elastomer Revenue Growth 2019-2024 (\$ Millions)
- Figure 59. France Hyaluronic Acid Elastomer Revenue Growth 2019-2024 (\$ Millions)
- Figure 60. UK Hyaluronic Acid Elastomer Revenue Growth 2019-2024 (\$ Millions)
- Figure 61. Italy Hyaluronic Acid Elastomer Revenue Growth 2019-2024 (\$ Millions)
- Figure 62. Russia Hyaluronic Acid Elastomer Revenue Growth 2019-2024 (\$ Millions)
- Figure 63. Middle East & Africa Hyaluronic Acid Elastomer Sales Market Share by Country in 2023
- Figure 64. Middle East & Africa Hyaluronic Acid Elastomer Revenue Market Share by Country in 2023
- Figure 65. Middle East & Africa Hyaluronic Acid Elastomer Sales Market Share by Type (2019-2024)
- Figure 66. Middle East & Africa Hyaluronic Acid Elastomer Sales Market Share by Application (2019-2024)
- Figure 67. Egypt Hyaluronic Acid Elastomer Revenue Growth 2019-2024 (\$ Millions)
- Figure 68. South Africa Hyaluronic Acid Elastomer Revenue Growth 2019-2024 (\$ Millions)
- Figure 69. Israel Hyaluronic Acid Elastomer Revenue Growth 2019-2024 (\$ Millions)
- Figure 70. Turkey Hyaluronic Acid Elastomer Revenue Growth 2019-2024 (\$ Millions)
- Figure 71. GCC Country Hyaluronic Acid Elastomer Revenue Growth 2019-2024 (\$ Millions)
- Figure 72. Manufacturing Cost Structure Analysis of Hyaluronic Acid Elastomer in 2023
- Figure 73. Manufacturing Process Analysis of Hyaluronic Acid Elastomer
- Figure 74. Industry Chain Structure of Hyaluronic Acid Elastomer
- Figure 75. Channels of Distribution
- Figure 76. Global Hyaluronic Acid Elastomer Sales Market Forecast by Region (2025-2030)
- Figure 77. Global Hyaluronic Acid Elastomer Revenue Market Share Forecast by Region (2025-2030)
- Figure 78. Global Hyaluronic Acid Elastomer Sales Market Share Forecast by Type (2025-2030)
- Figure 79. Global Hyaluronic Acid Elastomer Revenue Market Share Forecast by Type (2025-2030)
- Figure 80. Global Hyaluronic Acid Elastomer Sales Market Share Forecast by Application (2025-2030)
- Figure 81. Global Hyaluronic Acid Elastomer Revenue Market Share Forecast by Application (2025-2030)



I would like to order

Product name: Global Hyaluronic Acid Elastomer Market Growth 2024-2030

Product link: https://marketpublishers.com/r/G819B1338D51EN.html

Price: US\$ 3,660.00 (Single User License / Electronic Delivery)

If you want to order Corporate License or Hard Copy, please, contact our Customer

Service:

info@marketpublishers.com

Payment

To pay by Credit Card (Visa, MasterCard, American Express, PayPal), please, click button on product page https://marketpublishers.com/r/G819B1338D51EN.html

To pay by Wire Transfer, please, fill in your contact details in the form below:

First name:		
Last name:		
Email:		
Company:		
Address:		
City:		
Zip code:		
Country:		
Tel:		
Fax:		
Your message:		
	**All fields are required	
	Custumer signature	

Please, note that by ordering from marketpublishers.com you are agreeing to our Terms & Conditions at https://marketpublishers.com/docs/terms.html

To place an order via fax simply print this form, fill in the information below and fax the completed form to +44 20 7900 3970