

Global Humerus Compression Plate Market Growth 2024-2030

https://marketpublishers.com/r/G478F8D8F594EN.html

Date: June 2024

Pages: 162

Price: US\$ 3,660.00 (Single User License)

ID: G478F8D8F594EN

Abstracts

The report requires updating with new data and is sent in 48 hours after order is placed.

According to our LPI (LP Information) latest study, the global Humerus Compression Plate market size was valued at US\$ million in 2023. With growing demand in downstream market, the Humerus Compression Plate is forecast to a readjusted size of US\$ million by 2030 with a CAGR of % during review period.

The research report highlights the growth potential of the global Humerus Compression Plate market. Humerus Compression Plate are expected to show stable growth in the future market. However, product differentiation, reducing costs, and supply chain optimization remain crucial for the widespread adoption of Humerus Compression Plate. Market players need to invest in research and development, forge strategic partnerships, and align their offerings with evolving consumer preferences to capitalize on the immense opportunities presented by the Humerus Compression Plate market.

The Humerus Compression Plate is indicated for fractures, fracture dislocations, osteotomies, and non-unions of the humerus. Plates of various lengths, angles and hole constructs are provided.

Key Features:

The report on Humerus Compression Plate market reflects various aspects and provide valuable insights into the industry.

Market Size and Growth: The research report provide an overview of the current size and growth of the Humerus Compression Plate market. It may include historical data,



market segmentation by Type (e.g., Distal Plate, Proximal Plate), and regional breakdowns.

Market Drivers and Challenges: The report can identify and analyse the factors driving the growth of the Humerus Compression Plate market, such as government regulations, environmental concerns, technological advancements, and changing consumer preferences. It can also highlight the challenges faced by the industry, including infrastructure limitations, range anxiety, and high upfront costs.

Competitive Landscape: The research report provides analysis of the competitive landscape within the Humerus Compression Plate market. It includes profiles of key players, their market share, strategies, and product offerings. The report can also highlight emerging players and their potential impact on the market.

Technological Developments: The research report can delve into the latest technological developments in the Humerus Compression Plate industry. This include advancements in Humerus Compression Plate technology, Humerus Compression Plate new entrants, Humerus Compression Plate new investment, and other innovations that are shaping the future of Humerus Compression Plate.

Downstream Procumbent Preference: The report can shed light on customer procumbent behaviour and adoption trends in the Humerus Compression Plate market. It includes factors influencing customer 'purchasing decisions, preferences for Humerus Compression Plate product.

Government Policies and Incentives: The research report analyse the impact of government policies and incentives on the Humerus Compression Plate market. This may include an assessment of regulatory frameworks, subsidies, tax incentives, and other measures aimed at promoting Humerus Compression Plate market. The report also evaluates the effectiveness of these policies in driving market growth.

Environmental Impact and Sustainability: The research report assess the environmental impact and sustainability aspects of the Humerus Compression Plate market.

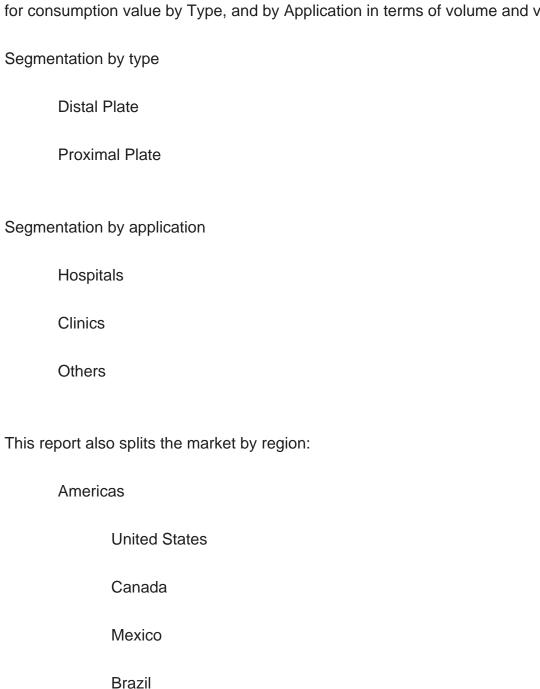
Market Forecasts and Future Outlook: Based on the analysis conducted, the research report provide market forecasts and outlook for the Humerus Compression Plate industry. This includes projections of market size, growth rates, regional trends, and predictions on technological advancements and policy developments.



Recommendations and Opportunities: The report conclude with recommendations for industry stakeholders, policymakers, and investors. It highlights potential opportunities for market players to capitalize on emerging trends, overcome challenges, and contribute to the growth and development of the Humerus Compression Plate market.

Market Segmentation:

Humerus Compression Plate market is split by Type and by Application. For the period 2019-2030, the growth among segments provides accurate calculations and forecasts for consumption value by Type, and by Application in terms of volume and value.

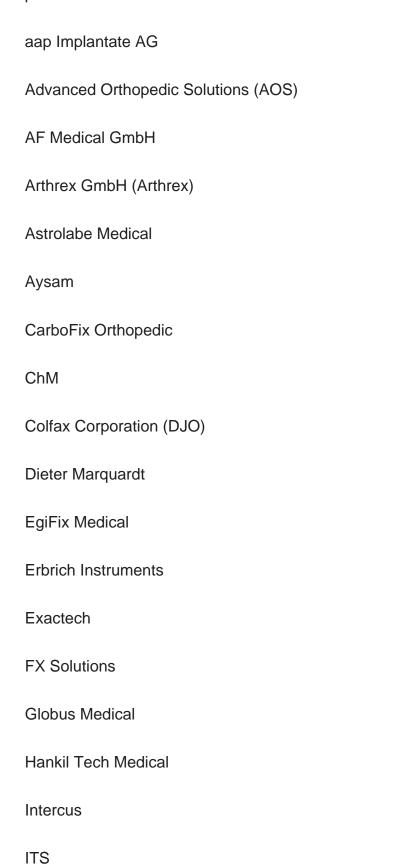




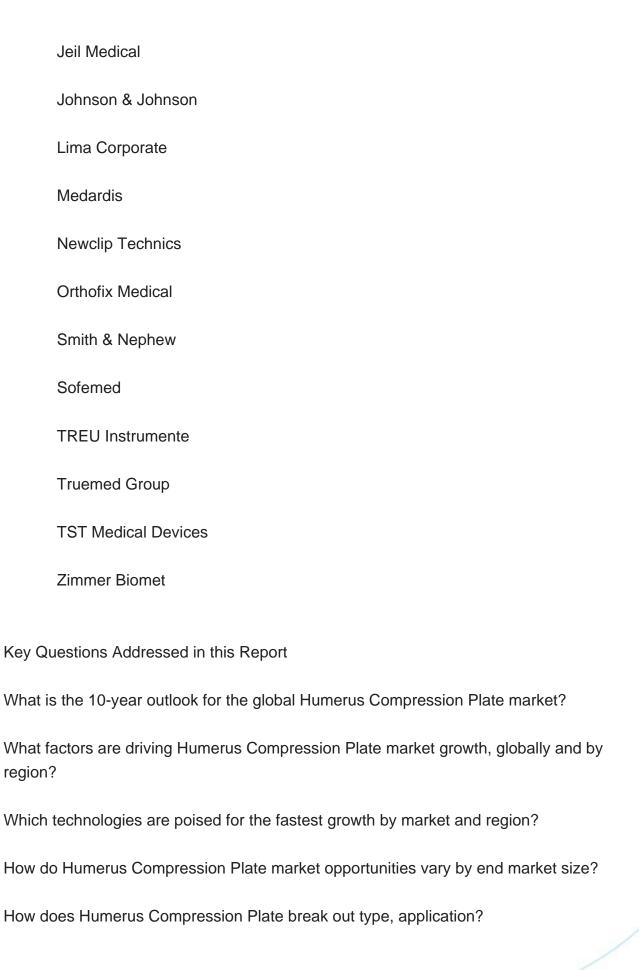
APAC		
	China	
	Japan	
	Korea	
	Southeast Asia	
	India	
	Australia	
Europe		
	Germany	
	France	
	UK	
	Italy	
	Russia	
Middle East & Africa		
	Egypt	
	South Africa	
	Israel	
	Turkey	
	GCC Countries	



The below companies that are profiled have been selected based on inputs gathered from primary experts and analyzing the company's coverage, product portfolio, its market penetration.









Contents

1 SCOPE OF THE REPORT

- 1.1 Market Introduction
- 1.2 Years Considered
- 1.3 Research Objectives
- 1.4 Market Research Methodology
- 1.5 Research Process and Data Source
- 1.6 Economic Indicators
- 1.7 Currency Considered
- 1.8 Market Estimation Caveats

2 EXECUTIVE SUMMARY

- 2.1 World Market Overview
 - 2.1.1 Global Humerus Compression Plate Annual Sales 2019-2030
- 2.1.2 World Current & Future Analysis for Humerus Compression Plate by Geographic Region, 2019, 2023 & 2030
- 2.1.3 World Current & Future Analysis for Humerus Compression Plate by Country/Region, 2019, 2023 & 2030
- 2.2 Humerus Compression Plate Segment by Type
 - 2.2.1 Distal Plate
 - 2.2.2 Proximal Plate
- 2.3 Humerus Compression Plate Sales by Type
 - 2.3.1 Global Humerus Compression Plate Sales Market Share by Type (2019-2024)
- 2.3.2 Global Humerus Compression Plate Revenue and Market Share by Type (2019-2024)
- 2.3.3 Global Humerus Compression Plate Sale Price by Type (2019-2024)
- 2.4 Humerus Compression Plate Segment by Application
 - 2.4.1 Hospitals
 - 2.4.2 Clinics
 - 2.4.3 Others
- 2.5 Humerus Compression Plate Sales by Application
- 2.5.1 Global Humerus Compression Plate Sale Market Share by Application (2019-2024)
- 2.5.2 Global Humerus Compression Plate Revenue and Market Share by Application (2019-2024)
 - 2.5.3 Global Humerus Compression Plate Sale Price by Application (2019-2024)



3 GLOBAL HUMERUS COMPRESSION PLATE BY COMPANY

- 3.1 Global Humerus Compression Plate Breakdown Data by Company
 - 3.1.1 Global Humerus Compression Plate Annual Sales by Company (2019-2024)
- 3.1.2 Global Humerus Compression Plate Sales Market Share by Company (2019-2024)
- 3.2 Global Humerus Compression Plate Annual Revenue by Company (2019-2024)
 - 3.2.1 Global Humerus Compression Plate Revenue by Company (2019-2024)
- 3.2.2 Global Humerus Compression Plate Revenue Market Share by Company (2019-2024)
- 3.3 Global Humerus Compression Plate Sale Price by Company
- 3.4 Key Manufacturers Humerus Compression Plate Producing Area Distribution, Sales Area, Product Type
 - 3.4.1 Key Manufacturers Humerus Compression Plate Product Location Distribution
 - 3.4.2 Players Humerus Compression Plate Products Offered
- 3.5 Market Concentration Rate Analysis
 - 3.5.1 Competition Landscape Analysis
 - 3.5.2 Concentration Ratio (CR3, CR5 and CR10) & (2019-2024)
- 3.6 New Products and Potential Entrants
- 3.7 Mergers & Acquisitions, Expansion

4 WORLD HISTORIC REVIEW FOR HUMERUS COMPRESSION PLATE BY GEOGRAPHIC REGION

- 4.1 World Historic Humerus Compression Plate Market Size by Geographic Region (2019-2024)
- 4.1.1 Global Humerus Compression Plate Annual Sales by Geographic Region (2019-2024)
- 4.1.2 Global Humerus Compression Plate Annual Revenue by Geographic Region (2019-2024)
- 4.2 World Historic Humerus Compression Plate Market Size by Country/Region (2019-2024)
- 4.2.1 Global Humerus Compression Plate Annual Sales by Country/Region (2019-2024)
- 4.2.2 Global Humerus Compression Plate Annual Revenue by Country/Region (2019-2024)
- 4.3 Americas Humerus Compression Plate Sales Growth
- 4.4 APAC Humerus Compression Plate Sales Growth



- 4.5 Europe Humerus Compression Plate Sales Growth
- 4.6 Middle East & Africa Humerus Compression Plate Sales Growth

5 AMERICAS

- 5.1 Americas Humerus Compression Plate Sales by Country
- 5.1.1 Americas Humerus Compression Plate Sales by Country (2019-2024)
- 5.1.2 Americas Humerus Compression Plate Revenue by Country (2019-2024)
- 5.2 Americas Humerus Compression Plate Sales by Type
- 5.3 Americas Humerus Compression Plate Sales by Application
- 5.4 United States
- 5.5 Canada
- 5.6 Mexico
- 5.7 Brazil

6 APAC

- 6.1 APAC Humerus Compression Plate Sales by Region
 - 6.1.1 APAC Humerus Compression Plate Sales by Region (2019-2024)
 - 6.1.2 APAC Humerus Compression Plate Revenue by Region (2019-2024)
- 6.2 APAC Humerus Compression Plate Sales by Type
- 6.3 APAC Humerus Compression Plate Sales by Application
- 6.4 China
- 6.5 Japan
- 6.6 South Korea
- 6.7 Southeast Asia
- 6.8 India
- 6.9 Australia
- 6.10 China Taiwan

7 EUROPE

- 7.1 Europe Humerus Compression Plate by Country
- 7.1.1 Europe Humerus Compression Plate Sales by Country (2019-2024)
- 7.1.2 Europe Humerus Compression Plate Revenue by Country (2019-2024)
- 7.2 Europe Humerus Compression Plate Sales by Type
- 7.3 Europe Humerus Compression Plate Sales by Application
- 7.4 Germany
- 7.5 France



- 7.6 UK
- 7.7 Italy
- 7.8 Russia

8 MIDDLE EAST & AFRICA

- 8.1 Middle East & Africa Humerus Compression Plate by Country
 - 8.1.1 Middle East & Africa Humerus Compression Plate Sales by Country (2019-2024)
- 8.1.2 Middle East & Africa Humerus Compression Plate Revenue by Country (2019-2024)
- 8.2 Middle East & Africa Humerus Compression Plate Sales by Type
- 8.3 Middle East & Africa Humerus Compression Plate Sales by Application
- 8.4 Egypt
- 8.5 South Africa
- 8.6 Israel
- 8.7 Turkey
- 8.8 GCC Countries

9 MARKET DRIVERS, CHALLENGES AND TRENDS

- 9.1 Market Drivers & Growth Opportunities
- 9.2 Market Challenges & Risks
- 9.3 Industry Trends

10 MANUFACTURING COST STRUCTURE ANALYSIS

- 10.1 Raw Material and Suppliers
- 10.2 Manufacturing Cost Structure Analysis of Humerus Compression Plate
- 10.3 Manufacturing Process Analysis of Humerus Compression Plate
- 10.4 Industry Chain Structure of Humerus Compression Plate

11 MARKETING, DISTRIBUTORS AND CUSTOMER

- 11.1 Sales Channel
 - 11.1.1 Direct Channels
 - 11.1.2 Indirect Channels
- 11.2 Humerus Compression Plate Distributors
- 11.3 Humerus Compression Plate Customer



12 WORLD FORECAST REVIEW FOR HUMERUS COMPRESSION PLATE BY GEOGRAPHIC REGION

- 12.1 Global Humerus Compression Plate Market Size Forecast by Region
 - 12.1.1 Global Humerus Compression Plate Forecast by Region (2025-2030)
- 12.1.2 Global Humerus Compression Plate Annual Revenue Forecast by Region (2025-2030)
- 12.2 Americas Forecast by Country
- 12.3 APAC Forecast by Region
- 12.4 Europe Forecast by Country
- 12.5 Middle East & Africa Forecast by Country
- 12.6 Global Humerus Compression Plate Forecast by Type
- 12.7 Global Humerus Compression Plate Forecast by Application

13 KEY PLAYERS ANALYSIS

- 13.1 aap Implantate AG
 - 13.1.1 aap Implantate AG Company Information
- 13.1.2 aap Implantate AG Humerus Compression Plate Product Portfolios and Specifications
- 13.1.3 aap Implantate AG Humerus Compression Plate Sales, Revenue, Price and Gross Margin (2019-2024)
 - 13.1.4 aap Implantate AG Main Business Overview
 - 13.1.5 aap Implantate AG Latest Developments
- 13.2 Advanced Orthopedic Solutions (AOS)
 - 13.2.1 Advanced Orthopedic Solutions (AOS) Company Information
- 13.2.2 Advanced Orthopedic Solutions (AOS) Humerus Compression Plate Product Portfolios and Specifications
- 13.2.3 Advanced Orthopedic Solutions (AOS) Humerus Compression Plate Sales, Revenue, Price and Gross Margin (2019-2024)
 - 13.2.4 Advanced Orthopedic Solutions (AOS) Main Business Overview
- 13.2.5 Advanced Orthopedic Solutions (AOS) Latest Developments
- 13.3 AF Medical GmbH
 - 13.3.1 AF Medical GmbH Company Information
- 13.3.2 AF Medical GmbH Humerus Compression Plate Product Portfolios and Specifications
- 13.3.3 AF Medical GmbH Humerus Compression Plate Sales, Revenue, Price and Gross Margin (2019-2024)
 - 13.3.4 AF Medical GmbH Main Business Overview



- 13.3.5 AF Medical GmbH Latest Developments
- 13.4 Arthrex GmbH (Arthrex)
 - 13.4.1 Arthrex GmbH (Arthrex) Company Information
- 13.4.2 Arthrex GmbH (Arthrex) Humerus Compression Plate Product Portfolios and Specifications
- 13.4.3 Arthrex GmbH (Arthrex) Humerus Compression Plate Sales, Revenue, Price and Gross Margin (2019-2024)
 - 13.4.4 Arthrex GmbH (Arthrex) Main Business Overview
 - 13.4.5 Arthrex GmbH (Arthrex) Latest Developments
- 13.5 Astrolabe Medical
 - 13.5.1 Astrolabe Medical Company Information
- 13.5.2 Astrolabe Medical Humerus Compression Plate Product Portfolios and Specifications
- 13.5.3 Astrolabe Medical Humerus Compression Plate Sales, Revenue, Price and Gross Margin (2019-2024)
 - 13.5.4 Astrolabe Medical Main Business Overview
 - 13.5.5 Astrolabe Medical Latest Developments
- 13.6 Aysam
 - 13.6.1 Aysam Company Information
 - 13.6.2 Aysam Humerus Compression Plate Product Portfolios and Specifications
- 13.6.3 Aysam Humerus Compression Plate Sales, Revenue, Price and Gross Margin (2019-2024)
 - 13.6.4 Aysam Main Business Overview
 - 13.6.5 Aysam Latest Developments
- 13.7 CarboFix Orthopedic
 - 13.7.1 CarboFix Orthopedic Company Information
- 13.7.2 CarboFix Orthopedic Humerus Compression Plate Product Portfolios and Specifications
- 13.7.3 CarboFix Orthopedic Humerus Compression Plate Sales, Revenue, Price and Gross Margin (2019-2024)
 - 13.7.4 CarboFix Orthopedic Main Business Overview
 - 13.7.5 CarboFix Orthopedic Latest Developments
- 13.8 ChM
 - 13.8.1 ChM Company Information
 - 13.8.2 ChM Humerus Compression Plate Product Portfolios and Specifications
- 13.8.3 ChM Humerus Compression Plate Sales, Revenue, Price and Gross Margin (2019-2024)
 - 13.8.4 ChM Main Business Overview
 - 13.8.5 ChM Latest Developments



- 13.9 Colfax Corporation (DJO)
 - 13.9.1 Colfax Corporation (DJO) Company Information
- 13.9.2 Colfax Corporation (DJO) Humerus Compression Plate Product Portfolios and Specifications
- 13.9.3 Colfax Corporation (DJO) Humerus Compression Plate Sales, Revenue, Price and Gross Margin (2019-2024)
 - 13.9.4 Colfax Corporation (DJO) Main Business Overview
 - 13.9.5 Colfax Corporation (DJO) Latest Developments
- 13.10 Dieter Marquardt
 - 13.10.1 Dieter Marquardt Company Information
- 13.10.2 Dieter Marquardt Humerus Compression Plate Product Portfolios and Specifications
- 13.10.3 Dieter Marquardt Humerus Compression Plate Sales, Revenue, Price and Gross Margin (2019-2024)
 - 13.10.4 Dieter Marquardt Main Business Overview
 - 13.10.5 Dieter Marquardt Latest Developments
- 13.11 EgiFix Medical
 - 13.11.1 EgiFix Medical Company Information
- 13.11.2 EgiFix Medical Humerus Compression Plate Product Portfolios and Specifications
- 13.11.3 EgiFix Medical Humerus Compression Plate Sales, Revenue, Price and Gross Margin (2019-2024)
 - 13.11.4 EgiFix Medical Main Business Overview
 - 13.11.5 EgiFix Medical Latest Developments
- 13.12 Erbrich Instruments
 - 13.12.1 Erbrich Instruments Company Information
- 13.12.2 Erbrich Instruments Humerus Compression Plate Product Portfolios and Specifications
- 13.12.3 Erbrich Instruments Humerus Compression Plate Sales, Revenue, Price and Gross Margin (2019-2024)
 - 13.12.4 Erbrich Instruments Main Business Overview
 - 13.12.5 Erbrich Instruments Latest Developments
- 13.13 Exactech
 - 13.13.1 Exactech Company Information
 - 13.13.2 Exactech Humerus Compression Plate Product Portfolios and Specifications
- 13.13.3 Exactech Humerus Compression Plate Sales, Revenue, Price and Gross Margin (2019-2024)
 - 13.13.4 Exactech Main Business Overview
 - 13.13.5 Exactech Latest Developments



- 13.14 FX Solutions
 - 13.14.1 FX Solutions Company Information
- 13.14.2 FX Solutions Humerus Compression Plate Product Portfolios and **Specifications**
- 13.14.3 FX Solutions Humerus Compression Plate Sales, Revenue, Price and Gross Margin (2019-2024)
 - 13.14.4 FX Solutions Main Business Overview
 - 13.14.5 FX Solutions Latest Developments
- 13.15 Globus Medical
 - 13.15.1 Globus Medical Company Information
- 13.15.2 Globus Medical Humerus Compression Plate Product Portfolios and **Specifications**
- 13.15.3 Globus Medical Humerus Compression Plate Sales, Revenue, Price and Gross Margin (2019-2024)
 - 13.15.4 Globus Medical Main Business Overview
 - 13.15.5 Globus Medical Latest Developments
- 13.16 Hankil Tech Medical
 - 13.16.1 Hankil Tech Medical Company Information
- 13.16.2 Hankil Tech Medical Humerus Compression Plate Product Portfolios and **Specifications**
- 13.16.3 Hankil Tech Medical Humerus Compression Plate Sales, Revenue, Price and Gross Margin (2019-2024)
 - 13.16.4 Hankil Tech Medical Main Business Overview
 - 13.16.5 Hankil Tech Medical Latest Developments
- 13.17 Intercus
 - 13.17.1 Intercus Company Information
 - 13.17.2 Intercus Humerus Compression Plate Product Portfolios and Specifications
- 13.17.3 Intercus Humerus Compression Plate Sales, Revenue, Price and Gross Margin (2019-2024)
 - 13.17.4 Intercus Main Business Overview
 - 13.17.5 Intercus Latest Developments
- 13.18 ITS
 - 13.18.1 ITS Company Information
 - 13.18.2 ITS Humerus Compression Plate Product Portfolios and Specifications
- 13.18.3 ITS Humerus Compression Plate Sales, Revenue, Price and Gross Margin (2019-2024)
 - 13.18.4 ITS Main Business Overview
 - 13.18.5 ITS Latest Developments
- 13.19 Jeil Medical



- 13.19.1 Jeil Medical Company Information
- 13.19.2 Jeil Medical Humerus Compression Plate Product Portfolios and

Specifications

- 13.19.3 Jeil Medical Humerus Compression Plate Sales, Revenue, Price and Gross Margin (2019-2024)
 - 13.19.4 Jeil Medical Main Business Overview
 - 13.19.5 Jeil Medical Latest Developments
- 13.20 Johnson & Johnson
 - 13.20.1 Johnson & Johnson Company Information
- 13.20.2 Johnson & Johnson Humerus Compression Plate Product Portfolios and Specifications
- 13.20.3 Johnson & Johnson Humerus Compression Plate Sales, Revenue, Price and Gross Margin (2019-2024)
 - 13.20.4 Johnson & Johnson Main Business Overview
 - 13.20.5 Johnson & Johnson Latest Developments
- 13.21 Lima Corporate
 - 13.21.1 Lima Corporate Company Information
- 13.21.2 Lima Corporate Humerus Compression Plate Product Portfolios and Specifications
- 13.21.3 Lima Corporate Humerus Compression Plate Sales, Revenue, Price and Gross Margin (2019-2024)
 - 13.21.4 Lima Corporate Main Business Overview
 - 13.21.5 Lima Corporate Latest Developments
- 13.22 Medardis
 - 13.22.1 Medardis Company Information
 - 13.22.2 Medardis Humerus Compression Plate Product Portfolios and Specifications
- 13.22.3 Medardis Humerus Compression Plate Sales, Revenue, Price and Gross Margin (2019-2024)
 - 13.22.4 Medardis Main Business Overview
 - 13.22.5 Medardis Latest Developments
- 13.23 Newclip Technics
 - 13.23.1 Newclip Technics Company Information
- 13.23.2 Newclip Technics Humerus Compression Plate Product Portfolios and Specifications
- 13.23.3 Newclip Technics Humerus Compression Plate Sales, Revenue, Price and Gross Margin (2019-2024)
 - 13.23.4 Newclip Technics Main Business Overview
 - 13.23.5 Newclip Technics Latest Developments
- 13.24 Orthofix Medical



- 13.24.1 Orthofix Medical Company Information
- 13.24.2 Orthofix Medical Humerus Compression Plate Product Portfolios and Specifications
- 13.24.3 Orthofix Medical Humerus Compression Plate Sales, Revenue, Price and Gross Margin (2019-2024)
 - 13.24.4 Orthofix Medical Main Business Overview
 - 13.24.5 Orthofix Medical Latest Developments
- 13.25 Smith & Nephew
 - 13.25.1 Smith & Nephew Company Information
- 13.25.2 Smith & Nephew Humerus Compression Plate Product Portfolios and Specifications
- 13.25.3 Smith & Nephew Humerus Compression Plate Sales, Revenue, Price and Gross Margin (2019-2024)
 - 13.25.4 Smith & Nephew Main Business Overview
 - 13.25.5 Smith & Nephew Latest Developments
- 13.26 Sofemed
 - 13.26.1 Sofemed Company Information
 - 13.26.2 Sofemed Humerus Compression Plate Product Portfolios and Specifications
- 13.26.3 Sofemed Humerus Compression Plate Sales, Revenue, Price and Gross Margin (2019-2024)
 - 13.26.4 Sofemed Main Business Overview
 - 13.26.5 Sofemed Latest Developments
- 13.27 TREU Instrumente
 - 13.27.1 TREU Instrumente Company Information
- 13.27.2 TREU Instrumente Humerus Compression Plate Product Portfolios and Specifications
- 13.27.3 TREU Instrumente Humerus Compression Plate Sales, Revenue, Price and Gross Margin (2019-2024)
 - 13.27.4 TREU Instrumente Main Business Overview
 - 13.27.5 TREU Instrumente Latest Developments
- 13.28 Truemed Group
 - 13.28.1 Truemed Group Company Information
- 13.28.2 Truemed Group Humerus Compression Plate Product Portfolios and Specifications
- 13.28.3 Truemed Group Humerus Compression Plate Sales, Revenue, Price and Gross Margin (2019-2024)
 - 13.28.4 Truemed Group Main Business Overview
 - 13.28.5 Truemed Group Latest Developments
- 13.29 TST Medical Devices



13.29.1 TST Medical Devices Company Information

13.29.2 TST Medical Devices Humerus Compression Plate Product Portfolios and Specifications

13.29.3 TST Medical Devices Humerus Compression Plate Sales, Revenue, Price and Gross Margin (2019-2024)

13.29.4 TST Medical Devices Main Business Overview

13.29.5 TST Medical Devices Latest Developments

13.30 Zimmer Biomet

13.30.1 Zimmer Biomet Company Information

13.30.2 Zimmer Biomet Humerus Compression Plate Product Portfolios and Specifications

13.30.3 Zimmer Biomet Humerus Compression Plate Sales, Revenue, Price and Gross Margin (2019-2024)

13.30.4 Zimmer Biomet Main Business Overview

13.30.5 Zimmer Biomet Latest Developments

14 RESEARCH FINDINGS AND CONCLUSION



List Of Tables

LIST OF TABLES

- Table 1. Humerus Compression Plate Annual Sales CAGR by Geographic Region (2019, 2023 & 2030) & (\$ millions)
- Table 2. Humerus Compression Plate Annual Sales CAGR by Country/Region (2019, 2023 & 2030) & (\$ millions)
- Table 3. Major Players of Distal Plate
- Table 4. Major Players of Proximal Plate
- Table 5. Global Humerus Compression Plate Sales by Type (2019-2024) & (K Units)
- Table 6. Global Humerus Compression Plate Sales Market Share by Type (2019-2024)
- Table 7. Global Humerus Compression Plate Revenue by Type (2019-2024) & (\$ million)
- Table 8. Global Humerus Compression Plate Revenue Market Share by Type (2019-2024)
- Table 9. Global Humerus Compression Plate Sale Price by Type (2019-2024) & (USD/Unit)
- Table 10. Global Humerus Compression Plate Sales by Application (2019-2024) & (K Units)
- Table 11. Global Humerus Compression Plate Sales Market Share by Application (2019-2024)
- Table 12. Global Humerus Compression Plate Revenue by Application (2019-2024)
- Table 13. Global Humerus Compression Plate Revenue Market Share by Application (2019-2024)
- Table 14. Global Humerus Compression Plate Sale Price by Application (2019-2024) & (USD/Unit)
- Table 15. Global Humerus Compression Plate Sales by Company (2019-2024) & (K Units)
- Table 16. Global Humerus Compression Plate Sales Market Share by Company (2019-2024)
- Table 17. Global Humerus Compression Plate Revenue by Company (2019-2024) (\$ Millions)
- Table 18. Global Humerus Compression Plate Revenue Market Share by Company (2019-2024)
- Table 19. Global Humerus Compression Plate Sale Price by Company (2019-2024) & (USD/Unit)
- Table 20. Key Manufacturers Humerus Compression Plate Producing Area Distribution and Sales Area



- Table 21. Players Humerus Compression Plate Products Offered
- Table 22. Humerus Compression Plate Concentration Ratio (CR3, CR5 and CR10) & (2019-2024)
- Table 23. New Products and Potential Entrants
- Table 24. Mergers & Acquisitions, Expansion
- Table 25. Global Humerus Compression Plate Sales by Geographic Region (2019-2024) & (K Units)
- Table 26. Global Humerus Compression Plate Sales Market Share Geographic Region (2019-2024)
- Table 27. Global Humerus Compression Plate Revenue by Geographic Region (2019-2024) & (\$ millions)
- Table 28. Global Humerus Compression Plate Revenue Market Share by Geographic Region (2019-2024)
- Table 29. Global Humerus Compression Plate Sales by Country/Region (2019-2024) & (K Units)
- Table 30. Global Humerus Compression Plate Sales Market Share by Country/Region (2019-2024)
- Table 31. Global Humerus Compression Plate Revenue by Country/Region (2019-2024) & (\$ millions)
- Table 32. Global Humerus Compression Plate Revenue Market Share by Country/Region (2019-2024)
- Table 33. Americas Humerus Compression Plate Sales by Country (2019-2024) & (K Units)
- Table 34. Americas Humerus Compression Plate Sales Market Share by Country (2019-2024)
- Table 35. Americas Humerus Compression Plate Revenue by Country (2019-2024) & (\$ Millions)
- Table 36. Americas Humerus Compression Plate Revenue Market Share by Country (2019-2024)
- Table 37. Americas Humerus Compression Plate Sales by Type (2019-2024) & (K Units)
- Table 38. Americas Humerus Compression Plate Sales by Application (2019-2024) & (K Units)
- Table 39. APAC Humerus Compression Plate Sales by Region (2019-2024) & (K Units)
- Table 40. APAC Humerus Compression Plate Sales Market Share by Region (2019-2024)
- Table 41. APAC Humerus Compression Plate Revenue by Region (2019-2024) & (\$ Millions)
- Table 42. APAC Humerus Compression Plate Revenue Market Share by Region



(2019-2024)

Table 43. APAC Humerus Compression Plate Sales by Type (2019-2024) & (K Units)

Table 44. APAC Humerus Compression Plate Sales by Application (2019-2024) & (K Units)

Table 45. Europe Humerus Compression Plate Sales by Country (2019-2024) & (K Units)

Table 46. Europe Humerus Compression Plate Sales Market Share by Country (2019-2024)

Table 47. Europe Humerus Compression Plate Revenue by Country (2019-2024) & (\$ Millions)

Table 48. Europe Humerus Compression Plate Revenue Market Share by Country (2019-2024)

Table 49. Europe Humerus Compression Plate Sales by Type (2019-2024) & (K Units)

Table 50. Europe Humerus Compression Plate Sales by Application (2019-2024) & (K Units)

Table 51. Middle East & Africa Humerus Compression Plate Sales by Country (2019-2024) & (K Units)

Table 52. Middle East & Africa Humerus Compression Plate Sales Market Share by Country (2019-2024)

Table 53. Middle East & Africa Humerus Compression Plate Revenue by Country (2019-2024) & (\$ Millions)

Table 54. Middle East & Africa Humerus Compression Plate Revenue Market Share by Country (2019-2024)

Table 55. Middle East & Africa Humerus Compression Plate Sales by Type (2019-2024) & (K Units)

Table 56. Middle East & Africa Humerus Compression Plate Sales by Application (2019-2024) & (K Units)

Table 57. Key Market Drivers & Growth Opportunities of Humerus Compression Plate

Table 58. Key Market Challenges & Risks of Humerus Compression Plate

Table 59. Key Industry Trends of Humerus Compression Plate

Table 60. Humerus Compression Plate Raw Material

Table 61. Key Suppliers of Raw Materials

Table 62. Humerus Compression Plate Distributors List

Table 63. Humerus Compression Plate Customer List

Table 64. Global Humerus Compression Plate Sales Forecast by Region (2025-2030) & (K Units)

Table 65. Global Humerus Compression Plate Revenue Forecast by Region (2025-2030) & (\$ millions)

Table 66. Americas Humerus Compression Plate Sales Forecast by Country



(2025-2030) & (K Units)

Table 67. Americas Humerus Compression Plate Revenue Forecast by Country (2025-2030) & (\$ millions)

Table 68. APAC Humerus Compression Plate Sales Forecast by Region (2025-2030) & (K Units)

Table 69. APAC Humerus Compression Plate Revenue Forecast by Region (2025-2030) & (\$ millions)

Table 70. Europe Humerus Compression Plate Sales Forecast by Country (2025-2030) & (K Units)

Table 71. Europe Humerus Compression Plate Revenue Forecast by Country (2025-2030) & (\$ millions)

Table 72. Middle East & Africa Humerus Compression Plate Sales Forecast by Country (2025-2030) & (K Units)

Table 73. Middle East & Africa Humerus Compression Plate Revenue Forecast by Country (2025-2030) & (\$ millions)

Table 74. Global Humerus Compression Plate Sales Forecast by Type (2025-2030) & (K Units)

Table 75. Global Humerus Compression Plate Revenue Forecast by Type (2025-2030) & (\$ Millions)

Table 76. Global Humerus Compression Plate Sales Forecast by Application (2025-2030) & (K Units)

Table 77. Global Humerus Compression Plate Revenue Forecast by Application (2025-2030) & (\$ Millions)

Table 78. aap Implantate AG Basic Information, Humerus Compression Plate Manufacturing Base, Sales Area and Its Competitors

Table 79. aap Implantate AG Humerus Compression Plate Product Portfolios and Specifications

Table 80. aap Implantate AG Humerus Compression Plate Sales (K Units), Revenue (\$ Million), Price (USD/Unit) and Gross Margin (2019-2024)

Table 81. aap Implantate AG Main Business

Table 82. aap Implantate AG Latest Developments

Table 83. Advanced Orthopedic Solutions (AOS) Basic Information, Humerus

Compression Plate Manufacturing Base, Sales Area and Its Competitors

Table 84. Advanced Orthopedic Solutions (AOS) Humerus Compression Plate Product Portfolios and Specifications

Table 85. Advanced Orthopedic Solutions (AOS) Humerus Compression Plate Sales (K Units), Revenue (\$ Million), Price (USD/Unit) and Gross Margin (2019-2024)

Table 86. Advanced Orthopedic Solutions (AOS) Main Business

Table 87. Advanced Orthopedic Solutions (AOS) Latest Developments



Table 88. AF Medical GmbH Basic Information, Humerus Compression Plate Manufacturing Base, Sales Area and Its Competitors

Table 89. AF Medical GmbH Humerus Compression Plate Product Portfolios and Specifications

Table 90. AF Medical GmbH Humerus Compression Plate Sales (K Units), Revenue (\$ Million), Price (USD/Unit) and Gross Margin (2019-2024)

Table 91. AF Medical GmbH Main Business

Table 92. AF Medical GmbH Latest Developments

Table 93. Arthrex GmbH (Arthrex) Basic Information, Humerus Compression Plate Manufacturing Base, Sales Area and Its Competitors

Table 94. Arthrex GmbH (Arthrex) Humerus Compression Plate Product Portfolios and Specifications

Table 95. Arthrex GmbH (Arthrex) Humerus Compression Plate Sales (K Units),

Revenue (\$ Million), Price (USD/Unit) and Gross Margin (2019-2024)

Table 96. Arthrex GmbH (Arthrex) Main Business

Table 97. Arthrex GmbH (Arthrex) Latest Developments

Table 98. Astrolabe Medical Basic Information, Humerus Compression Plate

Manufacturing Base, Sales Area and Its Competitors

Table 99. Astrolabe Medical Humerus Compression Plate Product Portfolios and Specifications

Table 100. Astrolabe Medical Humerus Compression Plate Sales (K Units), Revenue (\$ Million), Price (USD/Unit) and Gross Margin (2019-2024)

Table 101. Astrolabe Medical Main Business

Table 102. Astrolabe Medical Latest Developments

Table 103. Aysam Basic Information, Humerus Compression Plate Manufacturing Base, Sales Area and Its Competitors

Table 104. Aysam Humerus Compression Plate Product Portfolios and Specifications

Table 105. Aysam Humerus Compression Plate Sales (K Units), Revenue (\$ Million),

Price (USD/Unit) and Gross Margin (2019-2024)

Table 106. Aysam Main Business

Table 107. Aysam Latest Developments

Table 108. CarboFix Orthopedic Basic Information, Humerus Compression Plate Manufacturing Base, Sales Area and Its Competitors

Table 109. CarboFix Orthopedic Humerus Compression Plate Product Portfolios and Specifications

Table 110. CarboFix Orthopedic Humerus Compression Plate Sales (K Units), Revenue (\$ Million), Price (USD/Unit) and Gross Margin (2019-2024)

Table 111. CarboFix Orthopedic Main Business

Table 112. CarboFix Orthopedic Latest Developments



Table 113. ChM Basic Information, Humerus Compression Plate Manufacturing Base, Sales Area and Its Competitors

Table 114. ChM Humerus Compression Plate Product Portfolios and Specifications

Table 115. ChM Humerus Compression Plate Sales (K Units), Revenue (\$ Million),

Price (USD/Unit) and Gross Margin (2019-2024)

Table 116. ChM Main Business

Table 117. ChM Latest Developments

Table 118. Colfax Corporation (DJO) Basic Information, Humerus Compression Plate Manufacturing Base, Sales Area and Its Competitors

Table 119. Colfax Corporation (DJO) Humerus Compression Plate Product Portfolios and Specifications

Table 120. Colfax Corporation (DJO) Humerus Compression Plate Sales (K Units),

Revenue (\$ Million), Price (USD/Unit) and Gross Margin (2019-2024)

Table 121. Colfax Corporation (DJO) Main Business

Table 122. Colfax Corporation (DJO) Latest Developments

Table 123. Dieter Marquardt Basic Information, Humerus Compression Plate

Manufacturing Base, Sales Area and Its Competitors

Table 124. Dieter Marquardt Humerus Compression Plate Product Portfolios and Specifications

Table 125. Dieter Marquardt Humerus Compression Plate Sales (K Units), Revenue (\$ Million), Price (USD/Unit) and Gross Margin (2019-2024)

Table 126. Dieter Marquardt Main Business

Table 127. Dieter Marquardt Latest Developments

Table 128. EgiFix Medical Basic Information, Humerus Compression Plate

Manufacturing Base, Sales Area and Its Competitors

Table 129. EgiFix Medical Humerus Compression Plate Product Portfolios and Specifications

Table 130. EgiFix Medical Humerus Compression Plate Sales (K Units), Revenue (\$ Million), Price (USD/Unit) and Gross Margin (2019-2024)

Table 131. EgiFix Medical Main Business

Table 132. EgiFix Medical Latest Developments

Table 133. Erbrich Instruments Basic Information, Humerus Compression Plate

Manufacturing Base, Sales Area and Its Competitors

Table 134. Erbrich Instruments Humerus Compression Plate Product Portfolios and Specifications

Table 135. Erbrich Instruments Humerus Compression Plate Sales (K Units), Revenue

(\$ Million), Price (USD/Unit) and Gross Margin (2019-2024)

Table 136. Erbrich Instruments Main Business

Table 137. Erbrich Instruments Latest Developments



Table 138. Exactech Basic Information, Humerus Compression Plate Manufacturing

Base, Sales Area and Its Competitors

Table 139. Exactech Humerus Compression Plate Product Portfolios and Specifications

Table 140. Exactech Humerus Compression Plate Sales (K Units), Revenue (\$ Million),

Price (USD/Unit) and Gross Margin (2019-2024)

Table 141. Exactech Main Business

Table 142. Exactech Latest Developments

Table 143. FX Solutions Basic Information, Humerus Compression Plate Manufacturing

Base, Sales Area and Its Competitors

Table 144. FX Solutions Humerus Compression Plate Product Portfolios and

Specifications

Table 145. FX Solutions Humerus Compression Plate Sales (K Units), Revenue (\$

Million), Price (USD/Unit) and Gross Margin (2019-2024)

Table 146. FX Solutions Main Business

Table 147. FX Solutions Latest Developments

Table 148. Globus Medical Basic Information, Humerus Compression Plate

Manufacturing Base, Sales Area and Its Competitors

Table 149. Globus Medical Humerus Compression Plate Product Portfolios and

Specifications

Table 150. Globus Medical Humerus Compression Plate Sales (K Units), Revenue (\$

Million), Price (USD/Unit) and Gross Margin (2019-2024)

Table 151. Globus Medical Main Business

Table 152. Globus Medical Latest Developments

Table 153. Hankil Tech Medical Basic Information, Humerus Compression Plate

Manufacturing Base, Sales Area and Its Competitors

Table 154. Hankil Tech Medical Humerus Compression Plate Product Portfolios and

Specifications

Table 155. Hankil Tech Medical Humerus Compression Plate Sales (K Units), Revenue

(\$ Million), Price (USD/Unit) and Gross Margin (2019-2024)

Table 156. Hankil Tech Medical Main Business

Table 157. Hankil Tech Medical Latest Developments

Table 158. Intercus Basic Information, Humerus Compression Plate Manufacturing

Base, Sales Area and Its Competitors

Table 159. Intercus Humerus Compression Plate Product Portfolios and Specifications

Table 160. Intercus Humerus Compression Plate Sales (K Units), Revenue (\$ Million),

Price (USD/Unit) and Gross Margin (2019-2024)

Table 161. Intercus Main Business

Table 162. Intercus Latest Developments

Table 163. ITS Basic Information, Humerus Compression Plate Manufacturing Base,



Sales Area and Its Competitors

Table 164. ITS Humerus Compression Plate Product Portfolios and Specifications

Table 165. ITS Humerus Compression Plate Sales (K Units), Revenue (\$ Million), Price

(USD/Unit) and Gross Margin (2019-2024)

Table 166. ITS Main Business

Table 167. ITS Latest Developments

Table 168. Jeil Medical Basic Information, Humerus Compression Plate Manufacturing

Base, Sales Area and Its Competitors

Table 169. Jeil Medical Humerus Compression Plate Product Portfolios and

Specifications

Table 170. Jeil Medical Humerus Compression Plate Sales (K Units), Revenue (\$

Million), Price (USD/Unit) and Gross Margin (2019-2024)

Table 171. Jeil Medical Main Business

Table 172. Jeil Medical Latest Developments

Table 173. Johnson & Johnson Basic Information, Humerus Compression Plate

Manufacturing Base, Sales Area and Its Competitors

Table 174. Johnson & Johnson Humerus Compression Plate Product Portfolios and

Specifications

Table 175. Johnson & Johnson Humerus Compression Plate Sales (K Units), Revenue

(\$ Million), Price (USD/Unit) and Gross Margin (2019-2024)

Table 176. Johnson & Johnson Main Business

Table 177. Johnson & Johnson Latest Developments

Table 178. Lima Corporate Basic Information, Humerus Compression Plate

Manufacturing Base, Sales Area and Its Competitors

Table 179. Lima Corporate Humerus Compression Plate Product Portfolios and

Specifications

Table 180. Lima Corporate Humerus Compression Plate Sales (K Units), Revenue (\$

Million), Price (USD/Unit) and Gross Margin (2019-2024)

Table 181. Lima Corporate Main Business

Table 182. Lima Corporate Latest Developments

Table 183. Medardis Basic Information, Humerus Compression Plate Manufacturing

Base, Sales Area and Its Competitors

Table 184. Medardis Humerus Compression Plate Product Portfolios and Specifications

Table 185. Medardis Humerus Compression Plate Sales (K Units), Revenue (\$ Million),

Price (USD/Unit) and Gross Margin (2019-2024)

Table 186. Medardis Main Business

Table 187. Medardis Latest Developments

Table 188. Newclip Technics Basic Information, Humerus Compression Plate

Manufacturing Base, Sales Area and Its Competitors



Table 189. Newclip Technics Humerus Compression Plate Product Portfolios and Specifications

Table 190. Newclip Technics Humerus Compression Plate Sales (K Units), Revenue (\$ Million), Price (USD/Unit) and Gross Margin (2019-2024)

Table 191. Newclip Technics Main Business

Table 192. Newclip Technics Latest Developments

Table 193. Orthofix Medical Basic Information, Humerus Compression Plate

Manufacturing Base, Sales Area and Its Competitors

Table 194. Orthofix Medical Humerus Compression Plate Product Portfolios and Specifications

Table 195. Orthofix Medical Humerus Compression Plate Sales (K Units), Revenue (\$ Million), Price (USD/Unit) and Gross Margin (2019-2024)

Table 196. Orthofix Medical Main Business

Table 197. Orthofix Medical Latest Developments

Table 198. Smith & Nephew Basic Information, Humerus Compression Plate

Manufacturing Base, Sales Area and Its Competitors

Table 199. Smith & Nephew Humerus Compression Plate Product Portfolios and Specifications

Table 200. Smith & Nephew Humerus Compression Plate Sales (K Units), Revenue (\$ Million), Price (USD/Unit) and Gross Margin (2019-2024)

Table 201. Smith & Nephew Main Business

Table 202. Smith & Nephew Latest Developments

Table 203. Sofemed Basic Information, Humerus Compression Plate Manufacturing

Base, Sales Area and Its Competitors

Table 204. Sofemed Humerus Compression Plate Product Portfolios and Specifications

Table 205. Sofemed Humerus Compression Plate Sales (K Units), Revenue (\$ Million),

Price (USD/Unit) and Gross Margin (2019-2024)

Table 206. Sofemed Main Business

Table 207. Sofemed Latest Developments

Table 208. TREU Instrumente Basic Information, Humerus Compression Plate

Manufacturing Base, Sales Area and Its Competitors

Table 209. TREU Instrumente Humerus Compression Plate Product Portfolios and Specifications

Table 210. TREU Instrumente Humerus Compression Plate Sales (K Units), Revenue (\$ Million), Price (USD/Unit) and Gross Margin (2019-2024)

Table 211. TREU Instrumente Main Business

Table 212. TREU Instrumente Latest Developments

Table 213. Truemed Group Basic Information, Humerus Compression Plate

Manufacturing Base, Sales Area and Its Competitors



Table 214. Truemed Group Humerus Compression Plate Product Portfolios and Specifications

Table 215. Truemed Group Humerus Compression Plate Sales (K Units), Revenue (\$ Million), Price (USD/Unit) and Gross Margin (2019-2024)

Table 216. Truemed Group Main Business

Table 217. Truemed Group Latest Developments

Table 218. TST Medical Devices Basic Information, Humerus Compression Plate Manufacturing Base, Sales Area and Its Competitors

Table 219. TST Medical Devices Humerus Compression Plate Product Portfolios and Specifications

Table 220. TST Medical Devices Humerus Compression Plate Sales (K Units),

Revenue (\$ Million), Price (USD/Unit) and Gross Margin (2019-2024)

Table 221. TST Medical Devices Main Business

Table 222. TST Medical Devices Latest Developments

Table 223. Zimmer Biomet Basic Information, Humerus Compression Plate

Manufacturing Base, Sales Area and Its Competitors

Table 224. Zimmer Biomet Humerus Compression Plate Product Portfolios and Specifications

Table 225. Zimmer Biomet Humerus Compression Plate Sales (K Units), Revenue (\$ Million), Price (USD/Unit) and Gross Margin (2019-2024)

Table 226. Zimmer Biomet Main Business

Table 227. Zimmer Biomet Latest Developments



List Of Figures

LIST OF FIGURES

- Figure 1. Picture of Humerus Compression Plate
- Figure 2. Humerus Compression Plate Report Years Considered
- Figure 3. Research Objectives
- Figure 4. Research Methodology
- Figure 5. Research Process and Data Source
- Figure 6. Global Humerus Compression Plate Sales Growth Rate 2019-2030 (K Units)
- Figure 7. Global Humerus Compression Plate Revenue Growth Rate 2019-2030 (\$ Millions)
- Figure 8. Humerus Compression Plate Sales by Region (2019, 2023 & 2030) & (\$ Millions)
- Figure 9. Product Picture of Distal Plate
- Figure 10. Product Picture of Proximal Plate
- Figure 11. Global Humerus Compression Plate Sales Market Share by Type in 2023
- Figure 12. Global Humerus Compression Plate Revenue Market Share by Type (2019-2024)
- Figure 13. Humerus Compression Plate Consumed in Hospitals
- Figure 14. Global Humerus Compression Plate Market: Hospitals (2019-2024) & (K Units)
- Figure 15. Humerus Compression Plate Consumed in Clinics
- Figure 16. Global Humerus Compression Plate Market: Clinics (2019-2024) & (K Units)
- Figure 17. Humerus Compression Plate Consumed in Others
- Figure 18. Global Humerus Compression Plate Market: Others (2019-2024) & (K Units)
- Figure 19. Global Humerus Compression Plate Sales Market Share by Application (2023)
- Figure 20. Global Humerus Compression Plate Revenue Market Share by Application in 2023
- Figure 21. Humerus Compression Plate Sales Market by Company in 2023 (K Units)
- Figure 22. Global Humerus Compression Plate Sales Market Share by Company in 2023
- Figure 23. Humerus Compression Plate Revenue Market by Company in 2023 (\$ Million)
- Figure 24. Global Humerus Compression Plate Revenue Market Share by Company in 2023
- Figure 25. Global Humerus Compression Plate Sales Market Share by Geographic Region (2019-2024)



- Figure 26. Global Humerus Compression Plate Revenue Market Share by Geographic Region in 2023
- Figure 27. Americas Humerus Compression Plate Sales 2019-2024 (K Units)
- Figure 28. Americas Humerus Compression Plate Revenue 2019-2024 (\$ Millions)
- Figure 29. APAC Humerus Compression Plate Sales 2019-2024 (K Units)
- Figure 30. APAC Humerus Compression Plate Revenue 2019-2024 (\$ Millions)
- Figure 31. Europe Humerus Compression Plate Sales 2019-2024 (K Units)
- Figure 32. Europe Humerus Compression Plate Revenue 2019-2024 (\$ Millions)
- Figure 33. Middle East & Africa Humerus Compression Plate Sales 2019-2024 (K Units)
- Figure 34. Middle East & Africa Humerus Compression Plate Revenue 2019-2024 (\$ Millions)
- Figure 35. Americas Humerus Compression Plate Sales Market Share by Country in 2023
- Figure 36. Americas Humerus Compression Plate Revenue Market Share by Country in 2023
- Figure 37. Americas Humerus Compression Plate Sales Market Share by Type (2019-2024)
- Figure 38. Americas Humerus Compression Plate Sales Market Share by Application (2019-2024)
- Figure 39. United States Humerus Compression Plate Revenue Growth 2019-2024 (\$ Millions)
- Figure 40. Canada Humerus Compression Plate Revenue Growth 2019-2024 (\$ Millions)
- Figure 41. Mexico Humerus Compression Plate Revenue Growth 2019-2024 (\$ Millions)
- Figure 42. Brazil Humerus Compression Plate Revenue Growth 2019-2024 (\$ Millions)
- Figure 43. APAC Humerus Compression Plate Sales Market Share by Region in 2023
- Figure 44. APAC Humerus Compression Plate Revenue Market Share by Regions in 2023
- Figure 45. APAC Humerus Compression Plate Sales Market Share by Type (2019-2024)
- Figure 46. APAC Humerus Compression Plate Sales Market Share by Application (2019-2024)
- Figure 47. China Humerus Compression Plate Revenue Growth 2019-2024 (\$ Millions)
- Figure 48. Japan Humerus Compression Plate Revenue Growth 2019-2024 (\$ Millions)
- Figure 49. South Korea Humerus Compression Plate Revenue Growth 2019-2024 (\$ Millions)
- Figure 50. Southeast Asia Humerus Compression Plate Revenue Growth 2019-2024 (\$ Millions)
- Figure 51. India Humerus Compression Plate Revenue Growth 2019-2024 (\$ Millions)



- Figure 52. Australia Humerus Compression Plate Revenue Growth 2019-2024 (\$ Millions)
- Figure 53. China Taiwan Humerus Compression Plate Revenue Growth 2019-2024 (\$ Millions)
- Figure 54. Europe Humerus Compression Plate Sales Market Share by Country in 2023
- Figure 55. Europe Humerus Compression Plate Revenue Market Share by Country in 2023
- Figure 56. Europe Humerus Compression Plate Sales Market Share by Type (2019-2024)
- Figure 57. Europe Humerus Compression Plate Sales Market Share by Application (2019-2024)
- Figure 58. Germany Humerus Compression Plate Revenue Growth 2019-2024 (\$ Millions)
- Figure 59. France Humerus Compression Plate Revenue Growth 2019-2024 (\$ Millions)
- Figure 60. UK Humerus Compression Plate Revenue Growth 2019-2024 (\$ Millions)
- Figure 61. Italy Humerus Compression Plate Revenue Growth 2019-2024 (\$ Millions)
- Figure 62. Russia Humerus Compression Plate Revenue Growth 2019-2024 (\$ Millions)
- Figure 63. Middle East & Africa Humerus Compression Plate Sales Market Share by Country in 2023
- Figure 64. Middle East & Africa Humerus Compression Plate Revenue Market Share by Country in 2023
- Figure 65. Middle East & Africa Humerus Compression Plate Sales Market Share by Type (2019-2024)
- Figure 66. Middle East & Africa Humerus Compression Plate Sales Market Share by Application (2019-2024)
- Figure 67. Egypt Humerus Compression Plate Revenue Growth 2019-2024 (\$ Millions)
- Figure 68. South Africa Humerus Compression Plate Revenue Growth 2019-2024 (\$ Millions)
- Figure 69. Israel Humerus Compression Plate Revenue Growth 2019-2024 (\$ Millions)
- Figure 70. Turkey Humerus Compression Plate Revenue Growth 2019-2024 (\$ Millions)
- Figure 71. GCC Country Humerus Compression Plate Revenue Growth 2019-2024 (\$ Millions)
- Figure 72. Manufacturing Cost Structure Analysis of Humerus Compression Plate in 2023
- Figure 73. Manufacturing Process Analysis of Humerus Compression Plate
- Figure 74. Industry Chain Structure of Humerus Compression Plate
- Figure 75. Channels of Distribution
- Figure 76. Global Humerus Compression Plate Sales Market Forecast by Region (2025-2030)



Figure 77. Global Humerus Compression Plate Revenue Market Share Forecast by Region (2025-2030)

Figure 78. Global Humerus Compression Plate Sales Market Share Forecast by Type (2025-2030)

Figure 79. Global Humerus Compression Plate Revenue Market Share Forecast by Type (2025-2030)

Figure 80. Global Humerus Compression Plate Sales Market Share Forecast by Application (2025-2030)

Figure 81. Global Humerus Compression Plate Revenue Market Share Forecast by Application (2025-2030)



I would like to order

Product name: Global Humerus Compression Plate Market Growth 2024-2030

Product link: https://marketpublishers.com/r/G478F8D8F594EN.html

Price: US\$ 3,660.00 (Single User License / Electronic Delivery)

If you want to order Corporate License or Hard Copy, please, contact our Customer

Service:

info@marketpublishers.com

Payment

To pay by Credit Card (Visa, MasterCard, American Express, PayPal), please, click button on product page https://marketpublishers.com/r/G478F8D8F594EN.html

To pay by Wire Transfer, please, fill in your contact details in the form below:

First name:	
Last name:	
Email:	
Company:	
Address:	
City:	
Zip code:	
Country:	
Tel:	
Fax:	
Your message:	
	**All fields are required
	Custumer signature

Please, note that by ordering from marketpublishers.com you are agreeing to our Terms & Conditions at https://marketpublishers.com/docs/terms.html

To place an order via fax simply print this form, fill in the information below and fax the completed form to +44 20 7900 3970