

Global Hotel Disposable Slippers Market Growth 2023-2029

https://marketpublishers.com/r/GFF76B22CDF1EN.html

Date: November 2023

Pages: 137

Price: US\$ 3,660.00 (Single User License)

ID: GFF76B22CDF1EN

Abstracts

The report requires updating with new data and is sent in 48 hours after order is placed.

According to our LPI (LP Information) latest study, the global Hotel Disposable Slippers market size was valued at US\$ million in 2022. With growing demand in downstream market, the Hotel Disposable Slippers is forecast to a readjusted size of US\$ million by 2029 with a CAGR of % during review period.

The research report highlights the growth potential of the global Hotel Disposable Slippers market. Hotel Disposable Slippers are expected to show stable growth in the future market. However, product differentiation, reducing costs, and supply chain optimization remain crucial for the widespread adoption of Hotel Disposable Slippers. Market players need to invest in research and development, forge strategic partnerships, and align their offerings with evolving consumer preferences to capitalize on the immense opportunities presented by the Hotel Disposable Slippers market.

Key Features:

The report on Hotel Disposable Slippers market reflects various aspects and provide valuable insights into the industry.

Market Size and Growth: The research report provide an overview of the current size and growth of the Hotel Disposable Slippers market. It may include historical data, market segmentation by Type (e.g., Closed Toe Slippers, Open Toe Slippers), and regional breakdowns.

Market Drivers and Challenges: The report can identify and analyse the factors driving



the growth of the Hotel Disposable Slippers market, such as government regulations, environmental concerns, technological advancements, and changing consumer preferences. It can also highlight the challenges faced by the industry, including infrastructure limitations, range anxiety, and high upfront costs.

Competitive Landscape: The research report provides analysis of the competitive landscape within the Hotel Disposable Slippers market. It includes profiles of key players, their market share, strategies, and product offerings. The report can also highlight emerging players and their potential impact on the market.

Technological Developments: The research report can delve into the latest technological developments in the Hotel Disposable Slippers industry. This include advancements in Hotel Disposable Slippers technology, Hotel Disposable Slippers new entrants, Hotel Disposable Slippers new investment, and other innovations that are shaping the future of Hotel Disposable Slippers.

Downstream Procumbent Preference: The report can shed light on customer procumbent behaviour and adoption trends in the Hotel Disposable Slippers market. It includes factors influencing customer 'purchasing decisions, preferences for Hotel Disposable Slippers product.

Government Policies and Incentives: The research report analyse the impact of government policies and incentives on the Hotel Disposable Slippers market. This may include an assessment of regulatory frameworks, subsidies, tax incentives, and other measures aimed at promoting Hotel Disposable Slippers market. The report also evaluates the effectiveness of these policies in driving market growth.

Environmental Impact and Sustainability: The research report assess the environmental impact and sustainability aspects of the Hotel Disposable Slippers market.

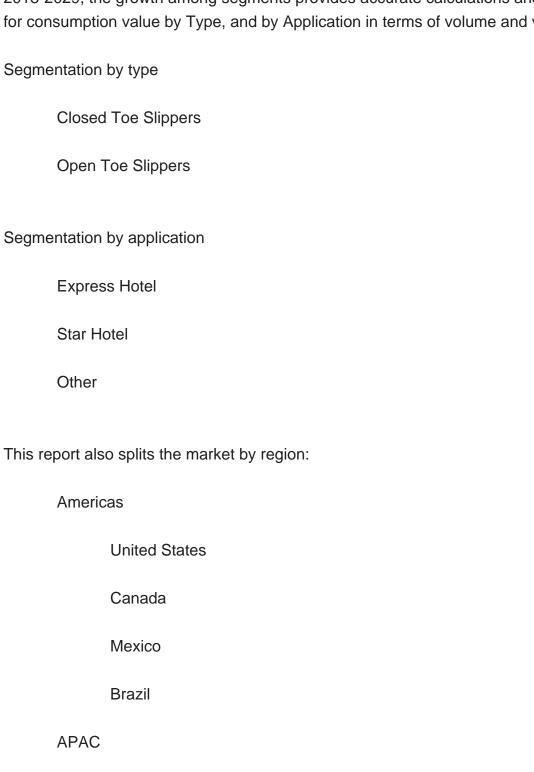
Market Forecasts and Future Outlook: Based on the analysis conducted, the research report provide market forecasts and outlook for the Hotel Disposable Slippers industry. This includes projections of market size, growth rates, regional trends, and predictions on technological advancements and policy developments.

Recommendations and Opportunities: The report conclude with recommendations for industry stakeholders, policymakers, and investors. It highlights potential opportunities for market players to capitalize on emerging trends, overcome challenges, and contribute to the growth and development of the Hotel Disposable Slippers market.



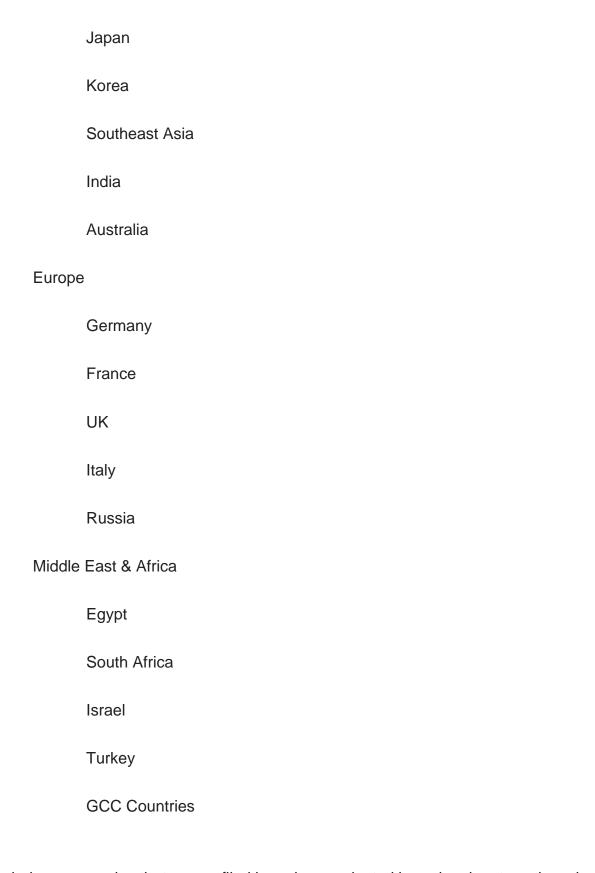
Market Segmentation:

Hotel Disposable Slippers market is split by Type and by Application. For the period 2018-2029, the growth among segments provides accurate calculations and forecasts for consumption value by Type, and by Application in terms of volume and value.



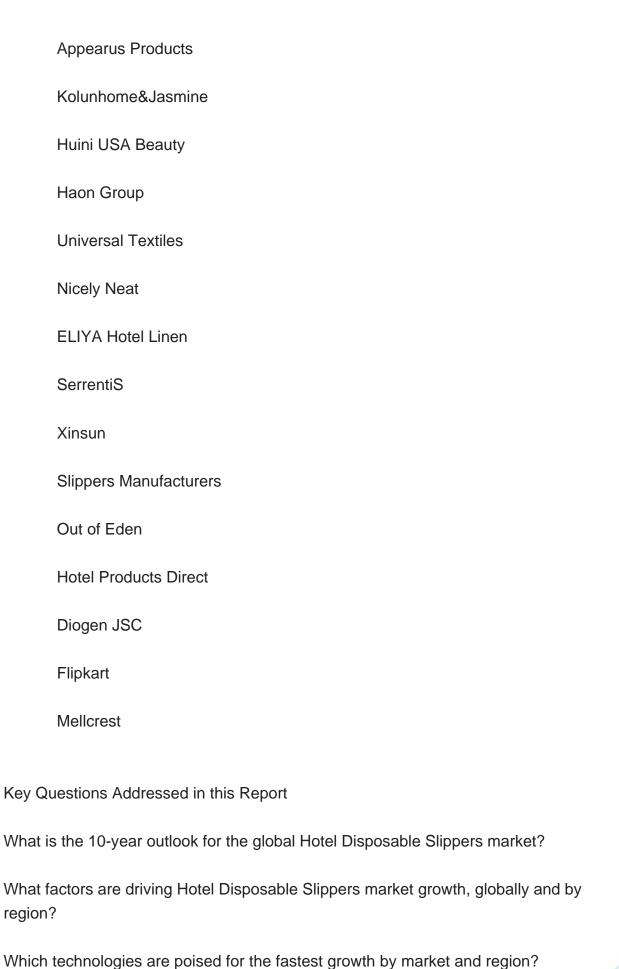
China





The below companies that are profiled have been selected based on inputs gathered from primary experts and analyzing the company's coverage, product portfolio, its market penetration.





Global Hotel Disposable Slippers Market Growth 2023-2029



How do Hotel Disposable Slippers market opportunities vary by end market size?

How does Hotel Disposable Slippers break out type, application?



Contents

1 SCOPE OF THE REPORT

- 1.1 Market Introduction
- 1.2 Years Considered
- 1.3 Research Objectives
- 1.4 Market Research Methodology
- 1.5 Research Process and Data Source
- 1.6 Economic Indicators
- 1.7 Currency Considered
- 1.8 Market Estimation Caveats

2 EXECUTIVE SUMMARY

- 2.1 World Market Overview
 - 2.1.1 Global Hotel Disposable Slippers Annual Sales 2018-2029
- 2.1.2 World Current & Future Analysis for Hotel Disposable Slippers by Geographic Region, 2018, 2022 & 2029
- 2.1.3 World Current & Future Analysis for Hotel Disposable Slippers by Country/Region, 2018, 2022 & 2029
- 2.2 Hotel Disposable Slippers Segment by Type
 - 2.2.1 Closed Toe Slippers
 - 2.2.2 Open Toe Slippers
- 2.3 Hotel Disposable Slippers Sales by Type
 - 2.3.1 Global Hotel Disposable Slippers Sales Market Share by Type (2018-2023)
- 2.3.2 Global Hotel Disposable Slippers Revenue and Market Share by Type (2018-2023)
- 2.3.3 Global Hotel Disposable Slippers Sale Price by Type (2018-2023)
- 2.4 Hotel Disposable Slippers Segment by Application
 - 2.4.1 Express Hotel
 - 2.4.2 Star Hotel
 - 2.4.3 Other
- 2.5 Hotel Disposable Slippers Sales by Application
 - 2.5.1 Global Hotel Disposable Slippers Sale Market Share by Application (2018-2023)
- 2.5.2 Global Hotel Disposable Slippers Revenue and Market Share by Application (2018-2023)
 - 2.5.3 Global Hotel Disposable Slippers Sale Price by Application (2018-2023)



3 GLOBAL HOTEL DISPOSABLE SLIPPERS BY COMPANY

- 3.1 Global Hotel Disposable Slippers Breakdown Data by Company
- 3.1.1 Global Hotel Disposable Slippers Annual Sales by Company (2018-2023)
- 3.1.2 Global Hotel Disposable Slippers Sales Market Share by Company (2018-2023)
- 3.2 Global Hotel Disposable Slippers Annual Revenue by Company (2018-2023)
 - 3.2.1 Global Hotel Disposable Slippers Revenue by Company (2018-2023)
- 3.2.2 Global Hotel Disposable Slippers Revenue Market Share by Company (2018-2023)
- 3.3 Global Hotel Disposable Slippers Sale Price by Company
- 3.4 Key Manufacturers Hotel Disposable Slippers Producing Area Distribution, Sales Area, Product Type
 - 3.4.1 Key Manufacturers Hotel Disposable Slippers Product Location Distribution
 - 3.4.2 Players Hotel Disposable Slippers Products Offered
- 3.5 Market Concentration Rate Analysis
 - 3.5.1 Competition Landscape Analysis
 - 3.5.2 Concentration Ratio (CR3, CR5 and CR10) & (2018-2023)
- 3.6 New Products and Potential Entrants
- 3.7 Mergers & Acquisitions, Expansion

4 WORLD HISTORIC REVIEW FOR HOTEL DISPOSABLE SLIPPERS BY GEOGRAPHIC REGION

- 4.1 World Historic Hotel Disposable Slippers Market Size by Geographic Region (2018-2023)
- 4.1.1 Global Hotel Disposable Slippers Annual Sales by Geographic Region (2018-2023)
- 4.1.2 Global Hotel Disposable Slippers Annual Revenue by Geographic Region (2018-2023)
- 4.2 World Historic Hotel Disposable Slippers Market Size by Country/Region (2018-2023)
 - 4.2.1 Global Hotel Disposable Slippers Annual Sales by Country/Region (2018-2023)
- 4.2.2 Global Hotel Disposable Slippers Annual Revenue by Country/Region (2018-2023)
- 4.3 Americas Hotel Disposable Slippers Sales Growth
- 4.4 APAC Hotel Disposable Slippers Sales Growth
- 4.5 Europe Hotel Disposable Slippers Sales Growth
- 4.6 Middle East & Africa Hotel Disposable Slippers Sales Growth



5 AMERICAS

- 5.1 Americas Hotel Disposable Slippers Sales by Country
 - 5.1.1 Americas Hotel Disposable Slippers Sales by Country (2018-2023)
 - 5.1.2 Americas Hotel Disposable Slippers Revenue by Country (2018-2023)
- 5.2 Americas Hotel Disposable Slippers Sales by Type
- 5.3 Americas Hotel Disposable Slippers Sales by Application
- 5.4 United States
- 5.5 Canada
- 5.6 Mexico
- 5.7 Brazil

6 APAC

- 6.1 APAC Hotel Disposable Slippers Sales by Region
 - 6.1.1 APAC Hotel Disposable Slippers Sales by Region (2018-2023)
 - 6.1.2 APAC Hotel Disposable Slippers Revenue by Region (2018-2023)
- 6.2 APAC Hotel Disposable Slippers Sales by Type
- 6.3 APAC Hotel Disposable Slippers Sales by Application
- 6.4 China
- 6.5 Japan
- 6.6 South Korea
- 6.7 Southeast Asia
- 6.8 India
- 6.9 Australia
- 6.10 China Taiwan

7 EUROPE

- 7.1 Europe Hotel Disposable Slippers by Country
 - 7.1.1 Europe Hotel Disposable Slippers Sales by Country (2018-2023)
 - 7.1.2 Europe Hotel Disposable Slippers Revenue by Country (2018-2023)
- 7.2 Europe Hotel Disposable Slippers Sales by Type
- 7.3 Europe Hotel Disposable Slippers Sales by Application
- 7.4 Germany
- 7.5 France
- 7.6 UK
- 7.7 Italy
- 7.8 Russia



8 MIDDLE EAST & AFRICA

- 8.1 Middle East & Africa Hotel Disposable Slippers by Country
 - 8.1.1 Middle East & Africa Hotel Disposable Slippers Sales by Country (2018-2023)
- 8.1.2 Middle East & Africa Hotel Disposable Slippers Revenue by Country (2018-2023)
- 8.2 Middle East & Africa Hotel Disposable Slippers Sales by Type
- 8.3 Middle East & Africa Hotel Disposable Slippers Sales by Application
- 8.4 Egypt
- 8.5 South Africa
- 8.6 Israel
- 8.7 Turkey
- 8.8 GCC Countries

9 MARKET DRIVERS, CHALLENGES AND TRENDS

- 9.1 Market Drivers & Growth Opportunities
- 9.2 Market Challenges & Risks
- 9.3 Industry Trends

10 MANUFACTURING COST STRUCTURE ANALYSIS

- 10.1 Raw Material and Suppliers
- 10.2 Manufacturing Cost Structure Analysis of Hotel Disposable Slippers
- 10.3 Manufacturing Process Analysis of Hotel Disposable Slippers
- 10.4 Industry Chain Structure of Hotel Disposable Slippers

11 MARKETING, DISTRIBUTORS AND CUSTOMER

- 11.1 Sales Channel
 - 11.1.1 Direct Channels
 - 11.1.2 Indirect Channels
- 11.2 Hotel Disposable Slippers Distributors
- 11.3 Hotel Disposable Slippers Customer

12 WORLD FORECAST REVIEW FOR HOTEL DISPOSABLE SLIPPERS BY GEOGRAPHIC REGION

12.1 Global Hotel Disposable Slippers Market Size Forecast by Region



- 12.1.1 Global Hotel Disposable Slippers Forecast by Region (2024-2029)
- 12.1.2 Global Hotel Disposable Slippers Annual Revenue Forecast by Region (2024-2029)
- 12.2 Americas Forecast by Country
- 12.3 APAC Forecast by Region
- 12.4 Europe Forecast by Country
- 12.5 Middle East & Africa Forecast by Country
- 12.6 Global Hotel Disposable Slippers Forecast by Type
- 12.7 Global Hotel Disposable Slippers Forecast by Application

13 KEY PLAYERS ANALYSIS

- 13.1 Appearus Products
 - 13.1.1 Appearus Products Company Information
- 13.1.2 Appearus Products Hotel Disposable Slippers Product Portfolios and Specifications
- 13.1.3 Appearus Products Hotel Disposable Slippers Sales, Revenue, Price and Gross Margin (2018-2023)
 - 13.1.4 Appearus Products Main Business Overview
 - 13.1.5 Appearus Products Latest Developments
- 13.2 Kolunhome&Jasmine
 - 13.2.1 Kolunhome&Jasmine Company Information
- 13.2.2 Kolunhome&Jasmine Hotel Disposable Slippers Product Portfolios and Specifications
- 13.2.3 Kolunhome&Jasmine Hotel Disposable Slippers Sales, Revenue, Price and Gross Margin (2018-2023)
 - 13.2.4 Kolunhome&Jasmine Main Business Overview
 - 13.2.5 Kolunhome&Jasmine Latest Developments
- 13.3 Huini USA Beauty
 - 13.3.1 Huini USA Beauty Company Information
- 13.3.2 Huini USA Beauty Hotel Disposable Slippers Product Portfolios and Specifications
- 13.3.3 Huini USA Beauty Hotel Disposable Slippers Sales, Revenue, Price and Gross Margin (2018-2023)
 - 13.3.4 Huini USA Beauty Main Business Overview
 - 13.3.5 Huini USA Beauty Latest Developments
- 13.4 Haon Group
 - 13.4.1 Haon Group Company Information
 - 13.4.2 Haon Group Hotel Disposable Slippers Product Portfolios and Specifications



- 13.4.3 Haon Group Hotel Disposable Slippers Sales, Revenue, Price and Gross Margin (2018-2023)
 - 13.4.4 Haon Group Main Business Overview
 - 13.4.5 Haon Group Latest Developments
- 13.5 Universal Textiles
 - 13.5.1 Universal Textiles Company Information
- 13.5.2 Universal Textiles Hotel Disposable Slippers Product Portfolios and Specifications
- 13.5.3 Universal Textiles Hotel Disposable Slippers Sales, Revenue, Price and Gross Margin (2018-2023)
 - 13.5.4 Universal Textiles Main Business Overview
 - 13.5.5 Universal Textiles Latest Developments
- 13.6 Nicely Neat
 - 13.6.1 Nicely Neat Company Information
 - 13.6.2 Nicely Neat Hotel Disposable Slippers Product Portfolios and Specifications
- 13.6.3 Nicely Neat Hotel Disposable Slippers Sales, Revenue, Price and Gross Margin (2018-2023)
 - 13.6.4 Nicely Neat Main Business Overview
 - 13.6.5 Nicely Neat Latest Developments
- 13.7 ELIYA Hotel Linen
- 13.7.1 ELIYA Hotel Linen Company Information
- 13.7.2 ELIYA Hotel Linen Hotel Disposable Slippers Product Portfolios and Specifications
- 13.7.3 ELIYA Hotel Linen Hotel Disposable Slippers Sales, Revenue, Price and Gross Margin (2018-2023)
 - 13.7.4 ELIYA Hotel Linen Main Business Overview
 - 13.7.5 ELIYA Hotel Linen Latest Developments
- 13.8 SerrentiS
 - 13.8.1 SerrentiS Company Information
 - 13.8.2 SerrentiS Hotel Disposable Slippers Product Portfolios and Specifications
- 13.8.3 SerrentiS Hotel Disposable Slippers Sales, Revenue, Price and Gross Margin (2018-2023)
 - 13.8.4 SerrentiS Main Business Overview
 - 13.8.5 SerrentiS Latest Developments
- 13.9 Xinsun
 - 13.9.1 Xinsun Company Information
 - 13.9.2 Xinsun Hotel Disposable Slippers Product Portfolios and Specifications
- 13.9.3 Xinsun Hotel Disposable Slippers Sales, Revenue, Price and Gross Margin (2018-2023)



- 13.9.4 Xinsun Main Business Overview
- 13.9.5 Xinsun Latest Developments
- 13.10 Slippers Manufacturers
 - 13.10.1 Slippers Manufacturers Company Information
- 13.10.2 Slippers Manufacturers Hotel Disposable Slippers Product Portfolios and Specifications
- 13.10.3 Slippers Manufacturers Hotel Disposable Slippers Sales, Revenue, Price and Gross Margin (2018-2023)
 - 13.10.4 Slippers Manufacturers Main Business Overview
 - 13.10.5 Slippers Manufacturers Latest Developments
- 13.11 Out of Eden
 - 13.11.1 Out of Eden Company Information
 - 13.11.2 Out of Eden Hotel Disposable Slippers Product Portfolios and Specifications
- 13.11.3 Out of Eden Hotel Disposable Slippers Sales, Revenue, Price and Gross Margin (2018-2023)
 - 13.11.4 Out of Eden Main Business Overview
 - 13.11.5 Out of Eden Latest Developments
- 13.12 Hotel Products Direct
 - 13.12.1 Hotel Products Direct Company Information
- 13.12.2 Hotel Products Direct Hotel Disposable Slippers Product Portfolios and Specifications
- 13.12.3 Hotel Products Direct Hotel Disposable Slippers Sales, Revenue, Price and Gross Margin (2018-2023)
 - 13.12.4 Hotel Products Direct Main Business Overview
 - 13.12.5 Hotel Products Direct Latest Developments
- 13.13 Diogen JSC
 - 13.13.1 Diogen JSC Company Information
 - 13.13.2 Diogen JSC Hotel Disposable Slippers Product Portfolios and Specifications
- 13.13.3 Diogen JSC Hotel Disposable Slippers Sales, Revenue, Price and Gross Margin (2018-2023)
 - 13.13.4 Diogen JSC Main Business Overview
 - 13.13.5 Diogen JSC Latest Developments
- 13.14 Flipkart
- 13.14.1 Flipkart Company Information
- 13.14.2 Flipkart Hotel Disposable Slippers Product Portfolios and Specifications
- 13.14.3 Flipkart Hotel Disposable Slippers Sales, Revenue, Price and Gross Margin (2018-2023)
 - 13.14.4 Flipkart Main Business Overview
- 13.14.5 Flipkart Latest Developments



- 13.15 Mellcrest
 - 13.15.1 Mellcrest Company Information
 - 13.15.2 Mellcrest Hotel Disposable Slippers Product Portfolios and Specifications
- 13.15.3 Mellcrest Hotel Disposable Slippers Sales, Revenue, Price and Gross Margin (2018-2023)
 - 13.15.4 Mellcrest Main Business Overview
 - 13.15.5 Mellcrest Latest Developments

14 RESEARCH FINDINGS AND CONCLUSION



List Of Tables

LIST OF TABLES

- Table 1. Hotel Disposable Slippers Annual Sales CAGR by Geographic Region (2018, 2022 & 2029) & (\$ millions)
- Table 2. Hotel Disposable Slippers Annual Sales CAGR by Country/Region (2018, 2022 & 2029) & (\$ millions)
- Table 3. Major Players of Closed Toe Slippers
- Table 4. Major Players of Open Toe Slippers
- Table 5. Global Hotel Disposable Slippers Sales by Type (2018-2023) & (K Units)
- Table 6. Global Hotel Disposable Slippers Sales Market Share by Type (2018-2023)
- Table 7. Global Hotel Disposable Slippers Revenue by Type (2018-2023) & (\$ million)
- Table 8. Global Hotel Disposable Slippers Revenue Market Share by Type (2018-2023)
- Table 9. Global Hotel Disposable Slippers Sale Price by Type (2018-2023) & (US\$/Unit)
- Table 10. Global Hotel Disposable Slippers Sales by Application (2018-2023) & (K Units)
- Table 11. Global Hotel Disposable Slippers Sales Market Share by Application (2018-2023)
- Table 12. Global Hotel Disposable Slippers Revenue by Application (2018-2023)
- Table 13. Global Hotel Disposable Slippers Revenue Market Share by Application (2018-2023)
- Table 14. Global Hotel Disposable Slippers Sale Price by Application (2018-2023) & (US\$/Unit)
- Table 15. Global Hotel Disposable Slippers Sales by Company (2018-2023) & (K Units)
- Table 16. Global Hotel Disposable Slippers Sales Market Share by Company (2018-2023)
- Table 17. Global Hotel Disposable Slippers Revenue by Company (2018-2023) (\$ Millions)
- Table 18. Global Hotel Disposable Slippers Revenue Market Share by Company (2018-2023)
- Table 19. Global Hotel Disposable Slippers Sale Price by Company (2018-2023) & (US\$/Unit)
- Table 20. Key Manufacturers Hotel Disposable Slippers Producing Area Distribution and Sales Area
- Table 21. Players Hotel Disposable Slippers Products Offered
- Table 22. Hotel Disposable Slippers Concentration Ratio (CR3, CR5 and CR10) & (2018-2023)
- Table 23. New Products and Potential Entrants



- Table 24. Mergers & Acquisitions, Expansion
- Table 25. Global Hotel Disposable Slippers Sales by Geographic Region (2018-2023) & (K Units)
- Table 26. Global Hotel Disposable Slippers Sales Market Share Geographic Region (2018-2023)
- Table 27. Global Hotel Disposable Slippers Revenue by Geographic Region (2018-2023) & (\$ millions)
- Table 28. Global Hotel Disposable Slippers Revenue Market Share by Geographic Region (2018-2023)
- Table 29. Global Hotel Disposable Slippers Sales by Country/Region (2018-2023) & (K Units)
- Table 30. Global Hotel Disposable Slippers Sales Market Share by Country/Region (2018-2023)
- Table 31. Global Hotel Disposable Slippers Revenue by Country/Region (2018-2023) & (\$ millions)
- Table 32. Global Hotel Disposable Slippers Revenue Market Share by Country/Region (2018-2023)
- Table 33. Americas Hotel Disposable Slippers Sales by Country (2018-2023) & (K Units)
- Table 34. Americas Hotel Disposable Slippers Sales Market Share by Country (2018-2023)
- Table 35. Americas Hotel Disposable Slippers Revenue by Country (2018-2023) & (\$ Millions)
- Table 36. Americas Hotel Disposable Slippers Revenue Market Share by Country (2018-2023)
- Table 37. Americas Hotel Disposable Slippers Sales by Type (2018-2023) & (K Units)
- Table 38. Americas Hotel Disposable Slippers Sales by Application (2018-2023) & (K Units)
- Table 39. APAC Hotel Disposable Slippers Sales by Region (2018-2023) & (K Units)
- Table 40. APAC Hotel Disposable Slippers Sales Market Share by Region (2018-2023)
- Table 41. APAC Hotel Disposable Slippers Revenue by Region (2018-2023) & (\$ Millions)
- Table 42. APAC Hotel Disposable Slippers Revenue Market Share by Region (2018-2023)
- Table 43. APAC Hotel Disposable Slippers Sales by Type (2018-2023) & (K Units)
- Table 44. APAC Hotel Disposable Slippers Sales by Application (2018-2023) & (K Units)
- Table 45. Europe Hotel Disposable Slippers Sales by Country (2018-2023) & (K Units)
- Table 46. Europe Hotel Disposable Slippers Sales Market Share by Country



(2018-2023)

Table 47. Europe Hotel Disposable Slippers Revenue by Country (2018-2023) & (\$ Millions)

Table 48. Europe Hotel Disposable Slippers Revenue Market Share by Country (2018-2023)

Table 49. Europe Hotel Disposable Slippers Sales by Type (2018-2023) & (K Units)

Table 50. Europe Hotel Disposable Slippers Sales by Application (2018-2023) & (K Units)

Table 51. Middle East & Africa Hotel Disposable Slippers Sales by Country (2018-2023) & (K Units)

Table 52. Middle East & Africa Hotel Disposable Slippers Sales Market Share by Country (2018-2023)

Table 53. Middle East & Africa Hotel Disposable Slippers Revenue by Country (2018-2023) & (\$ Millions)

Table 54. Middle East & Africa Hotel Disposable Slippers Revenue Market Share by Country (2018-2023)

Table 55. Middle East & Africa Hotel Disposable Slippers Sales by Type (2018-2023) & (K Units)

Table 56. Middle East & Africa Hotel Disposable Slippers Sales by Application (2018-2023) & (K Units)

Table 57. Key Market Drivers & Growth Opportunities of Hotel Disposable Slippers

Table 58. Key Market Challenges & Risks of Hotel Disposable Slippers

Table 59. Key Industry Trends of Hotel Disposable Slippers

Table 60. Hotel Disposable Slippers Raw Material

Table 61. Key Suppliers of Raw Materials

Table 62. Hotel Disposable Slippers Distributors List

Table 63. Hotel Disposable Slippers Customer List

Table 64. Global Hotel Disposable Slippers Sales Forecast by Region (2024-2029) & (K Units)

Table 65. Global Hotel Disposable Slippers Revenue Forecast by Region (2024-2029) & (\$ millions)

Table 66. Americas Hotel Disposable Slippers Sales Forecast by Country (2024-2029) & (K Units)

Table 67. Americas Hotel Disposable Slippers Revenue Forecast by Country (2024-2029) & (\$ millions)

Table 68. APAC Hotel Disposable Slippers Sales Forecast by Region (2024-2029) & (K Units)

Table 69. APAC Hotel Disposable Slippers Revenue Forecast by Region (2024-2029) & (\$ millions)



Table 70. Europe Hotel Disposable Slippers Sales Forecast by Country (2024-2029) & (K Units)

Table 71. Europe Hotel Disposable Slippers Revenue Forecast by Country (2024-2029) & (\$ millions)

Table 72. Middle East & Africa Hotel Disposable Slippers Sales Forecast by Country (2024-2029) & (K Units)

Table 73. Middle East & Africa Hotel Disposable Slippers Revenue Forecast by Country (2024-2029) & (\$ millions)

Table 74. Global Hotel Disposable Slippers Sales Forecast by Type (2024-2029) & (K Units)

Table 75. Global Hotel Disposable Slippers Revenue Forecast by Type (2024-2029) & (\$ Millions)

Table 76. Global Hotel Disposable Slippers Sales Forecast by Application (2024-2029) & (K Units)

Table 77. Global Hotel Disposable Slippers Revenue Forecast by Application (2024-2029) & (\$ Millions)

Table 78. Appearus Products Basic Information, Hotel Disposable Slippers Manufacturing Base, Sales Area and Its Competitors

Table 79. Appearus Products Hotel Disposable Slippers Product Portfolios and Specifications

Table 80. Appearus Products Hotel Disposable Slippers Sales (K Units), Revenue (\$ Million), Price (US\$/Unit) and Gross Margin (2018-2023)

Table 81. Appearus Products Main Business

Table 82. Appearus Products Latest Developments

Table 83. Kolunhome&Jasmine Basic Information, Hotel Disposable Slippers Manufacturing Base, Sales Area and Its Competitors

Table 84. Kolunhome&Jasmine Hotel Disposable Slippers Product Portfolios and Specifications

Table 85. Kolunhome&Jasmine Hotel Disposable Slippers Sales (K Units), Revenue (\$ Million), Price (US\$/Unit) and Gross Margin (2018-2023)

Table 86. Kolunhome&Jasmine Main Business

Table 87. Kolunhome&Jasmine Latest Developments

Table 88. Huini USA Beauty Basic Information, Hotel Disposable Slippers

Manufacturing Base, Sales Area and Its Competitors

Table 89. Huini USA Beauty Hotel Disposable Slippers Product Portfolios and Specifications

Table 90. Huini USA Beauty Hotel Disposable Slippers Sales (K Units), Revenue (\$ Million), Price (US\$/Unit) and Gross Margin (2018-2023)

Table 91. Huini USA Beauty Main Business



Table 92. Huini USA Beauty Latest Developments

Table 93. Haon Group Basic Information, Hotel Disposable Slippers Manufacturing

Base, Sales Area and Its Competitors

Table 94. Haon Group Hotel Disposable Slippers Product Portfolios and Specifications

Table 95. Haon Group Hotel Disposable Slippers Sales (K Units), Revenue (\$ Million),

Price (US\$/Unit) and Gross Margin (2018-2023)

Table 96. Haon Group Main Business

Table 97. Haon Group Latest Developments

Table 98. Universal Textiles Basic Information, Hotel Disposable Slippers Manufacturing

Base, Sales Area and Its Competitors

Table 99. Universal Textiles Hotel Disposable Slippers Product Portfolios and

Specifications

Table 100. Universal Textiles Hotel Disposable Slippers Sales (K Units), Revenue (\$

Million), Price (US\$/Unit) and Gross Margin (2018-2023)

Table 101. Universal Textiles Main Business

Table 102. Universal Textiles Latest Developments

Table 103. Nicely Neat Basic Information, Hotel Disposable Slippers Manufacturing

Base, Sales Area and Its Competitors

Table 104. Nicely Neat Hotel Disposable Slippers Product Portfolios and Specifications

Table 105. Nicely Neat Hotel Disposable Slippers Sales (K Units), Revenue (\$ Million),

Price (US\$/Unit) and Gross Margin (2018-2023)

Table 106. Nicely Neat Main Business

Table 107. Nicely Neat Latest Developments

Table 108. ELIYA Hotel Linen Basic Information, Hotel Disposable Slippers

Manufacturing Base, Sales Area and Its Competitors

Table 109. ELIYA Hotel Linen Hotel Disposable Slippers Product Portfolios and

Specifications

Table 110. ELIYA Hotel Linen Hotel Disposable Slippers Sales (K Units), Revenue (\$

Million), Price (US\$/Unit) and Gross Margin (2018-2023)

Table 111. ELIYA Hotel Linen Main Business

Table 112. ELIYA Hotel Linen Latest Developments

Table 113. SerrentiS Basic Information, Hotel Disposable Slippers Manufacturing Base,

Sales Area and Its Competitors

Table 114. SerrentiS Hotel Disposable Slippers Product Portfolios and Specifications

Table 115. SerrentiS Hotel Disposable Slippers Sales (K Units), Revenue (\$ Million),

Price (US\$/Unit) and Gross Margin (2018-2023)

Table 116. SerrentiS Main Business

Table 117. SerrentiS Latest Developments

Table 118. Xinsun Basic Information, Hotel Disposable Slippers Manufacturing Base,



Sales Area and Its Competitors

Table 119. Xinsun Hotel Disposable Slippers Product Portfolios and Specifications

Table 120. Xinsun Hotel Disposable Slippers Sales (K Units), Revenue (\$ Million), Price

(US\$/Unit) and Gross Margin (2018-2023)

Table 121. Xinsun Main Business

Table 122. Xinsun Latest Developments

Table 123. Slippers Manufacturers Basic Information, Hotel Disposable Slippers

Manufacturing Base, Sales Area and Its Competitors

Table 124. Slippers Manufacturers Hotel Disposable Slippers Product Portfolios and Specifications

Table 125. Slippers Manufacturers Hotel Disposable Slippers Sales (K Units), Revenue

(\$ Million), Price (US\$/Unit) and Gross Margin (2018-2023)

Table 126. Slippers Manufacturers Main Business

Table 127. Slippers Manufacturers Latest Developments

Table 128. Out of Eden Basic Information, Hotel Disposable Slippers Manufacturing

Base, Sales Area and Its Competitors

Table 129. Out of Eden Hotel Disposable Slippers Product Portfolios and Specifications

Table 130. Out of Eden Hotel Disposable Slippers Sales (K Units), Revenue (\$ Million),

Price (US\$/Unit) and Gross Margin (2018-2023)

Table 131. Out of Eden Main Business

Table 132. Out of Eden Latest Developments

Table 133. Hotel Products Direct Basic Information, Hotel Disposable Slippers

Manufacturing Base, Sales Area and Its Competitors

Table 134. Hotel Products Direct Hotel Disposable Slippers Product Portfolios and

Specifications

Table 135. Hotel Products Direct Hotel Disposable Slippers Sales (K Units), Revenue (\$

Million), Price (US\$/Unit) and Gross Margin (2018-2023)

Table 136. Hotel Products Direct Main Business

Table 137. Hotel Products Direct Latest Developments

Table 138. Diogen JSC Basic Information, Hotel Disposable Slippers Manufacturing

Base, Sales Area and Its Competitors

Table 139. Diogen JSC Hotel Disposable Slippers Product Portfolios and Specifications

Table 140. Diogen JSC Hotel Disposable Slippers Sales (K Units), Revenue (\$ Million),

Price (US\$/Unit) and Gross Margin (2018-2023)

Table 141. Diogen JSC Main Business

Table 142. Diogen JSC Latest Developments

Table 143. Flipkart Basic Information, Hotel Disposable Slippers Manufacturing Base,

Sales Area and Its Competitors

Table 144. Flipkart Hotel Disposable Slippers Product Portfolios and Specifications



Table 145. Flipkart Hotel Disposable Slippers Sales (K Units), Revenue (\$ Million), Price (US\$/Unit) and Gross Margin (2018-2023)

Table 146. Flipkart Main Business

Table 147. Flipkart Latest Developments

Table 148. Mellcrest Basic Information, Hotel Disposable Slippers Manufacturing Base,

Sales Area and Its Competitors

Table 149. Mellcrest Hotel Disposable Slippers Product Portfolios and Specifications

Table 150. Mellcrest Hotel Disposable Slippers Sales (K Units), Revenue (\$ Million),

Price (US\$/Unit) and Gross Margin (2018-2023)

Table 151. Mellcrest Main Business

Table 152. Mellcrest Latest Developments



List Of Figures

LIST OF FIGURES

- Figure 1. Picture of Hotel Disposable Slippers
- Figure 2. Hotel Disposable Slippers Report Years Considered
- Figure 3. Research Objectives
- Figure 4. Research Methodology
- Figure 5. Research Process and Data Source
- Figure 6. Global Hotel Disposable Slippers Sales Growth Rate 2018-2029 (K Units)
- Figure 7. Global Hotel Disposable Slippers Revenue Growth Rate 2018-2029 (\$ Millions)
- Figure 8. Hotel Disposable Slippers Sales by Region (2018, 2022 & 2029) & (\$ Millions)
- Figure 9. Product Picture of Closed Toe Slippers
- Figure 10. Product Picture of Open Toe Slippers
- Figure 11. Global Hotel Disposable Slippers Sales Market Share by Type in 2022
- Figure 12. Global Hotel Disposable Slippers Revenue Market Share by Type (2018-2023)
- Figure 13. Hotel Disposable Slippers Consumed in Express Hotel
- Figure 14. Global Hotel Disposable Slippers Market: Express Hotel (2018-2023) & (K Units)
- Figure 15. Hotel Disposable Slippers Consumed in Star Hotel
- Figure 16. Global Hotel Disposable Slippers Market: Star Hotel (2018-2023) & (K Units)
- Figure 17. Hotel Disposable Slippers Consumed in Other
- Figure 18. Global Hotel Disposable Slippers Market: Other (2018-2023) & (K Units)
- Figure 19. Global Hotel Disposable Slippers Sales Market Share by Application (2022)
- Figure 20. Global Hotel Disposable Slippers Revenue Market Share by Application in 2022
- Figure 21. Hotel Disposable Slippers Sales Market by Company in 2022 (K Units)
- Figure 22. Global Hotel Disposable Slippers Sales Market Share by Company in 2022
- Figure 23. Hotel Disposable Slippers Revenue Market by Company in 2022 (\$ Million)
- Figure 24. Global Hotel Disposable Slippers Revenue Market Share by Company in 2022
- Figure 25. Global Hotel Disposable Slippers Sales Market Share by Geographic Region (2018-2023)
- Figure 26. Global Hotel Disposable Slippers Revenue Market Share by Geographic Region in 2022
- Figure 27. Americas Hotel Disposable Slippers Sales 2018-2023 (K Units)
- Figure 28. Americas Hotel Disposable Slippers Revenue 2018-2023 (\$ Millions)



- Figure 29. APAC Hotel Disposable Slippers Sales 2018-2023 (K Units)
- Figure 30. APAC Hotel Disposable Slippers Revenue 2018-2023 (\$ Millions)
- Figure 31. Europe Hotel Disposable Slippers Sales 2018-2023 (K Units)
- Figure 32. Europe Hotel Disposable Slippers Revenue 2018-2023 (\$ Millions)
- Figure 33. Middle East & Africa Hotel Disposable Slippers Sales 2018-2023 (K Units)
- Figure 34. Middle East & Africa Hotel Disposable Slippers Revenue 2018-2023 (\$ Millions)
- Figure 35. Americas Hotel Disposable Slippers Sales Market Share by Country in 2022
- Figure 36. Americas Hotel Disposable Slippers Revenue Market Share by Country in 2022
- Figure 37. Americas Hotel Disposable Slippers Sales Market Share by Type (2018-2023)
- Figure 38. Americas Hotel Disposable Slippers Sales Market Share by Application (2018-2023)
- Figure 39. United States Hotel Disposable Slippers Revenue Growth 2018-2023 (\$ Millions)
- Figure 40. Canada Hotel Disposable Slippers Revenue Growth 2018-2023 (\$ Millions)
- Figure 41. Mexico Hotel Disposable Slippers Revenue Growth 2018-2023 (\$ Millions)
- Figure 42. Brazil Hotel Disposable Slippers Revenue Growth 2018-2023 (\$ Millions)
- Figure 43. APAC Hotel Disposable Slippers Sales Market Share by Region in 2022
- Figure 44. APAC Hotel Disposable Slippers Revenue Market Share by Regions in 2022.
- Figure 45. APAC Hotel Disposable Slippers Sales Market Share by Type (2018-2023)
- Figure 46. APAC Hotel Disposable Slippers Sales Market Share by Application (2018-2023)
- Figure 47. China Hotel Disposable Slippers Revenue Growth 2018-2023 (\$ Millions)
- Figure 48. Japan Hotel Disposable Slippers Revenue Growth 2018-2023 (\$ Millions)
- Figure 49. South Korea Hotel Disposable Slippers Revenue Growth 2018-2023 (\$ Millions)
- Figure 50. Southeast Asia Hotel Disposable Slippers Revenue Growth 2018-2023 (\$ Millions)
- Figure 51. India Hotel Disposable Slippers Revenue Growth 2018-2023 (\$ Millions)
- Figure 52. Australia Hotel Disposable Slippers Revenue Growth 2018-2023 (\$ Millions)
- Figure 53. China Taiwan Hotel Disposable Slippers Revenue Growth 2018-2023 (\$ Millions)
- Figure 54. Europe Hotel Disposable Slippers Sales Market Share by Country in 2022
- Figure 55. Europe Hotel Disposable Slippers Revenue Market Share by Country in 2022
- Figure 56. Europe Hotel Disposable Slippers Sales Market Share by Type (2018-2023)
- Figure 57. Europe Hotel Disposable Slippers Sales Market Share by Application (2018-2023)



- Figure 58. Germany Hotel Disposable Slippers Revenue Growth 2018-2023 (\$ Millions)
- Figure 59. France Hotel Disposable Slippers Revenue Growth 2018-2023 (\$ Millions)
- Figure 60. UK Hotel Disposable Slippers Revenue Growth 2018-2023 (\$ Millions)
- Figure 61. Italy Hotel Disposable Slippers Revenue Growth 2018-2023 (\$ Millions)
- Figure 62. Russia Hotel Disposable Slippers Revenue Growth 2018-2023 (\$ Millions)
- Figure 63. Middle East & Africa Hotel Disposable Slippers Sales Market Share by Country in 2022
- Figure 64. Middle East & Africa Hotel Disposable Slippers Revenue Market Share by Country in 2022
- Figure 65. Middle East & Africa Hotel Disposable Slippers Sales Market Share by Type (2018-2023)
- Figure 66. Middle East & Africa Hotel Disposable Slippers Sales Market Share by Application (2018-2023)
- Figure 67. Egypt Hotel Disposable Slippers Revenue Growth 2018-2023 (\$ Millions)
- Figure 68. South Africa Hotel Disposable Slippers Revenue Growth 2018-2023 (\$ Millions)
- Figure 69. Israel Hotel Disposable Slippers Revenue Growth 2018-2023 (\$ Millions)
- Figure 70. Turkey Hotel Disposable Slippers Revenue Growth 2018-2023 (\$ Millions)
- Figure 71. GCC Country Hotel Disposable Slippers Revenue Growth 2018-2023 (\$ Millions)
- Figure 72. Manufacturing Cost Structure Analysis of Hotel Disposable Slippers in 2022
- Figure 73. Manufacturing Process Analysis of Hotel Disposable Slippers
- Figure 74. Industry Chain Structure of Hotel Disposable Slippers
- Figure 75. Channels of Distribution
- Figure 76. Global Hotel Disposable Slippers Sales Market Forecast by Region (2024-2029)
- Figure 77. Global Hotel Disposable Slippers Revenue Market Share Forecast by Region (2024-2029)
- Figure 78. Global Hotel Disposable Slippers Sales Market Share Forecast by Type (2024-2029)
- Figure 79. Global Hotel Disposable Slippers Revenue Market Share Forecast by Type (2024-2029)
- Figure 80. Global Hotel Disposable Slippers Sales Market Share Forecast by Application (2024-2029)
- Figure 81. Global Hotel Disposable Slippers Revenue Market Share Forecast by Application (2024-2029)



I would like to order

Product name: Global Hotel Disposable Slippers Market Growth 2023-2029

Product link: https://marketpublishers.com/r/GFF76B22CDF1EN.html

Price: US\$ 3,660.00 (Single User License / Electronic Delivery)

If you want to order Corporate License or Hard Copy, please, contact our Customer

Service:

info@marketpublishers.com

Payment

To pay by Credit Card (Visa, MasterCard, American Express, PayPal), please, click button on product page https://marketpublishers.com/r/GFF76B22CDF1EN.html

To pay by Wire Transfer, please, fill in your contact details in the form below:

First name:	
Last name:	
Email:	
Company:	
Address:	
City:	
Zip code:	
Country:	
Tel:	
Fax:	
Your message:	
	**All fields are required
	Custumer signature

Please, note that by ordering from marketpublishers.com you are agreeing to our Terms & Conditions at https://marketpublishers.com/docs/terms.html

To place an order via fax simply print this form, fill in the information below and fax the completed form to +44 20 7900 3970