

Global Hot Wire CNC Foam Cutter Market Growth 2023-2029

https://marketpublishers.com/r/GFEEBDAB6C19EN.html

Date: October 2023

Pages: 104

Price: US\$ 3,660.00 (Single User License)

ID: GFEEBDAB6C19EN

Abstracts

The report requires updating with new data and is sent in 48 hours after order is placed.

According to our LPI (LP Information) latest study, the global Hot Wire CNC Foam Cutter market size was valued at US\$ million in 2022. With growing demand in downstream market, the Hot Wire CNC Foam Cutter is forecast to a readjusted size of US\$ million by 2029 with a CAGR of % during review period.

The research report highlights the growth potential of the global Hot Wire CNC Foam Cutter market. Hot Wire CNC Foam Cutter are expected to show stable growth in the future market. However, product differentiation, reducing costs, and supply chain optimization remain crucial for the widespread adoption of Hot Wire CNC Foam Cutter. Market players need to invest in research and development, forge strategic partnerships, and align their offerings with evolving consumer preferences to capitalize on the immense opportunities presented by the Hot Wire CNC Foam Cutter market.

Key Features:

The report on Hot Wire CNC Foam Cutter market reflects various aspects and provide valuable insights into the industry.

Market Size and Growth: The research report provide an overview of the current size and growth of the Hot Wire CNC Foam Cutter market. It may include historical data, market segmentation by Type (e.g., Horizontal Type, Vertical Type), and regional breakdowns.

Market Drivers and Challenges: The report can identify and analyse the factors driving



the growth of the Hot Wire CNC Foam Cutter market, such as government regulations, environmental concerns, technological advancements, and changing consumer preferences. It can also highlight the challenges faced by the industry, including infrastructure limitations, range anxiety, and high upfront costs.

Competitive Landscape: The research report provides analysis of the competitive landscape within the Hot Wire CNC Foam Cutter market. It includes profiles of key players, their market share, strategies, and product offerings. The report can also highlight emerging players and their potential impact on the market.

Technological Developments: The research report can delve into the latest technological developments in the Hot Wire CNC Foam Cutter industry. This include advancements in Hot Wire CNC Foam Cutter technology, Hot Wire CNC Foam Cutter new entrants, Hot Wire CNC Foam Cutter new investment, and other innovations that are shaping the future of Hot Wire CNC Foam Cutter.

Downstream Procumbent Preference: The report can shed light on customer procumbent behaviour and adoption trends in the Hot Wire CNC Foam Cutter market. It includes factors influencing customer 'purchasing decisions, preferences for Hot Wire CNC Foam Cutter product.

Government Policies and Incentives: The research report analyse the impact of government policies and incentives on the Hot Wire CNC Foam Cutter market. This may include an assessment of regulatory frameworks, subsidies, tax incentives, and other measures aimed at promoting Hot Wire CNC Foam Cutter market. The report also evaluates the effectiveness of these policies in driving market growth.

Environmental Impact and Sustainability: The research report assess the environmental impact and sustainability aspects of the Hot Wire CNC Foam Cutter market.

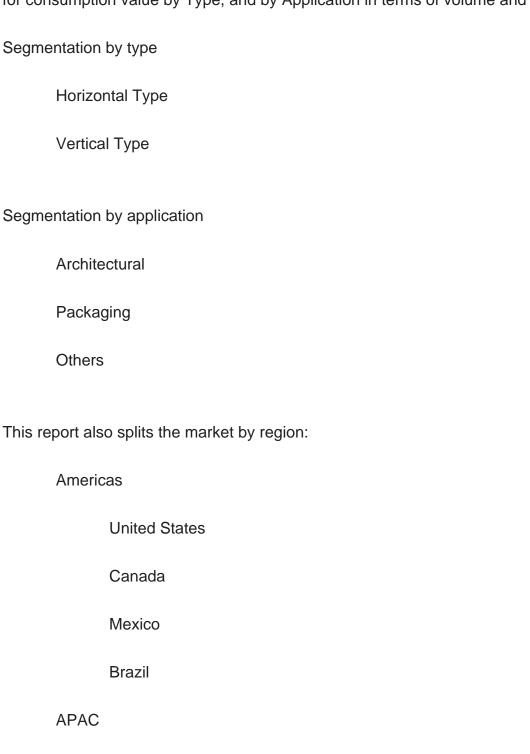
Market Forecasts and Future Outlook: Based on the analysis conducted, the research report provide market forecasts and outlook for the Hot Wire CNC Foam Cutter industry. This includes projections of market size, growth rates, regional trends, and predictions on technological advancements and policy developments.

Recommendations and Opportunities: The report conclude with recommendations for industry stakeholders, policymakers, and investors. It highlights potential opportunities for market players to capitalize on emerging trends, overcome challenges, and contribute to the growth and development of the Hot Wire CNC Foam Cutter market.



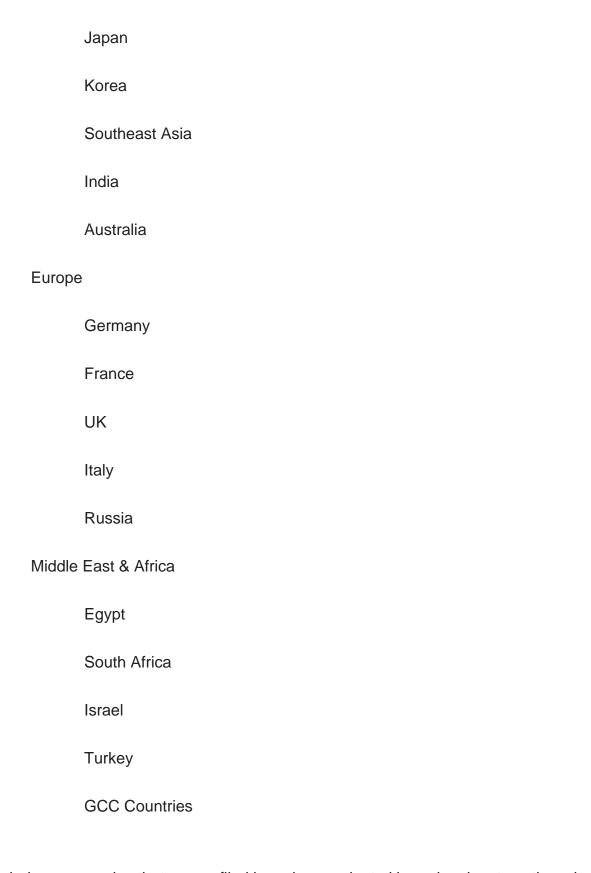
Market Segmentation:

Hot Wire CNC Foam Cutter market is split by Type and by Application. For the period 2018-2029, the growth among segments provides accurate calculations and forecasts for consumption value by Type, and by Application in terms of volume and value.



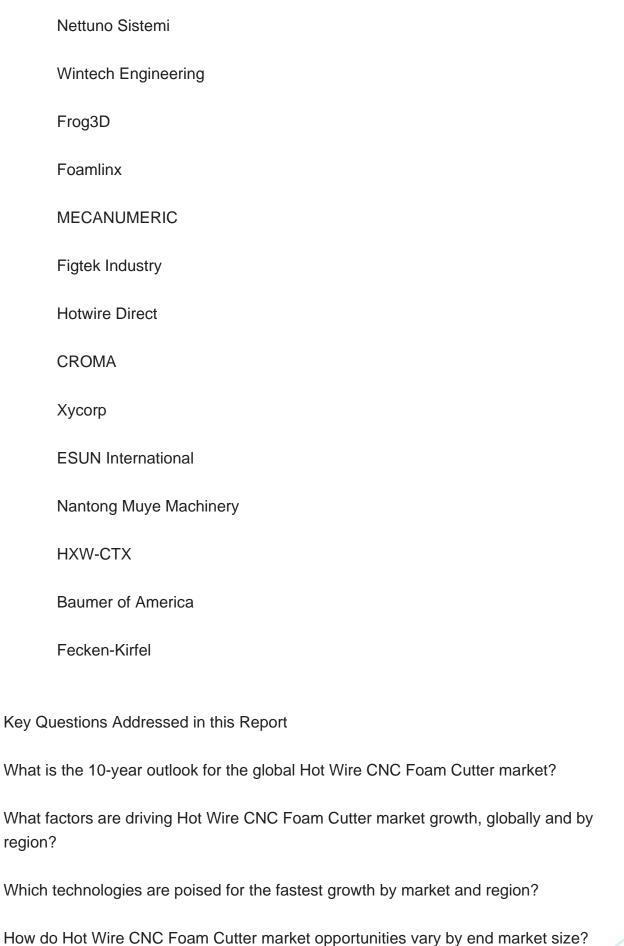
China





The below companies that are profiled have been selected based on inputs gathered from primary experts and analyzing the company's coverage, product portfolio, its market penetration.







How does Hot Wire CNC Foam Cutter break out type, application?



Contents

1 SCOPE OF THE REPORT

- 1.1 Market Introduction
- 1.2 Years Considered
- 1.3 Research Objectives
- 1.4 Market Research Methodology
- 1.5 Research Process and Data Source
- 1.6 Economic Indicators
- 1.7 Currency Considered
- 1.8 Market Estimation Caveats

2 EXECUTIVE SUMMARY

- 2.1 World Market Overview
 - 2.1.1 Global Hot Wire CNC Foam Cutter Annual Sales 2018-2029
- 2.1.2 World Current & Future Analysis for Hot Wire CNC Foam Cutter by Geographic Region, 2018, 2022 & 2029
- 2.1.3 World Current & Future Analysis for Hot Wire CNC Foam Cutter by Country/Region, 2018, 2022 & 2029
- 2.2 Hot Wire CNC Foam Cutter Segment by Type
 - 2.2.1 Horizontal Type
 - 2.2.2 Vertical Type
- 2.3 Hot Wire CNC Foam Cutter Sales by Type
 - 2.3.1 Global Hot Wire CNC Foam Cutter Sales Market Share by Type (2018-2023)
- 2.3.2 Global Hot Wire CNC Foam Cutter Revenue and Market Share by Type (2018-2023)
- 2.3.3 Global Hot Wire CNC Foam Cutter Sale Price by Type (2018-2023)
- 2.4 Hot Wire CNC Foam Cutter Segment by Application
 - 2.4.1 Architectural
 - 2.4.2 Packaging
 - 2.4.3 Others
- 2.5 Hot Wire CNC Foam Cutter Sales by Application
- 2.5.1 Global Hot Wire CNC Foam Cutter Sale Market Share by Application (2018-2023)
- 2.5.2 Global Hot Wire CNC Foam Cutter Revenue and Market Share by Application (2018-2023)
- 2.5.3 Global Hot Wire CNC Foam Cutter Sale Price by Application (2018-2023)



3 GLOBAL HOT WIRE CNC FOAM CUTTER BY COMPANY

- 3.1 Global Hot Wire CNC Foam Cutter Breakdown Data by Company
 - 3.1.1 Global Hot Wire CNC Foam Cutter Annual Sales by Company (2018-2023)
- 3.1.2 Global Hot Wire CNC Foam Cutter Sales Market Share by Company (2018-2023)
- 3.2 Global Hot Wire CNC Foam Cutter Annual Revenue by Company (2018-2023)
 - 3.2.1 Global Hot Wire CNC Foam Cutter Revenue by Company (2018-2023)
- 3.2.2 Global Hot Wire CNC Foam Cutter Revenue Market Share by Company (2018-2023)
- 3.3 Global Hot Wire CNC Foam Cutter Sale Price by Company
- 3.4 Key Manufacturers Hot Wire CNC Foam Cutter Producing Area Distribution, Sales Area, Product Type
 - 3.4.1 Key Manufacturers Hot Wire CNC Foam Cutter Product Location Distribution
 - 3.4.2 Players Hot Wire CNC Foam Cutter Products Offered
- 3.5 Market Concentration Rate Analysis
 - 3.5.1 Competition Landscape Analysis
 - 3.5.2 Concentration Ratio (CR3, CR5 and CR10) & (2018-2023)
- 3.6 New Products and Potential Entrants
- 3.7 Mergers & Acquisitions, Expansion

4 WORLD HISTORIC REVIEW FOR HOT WIRE CNC FOAM CUTTER BY GEOGRAPHIC REGION

- 4.1 World Historic Hot Wire CNC Foam Cutter Market Size by Geographic Region (2018-2023)
- 4.1.1 Global Hot Wire CNC Foam Cutter Annual Sales by Geographic Region (2018-2023)
- 4.1.2 Global Hot Wire CNC Foam Cutter Annual Revenue by Geographic Region (2018-2023)
- 4.2 World Historic Hot Wire CNC Foam Cutter Market Size by Country/Region (2018-2023)
- 4.2.1 Global Hot Wire CNC Foam Cutter Annual Sales by Country/Region (2018-2023)
- 4.2.2 Global Hot Wire CNC Foam Cutter Annual Revenue by Country/Region (2018-2023)
- 4.3 Americas Hot Wire CNC Foam Cutter Sales Growth
- 4.4 APAC Hot Wire CNC Foam Cutter Sales Growth
- 4.5 Europe Hot Wire CNC Foam Cutter Sales Growth



4.6 Middle East & Africa Hot Wire CNC Foam Cutter Sales Growth

5 AMERICAS

- 5.1 Americas Hot Wire CNC Foam Cutter Sales by Country
- 5.1.1 Americas Hot Wire CNC Foam Cutter Sales by Country (2018-2023)
- 5.1.2 Americas Hot Wire CNC Foam Cutter Revenue by Country (2018-2023)
- 5.2 Americas Hot Wire CNC Foam Cutter Sales by Type
- 5.3 Americas Hot Wire CNC Foam Cutter Sales by Application
- 5.4 United States
- 5.5 Canada
- 5.6 Mexico
- 5.7 Brazil

6 APAC

- 6.1 APAC Hot Wire CNC Foam Cutter Sales by Region
 - 6.1.1 APAC Hot Wire CNC Foam Cutter Sales by Region (2018-2023)
 - 6.1.2 APAC Hot Wire CNC Foam Cutter Revenue by Region (2018-2023)
- 6.2 APAC Hot Wire CNC Foam Cutter Sales by Type
- 6.3 APAC Hot Wire CNC Foam Cutter Sales by Application
- 6.4 China
- 6.5 Japan
- 6.6 South Korea
- 6.7 Southeast Asia
- 6.8 India
- 6.9 Australia
- 6.10 China Taiwan

7 EUROPE

- 7.1 Europe Hot Wire CNC Foam Cutter by Country
 - 7.1.1 Europe Hot Wire CNC Foam Cutter Sales by Country (2018-2023)
 - 7.1.2 Europe Hot Wire CNC Foam Cutter Revenue by Country (2018-2023)
- 7.2 Europe Hot Wire CNC Foam Cutter Sales by Type
- 7.3 Europe Hot Wire CNC Foam Cutter Sales by Application
- 7.4 Germany
- 7.5 France
- 7.6 UK



- 7.7 Italy
- 7.8 Russia

8 MIDDLE EAST & AFRICA

- 8.1 Middle East & Africa Hot Wire CNC Foam Cutter by Country
 - 8.1.1 Middle East & Africa Hot Wire CNC Foam Cutter Sales by Country (2018-2023)
- 8.1.2 Middle East & Africa Hot Wire CNC Foam Cutter Revenue by Country (2018-2023)
- 8.2 Middle East & Africa Hot Wire CNC Foam Cutter Sales by Type
- 8.3 Middle East & Africa Hot Wire CNC Foam Cutter Sales by Application
- 8.4 Egypt
- 8.5 South Africa
- 8.6 Israel
- 8.7 Turkey
- 8.8 GCC Countries

9 MARKET DRIVERS, CHALLENGES AND TRENDS

- 9.1 Market Drivers & Growth Opportunities
- 9.2 Market Challenges & Risks
- 9.3 Industry Trends

10 MANUFACTURING COST STRUCTURE ANALYSIS

- 10.1 Raw Material and Suppliers
- 10.2 Manufacturing Cost Structure Analysis of Hot Wire CNC Foam Cutter
- 10.3 Manufacturing Process Analysis of Hot Wire CNC Foam Cutter
- 10.4 Industry Chain Structure of Hot Wire CNC Foam Cutter

11 MARKETING, DISTRIBUTORS AND CUSTOMER

- 11.1 Sales Channel
 - 11.1.1 Direct Channels
 - 11.1.2 Indirect Channels
- 11.2 Hot Wire CNC Foam Cutter Distributors
- 11.3 Hot Wire CNC Foam Cutter Customer

12 WORLD FORECAST REVIEW FOR HOT WIRE CNC FOAM CUTTER BY



GEOGRAPHIC REGION

- 12.1 Global Hot Wire CNC Foam Cutter Market Size Forecast by Region
 - 12.1.1 Global Hot Wire CNC Foam Cutter Forecast by Region (2024-2029)
- 12.1.2 Global Hot Wire CNC Foam Cutter Annual Revenue Forecast by Region (2024-2029)
- 12.2 Americas Forecast by Country
- 12.3 APAC Forecast by Region
- 12.4 Europe Forecast by Country
- 12.5 Middle East & Africa Forecast by Country
- 12.6 Global Hot Wire CNC Foam Cutter Forecast by Type
- 12.7 Global Hot Wire CNC Foam Cutter Forecast by Application

13 KEY PLAYERS ANALYSIS

- 13.1 Nettuno Sistemi
 - 13.1.1 Nettuno Sistemi Company Information
- 13.1.2 Nettuno Sistemi Hot Wire CNC Foam Cutter Product Portfolios and

Specifications

- 13.1.3 Nettuno Sistemi Hot Wire CNC Foam Cutter Sales, Revenue, Price and Gross Margin (2018-2023)
 - 13.1.4 Nettuno Sistemi Main Business Overview
 - 13.1.5 Nettuno Sistemi Latest Developments
- 13.2 Wintech Engineering
 - 13.2.1 Wintech Engineering Company Information
- 13.2.2 Wintech Engineering Hot Wire CNC Foam Cutter Product Portfolios and Specifications
- 13.2.3 Wintech Engineering Hot Wire CNC Foam Cutter Sales, Revenue, Price and Gross Margin (2018-2023)
 - 13.2.4 Wintech Engineering Main Business Overview
 - 13.2.5 Wintech Engineering Latest Developments
- 13.3 Frog3D
 - 13.3.1 Frog3D Company Information
 - 13.3.2 Frog3D Hot Wire CNC Foam Cutter Product Portfolios and Specifications
- 13.3.3 Frog3D Hot Wire CNC Foam Cutter Sales, Revenue, Price and Gross Margin (2018-2023)
 - 13.3.4 Frog3D Main Business Overview
 - 13.3.5 Frog3D Latest Developments
- 13.4 Foamlinx



- 13.4.1 Foamlinx Company Information
- 13.4.2 Foamlinx Hot Wire CNC Foam Cutter Product Portfolios and Specifications
- 13.4.3 Foamlinx Hot Wire CNC Foam Cutter Sales, Revenue, Price and Gross Margin (2018-2023)
 - 13.4.4 Foamlinx Main Business Overview
 - 13.4.5 Foamlinx Latest Developments
- 13.5 MECANUMERIC
 - 13.5.1 MECANUMERIC Company Information
- 13.5.2 MECANUMERIC Hot Wire CNC Foam Cutter Product Portfolios and

Specifications

- 13.5.3 MECANUMERIC Hot Wire CNC Foam Cutter Sales, Revenue, Price and Gross Margin (2018-2023)
 - 13.5.4 MECANUMERIC Main Business Overview
 - 13.5.5 MECANUMERIC Latest Developments
- 13.6 Figtek Industry
 - 13.6.1 Figtek Industry Company Information
- 13.6.2 Figtek Industry Hot Wire CNC Foam Cutter Product Portfolios and Specifications
- 13.6.3 Figtek Industry Hot Wire CNC Foam Cutter Sales, Revenue, Price and Gross Margin (2018-2023)
 - 13.6.4 Figtek Industry Main Business Overview
 - 13.6.5 Figtek Industry Latest Developments
- 13.7 Hotwire Direct
 - 13.7.1 Hotwire Direct Company Information
 - 13.7.2 Hotwire Direct Hot Wire CNC Foam Cutter Product Portfolios and Specifications
- 13.7.3 Hotwire Direct Hot Wire CNC Foam Cutter Sales, Revenue, Price and Gross Margin (2018-2023)
 - 13.7.4 Hotwire Direct Main Business Overview
 - 13.7.5 Hotwire Direct Latest Developments
- **13.8 CROMA**
 - 13.8.1 CROMA Company Information
 - 13.8.2 CROMA Hot Wire CNC Foam Cutter Product Portfolios and Specifications
- 13.8.3 CROMA Hot Wire CNC Foam Cutter Sales, Revenue, Price and Gross Margin (2018-2023)
 - 13.8.4 CROMA Main Business Overview
 - 13.8.5 CROMA Latest Developments
- 13.9 Xycorp
 - 13.9.1 Xycorp Company Information
 - 13.9.2 Xycorp Hot Wire CNC Foam Cutter Product Portfolios and Specifications



- 13.9.3 Xycorp Hot Wire CNC Foam Cutter Sales, Revenue, Price and Gross Margin (2018-2023)
 - 13.9.4 Xycorp Main Business Overview
 - 13.9.5 Xycorp Latest Developments
- 13.10 ESUN International
 - 13.10.1 ESUN International Company Information
- 13.10.2 ESUN International Hot Wire CNC Foam Cutter Product Portfolios and Specifications
- 13.10.3 ESUN International Hot Wire CNC Foam Cutter Sales, Revenue, Price and Gross Margin (2018-2023)
 - 13.10.4 ESUN International Main Business Overview
 - 13.10.5 ESUN International Latest Developments
- 13.11 Nantong Muye Machinery
 - 13.11.1 Nantong Muye Machinery Company Information
- 13.11.2 Nantong Muye Machinery Hot Wire CNC Foam Cutter Product Portfolios and Specifications
- 13.11.3 Nantong Muye Machinery Hot Wire CNC Foam Cutter Sales, Revenue, Price and Gross Margin (2018-2023)
 - 13.11.4 Nantong Muye Machinery Main Business Overview
 - 13.11.5 Nantong Muye Machinery Latest Developments
- 13.12 HXW-CTX
 - 13.12.1 HXW-CTX Company Information
- 13.12.2 HXW-CTX Hot Wire CNC Foam Cutter Product Portfolios and Specifications
- 13.12.3 HXW-CTX Hot Wire CNC Foam Cutter Sales, Revenue, Price and Gross Margin (2018-2023)
 - 13.12.4 HXW-CTX Main Business Overview
 - 13.12.5 HXW-CTX Latest Developments
- 13.13 Baumer of America
 - 13.13.1 Baumer of America Company Information
- 13.13.2 Baumer of America Hot Wire CNC Foam Cutter Product Portfolios and Specifications
- 13.13.3 Baumer of America Hot Wire CNC Foam Cutter Sales, Revenue, Price and Gross Margin (2018-2023)
 - 13.13.4 Baumer of America Main Business Overview
 - 13.13.5 Baumer of America Latest Developments
- 13.14 Fecken-Kirfel
- 13.14.1 Fecken-Kirfel Company Information
- 13.14.2 Fecken-Kirfel Hot Wire CNC Foam Cutter Product Portfolios and



- 13.14.3 Fecken-Kirfel Hot Wire CNC Foam Cutter Sales, Revenue, Price and Gross Margin (2018-2023)
 - 13.14.4 Fecken-Kirfel Main Business Overview
 - 13.14.5 Fecken-Kirfel Latest Developments

14 RESEARCH FINDINGS AND CONCLUSION



List Of Tables

LIST OF TABLES

- Table 1. Hot Wire CNC Foam Cutter Annual Sales CAGR by Geographic Region (2018, 2022 & 2029) & (\$ millions)
- Table 2. Hot Wire CNC Foam Cutter Annual Sales CAGR by Country/Region (2018, 2022 & 2029) & (\$ millions)
- Table 3. Major Players of Horizontal Type
- Table 4. Major Players of Vertical Type
- Table 5. Global Hot Wire CNC Foam Cutter Sales by Type (2018-2023) & (Units)
- Table 6. Global Hot Wire CNC Foam Cutter Sales Market Share by Type (2018-2023)
- Table 7. Global Hot Wire CNC Foam Cutter Revenue by Type (2018-2023) & (\$ million)
- Table 8. Global Hot Wire CNC Foam Cutter Revenue Market Share by Type (2018-2023)
- Table 9. Global Hot Wire CNC Foam Cutter Sale Price by Type (2018-2023) & (US\$/Unit)
- Table 10. Global Hot Wire CNC Foam Cutter Sales by Application (2018-2023) & (Units)
- Table 11. Global Hot Wire CNC Foam Cutter Sales Market Share by Application (2018-2023)
- Table 12. Global Hot Wire CNC Foam Cutter Revenue by Application (2018-2023)
- Table 13. Global Hot Wire CNC Foam Cutter Revenue Market Share by Application (2018-2023)
- Table 14. Global Hot Wire CNC Foam Cutter Sale Price by Application (2018-2023) & (US\$/Unit)
- Table 15. Global Hot Wire CNC Foam Cutter Sales by Company (2018-2023) & (Units)
- Table 16. Global Hot Wire CNC Foam Cutter Sales Market Share by Company (2018-2023)
- Table 17. Global Hot Wire CNC Foam Cutter Revenue by Company (2018-2023) (\$ Millions)
- Table 18. Global Hot Wire CNC Foam Cutter Revenue Market Share by Company (2018-2023)
- Table 19. Global Hot Wire CNC Foam Cutter Sale Price by Company (2018-2023) & (US\$/Unit)
- Table 20. Key Manufacturers Hot Wire CNC Foam Cutter Producing Area Distribution and Sales Area
- Table 21. Players Hot Wire CNC Foam Cutter Products Offered
- Table 22. Hot Wire CNC Foam Cutter Concentration Ratio (CR3, CR5 and CR10) & (2018-2023)



- Table 23. New Products and Potential Entrants
- Table 24. Mergers & Acquisitions, Expansion
- Table 25. Global Hot Wire CNC Foam Cutter Sales by Geographic Region (2018-2023) & (Units)
- Table 26. Global Hot Wire CNC Foam Cutter Sales Market Share Geographic Region (2018-2023)
- Table 27. Global Hot Wire CNC Foam Cutter Revenue by Geographic Region (2018-2023) & (\$ millions)
- Table 28. Global Hot Wire CNC Foam Cutter Revenue Market Share by Geographic Region (2018-2023)
- Table 29. Global Hot Wire CNC Foam Cutter Sales by Country/Region (2018-2023) & (Units)
- Table 30. Global Hot Wire CNC Foam Cutter Sales Market Share by Country/Region (2018-2023)
- Table 31. Global Hot Wire CNC Foam Cutter Revenue by Country/Region (2018-2023) & (\$ millions)
- Table 32. Global Hot Wire CNC Foam Cutter Revenue Market Share by Country/Region (2018-2023)
- Table 33. Americas Hot Wire CNC Foam Cutter Sales by Country (2018-2023) & (Units)
- Table 34. Americas Hot Wire CNC Foam Cutter Sales Market Share by Country (2018-2023)
- Table 35. Americas Hot Wire CNC Foam Cutter Revenue by Country (2018-2023) & (\$ Millions)
- Table 36. Americas Hot Wire CNC Foam Cutter Revenue Market Share by Country (2018-2023)
- Table 37. Americas Hot Wire CNC Foam Cutter Sales by Type (2018-2023) & (Units)
- Table 38. Americas Hot Wire CNC Foam Cutter Sales by Application (2018-2023) & (Units)
- Table 39. APAC Hot Wire CNC Foam Cutter Sales by Region (2018-2023) & (Units)
- Table 40. APAC Hot Wire CNC Foam Cutter Sales Market Share by Region (2018-2023)
- Table 41. APAC Hot Wire CNC Foam Cutter Revenue by Region (2018-2023) & (\$ Millions)
- Table 42. APAC Hot Wire CNC Foam Cutter Revenue Market Share by Region (2018-2023)
- Table 43. APAC Hot Wire CNC Foam Cutter Sales by Type (2018-2023) & (Units)
- Table 44. APAC Hot Wire CNC Foam Cutter Sales by Application (2018-2023) & (Units)
- Table 45. Europe Hot Wire CNC Foam Cutter Sales by Country (2018-2023) & (Units)
- Table 46. Europe Hot Wire CNC Foam Cutter Sales Market Share by Country



(2018-2023)

Table 47. Europe Hot Wire CNC Foam Cutter Revenue by Country (2018-2023) & (\$ Millions)

Table 48. Europe Hot Wire CNC Foam Cutter Revenue Market Share by Country (2018-2023)

Table 49. Europe Hot Wire CNC Foam Cutter Sales by Type (2018-2023) & (Units)

Table 50. Europe Hot Wire CNC Foam Cutter Sales by Application (2018-2023) & (Units)

Table 51. Middle East & Africa Hot Wire CNC Foam Cutter Sales by Country (2018-2023) & (Units)

Table 52. Middle East & Africa Hot Wire CNC Foam Cutter Sales Market Share by Country (2018-2023)

Table 53. Middle East & Africa Hot Wire CNC Foam Cutter Revenue by Country (2018-2023) & (\$ Millions)

Table 54. Middle East & Africa Hot Wire CNC Foam Cutter Revenue Market Share by Country (2018-2023)

Table 55. Middle East & Africa Hot Wire CNC Foam Cutter Sales by Type (2018-2023) & (Units)

Table 56. Middle East & Africa Hot Wire CNC Foam Cutter Sales by Application (2018-2023) & (Units)

Table 57. Key Market Drivers & Growth Opportunities of Hot Wire CNC Foam Cutter

Table 58. Key Market Challenges & Risks of Hot Wire CNC Foam Cutter

Table 59. Key Industry Trends of Hot Wire CNC Foam Cutter

Table 60. Hot Wire CNC Foam Cutter Raw Material

Table 61. Key Suppliers of Raw Materials

Table 62. Hot Wire CNC Foam Cutter Distributors List

Table 63. Hot Wire CNC Foam Cutter Customer List

Table 64. Global Hot Wire CNC Foam Cutter Sales Forecast by Region (2024-2029) & (Units)

Table 65. Global Hot Wire CNC Foam Cutter Revenue Forecast by Region (2024-2029) & (\$ millions)

Table 66. Americas Hot Wire CNC Foam Cutter Sales Forecast by Country (2024-2029) & (Units)

Table 67. Americas Hot Wire CNC Foam Cutter Revenue Forecast by Country (2024-2029) & (\$ millions)

Table 68. APAC Hot Wire CNC Foam Cutter Sales Forecast by Region (2024-2029) & (Units)

Table 69. APAC Hot Wire CNC Foam Cutter Revenue Forecast by Region (2024-2029) & (\$ millions)



Table 70. Europe Hot Wire CNC Foam Cutter Sales Forecast by Country (2024-2029) & (Units)

Table 71. Europe Hot Wire CNC Foam Cutter Revenue Forecast by Country (2024-2029) & (\$ millions)

Table 72. Middle East & Africa Hot Wire CNC Foam Cutter Sales Forecast by Country (2024-2029) & (Units)

Table 73. Middle East & Africa Hot Wire CNC Foam Cutter Revenue Forecast by Country (2024-2029) & (\$ millions)

Table 74. Global Hot Wire CNC Foam Cutter Sales Forecast by Type (2024-2029) & (Units)

Table 75. Global Hot Wire CNC Foam Cutter Revenue Forecast by Type (2024-2029) & (\$ Millions)

Table 76. Global Hot Wire CNC Foam Cutter Sales Forecast by Application (2024-2029) & (Units)

Table 77. Global Hot Wire CNC Foam Cutter Revenue Forecast by Application (2024-2029) & (\$ Millions)

Table 78. Nettuno Sistemi Basic Information, Hot Wire CNC Foam Cutter Manufacturing Base, Sales Area and Its Competitors

Table 79. Nettuno Sistemi Hot Wire CNC Foam Cutter Product Portfolios and Specifications

Table 80. Nettuno Sistemi Hot Wire CNC Foam Cutter Sales (Units), Revenue (\$ Million), Price (US\$/Unit) and Gross Margin (2018-2023)

Table 81. Nettuno Sistemi Main Business

Table 82. Nettuno Sistemi Latest Developments

Table 83. Wintech Engineering Basic Information, Hot Wire CNC Foam Cutter Manufacturing Base, Sales Area and Its Competitors

Table 84. Wintech Engineering Hot Wire CNC Foam Cutter Product Portfolios and Specifications

Table 85. Wintech Engineering Hot Wire CNC Foam Cutter Sales (Units), Revenue (\$ Million), Price (US\$/Unit) and Gross Margin (2018-2023)

Table 86. Wintech Engineering Main Business

Table 87. Wintech Engineering Latest Developments

Table 88. Frog3D Basic Information, Hot Wire CNC Foam Cutter Manufacturing Base, Sales Area and Its Competitors

Table 89. Frog3D Hot Wire CNC Foam Cutter Product Portfolios and Specifications

Table 90. Frog3D Hot Wire CNC Foam Cutter Sales (Units), Revenue (\$ Million), Price (US\$/Unit) and Gross Margin (2018-2023)

Table 91. Frog3D Main Business

Table 92. Frog3D Latest Developments



Table 93. Foamlinx Basic Information, Hot Wire CNC Foam Cutter Manufacturing Base, Sales Area and Its Competitors

Table 94. Foamlinx Hot Wire CNC Foam Cutter Product Portfolios and Specifications

Table 95. Foamlinx Hot Wire CNC Foam Cutter Sales (Units), Revenue (\$ Million), Price (US\$/Unit) and Gross Margin (2018-2023)

Table 96. Foamlinx Main Business

Table 97. Foamlinx Latest Developments

Table 98. MECANUMERIC Basic Information, Hot Wire CNC Foam Cutter

Manufacturing Base, Sales Area and Its Competitors

Table 99. MECANUMERIC Hot Wire CNC Foam Cutter Product Portfolios and Specifications

Table 100. MECANUMERIC Hot Wire CNC Foam Cutter Sales (Units), Revenue (\$ Million), Price (US\$/Unit) and Gross Margin (2018-2023)

Table 101. MECANUMERIC Main Business

Table 102. MECANUMERIC Latest Developments

Table 103. Figtek Industry Basic Information, Hot Wire CNC Foam Cutter Manufacturing Base, Sales Area and Its Competitors

Table 104. Figtek Industry Hot Wire CNC Foam Cutter Product Portfolios and Specifications

Table 105. Figtek Industry Hot Wire CNC Foam Cutter Sales (Units), Revenue (\$ Million), Price (US\$/Unit) and Gross Margin (2018-2023)

Table 106. Figtek Industry Main Business

Table 107. Figtek Industry Latest Developments

Table 108. Hotwire Direct Basic Information, Hot Wire CNC Foam Cutter Manufacturing Base, Sales Area and Its Competitors

Table 109. Hotwire Direct Hot Wire CNC Foam Cutter Product Portfolios and Specifications

Table 110. Hotwire Direct Hot Wire CNC Foam Cutter Sales (Units), Revenue (\$ Million), Price (US\$/Unit) and Gross Margin (2018-2023)

Table 111. Hotwire Direct Main Business

Table 112. Hotwire Direct Latest Developments

Table 113. CROMA Basic Information, Hot Wire CNC Foam Cutter Manufacturing Base, Sales Area and Its Competitors

Table 114. CROMA Hot Wire CNC Foam Cutter Product Portfolios and Specifications

Table 115. CROMA Hot Wire CNC Foam Cutter Sales (Units), Revenue (\$ Million),

Price (US\$/Unit) and Gross Margin (2018-2023)

Table 116. CROMA Main Business

Table 117. CROMA Latest Developments

Table 118. Xycorp Basic Information, Hot Wire CNC Foam Cutter Manufacturing Base,



Sales Area and Its Competitors

Table 119. Xycorp Hot Wire CNC Foam Cutter Product Portfolios and Specifications

Table 120. Xycorp Hot Wire CNC Foam Cutter Sales (Units), Revenue (\$ Million), Price

(US\$/Unit) and Gross Margin (2018-2023)

Table 121. Xycorp Main Business

Table 122. Xycorp Latest Developments

Table 123. ESUN International Basic Information, Hot Wire CNC Foam Cutter

Manufacturing Base, Sales Area and Its Competitors

Table 124. ESUN International Hot Wire CNC Foam Cutter Product Portfolios and Specifications

Table 125. ESUN International Hot Wire CNC Foam Cutter Sales (Units), Revenue (\$

Million), Price (US\$/Unit) and Gross Margin (2018-2023)

Table 126. ESUN International Main Business

Table 127. ESUN International Latest Developments

Table 128. Nantong Muye Machinery Basic Information, Hot Wire CNC Foam Cutter

Manufacturing Base, Sales Area and Its Competitors

Table 129. Nantong Muye Machinery Hot Wire CNC Foam Cutter Product Portfolios and Specifications

Table 130. Nantong Muye Machinery Hot Wire CNC Foam Cutter Sales (Units),

Revenue (\$ Million), Price (US\$/Unit) and Gross Margin (2018-2023)

Table 131. Nantong Muye Machinery Main Business

Table 132. Nantong Muye Machinery Latest Developments

Table 133. HXW-CTX Basic Information, Hot Wire CNC Foam Cutter Manufacturing

Base, Sales Area and Its Competitors

Table 134. HXW-CTX Hot Wire CNC Foam Cutter Product Portfolios and Specifications

Table 135. HXW-CTX Hot Wire CNC Foam Cutter Sales (Units), Revenue (\$ Million),

Price (US\$/Unit) and Gross Margin (2018-2023)

Table 136. HXW-CTX Main Business

Table 137. HXW-CTX Latest Developments

Table 138. Baumer of America Basic Information, Hot Wire CNC Foam Cutter

Manufacturing Base, Sales Area and Its Competitors

Table 139. Baumer of America Hot Wire CNC Foam Cutter Product Portfolios and

Specifications

Table 140. Baumer of America Hot Wire CNC Foam Cutter Sales (Units), Revenue (\$

Million), Price (US\$/Unit) and Gross Margin (2018-2023)

Table 141. Baumer of America Main Business

Table 142. Baumer of America Latest Developments

Table 143. Fecken-Kirfel Basic Information, Hot Wire CNC Foam Cutter Manufacturing

Base, Sales Area and Its Competitors



Table 144. Fecken-Kirfel Hot Wire CNC Foam Cutter Product Portfolios and Specifications

Table 145. Fecken-Kirfel Hot Wire CNC Foam Cutter Sales (Units), Revenue (\$ Million), Price (US\$/Unit) and Gross Margin (2018-2023)

Table 146. Fecken-Kirfel Main Business

Table 147. Fecken-Kirfel Latest Developments



List Of Figures

LIST OF FIGURES

- Figure 1. Picture of Hot Wire CNC Foam Cutter
- Figure 2. Hot Wire CNC Foam Cutter Report Years Considered
- Figure 3. Research Objectives
- Figure 4. Research Methodology
- Figure 5. Research Process and Data Source
- Figure 6. Global Hot Wire CNC Foam Cutter Sales Growth Rate 2018-2029 (Units)
- Figure 7. Global Hot Wire CNC Foam Cutter Revenue Growth Rate 2018-2029 (\$ Millions)
- Figure 8. Hot Wire CNC Foam Cutter Sales by Region (2018, 2022 & 2029) & (\$ Millions)
- Figure 9. Product Picture of Horizontal Type
- Figure 10. Product Picture of Vertical Type
- Figure 11. Global Hot Wire CNC Foam Cutter Sales Market Share by Type in 2022
- Figure 12. Global Hot Wire CNC Foam Cutter Revenue Market Share by Type (2018-2023)
- Figure 13. Hot Wire CNC Foam Cutter Consumed in Architectural
- Figure 14. Global Hot Wire CNC Foam Cutter Market: Architectural (2018-2023) & (Units)
- Figure 15. Hot Wire CNC Foam Cutter Consumed in Packaging
- Figure 16. Global Hot Wire CNC Foam Cutter Market: Packaging (2018-2023) & (Units)
- Figure 17. Hot Wire CNC Foam Cutter Consumed in Others
- Figure 18. Global Hot Wire CNC Foam Cutter Market: Others (2018-2023) & (Units)
- Figure 19. Global Hot Wire CNC Foam Cutter Sales Market Share by Application (2022)
- Figure 20. Global Hot Wire CNC Foam Cutter Revenue Market Share by Application in 2022
- Figure 21. Hot Wire CNC Foam Cutter Sales Market by Company in 2022 (Units)
- Figure 22. Global Hot Wire CNC Foam Cutter Sales Market Share by Company in 2022
- Figure 23. Hot Wire CNC Foam Cutter Revenue Market by Company in 2022 (\$ Million)
- Figure 24. Global Hot Wire CNC Foam Cutter Revenue Market Share by Company in 2022
- Figure 25. Global Hot Wire CNC Foam Cutter Sales Market Share by Geographic Region (2018-2023)
- Figure 26. Global Hot Wire CNC Foam Cutter Revenue Market Share by Geographic Region in 2022
- Figure 27. Americas Hot Wire CNC Foam Cutter Sales 2018-2023 (Units)



- Figure 28. Americas Hot Wire CNC Foam Cutter Revenue 2018-2023 (\$ Millions)
- Figure 29. APAC Hot Wire CNC Foam Cutter Sales 2018-2023 (Units)
- Figure 30. APAC Hot Wire CNC Foam Cutter Revenue 2018-2023 (\$ Millions)
- Figure 31. Europe Hot Wire CNC Foam Cutter Sales 2018-2023 (Units)
- Figure 32. Europe Hot Wire CNC Foam Cutter Revenue 2018-2023 (\$ Millions)
- Figure 33. Middle East & Africa Hot Wire CNC Foam Cutter Sales 2018-2023 (Units)
- Figure 34. Middle East & Africa Hot Wire CNC Foam Cutter Revenue 2018-2023 (\$ Millions)
- Figure 35. Americas Hot Wire CNC Foam Cutter Sales Market Share by Country in 2022
- Figure 36. Americas Hot Wire CNC Foam Cutter Revenue Market Share by Country in 2022
- Figure 37. Americas Hot Wire CNC Foam Cutter Sales Market Share by Type (2018-2023)
- Figure 38. Americas Hot Wire CNC Foam Cutter Sales Market Share by Application (2018-2023)
- Figure 39. United States Hot Wire CNC Foam Cutter Revenue Growth 2018-2023 (\$ Millions)
- Figure 40. Canada Hot Wire CNC Foam Cutter Revenue Growth 2018-2023 (\$ Millions)
- Figure 41. Mexico Hot Wire CNC Foam Cutter Revenue Growth 2018-2023 (\$ Millions)
- Figure 42. Brazil Hot Wire CNC Foam Cutter Revenue Growth 2018-2023 (\$ Millions)
- Figure 43. APAC Hot Wire CNC Foam Cutter Sales Market Share by Region in 2022
- Figure 44. APAC Hot Wire CNC Foam Cutter Revenue Market Share by Regions in 2022
- Figure 45. APAC Hot Wire CNC Foam Cutter Sales Market Share by Type (2018-2023)
- Figure 46. APAC Hot Wire CNC Foam Cutter Sales Market Share by Application (2018-2023)
- Figure 47. China Hot Wire CNC Foam Cutter Revenue Growth 2018-2023 (\$ Millions)
- Figure 48. Japan Hot Wire CNC Foam Cutter Revenue Growth 2018-2023 (\$ Millions)
- Figure 49. South Korea Hot Wire CNC Foam Cutter Revenue Growth 2018-2023 (\$ Millions)
- Figure 50. Southeast Asia Hot Wire CNC Foam Cutter Revenue Growth 2018-2023 (\$ Millions)
- Figure 51. India Hot Wire CNC Foam Cutter Revenue Growth 2018-2023 (\$ Millions)
- Figure 52. Australia Hot Wire CNC Foam Cutter Revenue Growth 2018-2023 (\$ Millions)
- Figure 53. China Taiwan Hot Wire CNC Foam Cutter Revenue Growth 2018-2023 (\$ Millions)
- Figure 54. Europe Hot Wire CNC Foam Cutter Sales Market Share by Country in 2022



- Figure 55. Europe Hot Wire CNC Foam Cutter Revenue Market Share by Country in 2022
- Figure 56. Europe Hot Wire CNC Foam Cutter Sales Market Share by Type (2018-2023)
- Figure 57. Europe Hot Wire CNC Foam Cutter Sales Market Share by Application (2018-2023)
- Figure 58. Germany Hot Wire CNC Foam Cutter Revenue Growth 2018-2023 (\$ Millions)
- Figure 59. France Hot Wire CNC Foam Cutter Revenue Growth 2018-2023 (\$ Millions)
- Figure 60. UK Hot Wire CNC Foam Cutter Revenue Growth 2018-2023 (\$ Millions)
- Figure 61. Italy Hot Wire CNC Foam Cutter Revenue Growth 2018-2023 (\$ Millions)
- Figure 62. Russia Hot Wire CNC Foam Cutter Revenue Growth 2018-2023 (\$ Millions)
- Figure 63. Middle East & Africa Hot Wire CNC Foam Cutter Sales Market Share by Country in 2022
- Figure 64. Middle East & Africa Hot Wire CNC Foam Cutter Revenue Market Share by Country in 2022
- Figure 65. Middle East & Africa Hot Wire CNC Foam Cutter Sales Market Share by Type (2018-2023)
- Figure 66. Middle East & Africa Hot Wire CNC Foam Cutter Sales Market Share by Application (2018-2023)
- Figure 67. Egypt Hot Wire CNC Foam Cutter Revenue Growth 2018-2023 (\$ Millions)
- Figure 68. South Africa Hot Wire CNC Foam Cutter Revenue Growth 2018-2023 (\$ Millions)
- Figure 69. Israel Hot Wire CNC Foam Cutter Revenue Growth 2018-2023 (\$ Millions)
- Figure 70. Turkey Hot Wire CNC Foam Cutter Revenue Growth 2018-2023 (\$ Millions)
- Figure 71. GCC Country Hot Wire CNC Foam Cutter Revenue Growth 2018-2023 (\$ Millions)
- Figure 72. Manufacturing Cost Structure Analysis of Hot Wire CNC Foam Cutter in 2022
- Figure 73. Manufacturing Process Analysis of Hot Wire CNC Foam Cutter
- Figure 74. Industry Chain Structure of Hot Wire CNC Foam Cutter
- Figure 75. Channels of Distribution
- Figure 76. Global Hot Wire CNC Foam Cutter Sales Market Forecast by Region (2024-2029)
- Figure 77. Global Hot Wire CNC Foam Cutter Revenue Market Share Forecast by Region (2024-2029)
- Figure 78. Global Hot Wire CNC Foam Cutter Sales Market Share Forecast by Type (2024-2029)
- Figure 79. Global Hot Wire CNC Foam Cutter Revenue Market Share Forecast by Type (2024-2029)



Figure 80. Global Hot Wire CNC Foam Cutter Sales Market Share Forecast by Application (2024-2029)

Figure 81. Global Hot Wire CNC Foam Cutter Revenue Market Share Forecast by Application (2024-2029)



I would like to order

Product name: Global Hot Wire CNC Foam Cutter Market Growth 2023-2029

Product link: https://marketpublishers.com/r/GFEEBDAB6C19EN.html

Price: US\$ 3,660.00 (Single User License / Electronic Delivery)

If you want to order Corporate License or Hard Copy, please, contact our Customer

Service:

info@marketpublishers.com

Payment

To pay by Credit Card (Visa, MasterCard, American Express, PayPal), please, click button on product page https://marketpublishers.com/r/GFEEBDAB6C19EN.html

To pay by Wire Transfer, please, fill in your contact details in the form below:

First name:	
Last name:	
Email:	
Company:	
Address:	
City:	
Zip code:	
Country:	
Tel:	
Fax:	
Your message:	
	**All fields are required
	Custumer signature

Please, note that by ordering from marketpublishers.com you are agreeing to our Terms & Conditions at https://marketpublishers.com/docs/terms.html

To place an order via fax simply print this form, fill in the information below and fax the completed form to +44 20 7900 3970