

Global Hot Isostatic Laminator Market Growth 2023-2029

https://marketpublishers.com/r/GC57ADD4A3B4EN.html

Date: November 2023

Pages: 122

Price: US\$ 3,660.00 (Single User License)

ID: GC57ADD4A3B4EN

Abstracts

The report requires updating with new data and is sent in 48 hours after order is placed.

According to our LPI (LP Information) latest study, the global Hot Isostatic Laminator market size was valued at US\$ million in 2022. With growing demand in downstream market, the Hot Isostatic Laminator is forecast to a readjusted size of US\$ million by 2029 with a CAGR of % during review period.

The research report highlights the growth potential of the global Hot Isostatic Laminator market. Hot Isostatic Laminator are expected to show stable growth in the future market. However, product differentiation, reducing costs, and supply chain optimization remain crucial for the widespread adoption of Hot Isostatic Laminator. Market players need to invest in research and development, forge strategic partnerships, and align their offerings with evolving consumer preferences to capitalize on the immense opportunities presented by the Hot Isostatic Laminator market.

Key Features:

The report on Hot Isostatic Laminator market reflects various aspects and provide valuable insights into the industry.

Market Size and Growth: The research report provide an overview of the current size and growth of the Hot Isostatic Laminator market. It may include historical data, market segmentation by Type (e.g., High Pressure, Ultra High Pressure), and regional breakdowns.

Market Drivers and Challenges: The report can identify and analyse the factors driving



the growth of the Hot Isostatic Laminator market, such as government regulations, environmental concerns, technological advancements, and changing consumer preferences. It can also highlight the challenges faced by the industry, including infrastructure limitations, range anxiety, and high upfront costs.

Competitive Landscape: The research report provides analysis of the competitive landscape within the Hot Isostatic Laminator market. It includes profiles of key players, their market share, strategies, and product offerings. The report can also highlight emerging players and their potential impact on the market.

Technological Developments: The research report can delve into the latest technological developments in the Hot Isostatic Laminator industry. This include advancements in Hot Isostatic Laminator technology, Hot Isostatic Laminator new entrants, Hot Isostatic Laminator new investment, and other innovations that are shaping the future of Hot Isostatic Laminator.

Downstream Procumbent Preference: The report can shed light on customer procumbent behaviour and adoption trends in the Hot Isostatic Laminator market. It includes factors influencing customer 'purchasing decisions, preferences for Hot Isostatic Laminator product.

Government Policies and Incentives: The research report analyse the impact of government policies and incentives on the Hot Isostatic Laminator market. This may include an assessment of regulatory frameworks, subsidies, tax incentives, and other measures aimed at promoting Hot Isostatic Laminator market. The report also evaluates the effectiveness of these policies in driving market growth.

Environmental Impact and Sustainability: The research report assess the environmental impact and sustainability aspects of the Hot Isostatic Laminator market.

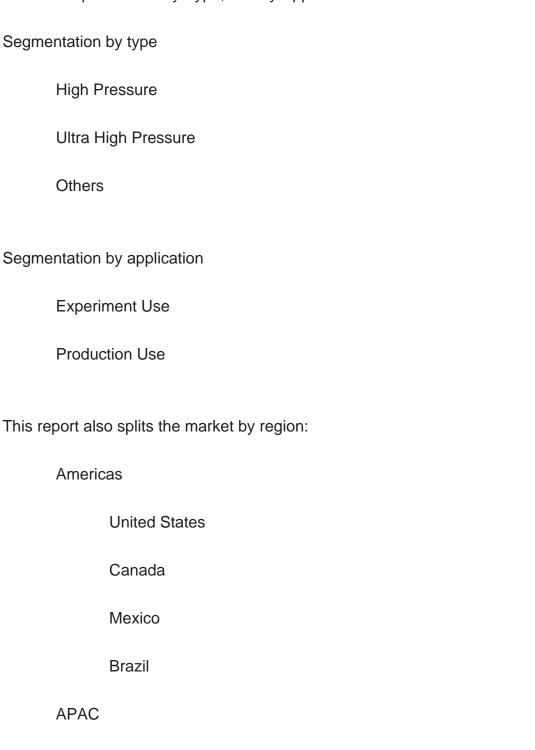
Market Forecasts and Future Outlook: Based on the analysis conducted, the research report provide market forecasts and outlook for the Hot Isostatic Laminator industry. This includes projections of market size, growth rates, regional trends, and predictions on technological advancements and policy developments.

Recommendations and Opportunities: The report conclude with recommendations for industry stakeholders, policymakers, and investors. It highlights potential opportunities for market players to capitalize on emerging trends, overcome challenges, and contribute to the growth and development of the Hot Isostatic Laminator market.



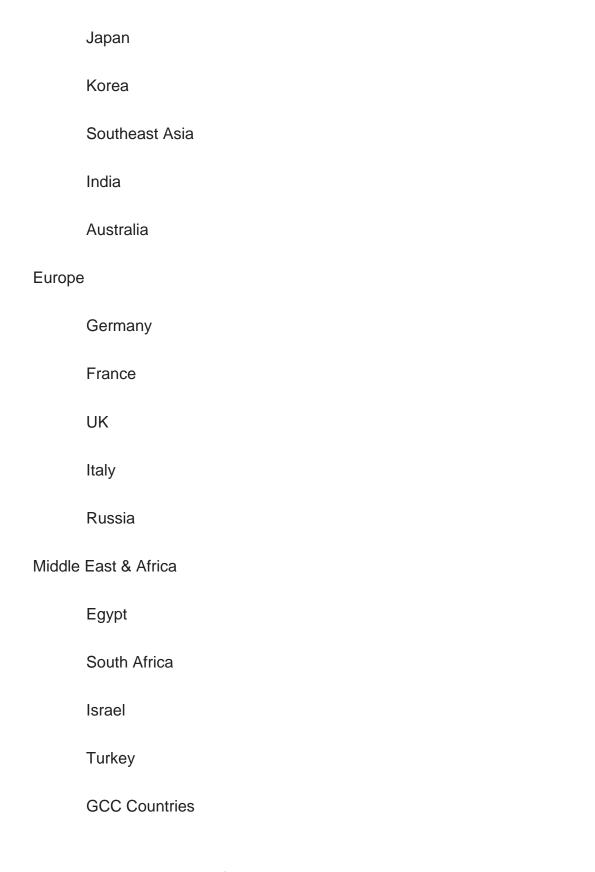
Market Segmentation:

Hot Isostatic Laminator market is split by Type and by Application. For the period 2018-2029, the growth among segments provides accurate calculations and forecasts for consumption value by Type, and by Application in terms of volume and value.



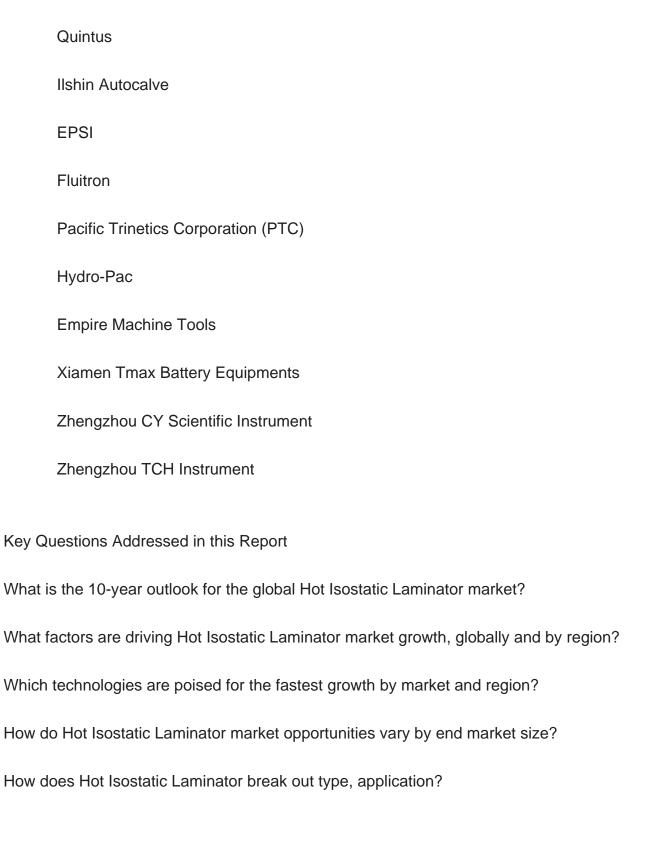
China





The below companies that are profiled have been selected based on inputs gathered from primary experts and analyzing the company's coverage, product portfolio, its market penetration.







Contents

1 SCOPE OF THE REPORT

- 1.1 Market Introduction
- 1.2 Years Considered
- 1.3 Research Objectives
- 1.4 Market Research Methodology
- 1.5 Research Process and Data Source
- 1.6 Economic Indicators
- 1.7 Currency Considered
- 1.8 Market Estimation Caveats

2 EXECUTIVE SUMMARY

- 2.1 World Market Overview
 - 2.1.1 Global Hot Isostatic Laminator Annual Sales 2018-2029
- 2.1.2 World Current & Future Analysis for Hot Isostatic Laminator by Geographic Region, 2018, 2022 & 2029
- 2.1.3 World Current & Future Analysis for Hot Isostatic Laminator by Country/Region, 2018, 2022 & 2029
- 2.2 Hot Isostatic Laminator Segment by Type
 - 2.2.1 High Pressure
 - 2.2.2 Ultra High Pressure
 - 2.2.3 Others
- 2.3 Hot Isostatic Laminator Sales by Type
 - 2.3.1 Global Hot Isostatic Laminator Sales Market Share by Type (2018-2023)
 - 2.3.2 Global Hot Isostatic Laminator Revenue and Market Share by Type (2018-2023)
 - 2.3.3 Global Hot Isostatic Laminator Sale Price by Type (2018-2023)
- 2.4 Hot Isostatic Laminator Segment by Application
 - 2.4.1 Experiment Use
 - 2.4.2 Production Use
- 2.5 Hot Isostatic Laminator Sales by Application
 - 2.5.1 Global Hot Isostatic Laminator Sale Market Share by Application (2018-2023)
- 2.5.2 Global Hot Isostatic Laminator Revenue and Market Share by Application (2018-2023)
 - 2.5.3 Global Hot Isostatic Laminator Sale Price by Application (2018-2023)

3 GLOBAL HOT ISOSTATIC LAMINATOR BY COMPANY



- 3.1 Global Hot Isostatic Laminator Breakdown Data by Company
 - 3.1.1 Global Hot Isostatic Laminator Annual Sales by Company (2018-2023)
- 3.1.2 Global Hot Isostatic Laminator Sales Market Share by Company (2018-2023)
- 3.2 Global Hot Isostatic Laminator Annual Revenue by Company (2018-2023)
 - 3.2.1 Global Hot Isostatic Laminator Revenue by Company (2018-2023)
 - 3.2.2 Global Hot Isostatic Laminator Revenue Market Share by Company (2018-2023)
- 3.3 Global Hot Isostatic Laminator Sale Price by Company
- 3.4 Key Manufacturers Hot Isostatic Laminator Producing Area Distribution, Sales Area, Product Type
 - 3.4.1 Key Manufacturers Hot Isostatic Laminator Product Location Distribution
 - 3.4.2 Players Hot Isostatic Laminator Products Offered
- 3.5 Market Concentration Rate Analysis
 - 3.5.1 Competition Landscape Analysis
 - 3.5.2 Concentration Ratio (CR3, CR5 and CR10) & (2018-2023)
- 3.6 New Products and Potential Entrants
- 3.7 Mergers & Acquisitions, Expansion

4 WORLD HISTORIC REVIEW FOR HOT ISOSTATIC LAMINATOR BY GEOGRAPHIC REGION

- 4.1 World Historic Hot Isostatic Laminator Market Size by Geographic Region (2018-2023)
 - 4.1.1 Global Hot Isostatic Laminator Annual Sales by Geographic Region (2018-2023)
- 4.1.2 Global Hot Isostatic Laminator Annual Revenue by Geographic Region (2018-2023)
- 4.2 World Historic Hot Isostatic Laminator Market Size by Country/Region (2018-2023)
 - 4.2.1 Global Hot Isostatic Laminator Annual Sales by Country/Region (2018-2023)
- 4.2.2 Global Hot Isostatic Laminator Annual Revenue by Country/Region (2018-2023)
- 4.3 Americas Hot Isostatic Laminator Sales Growth
- 4.4 APAC Hot Isostatic Laminator Sales Growth
- 4.5 Europe Hot Isostatic Laminator Sales Growth
- 4.6 Middle East & Africa Hot Isostatic Laminator Sales Growth

5 AMERICAS

- 5.1 Americas Hot Isostatic Laminator Sales by Country
- 5.1.1 Americas Hot Isostatic Laminator Sales by Country (2018-2023)
- 5.1.2 Americas Hot Isostatic Laminator Revenue by Country (2018-2023)



- 5.2 Americas Hot Isostatic Laminator Sales by Type
- 5.3 Americas Hot Isostatic Laminator Sales by Application
- 5.4 United States
- 5.5 Canada
- 5.6 Mexico
- 5.7 Brazil

6 APAC

- 6.1 APAC Hot Isostatic Laminator Sales by Region
- 6.1.1 APAC Hot Isostatic Laminator Sales by Region (2018-2023)
- 6.1.2 APAC Hot Isostatic Laminator Revenue by Region (2018-2023)
- 6.2 APAC Hot Isostatic Laminator Sales by Type
- 6.3 APAC Hot Isostatic Laminator Sales by Application
- 6.4 China
- 6.5 Japan
- 6.6 South Korea
- 6.7 Southeast Asia
- 6.8 India
- 6.9 Australia
- 6.10 China Taiwan

7 EUROPE

- 7.1 Europe Hot Isostatic Laminator by Country
 - 7.1.1 Europe Hot Isostatic Laminator Sales by Country (2018-2023)
 - 7.1.2 Europe Hot Isostatic Laminator Revenue by Country (2018-2023)
- 7.2 Europe Hot Isostatic Laminator Sales by Type
- 7.3 Europe Hot Isostatic Laminator Sales by Application
- 7.4 Germany
- 7.5 France
- 7.6 UK
- 7.7 Italy
- 7.8 Russia

8 MIDDLE EAST & AFRICA

- 8.1 Middle East & Africa Hot Isostatic Laminator by Country
 - 8.1.1 Middle East & Africa Hot Isostatic Laminator Sales by Country (2018-2023)



- 8.1.2 Middle East & Africa Hot Isostatic Laminator Revenue by Country (2018-2023)
- 8.2 Middle East & Africa Hot Isostatic Laminator Sales by Type
- 8.3 Middle East & Africa Hot Isostatic Laminator Sales by Application
- 8.4 Egypt
- 8.5 South Africa
- 8.6 Israel
- 8.7 Turkey
- 8.8 GCC Countries

9 MARKET DRIVERS, CHALLENGES AND TRENDS

- 9.1 Market Drivers & Growth Opportunities
- 9.2 Market Challenges & Risks
- 9.3 Industry Trends

10 MANUFACTURING COST STRUCTURE ANALYSIS

- 10.1 Raw Material and Suppliers
- 10.2 Manufacturing Cost Structure Analysis of Hot Isostatic Laminator
- 10.3 Manufacturing Process Analysis of Hot Isostatic Laminator
- 10.4 Industry Chain Structure of Hot Isostatic Laminator

11 MARKETING, DISTRIBUTORS AND CUSTOMER

- 11.1 Sales Channel
 - 11.1.1 Direct Channels
 - 11.1.2 Indirect Channels
- 11.2 Hot Isostatic Laminator Distributors
- 11.3 Hot Isostatic Laminator Customer

12 WORLD FORECAST REVIEW FOR HOT ISOSTATIC LAMINATOR BY GEOGRAPHIC REGION

- 12.1 Global Hot Isostatic Laminator Market Size Forecast by Region
 - 12.1.1 Global Hot Isostatic Laminator Forecast by Region (2024-2029)
- 12.1.2 Global Hot Isostatic Laminator Annual Revenue Forecast by Region (2024-2029)
- 12.2 Americas Forecast by Country
- 12.3 APAC Forecast by Region



- 12.4 Europe Forecast by Country
- 12.5 Middle East & Africa Forecast by Country
- 12.6 Global Hot Isostatic Laminator Forecast by Type
- 12.7 Global Hot Isostatic Laminator Forecast by Application

13 KEY PLAYERS ANALYSIS

- 13.1 Quintus
 - 13.1.1 Quintus Company Information
 - 13.1.2 Quintus Hot Isostatic Laminator Product Portfolios and Specifications
- 13.1.3 Quintus Hot Isostatic Laminator Sales, Revenue, Price and Gross Margin (2018-2023)
 - 13.1.4 Quintus Main Business Overview
 - 13.1.5 Quintus Latest Developments
- 13.2 Ilshin Autocalve
 - 13.2.1 Ilshin Autocalve Company Information
 - 13.2.2 Ilshin Autocalve Hot Isostatic Laminator Product Portfolios and Specifications
- 13.2.3 Ilshin Autocalve Hot Isostatic Laminator Sales, Revenue, Price and Gross
- Margin (2018-2023)
 - 13.2.4 Ilshin Autocalve Main Business Overview
 - 13.2.5 Ilshin Autocalve Latest Developments
- 13.3 EPSI
 - 13.3.1 EPSI Company Information
 - 13.3.2 EPSI Hot Isostatic Laminator Product Portfolios and Specifications
- 13.3.3 EPSI Hot Isostatic Laminator Sales, Revenue, Price and Gross Margin (2018-2023)
 - 13.3.4 EPSI Main Business Overview
 - 13.3.5 EPSI Latest Developments
- 13.4 Fluitron
- 13.4.1 Fluitron Company Information
- 13.4.2 Fluitron Hot Isostatic Laminator Product Portfolios and Specifications
- 13.4.3 Fluitron Hot Isostatic Laminator Sales, Revenue, Price and Gross Margin (2018-2023)
 - 13.4.4 Fluitron Main Business Overview
 - 13.4.5 Fluitron Latest Developments
- 13.5 Pacific Trinetics Corporation (PTC)
 - 13.5.1 Pacific Trinetics Corporation (PTC) Company Information
- 13.5.2 Pacific Trinetics Corporation (PTC) Hot Isostatic Laminator Product Portfolios and Specifications



- 13.5.3 Pacific Trinetics Corporation (PTC) Hot Isostatic Laminator Sales, Revenue, Price and Gross Margin (2018-2023)
 - 13.5.4 Pacific Trinetics Corporation (PTC) Main Business Overview
 - 13.5.5 Pacific Trinetics Corporation (PTC) Latest Developments
- 13.6 Hydro-Pac
 - 13.6.1 Hydro-Pac Company Information
 - 13.6.2 Hydro-Pac Hot Isostatic Laminator Product Portfolios and Specifications
- 13.6.3 Hydro-Pac Hot Isostatic Laminator Sales, Revenue, Price and Gross Margin (2018-2023)
 - 13.6.4 Hydro-Pac Main Business Overview
 - 13.6.5 Hydro-Pac Latest Developments
- 13.7 Empire Machine Tools
- 13.7.1 Empire Machine Tools Company Information
- 13.7.2 Empire Machine Tools Hot Isostatic Laminator Product Portfolios and Specifications
- 13.7.3 Empire Machine Tools Hot Isostatic Laminator Sales, Revenue, Price and Gross Margin (2018-2023)
 - 13.7.4 Empire Machine Tools Main Business Overview
 - 13.7.5 Empire Machine Tools Latest Developments
- 13.8 Xiamen Tmax Battery Equipments
 - 13.8.1 Xiamen Tmax Battery Equipments Company Information
- 13.8.2 Xiamen Tmax Battery Equipments Hot Isostatic Laminator Product Portfolios and Specifications
- 13.8.3 Xiamen Tmax Battery Equipments Hot Isostatic Laminator Sales, Revenue, Price and Gross Margin (2018-2023)
 - 13.8.4 Xiamen Tmax Battery Equipments Main Business Overview
 - 13.8.5 Xiamen Tmax Battery Equipments Latest Developments
- 13.9 Zhengzhou CY Scientific Instrument
 - 13.9.1 Zhengzhou CY Scientific Instrument Company Information
- 13.9.2 Zhengzhou CY Scientific Instrument Hot Isostatic Laminator Product Portfolios and Specifications
- 13.9.3 Zhengzhou CY Scientific Instrument Hot Isostatic Laminator Sales, Revenue, Price and Gross Margin (2018-2023)
 - 13.9.4 Zhengzhou CY Scientific Instrument Main Business Overview
 - 13.9.5 Zhengzhou CY Scientific Instrument Latest Developments
- 13.10 Zhengzhou TCH Instrument
 - 13.10.1 Zhengzhou TCH Instrument Company Information
- 13.10.2 Zhengzhou TCH Instrument Hot Isostatic Laminator Product Portfolios and Specifications



- 13.10.3 Zhengzhou TCH Instrument Hot Isostatic Laminator Sales, Revenue, Price and Gross Margin (2018-2023)
 - 13.10.4 Zhengzhou TCH Instrument Main Business Overview
 - 13.10.5 Zhengzhou TCH Instrument Latest Developments

14 RESEARCH FINDINGS AND CONCLUSION



List Of Tables

LIST OF TABLES

- Table 1. Hot Isostatic Laminator Annual Sales CAGR by Geographic Region (2018,
- 2022 & 2029) & (\$ millions)
- Table 2. Hot Isostatic Laminator Annual Sales CAGR by Country/Region (2018, 2022 &
- 2029) & (\$ millions)
- Table 3. Major Players of High Pressure
- Table 4. Major Players of Ultra High Pressure
- Table 5. Major Players of Others
- Table 6. Global Hot Isostatic Laminator Sales by Type (2018-2023) & (Units)
- Table 7. Global Hot Isostatic Laminator Sales Market Share by Type (2018-2023)
- Table 8. Global Hot Isostatic Laminator Revenue by Type (2018-2023) & (\$ million)
- Table 9. Global Hot Isostatic Laminator Revenue Market Share by Type (2018-2023)
- Table 10. Global Hot Isostatic Laminator Sale Price by Type (2018-2023) & (US\$/Unit)
- Table 11. Global Hot Isostatic Laminator Sales by Application (2018-2023) & (Units)
- Table 12. Global Hot Isostatic Laminator Sales Market Share by Application (2018-2023)
- Table 13. Global Hot Isostatic Laminator Revenue by Application (2018-2023)
- Table 14. Global Hot Isostatic Laminator Revenue Market Share by Application (2018-2023)
- Table 15. Global Hot Isostatic Laminator Sale Price by Application (2018-2023) & (US\$/Unit)
- Table 16. Global Hot Isostatic Laminator Sales by Company (2018-2023) & (Units)
- Table 17. Global Hot Isostatic Laminator Sales Market Share by Company (2018-2023)
- Table 18. Global Hot Isostatic Laminator Revenue by Company (2018-2023) (\$ Millions)
- Table 19. Global Hot Isostatic Laminator Revenue Market Share by Company (2018-2023)
- Table 20. Global Hot Isostatic Laminator Sale Price by Company (2018-2023) & (US\$/Unit)
- Table 21. Key Manufacturers Hot Isostatic Laminator Producing Area Distribution and Sales Area
- Table 22. Players Hot Isostatic Laminator Products Offered
- Table 23. Hot Isostatic Laminator Concentration Ratio (CR3, CR5 and CR10) & (2018-2023)
- Table 24. New Products and Potential Entrants
- Table 25. Mergers & Acquisitions, Expansion
- Table 26. Global Hot Isostatic Laminator Sales by Geographic Region (2018-2023) &



(Units)

- Table 27. Global Hot Isostatic Laminator Sales Market Share Geographic Region (2018-2023)
- Table 28. Global Hot Isostatic Laminator Revenue by Geographic Region (2018-2023) & (\$ millions)
- Table 29. Global Hot Isostatic Laminator Revenue Market Share by Geographic Region (2018-2023)
- Table 30. Global Hot Isostatic Laminator Sales by Country/Region (2018-2023) & (Units)
- Table 31. Global Hot Isostatic Laminator Sales Market Share by Country/Region (2018-2023)
- Table 32. Global Hot Isostatic Laminator Revenue by Country/Region (2018-2023) & (\$ millions)
- Table 33. Global Hot Isostatic Laminator Revenue Market Share by Country/Region (2018-2023)
- Table 34. Americas Hot Isostatic Laminator Sales by Country (2018-2023) & (Units)
- Table 35. Americas Hot Isostatic Laminator Sales Market Share by Country (2018-2023)
- Table 36. Americas Hot Isostatic Laminator Revenue by Country (2018-2023) & (\$ Millions)
- Table 37. Americas Hot Isostatic Laminator Revenue Market Share by Country (2018-2023)
- Table 38. Americas Hot Isostatic Laminator Sales by Type (2018-2023) & (Units)
- Table 39. Americas Hot Isostatic Laminator Sales by Application (2018-2023) & (Units)
- Table 40. APAC Hot Isostatic Laminator Sales by Region (2018-2023) & (Units)
- Table 41. APAC Hot Isostatic Laminator Sales Market Share by Region (2018-2023)
- Table 42. APAC Hot Isostatic Laminator Revenue by Region (2018-2023) & (\$ Millions)
- Table 43. APAC Hot Isostatic Laminator Revenue Market Share by Region (2018-2023)
- Table 44. APAC Hot Isostatic Laminator Sales by Type (2018-2023) & (Units)
- Table 45. APAC Hot Isostatic Laminator Sales by Application (2018-2023) & (Units)
- Table 46. Europe Hot Isostatic Laminator Sales by Country (2018-2023) & (Units)
- Table 47. Europe Hot Isostatic Laminator Sales Market Share by Country (2018-2023)
- Table 48. Europe Hot Isostatic Laminator Revenue by Country (2018-2023) & (\$ Millions)
- Table 49. Europe Hot Isostatic Laminator Revenue Market Share by Country (2018-2023)
- Table 50. Europe Hot Isostatic Laminator Sales by Type (2018-2023) & (Units)
- Table 51. Europe Hot Isostatic Laminator Sales by Application (2018-2023) & (Units)
- Table 52. Middle East & Africa Hot Isostatic Laminator Sales by Country (2018-2023) &



(Units)

Table 53. Middle East & Africa Hot Isostatic Laminator Sales Market Share by Country (2018-2023)

Table 54. Middle East & Africa Hot Isostatic Laminator Revenue by Country (2018-2023) & (\$ Millions)

Table 55. Middle East & Africa Hot Isostatic Laminator Revenue Market Share by Country (2018-2023)

Table 56. Middle East & Africa Hot Isostatic Laminator Sales by Type (2018-2023) & (Units)

Table 57. Middle East & Africa Hot Isostatic Laminator Sales by Application (2018-2023) & (Units)

Table 58. Key Market Drivers & Growth Opportunities of Hot Isostatic Laminator

Table 59. Key Market Challenges & Risks of Hot Isostatic Laminator

Table 60. Key Industry Trends of Hot Isostatic Laminator

Table 61. Hot Isostatic Laminator Raw Material

Table 62. Key Suppliers of Raw Materials

Table 63. Hot Isostatic Laminator Distributors List

Table 64. Hot Isostatic Laminator Customer List

Table 65. Global Hot Isostatic Laminator Sales Forecast by Region (2024-2029) & (Units)

Table 66. Global Hot Isostatic Laminator Revenue Forecast by Region (2024-2029) & (\$ millions)

Table 67. Americas Hot Isostatic Laminator Sales Forecast by Country (2024-2029) & (Units)

Table 68. Americas Hot Isostatic Laminator Revenue Forecast by Country (2024-2029) & (\$ millions)

Table 69. APAC Hot Isostatic Laminator Sales Forecast by Region (2024-2029) & (Units)

Table 70. APAC Hot Isostatic Laminator Revenue Forecast by Region (2024-2029) & (\$ millions)

Table 71. Europe Hot Isostatic Laminator Sales Forecast by Country (2024-2029) & (Units)

Table 72. Europe Hot Isostatic Laminator Revenue Forecast by Country (2024-2029) & (\$ millions)

Table 73. Middle East & Africa Hot Isostatic Laminator Sales Forecast by Country (2024-2029) & (Units)

Table 74. Middle East & Africa Hot Isostatic Laminator Revenue Forecast by Country (2024-2029) & (\$ millions)

Table 75. Global Hot Isostatic Laminator Sales Forecast by Type (2024-2029) & (Units)



Table 76. Global Hot Isostatic Laminator Revenue Forecast by Type (2024-2029) & (\$ Millions)

Table 77. Global Hot Isostatic Laminator Sales Forecast by Application (2024-2029) & (Units)

Table 78. Global Hot Isostatic Laminator Revenue Forecast by Application (2024-2029) & (\$ Millions)

Table 79. Quintus Basic Information, Hot Isostatic Laminator Manufacturing Base, Sales Area and Its Competitors

Table 80. Quintus Hot Isostatic Laminator Product Portfolios and Specifications

Table 81. Quintus Hot Isostatic Laminator Sales (Units), Revenue (\$ Million), Price (US\$/Unit) and Gross Margin (2018-2023)

Table 82. Quintus Main Business

Table 83. Quintus Latest Developments

Table 84. Ilshin Autocalve Basic Information, Hot Isostatic Laminator Manufacturing Base, Sales Area and Its Competitors

Table 85. Ilshin Autocalve Hot Isostatic Laminator Product Portfolios and Specifications

Table 86. Ilshin Autocalve Hot Isostatic Laminator Sales (Units), Revenue (\$ Million),

Price (US\$/Unit) and Gross Margin (2018-2023)

Table 87. Ilshin Autocalve Main Business

Table 88. Ilshin Autocalve Latest Developments

Table 89. EPSI Basic Information, Hot Isostatic Laminator Manufacturing Base, Sales Area and Its Competitors

Table 90. EPSI Hot Isostatic Laminator Product Portfolios and Specifications

Table 91. EPSI Hot Isostatic Laminator Sales (Units), Revenue (\$ Million), Price (US\$/Unit) and Gross Margin (2018-2023)

Table 92. EPSI Main Business

Table 93. EPSI Latest Developments

Table 94. Fluitron Basic Information, Hot Isostatic Laminator Manufacturing Base, Sales Area and Its Competitors

Table 95. Fluitron Hot Isostatic Laminator Product Portfolios and Specifications

Table 96. Fluitron Hot Isostatic Laminator Sales (Units), Revenue (\$ Million), Price (US\$/Unit) and Gross Margin (2018-2023)

Table 97. Fluitron Main Business

Table 98. Fluitron Latest Developments

Table 99. Pacific Trinetics Corporation (PTC) Basic Information, Hot Isostatic Laminator Manufacturing Base, Sales Area and Its Competitors

Table 100. Pacific Trinetics Corporation (PTC) Hot Isostatic Laminator Product Portfolios and Specifications

Table 101. Pacific Trinetics Corporation (PTC) Hot Isostatic Laminator Sales (Units),



Revenue (\$ Million), Price (US\$/Unit) and Gross Margin (2018-2023)

Table 102. Pacific Trinetics Corporation (PTC) Main Business

Table 103. Pacific Trinetics Corporation (PTC) Latest Developments

Table 104. Hydro-Pac Basic Information, Hot Isostatic Laminator Manufacturing Base,

Sales Area and Its Competitors

Table 105. Hydro-Pac Hot Isostatic Laminator Product Portfolios and Specifications

Table 106. Hydro-Pac Hot Isostatic Laminator Sales (Units), Revenue (\$ Million), Price

(US\$/Unit) and Gross Margin (2018-2023)

Table 107. Hydro-Pac Main Business

Table 108. Hydro-Pac Latest Developments

Table 109. Empire Machine Tools Basic Information, Hot Isostatic Laminator

Manufacturing Base, Sales Area and Its Competitors

Table 110. Empire Machine Tools Hot Isostatic Laminator Product Portfolios and Specifications

Table 111. Empire Machine Tools Hot Isostatic Laminator Sales (Units), Revenue (\$

Million), Price (US\$/Unit) and Gross Margin (2018-2023)

Table 112. Empire Machine Tools Main Business

Table 113. Empire Machine Tools Latest Developments

Table 114. Xiamen Tmax Battery Equipments Basic Information, Hot Isostatic Laminator

Table 115. Xiamen Tmax Battery Equipments Hot Isostatic Laminator Product Portfolios

Manufacturing Base, Sales Area and Its Competitors

and Specifications

Table 116. Xiamen Tmax Battery Equipments Hot Isostatic Laminator Sales (Units), Revenue (\$ Million), Price (US\$/Unit) and Gross Margin (2018-2023)

Table 117. Xiamen Tmax Battery Equipments Main Business

Table 118. Xiamen Tmax Battery Equipments Latest Developments

Table 119. Zhengzhou CY Scientific Instrument Basic Information, Hot Isostatic

Laminator Manufacturing Base, Sales Area and Its Competitors

Table 120. Zhengzhou CY Scientific Instrument Hot Isostatic Laminator Product

Portfolios and Specifications

Table 121. Zhengzhou CY Scientific Instrument Hot Isostatic Laminator Sales (Units),

Revenue (\$ Million), Price (US\$/Unit) and Gross Margin (2018-2023)

Table 122. Zhengzhou CY Scientific Instrument Main Business

Table 123. Zhengzhou CY Scientific Instrument Latest Developments

Table 124. Zhengzhou TCH Instrument Basic Information, Hot Isostatic Laminator

Manufacturing Base, Sales Area and Its Competitors

Table 125. Zhengzhou TCH Instrument Hot Isostatic Laminator Product Portfolios and Specifications

Table 126. Zhengzhou TCH Instrument Hot Isostatic Laminator Sales (Units), Revenue



(\$ Million), Price (US\$/Unit) and Gross Margin (2018-2023)

Table 127. Zhengzhou TCH Instrument Main Business

Table 128. Zhengzhou TCH Instrument Latest Developments



List Of Figures

LIST OF FIGURES

- Figure 1. Picture of Hot Isostatic Laminator
- Figure 2. Hot Isostatic Laminator Report Years Considered
- Figure 3. Research Objectives
- Figure 4. Research Methodology
- Figure 5. Research Process and Data Source
- Figure 6. Global Hot Isostatic Laminator Sales Growth Rate 2018-2029 (Units)
- Figure 7. Global Hot Isostatic Laminator Revenue Growth Rate 2018-2029 (\$ Millions)
- Figure 8. Hot Isostatic Laminator Sales by Region (2018, 2022 & 2029) & (\$ Millions)
- Figure 9. Product Picture of High Pressure
- Figure 10. Product Picture of Ultra High Pressure
- Figure 11. Product Picture of Others
- Figure 12. Global Hot Isostatic Laminator Sales Market Share by Type in 2022
- Figure 13. Global Hot Isostatic Laminator Revenue Market Share by Type (2018-2023)
- Figure 14. Hot Isostatic Laminator Consumed in Experiment Use
- Figure 15. Global Hot Isostatic Laminator Market: Experiment Use (2018-2023) & (Units)
- Figure 16. Hot Isostatic Laminator Consumed in Production Use
- Figure 17. Global Hot Isostatic Laminator Market: Production Use (2018-2023) & (Units)
- Figure 18. Global Hot Isostatic Laminator Sales Market Share by Application (2022)
- Figure 19. Global Hot Isostatic Laminator Revenue Market Share by Application in 2022
- Figure 20. Hot Isostatic Laminator Sales Market by Company in 2022 (Units)
- Figure 21. Global Hot Isostatic Laminator Sales Market Share by Company in 2022
- Figure 22. Hot Isostatic Laminator Revenue Market by Company in 2022 (\$ Million)
- Figure 23. Global Hot Isostatic Laminator Revenue Market Share by Company in 2022
- Figure 24. Global Hot Isostatic Laminator Sales Market Share by Geographic Region (2018-2023)
- Figure 25. Global Hot Isostatic Laminator Revenue Market Share by Geographic Region in 2022
- Figure 26. Americas Hot Isostatic Laminator Sales 2018-2023 (Units)
- Figure 27. Americas Hot Isostatic Laminator Revenue 2018-2023 (\$ Millions)
- Figure 28. APAC Hot Isostatic Laminator Sales 2018-2023 (Units)
- Figure 29. APAC Hot Isostatic Laminator Revenue 2018-2023 (\$ Millions)
- Figure 30. Europe Hot Isostatic Laminator Sales 2018-2023 (Units)
- Figure 31. Europe Hot Isostatic Laminator Revenue 2018-2023 (\$ Millions)
- Figure 32. Middle East & Africa Hot Isostatic Laminator Sales 2018-2023 (Units)



- Figure 33. Middle East & Africa Hot Isostatic Laminator Revenue 2018-2023 (\$ Millions)
- Figure 34. Americas Hot Isostatic Laminator Sales Market Share by Country in 2022
- Figure 35. Americas Hot Isostatic Laminator Revenue Market Share by Country in 2022
- Figure 36. Americas Hot Isostatic Laminator Sales Market Share by Type (2018-2023)
- Figure 37. Americas Hot Isostatic Laminator Sales Market Share by Application (2018-2023)
- Figure 38. United States Hot Isostatic Laminator Revenue Growth 2018-2023 (\$ Millions)
- Figure 39. Canada Hot Isostatic Laminator Revenue Growth 2018-2023 (\$ Millions)
- Figure 40. Mexico Hot Isostatic Laminator Revenue Growth 2018-2023 (\$ Millions)
- Figure 41. Brazil Hot Isostatic Laminator Revenue Growth 2018-2023 (\$ Millions)
- Figure 42. APAC Hot Isostatic Laminator Sales Market Share by Region in 2022
- Figure 43. APAC Hot Isostatic Laminator Revenue Market Share by Regions in 2022
- Figure 44. APAC Hot Isostatic Laminator Sales Market Share by Type (2018-2023)
- Figure 45. APAC Hot Isostatic Laminator Sales Market Share by Application (2018-2023)
- Figure 46. China Hot Isostatic Laminator Revenue Growth 2018-2023 (\$ Millions)
- Figure 47. Japan Hot Isostatic Laminator Revenue Growth 2018-2023 (\$ Millions)
- Figure 48. South Korea Hot Isostatic Laminator Revenue Growth 2018-2023 (\$ Millions)
- Figure 49. Southeast Asia Hot Isostatic Laminator Revenue Growth 2018-2023 (\$ Millions)
- Figure 50. India Hot Isostatic Laminator Revenue Growth 2018-2023 (\$ Millions)
- Figure 51. Australia Hot Isostatic Laminator Revenue Growth 2018-2023 (\$ Millions)
- Figure 52. China Taiwan Hot Isostatic Laminator Revenue Growth 2018-2023 (\$ Millions)
- Figure 53. Europe Hot Isostatic Laminator Sales Market Share by Country in 2022
- Figure 54. Europe Hot Isostatic Laminator Revenue Market Share by Country in 2022
- Figure 55. Europe Hot Isostatic Laminator Sales Market Share by Type (2018-2023)
- Figure 56. Europe Hot Isostatic Laminator Sales Market Share by Application (2018-2023)
- Figure 57. Germany Hot Isostatic Laminator Revenue Growth 2018-2023 (\$ Millions)
- Figure 58. France Hot Isostatic Laminator Revenue Growth 2018-2023 (\$ Millions)
- Figure 59. UK Hot Isostatic Laminator Revenue Growth 2018-2023 (\$ Millions)
- Figure 60. Italy Hot Isostatic Laminator Revenue Growth 2018-2023 (\$ Millions)
- Figure 61. Russia Hot Isostatic Laminator Revenue Growth 2018-2023 (\$ Millions)
- Figure 62. Middle East & Africa Hot Isostatic Laminator Sales Market Share by Country in 2022
- Figure 63. Middle East & Africa Hot Isostatic Laminator Revenue Market Share by Country in 2022



Figure 64. Middle East & Africa Hot Isostatic Laminator Sales Market Share by Type (2018-2023)

Figure 65. Middle East & Africa Hot Isostatic Laminator Sales Market Share by Application (2018-2023)

Figure 66. Egypt Hot Isostatic Laminator Revenue Growth 2018-2023 (\$ Millions)

Figure 67. South Africa Hot Isostatic Laminator Revenue Growth 2018-2023 (\$ Millions)

Figure 68. Israel Hot Isostatic Laminator Revenue Growth 2018-2023 (\$ Millions)

Figure 69. Turkey Hot Isostatic Laminator Revenue Growth 2018-2023 (\$ Millions)

Figure 70. GCC Country Hot Isostatic Laminator Revenue Growth 2018-2023 (\$ Millions)

Figure 71. Manufacturing Cost Structure Analysis of Hot Isostatic Laminator in 2022

Figure 72. Manufacturing Process Analysis of Hot Isostatic Laminator

Figure 73. Industry Chain Structure of Hot Isostatic Laminator

Figure 74. Channels of Distribution

Figure 75. Global Hot Isostatic Laminator Sales Market Forecast by Region (2024-2029)

Figure 76. Global Hot Isostatic Laminator Revenue Market Share Forecast by Region (2024-2029)

Figure 77. Global Hot Isostatic Laminator Sales Market Share Forecast by Type (2024-2029)

Figure 78. Global Hot Isostatic Laminator Revenue Market Share Forecast by Type (2024-2029)

Figure 79. Global Hot Isostatic Laminator Sales Market Share Forecast by Application (2024-2029)

Figure 80. Global Hot Isostatic Laminator Revenue Market Share Forecast by Application (2024-2029)



I would like to order

Product name: Global Hot Isostatic Laminator Market Growth 2023-2029

Product link: https://marketpublishers.com/r/GC57ADD4A3B4EN.html

Price: US\$ 3,660.00 (Single User License / Electronic Delivery)

If you want to order Corporate License or Hard Copy, please, contact our Customer

Service:

info@marketpublishers.com

Payment

To pay by Credit Card (Visa, MasterCard, American Express, PayPal), please, click button on product page https://marketpublishers.com/r/GC57ADD4A3B4EN.html

To pay by Wire Transfer, please, fill in your contact details in the form below:

First name:		
Last name:		
Email:		
Company:		
Address:		
City:		
Zip code:		
Country:		
Tel:		
Fax:		
Your message:		
	**All fields are required	
	Custumer signature	

Please, note that by ordering from marketpublishers.com you are agreeing to our Terms & Conditions at https://marketpublishers.com/docs/terms.html

To place an order via fax simply print this form, fill in the information below and fax the completed form to +44 20 7900 3970