

Global Hopper Seed Drill Market Growth 2023-2029

https://marketpublishers.com/r/GC82DDF1D55AEN.html

Date: June 2023

Pages: 122

Price: US\$ 3,660.00 (Single User License)

ID: GC82DDF1D55AEN

Abstracts

The report requires updating with new data and is sent in 48 hours after order is placed.

The global Hopper Seed Drill market size is projected to grow from US\$ million in 2022 to US\$ million in 2029; it is expected to grow at a CAGR of % from 2023 to 2029.

Hopper Seed Drill is a precision planting machine developed for sowing seeds in an efficient and accurate manner. The increasing demand for food due to population growth has resulted in the adoption of advanced farming techniques, including precision agriculture. The introduction of agricultural subsidies by governments, especially in developing countries, has also contributed to the growth of the seed drill market. The Hopper Seed Drill has several advantages over traditional methods of planting, including saving time and reducing labor costs. It also minimizes wastage of seeds and fertilizers, resulting in more efficient use of resources. The machine is suitable for planting a variety of crops, including wheat, maize, barley, and oilseeds. Furthermore, the adoption of precision planting machines like the Hopper Seed Drill has experienced a steady increase in demand, especially in regions like North America, where the farming industry is highly developed. The rise of precision agriculture and the increasing need for sustainable farming practices are expected to boost the demand for Hopper Seed Drills in the future. Overall, the market prospects for Hopper Seed Drill are promising, and it is expected to experience significant growth in the coming years, especially in developing countries where the adoption of advanced farming techniques is increasing.

The Hopper Seed Drill is an agricultural tool used to sow seeds in a field. It is a small machine comprising a seed hopper, a metering mechanism, and a tine that creates furrows in the soil. The hopper is used to store the seeds which are dispensed through the metering mechanism which controls the amount of seed sown in each row. The tine then creates furrows in the soil and drops the seed into them. Hopper Seed Drills are



designed to be attached to a tractor and pulled through a field. They are particularly useful for sowing small grains such as wheat, barley, and oats. They not only save time and labor but also lead to better yields by ensuring that the seeds are planted at the right depth and spacing. The Hopper Seed Drill was invented in the late 18th century and has undergone several modifications since then. Today, modern versions of the seed drill are equipped with advanced features such as seed depth control, GPS-guided row guidance, and pneumatic seed distribution. Overall, Hopper Seed Drills have been instrumental in improving agricultural productivity and reducing the labor required for sowing seeds. They continue to play an important role in modern farming by ensuring efficient and effective planting of crops.

LPI (LP Information)' newest research report, the "Hopper Seed Drill Industry Forecast" looks at past sales and reviews total world Hopper Seed Drill sales in 2022, providing a comprehensive analysis by region and market sector of projected Hopper Seed Drill sales for 2023 through 2029. With Hopper Seed Drill sales broken down by region, market sector and sub-sector, this report provides a detailed analysis in US\$ millions of the world Hopper Seed Drill industry.

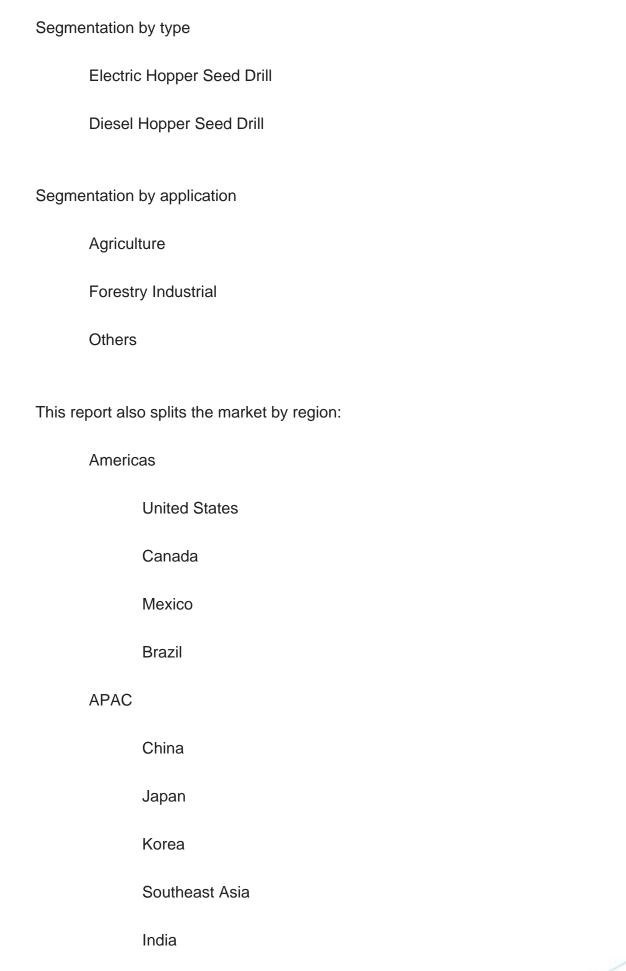
This Insight Report provides a comprehensive analysis of the global Hopper Seed Drill landscape and highlights key trends related to product segmentation, company formation, revenue, and market share, latest development, and M&A activity. This report also analyzes the strategies of leading global companies with a focus on Hopper Seed Drill portfolios and capabilities, market entry strategies, market positions, and geographic footprints, to better understand these firms' unique position in an accelerating global Hopper Seed Drill market.

This Insight Report evaluates the key market trends, drivers, and affecting factors shaping the global outlook for Hopper Seed Drill and breaks down the forecast by type, by application, geography, and market size to highlight emerging pockets of opportunity. With a transparent methodology based on hundreds of bottom-up qualitative and quantitative market inputs, this study forecast offers a highly nuanced view of the current state and future trajectory in the global Hopper Seed Drill.

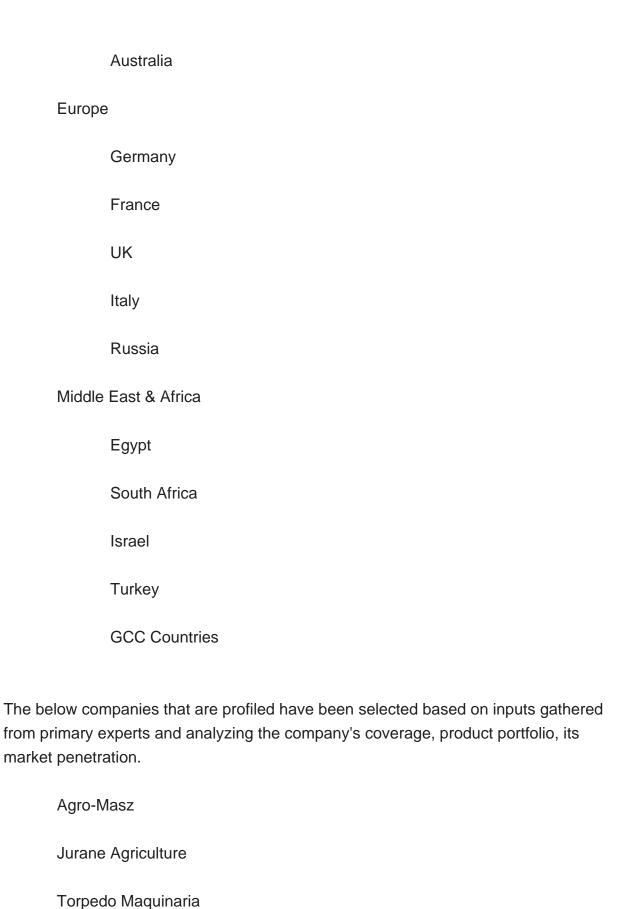
This report presents a comprehensive overview, market shares, and growth opportunities of Hopper Seed Drill market by product type, application, key manufacturers and key regions and countries.

Market Segmentation:









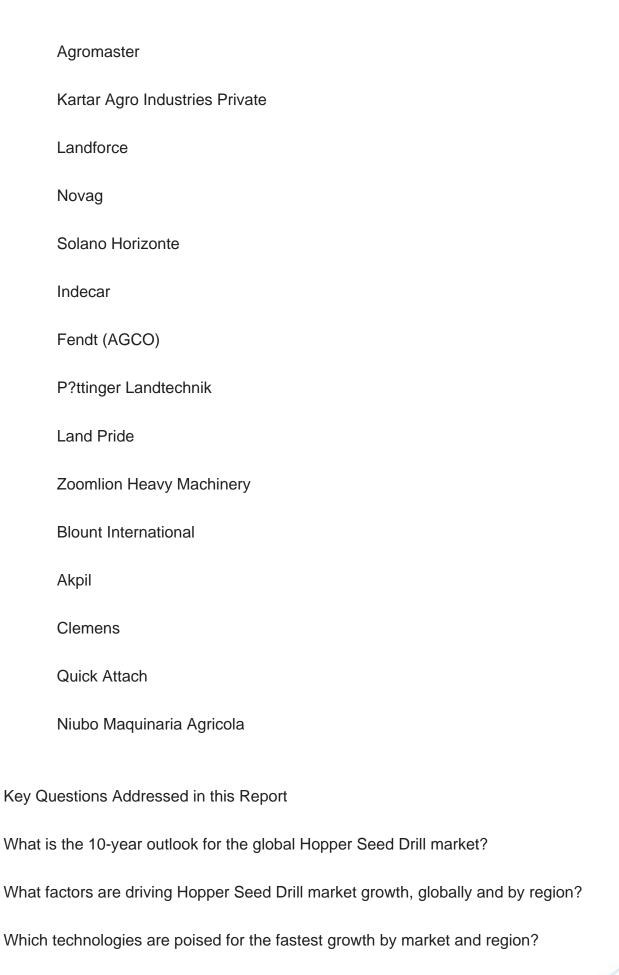
Simtech Aitchison



Naras Makina

Knapik
Amazonen-Werke
Horsch Maschinen
Haybuster Agricultural
Great Plains Manufacturing
Serafin Machinery
Zonderland Constructie
Delimbe
Bednar
John Shearer
Sakalak
Tanzi
Moreni
Kurttarim
Amity Technology
Weaving Machinery
Gherardi
Ozduman







How do Hopper Seed Drill market opportunities vary by end market size?

How does Hopper Seed Drill break out type, application?

What are the influences of COVID-19 and Russia-Ukraine war?



Contents

1 SCOPE OF THE REPORT

- 1.1 Market Introduction
- 1.2 Years Considered
- 1.3 Research Objectives
- 1.4 Market Research Methodology
- 1.5 Research Process and Data Source
- 1.6 Economic Indicators
- 1.7 Currency Considered
- 1.8 Market Estimation Caveats

2 EXECUTIVE SUMMARY

- 2.1 World Market Overview
 - 2.1.1 Global Hopper Seed Drill Annual Sales 2018-2029
- 2.1.2 World Current & Future Analysis for Hopper Seed Drill by Geographic Region, 2018, 2022 & 2029
- 2.1.3 World Current & Future Analysis for Hopper Seed Drill by Country/Region, 2018, 2022 & 2029
- 2.2 Hopper Seed Drill Segment by Type
 - 2.2.1 Electric Hopper Seed Drill
 - 2.2.2 Diesel Hopper Seed Drill
- 2.3 Hopper Seed Drill Sales by Type
 - 2.3.1 Global Hopper Seed Drill Sales Market Share by Type (2018-2023)
 - 2.3.2 Global Hopper Seed Drill Revenue and Market Share by Type (2018-2023)
 - 2.3.3 Global Hopper Seed Drill Sale Price by Type (2018-2023)
- 2.4 Hopper Seed Drill Segment by Application
 - 2.4.1 Agriculture
 - 2.4.2 Forestry Industrial
 - 2.4.3 Others
- 2.5 Hopper Seed Drill Sales by Application
 - 2.5.1 Global Hopper Seed Drill Sale Market Share by Application (2018-2023)
 - 2.5.2 Global Hopper Seed Drill Revenue and Market Share by Application (2018-2023)
 - 2.5.3 Global Hopper Seed Drill Sale Price by Application (2018-2023)

3 GLOBAL HOPPER SEED DRILL BY COMPANY



- 3.1 Global Hopper Seed Drill Breakdown Data by Company
 - 3.1.1 Global Hopper Seed Drill Annual Sales by Company (2018-2023)
- 3.1.2 Global Hopper Seed Drill Sales Market Share by Company (2018-2023)
- 3.2 Global Hopper Seed Drill Annual Revenue by Company (2018-2023)
 - 3.2.1 Global Hopper Seed Drill Revenue by Company (2018-2023)
 - 3.2.2 Global Hopper Seed Drill Revenue Market Share by Company (2018-2023)
- 3.3 Global Hopper Seed Drill Sale Price by Company
- 3.4 Key Manufacturers Hopper Seed Drill Producing Area Distribution, Sales Area, Product Type
 - 3.4.1 Key Manufacturers Hopper Seed Drill Product Location Distribution
 - 3.4.2 Players Hopper Seed Drill Products Offered
- 3.5 Market Concentration Rate Analysis
 - 3.5.1 Competition Landscape Analysis
 - 3.5.2 Concentration Ratio (CR3, CR5 and CR10) & (2018-2023)
- 3.6 New Products and Potential Entrants
- 3.7 Mergers & Acquisitions, Expansion

4 WORLD HISTORIC REVIEW FOR HOPPER SEED DRILL BY GEOGRAPHIC REGION

- 4.1 World Historic Hopper Seed Drill Market Size by Geographic Region (2018-2023)
- 4.1.1 Global Hopper Seed Drill Annual Sales by Geographic Region (2018-2023)
- 4.1.2 Global Hopper Seed Drill Annual Revenue by Geographic Region (2018-2023)
- 4.2 World Historic Hopper Seed Drill Market Size by Country/Region (2018-2023)
 - 4.2.1 Global Hopper Seed Drill Annual Sales by Country/Region (2018-2023)
 - 4.2.2 Global Hopper Seed Drill Annual Revenue by Country/Region (2018-2023)
- 4.3 Americas Hopper Seed Drill Sales Growth
- 4.4 APAC Hopper Seed Drill Sales Growth
- 4.5 Europe Hopper Seed Drill Sales Growth
- 4.6 Middle East & Africa Hopper Seed Drill Sales Growth

5 AMERICAS

- 5.1 Americas Hopper Seed Drill Sales by Country
 - 5.1.1 Americas Hopper Seed Drill Sales by Country (2018-2023)
 - 5.1.2 Americas Hopper Seed Drill Revenue by Country (2018-2023)
- 5.2 Americas Hopper Seed Drill Sales by Type
- 5.3 Americas Hopper Seed Drill Sales by Application
- 5.4 United States



- 5.5 Canada
- 5.6 Mexico
- 5.7 Brazil

6 APAC

- 6.1 APAC Hopper Seed Drill Sales by Region
 - 6.1.1 APAC Hopper Seed Drill Sales by Region (2018-2023)
- 6.1.2 APAC Hopper Seed Drill Revenue by Region (2018-2023)
- 6.2 APAC Hopper Seed Drill Sales by Type
- 6.3 APAC Hopper Seed Drill Sales by Application
- 6.4 China
- 6.5 Japan
- 6.6 South Korea
- 6.7 Southeast Asia
- 6.8 India
- 6.9 Australia
- 6.10 China Taiwan

7 EUROPE

- 7.1 Europe Hopper Seed Drill by Country
 - 7.1.1 Europe Hopper Seed Drill Sales by Country (2018-2023)
 - 7.1.2 Europe Hopper Seed Drill Revenue by Country (2018-2023)
- 7.2 Europe Hopper Seed Drill Sales by Type
- 7.3 Europe Hopper Seed Drill Sales by Application
- 7.4 Germany
- 7.5 France
- 7.6 UK
- 7.7 Italy
- 7.8 Russia

8 MIDDLE EAST & AFRICA

- 8.1 Middle East & Africa Hopper Seed Drill by Country
 - 8.1.1 Middle East & Africa Hopper Seed Drill Sales by Country (2018-2023)
 - 8.1.2 Middle East & Africa Hopper Seed Drill Revenue by Country (2018-2023)
- 8.2 Middle East & Africa Hopper Seed Drill Sales by Type
- 8.3 Middle East & Africa Hopper Seed Drill Sales by Application



- 8.4 Egypt
- 8.5 South Africa
- 8.6 Israel
- 8.7 Turkey
- 8.8 GCC Countries

9 MARKET DRIVERS, CHALLENGES AND TRENDS

- 9.1 Market Drivers & Growth Opportunities
- 9.2 Market Challenges & Risks
- 9.3 Industry Trends

10 MANUFACTURING COST STRUCTURE ANALYSIS

- 10.1 Raw Material and Suppliers
- 10.2 Manufacturing Cost Structure Analysis of Hopper Seed Drill
- 10.3 Manufacturing Process Analysis of Hopper Seed Drill
- 10.4 Industry Chain Structure of Hopper Seed Drill

11 MARKETING, DISTRIBUTORS AND CUSTOMER

- 11.1 Sales Channel
 - 11.1.1 Direct Channels
 - 11.1.2 Indirect Channels
- 11.2 Hopper Seed Drill Distributors
- 11.3 Hopper Seed Drill Customer

12 WORLD FORECAST REVIEW FOR HOPPER SEED DRILL BY GEOGRAPHIC REGION

- 12.1 Global Hopper Seed Drill Market Size Forecast by Region
 - 12.1.1 Global Hopper Seed Drill Forecast by Region (2024-2029)
 - 12.1.2 Global Hopper Seed Drill Annual Revenue Forecast by Region (2024-2029)
- 12.2 Americas Forecast by Country
- 12.3 APAC Forecast by Region
- 12.4 Europe Forecast by Country
- 12.5 Middle East & Africa Forecast by Country
- 12.6 Global Hopper Seed Drill Forecast by Type
- 12.7 Global Hopper Seed Drill Forecast by Application



13 KEY PLAYERS ANALYSIS

- 13.1 Agro-Masz
- 13.1.1 Agro-Masz Company Information
- 13.1.2 Agro-Masz Hopper Seed Drill Product Portfolios and Specifications
- 13.1.3 Agro-Masz Hopper Seed Drill Sales, Revenue, Price and Gross Margin (2018-2023)
 - 13.1.4 Agro-Masz Main Business Overview
 - 13.1.5 Agro-Masz Latest Developments
- 13.2 Jurane Agriculture
- 13.2.1 Jurane Agriculture Company Information
- 13.2.2 Jurane Agriculture Hopper Seed Drill Product Portfolios and Specifications
- 13.2.3 Jurane Agriculture Hopper Seed Drill Sales, Revenue, Price and Gross Margin (2018-2023)
 - 13.2.4 Jurane Agriculture Main Business Overview
 - 13.2.5 Jurane Agriculture Latest Developments
- 13.3 Torpedo Maquinaria
 - 13.3.1 Torpedo Maquinaria Company Information
 - 13.3.2 Torpedo Maquinaria Hopper Seed Drill Product Portfolios and Specifications
- 13.3.3 Torpedo Maquinaria Hopper Seed Drill Sales, Revenue, Price and Gross Margin (2018-2023)
 - 13.3.4 Torpedo Maquinaria Main Business Overview
 - 13.3.5 Torpedo Maquinaria Latest Developments
- 13.4 Simtech Aitchison
 - 13.4.1 Simtech Aitchison Company Information
 - 13.4.2 Simtech Aitchison Hopper Seed Drill Product Portfolios and Specifications
- 13.4.3 Simtech Aitchison Hopper Seed Drill Sales, Revenue, Price and Gross Margin (2018-2023)
 - 13.4.4 Simtech Aitchison Main Business Overview
 - 13.4.5 Simtech Aitchison Latest Developments
- 13.5 Naras Makina
 - 13.5.1 Naras Makina Company Information
 - 13.5.2 Naras Makina Hopper Seed Drill Product Portfolios and Specifications
- 13.5.3 Naras Makina Hopper Seed Drill Sales, Revenue, Price and Gross Margin (2018-2023)
 - 13.5.4 Naras Makina Main Business Overview
 - 13.5.5 Naras Makina Latest Developments
- 13.6 Knapik



- 13.6.1 Knapik Company Information
- 13.6.2 Knapik Hopper Seed Drill Product Portfolios and Specifications
- 13.6.3 Knapik Hopper Seed Drill Sales, Revenue, Price and Gross Margin (2018-2023)
- 13.6.4 Knapik Main Business Overview
- 13.6.5 Knapik Latest Developments
- 13.7 Amazonen-Werke
 - 13.7.1 Amazonen-Werke Company Information
 - 13.7.2 Amazonen-Werke Hopper Seed Drill Product Portfolios and Specifications
- 13.7.3 Amazonen-Werke Hopper Seed Drill Sales, Revenue, Price and Gross Margin (2018-2023)
 - 13.7.4 Amazonen-Werke Main Business Overview
 - 13.7.5 Amazonen-Werke Latest Developments
- 13.8 Horsch Maschinen
 - 13.8.1 Horsch Maschinen Company Information
 - 13.8.2 Horsch Maschinen Hopper Seed Drill Product Portfolios and Specifications
- 13.8.3 Horsch Maschinen Hopper Seed Drill Sales, Revenue, Price and Gross Margin (2018-2023)
 - 13.8.4 Horsch Maschinen Main Business Overview
 - 13.8.5 Horsch Maschinen Latest Developments
- 13.9 Haybuster Agricultural
 - 13.9.1 Haybuster Agricultural Company Information
 - 13.9.2 Haybuster Agricultural Hopper Seed Drill Product Portfolios and Specifications
- 13.9.3 Haybuster Agricultural Hopper Seed Drill Sales, Revenue, Price and Gross Margin (2018-2023)
 - 13.9.4 Haybuster Agricultural Main Business Overview
 - 13.9.5 Haybuster Agricultural Latest Developments
- 13.10 Great Plains Manufacturing
 - 13.10.1 Great Plains Manufacturing Company Information
- 13.10.2 Great Plains Manufacturing Hopper Seed Drill Product Portfolios and Specifications
- 13.10.3 Great Plains Manufacturing Hopper Seed Drill Sales, Revenue, Price and Gross Margin (2018-2023)
 - 13.10.4 Great Plains Manufacturing Main Business Overview
 - 13.10.5 Great Plains Manufacturing Latest Developments
- 13.11 Serafin Machinery
 - 13.11.1 Serafin Machinery Company Information
 - 13.11.2 Serafin Machinery Hopper Seed Drill Product Portfolios and Specifications
- 13.11.3 Serafin Machinery Hopper Seed Drill Sales, Revenue, Price and Gross Margin (2018-2023)



- 13.11.4 Serafin Machinery Main Business Overview
- 13.11.5 Serafin Machinery Latest Developments
- 13.12 Zonderland Constructie
 - 13.12.1 Zonderland Constructie Company Information
- 13.12.2 Zonderland Constructie Hopper Seed Drill Product Portfolios and Specifications
- 13.12.3 Zonderland Constructie Hopper Seed Drill Sales, Revenue, Price and Gross Margin (2018-2023)
 - 13.12.4 Zonderland Constructie Main Business Overview
 - 13.12.5 Zonderland Constructie Latest Developments
- 13.13 Delimbe
 - 13.13.1 Delimbe Company Information
 - 13.13.2 Delimbe Hopper Seed Drill Product Portfolios and Specifications
- 13.13.3 Delimbe Hopper Seed Drill Sales, Revenue, Price and Gross Margin (2018-2023)
 - 13.13.4 Delimbe Main Business Overview
 - 13.13.5 Delimbe Latest Developments
- 13.14 Bednar
 - 13.14.1 Bednar Company Information
 - 13.14.2 Bednar Hopper Seed Drill Product Portfolios and Specifications
- 13.14.3 Bednar Hopper Seed Drill Sales, Revenue, Price and Gross Margin (2018-2023)
 - 13.14.4 Bednar Main Business Overview
 - 13.14.5 Bednar Latest Developments
- 13.15 John Shearer
 - 13.15.1 John Shearer Company Information
 - 13.15.2 John Shearer Hopper Seed Drill Product Portfolios and Specifications
- 13.15.3 John Shearer Hopper Seed Drill Sales, Revenue, Price and Gross Margin (2018-2023)
 - 13.15.4 John Shearer Main Business Overview
 - 13.15.5 John Shearer Latest Developments
- 13.16 Sakalak
 - 13.16.1 Sakalak Company Information
 - 13.16.2 Sakalak Hopper Seed Drill Product Portfolios and Specifications
- 13.16.3 Sakalak Hopper Seed Drill Sales, Revenue, Price and Gross Margin (2018-2023)
 - 13.16.4 Sakalak Main Business Overview
 - 13.16.5 Sakalak Latest Developments
- 13.17 Tanzi



- 13.17.1 Tanzi Company Information
- 13.17.2 Tanzi Hopper Seed Drill Product Portfolios and Specifications
- 13.17.3 Tanzi Hopper Seed Drill Sales, Revenue, Price and Gross Margin (2018-2023)
- 13.17.4 Tanzi Main Business Overview
- 13.17.5 Tanzi Latest Developments
- 13.18 Moreni
- 13.18.1 Moreni Company Information
- 13.18.2 Moreni Hopper Seed Drill Product Portfolios and Specifications
- 13.18.3 Moreni Hopper Seed Drill Sales, Revenue, Price and Gross Margin (2018-2023)
 - 13.18.4 Moreni Main Business Overview
 - 13.18.5 Moreni Latest Developments
- 13.19 Kurttarim
 - 13.19.1 Kurttarim Company Information
 - 13.19.2 Kurttarim Hopper Seed Drill Product Portfolios and Specifications
- 13.19.3 Kurttarim Hopper Seed Drill Sales, Revenue, Price and Gross Margin (2018-2023)
 - 13.19.4 Kurttarim Main Business Overview
 - 13.19.5 Kurttarim Latest Developments
- 13.20 Amity Technology
 - 13.20.1 Amity Technology Company Information
 - 13.20.2 Amity Technology Hopper Seed Drill Product Portfolios and Specifications
- 13.20.3 Amity Technology Hopper Seed Drill Sales, Revenue, Price and Gross Margin (2018-2023)
 - 13.20.4 Amity Technology Main Business Overview
 - 13.20.5 Amity Technology Latest Developments
- 13.21 Weaving Machinery
 - 13.21.1 Weaving Machinery Company Information
 - 13.21.2 Weaving Machinery Hopper Seed Drill Product Portfolios and Specifications
- 13.21.3 Weaving Machinery Hopper Seed Drill Sales, Revenue, Price and Gross Margin (2018-2023)
- 13.21.4 Weaving Machinery Main Business Overview
- 13.21.5 Weaving Machinery Latest Developments
- 13.22 Gherardi
 - 13.22.1 Gherardi Company Information
 - 13.22.2 Gherardi Hopper Seed Drill Product Portfolios and Specifications
- 13.22.3 Gherardi Hopper Seed Drill Sales, Revenue, Price and Gross Margin (2018-2023)
 - 13.22.4 Gherardi Main Business Overview



- 13.22.5 Gherardi Latest Developments
- 13.23 Ozduman
 - 13.23.1 Ozduman Company Information
 - 13.23.2 Ozduman Hopper Seed Drill Product Portfolios and Specifications
- 13.23.3 Ozduman Hopper Seed Drill Sales, Revenue, Price and Gross Margin (2018-2023)
 - 13.23.4 Ozduman Main Business Overview
 - 13.23.5 Ozduman Latest Developments
- 13.24 Agromaster
 - 13.24.1 Agromaster Company Information
 - 13.24.2 Agromaster Hopper Seed Drill Product Portfolios and Specifications
- 13.24.3 Agromaster Hopper Seed Drill Sales, Revenue, Price and Gross Margin (2018-2023)
 - 13.24.4 Agromaster Main Business Overview
 - 13.24.5 Agromaster Latest Developments
- 13.25 Kartar Agro Industries Private
 - 13.25.1 Kartar Agro Industries Private Company Information
- 13.25.2 Kartar Agro Industries Private Hopper Seed Drill Product Portfolios and Specifications
- 13.25.3 Kartar Agro Industries Private Hopper Seed Drill Sales, Revenue, Price and Gross Margin (2018-2023)
 - 13.25.4 Kartar Agro Industries Private Main Business Overview
 - 13.25.5 Kartar Agro Industries Private Latest Developments
- 13.26 Landforce
 - 13.26.1 Landforce Company Information
 - 13.26.2 Landforce Hopper Seed Drill Product Portfolios and Specifications
- 13.26.3 Landforce Hopper Seed Drill Sales, Revenue, Price and Gross Margin (2018-2023)
 - 13.26.4 Landforce Main Business Overview
 - 13.26.5 Landforce Latest Developments
- 13.27 Novag
 - 13.27.1 Novag Company Information
 - 13.27.2 Novag Hopper Seed Drill Product Portfolios and Specifications
- 13.27.3 Novag Hopper Seed Drill Sales, Revenue, Price and Gross Margin (2018-2023)
 - 13.27.4 Novag Main Business Overview
 - 13.27.5 Novag Latest Developments
- 13.28 Solano Horizonte
 - 13.28.1 Solano Horizonte Company Information



- 13.28.2 Solano Horizonte Hopper Seed Drill Product Portfolios and Specifications
- 13.28.3 Solano Horizonte Hopper Seed Drill Sales, Revenue, Price and Gross Margin (2018-2023)
 - 13.28.4 Solano Horizonte Main Business Overview
 - 13.28.5 Solano Horizonte Latest Developments
- 13.29 Indecar
 - 13.29.1 Indecar Company Information
 - 13.29.2 Indecar Hopper Seed Drill Product Portfolios and Specifications
- 13.29.3 Indecar Hopper Seed Drill Sales, Revenue, Price and Gross Margin (2018-2023)
 - 13.29.4 Indecar Main Business Overview
 - 13.29.5 Indecar Latest Developments
- 13.30 Fendt (AGCO)
 - 13.30.1 Fendt (AGCO) Company Information
- 13.30.2 Fendt (AGCO) Hopper Seed Drill Product Portfolios and Specifications
- 13.30.3 Fendt (AGCO) Hopper Seed Drill Sales, Revenue, Price and Gross Margin (2018-2023)
 - 13.30.4 Fendt (AGCO) Main Business Overview
 - 13.30.5 Fendt (AGCO) Latest Developments
- 13.31 P?ttinger Landtechnik
- 13.32 Land Pride
- 13.33 Zoomlion Heavy Machinery
- 13.34 Blount International
- 13.35 Akpil
- 13.36 Clemens
- 13.37 Quick Attach
- 13.38 Niubo Maquinaria Agricola

14 RESEARCH FINDINGS AND CONCLUSION



List Of Tables

LIST OF TABLES

- Table 1. Hopper Seed Drill Annual Sales CAGR by Geographic Region (2018, 2022 &
- 2029) & (\$ millions)
- Table 2. Hopper Seed Drill Annual Sales CAGR by Country/Region (2018, 2022 &
- 2029) & (\$ millions)
- Table 3. Major Players of Electric Hopper Seed Drill
- Table 4. Major Players of Diesel Hopper Seed Drill
- Table 5. Global Hopper Seed Drill Sales by Type (2018-2023) & (K Units)
- Table 6. Global Hopper Seed Drill Sales Market Share by Type (2018-2023)
- Table 7. Global Hopper Seed Drill Revenue by Type (2018-2023) & (\$ million)
- Table 8. Global Hopper Seed Drill Revenue Market Share by Type (2018-2023)
- Table 9. Global Hopper Seed Drill Sale Price by Type (2018-2023) & (US\$/Unit)
- Table 10. Global Hopper Seed Drill Sales by Application (2018-2023) & (K Units)
- Table 11. Global Hopper Seed Drill Sales Market Share by Application (2018-2023)
- Table 12. Global Hopper Seed Drill Revenue by Application (2018-2023)
- Table 13. Global Hopper Seed Drill Revenue Market Share by Application (2018-2023)
- Table 14. Global Hopper Seed Drill Sale Price by Application (2018-2023) & (US\$/Unit)
- Table 15. Global Hopper Seed Drill Sales by Company (2018-2023) & (K Units)
- Table 16. Global Hopper Seed Drill Sales Market Share by Company (2018-2023)
- Table 17. Global Hopper Seed Drill Revenue by Company (2018-2023) (\$ Millions)
- Table 18. Global Hopper Seed Drill Revenue Market Share by Company (2018-2023)
- Table 19. Global Hopper Seed Drill Sale Price by Company (2018-2023) & (US\$/Unit)
- Table 20. Key Manufacturers Hopper Seed Drill Producing Area Distribution and Sales Area
- Table 21. Players Hopper Seed Drill Products Offered
- Table 22. Hopper Seed Drill Concentration Ratio (CR3, CR5 and CR10) & (2018-2023)
- Table 23. New Products and Potential Entrants
- Table 24. Mergers & Acquisitions, Expansion
- Table 25. Global Hopper Seed Drill Sales by Geographic Region (2018-2023) & (K Units)
- Table 26. Global Hopper Seed Drill Sales Market Share Geographic Region (2018-2023)
- Table 27. Global Hopper Seed Drill Revenue by Geographic Region (2018-2023) & (\$ millions)
- Table 28. Global Hopper Seed Drill Revenue Market Share by Geographic Region (2018-2023)



- Table 29. Global Hopper Seed Drill Sales by Country/Region (2018-2023) & (K Units)
- Table 30. Global Hopper Seed Drill Sales Market Share by Country/Region (2018-2023)
- Table 31. Global Hopper Seed Drill Revenue by Country/Region (2018-2023) & (\$ millions)
- Table 32. Global Hopper Seed Drill Revenue Market Share by Country/Region (2018-2023)
- Table 33. Americas Hopper Seed Drill Sales by Country (2018-2023) & (K Units)
- Table 34. Americas Hopper Seed Drill Sales Market Share by Country (2018-2023)
- Table 35. Americas Hopper Seed Drill Revenue by Country (2018-2023) & (\$ Millions)
- Table 36. Americas Hopper Seed Drill Revenue Market Share by Country (2018-2023)
- Table 37. Americas Hopper Seed Drill Sales by Type (2018-2023) & (K Units)
- Table 38. Americas Hopper Seed Drill Sales by Application (2018-2023) & (K Units)
- Table 39. APAC Hopper Seed Drill Sales by Region (2018-2023) & (K Units)
- Table 40. APAC Hopper Seed Drill Sales Market Share by Region (2018-2023)
- Table 41. APAC Hopper Seed Drill Revenue by Region (2018-2023) & (\$ Millions)
- Table 42. APAC Hopper Seed Drill Revenue Market Share by Region (2018-2023)
- Table 43. APAC Hopper Seed Drill Sales by Type (2018-2023) & (K Units)
- Table 44. APAC Hopper Seed Drill Sales by Application (2018-2023) & (K Units)
- Table 45. Europe Hopper Seed Drill Sales by Country (2018-2023) & (K Units)
- Table 46. Europe Hopper Seed Drill Sales Market Share by Country (2018-2023)
- Table 47. Europe Hopper Seed Drill Revenue by Country (2018-2023) & (\$ Millions)
- Table 48. Europe Hopper Seed Drill Revenue Market Share by Country (2018-2023)
- Table 49. Europe Hopper Seed Drill Sales by Type (2018-2023) & (K Units)
- Table 50. Europe Hopper Seed Drill Sales by Application (2018-2023) & (K Units)
- Table 51. Middle East & Africa Hopper Seed Drill Sales by Country (2018-2023) & (K Units)
- Table 52. Middle East & Africa Hopper Seed Drill Sales Market Share by Country (2018-2023)
- Table 53. Middle East & Africa Hopper Seed Drill Revenue by Country (2018-2023) & (\$ Millions)
- Table 54. Middle East & Africa Hopper Seed Drill Revenue Market Share by Country (2018-2023)
- Table 55. Middle East & Africa Hopper Seed Drill Sales by Type (2018-2023) & (K Units)
- Table 56. Middle East & Africa Hopper Seed Drill Sales by Application (2018-2023) & (K Units)
- Table 57. Key Market Drivers & Growth Opportunities of Hopper Seed Drill
- Table 58. Key Market Challenges & Risks of Hopper Seed Drill
- Table 59. Key Industry Trends of Hopper Seed Drill



- Table 60. Hopper Seed Drill Raw Material
- Table 61. Key Suppliers of Raw Materials
- Table 62. Hopper Seed Drill Distributors List
- Table 63. Hopper Seed Drill Customer List
- Table 64. Global Hopper Seed Drill Sales Forecast by Region (2024-2029) & (K Units)
- Table 65. Global Hopper Seed Drill Revenue Forecast by Region (2024-2029) & (\$ millions)
- Table 66. Americas Hopper Seed Drill Sales Forecast by Country (2024-2029) & (K Units)
- Table 67. Americas Hopper Seed Drill Revenue Forecast by Country (2024-2029) & (\$ millions)
- Table 68. APAC Hopper Seed Drill Sales Forecast by Region (2024-2029) & (K Units)
- Table 69. APAC Hopper Seed Drill Revenue Forecast by Region (2024-2029) & (\$ millions)
- Table 70. Europe Hopper Seed Drill Sales Forecast by Country (2024-2029) & (K Units)
- Table 71. Europe Hopper Seed Drill Revenue Forecast by Country (2024-2029) & (\$ millions)
- Table 72. Middle East & Africa Hopper Seed Drill Sales Forecast by Country (2024-2029) & (K Units)
- Table 73. Middle East & Africa Hopper Seed Drill Revenue Forecast by Country (2024-2029) & (\$ millions)
- Table 74. Global Hopper Seed Drill Sales Forecast by Type (2024-2029) & (K Units)
- Table 75. Global Hopper Seed Drill Revenue Forecast by Type (2024-2029) & (\$ Millions)
- Table 76. Global Hopper Seed Drill Sales Forecast by Application (2024-2029) & (K Units)
- Table 77. Global Hopper Seed Drill Revenue Forecast by Application (2024-2029) & (\$ Millions)
- Table 78. Agro-Masz Basic Information, Hopper Seed Drill Manufacturing Base, Sales Area and Its Competitors
- Table 79. Agro-Masz Hopper Seed Drill Product Portfolios and Specifications
- Table 80. Agro-Masz Hopper Seed Drill Sales (K Units), Revenue (\$ Million), Price (US\$/Unit) and Gross Margin (2018-2023)
- Table 81. Agro-Masz Main Business
- Table 82. Agro-Masz Latest Developments
- Table 83. Jurane Agriculture Basic Information, Hopper Seed Drill Manufacturing Base, Sales Area and Its Competitors
- Table 84. Jurane Agriculture Hopper Seed Drill Product Portfolios and Specifications
- Table 85. Jurane Agriculture Hopper Seed Drill Sales (K Units), Revenue (\$ Million),



Price (US\$/Unit) and Gross Margin (2018-2023)

Table 86. Jurane Agriculture Main Business

Table 87. Jurane Agriculture Latest Developments

Table 88. Torpedo Maquinaria Basic Information, Hopper Seed Drill Manufacturing

Base, Sales Area and Its Competitors

Table 89. Torpedo Maquinaria Hopper Seed Drill Product Portfolios and Specifications

Table 90. Torpedo Maquinaria Hopper Seed Drill Sales (K Units), Revenue (\$ Million),

Price (US\$/Unit) and Gross Margin (2018-2023)

Table 91. Torpedo Maquinaria Main Business

Table 92. Torpedo Maquinaria Latest Developments

Table 93. Simtech Aitchison Basic Information, Hopper Seed Drill Manufacturing Base,

Sales Area and Its Competitors

Table 94. Simtech Aitchison Hopper Seed Drill Product Portfolios and Specifications

Table 95. Simtech Aitchison Hopper Seed Drill Sales (K Units), Revenue (\$ Million),

Price (US\$/Unit) and Gross Margin (2018-2023)

Table 96. Simtech Aitchison Main Business

Table 97. Simtech Aitchison Latest Developments

Table 98. Naras Makina Basic Information, Hopper Seed Drill Manufacturing Base,

Sales Area and Its Competitors

Table 99. Naras Makina Hopper Seed Drill Product Portfolios and Specifications

Table 100. Naras Makina Hopper Seed Drill Sales (K Units), Revenue (\$ Million), Price

(US\$/Unit) and Gross Margin (2018-2023)

Table 101. Naras Makina Main Business

Table 102. Naras Makina Latest Developments

Table 103. Knapik Basic Information, Hopper Seed Drill Manufacturing Base, Sales

Area and Its Competitors

Table 104. Knapik Hopper Seed Drill Product Portfolios and Specifications

Table 105. Knapik Hopper Seed Drill Sales (K Units), Revenue (\$ Million), Price

(US\$/Unit) and Gross Margin (2018-2023)

Table 106. Knapik Main Business

Table 107. Knapik Latest Developments

Table 108. Amazonen-Werke Basic Information, Hopper Seed Drill Manufacturing Base,

Sales Area and Its Competitors

Table 109. Amazonen-Werke Hopper Seed Drill Product Portfolios and Specifications

Table 110. Amazonen-Werke Hopper Seed Drill Sales (K Units), Revenue (\$ Million),

Price (US\$/Unit) and Gross Margin (2018-2023)

Table 111. Amazonen-Werke Main Business

Table 112. Amazonen-Werke Latest Developments

Table 113. Horsch Maschinen Basic Information, Hopper Seed Drill Manufacturing



Base, Sales Area and Its Competitors

Table 114. Horsch Maschinen Hopper Seed Drill Product Portfolios and Specifications

Table 115. Horsch Maschinen Hopper Seed Drill Sales (K Units), Revenue (\$ Million),

Price (US\$/Unit) and Gross Margin (2018-2023)

Table 116. Horsch Maschinen Main Business

Table 117. Horsch Maschinen Latest Developments

Table 118. Haybuster Agricultural Basic Information, Hopper Seed Drill Manufacturing

Base, Sales Area and Its Competitors

Table 119. Haybuster Agricultural Hopper Seed Drill Product Portfolios and Specifications

Table 120. Haybuster Agricultural Hopper Seed Drill Sales (K Units), Revenue (\$

Million), Price (US\$/Unit) and Gross Margin (2018-2023)

Table 121. Haybuster Agricultural Main Business

Table 122. Haybuster Agricultural Latest Developments

Table 123. Great Plains Manufacturing Basic Information, Hopper Seed Drill

Manufacturing Base, Sales Area and Its Competitors

Table 124. Great Plains Manufacturing Hopper Seed Drill Product Portfolios and Specifications

Table 125. Great Plains Manufacturing Hopper Seed Drill Sales (K Units), Revenue (\$

Million), Price (US\$/Unit) and Gross Margin (2018-2023)

Table 126. Great Plains Manufacturing Main Business

Table 127. Great Plains Manufacturing Latest Developments

Table 128. Serafin Machinery Basic Information, Hopper Seed Drill Manufacturing Base,

Sales Area and Its Competitors

Table 129. Serafin Machinery Hopper Seed Drill Product Portfolios and Specifications

Table 130. Serafin Machinery Hopper Seed Drill Sales (K Units), Revenue (\$ Million),

Price (US\$/Unit) and Gross Margin (2018-2023)

Table 131. Serafin Machinery Main Business

Table 132. Serafin Machinery Latest Developments

Table 133. Zonderland Constructie Basic Information, Hopper Seed Drill Manufacturing

Base, Sales Area and Its Competitors

Table 134. Zonderland Constructie Hopper Seed Drill Product Portfolios and

Specifications

Table 135. Zonderland Constructie Hopper Seed Drill Sales (K Units), Revenue (\$

Million), Price (US\$/Unit) and Gross Margin (2018-2023)

Table 136. Zonderland Constructie Main Business

Table 137. Zonderland Constructie Latest Developments

Table 138. Delimbe Basic Information, Hopper Seed Drill Manufacturing Base, Sales

Area and Its Competitors



Table 139. Delimbe Hopper Seed Drill Product Portfolios and Specifications

Table 140. Delimbe Hopper Seed Drill Sales (K Units), Revenue (\$ Million), Price

(US\$/Unit) and Gross Margin (2018-2023)

Table 141. Delimbe Main Business

Table 142. Delimbe Latest Developments

Table 143. Bednar Basic Information, Hopper Seed Drill Manufacturing Base, Sales

Area and Its Competitors

Table 144. Bednar Hopper Seed Drill Product Portfolios and Specifications

Table 145. Bednar Hopper Seed Drill Sales (K Units), Revenue (\$ Million), Price

(US\$/Unit) and Gross Margin (2018-2023)

Table 146. Bednar Main Business

Table 147. Bednar Latest Developments

Table 148. John Shearer Basic Information, Hopper Seed Drill Manufacturing Base,

Sales Area and Its Competitors

Table 149. John Shearer Hopper Seed Drill Product Portfolios and Specifications

Table 150. John Shearer Hopper Seed Drill Sales (K Units), Revenue (\$ Million), Price

(US\$/Unit) and Gross Margin (2018-2023)

Table 151. John Shearer Main Business

Table 152. John Shearer Latest Developments

Table 153. Sakalak Basic Information, Hopper Seed Drill Manufacturing Base, Sales

Area and Its Competitors

Table 154. Sakalak Hopper Seed Drill Product Portfolios and Specifications

Table 155. Sakalak Hopper Seed Drill Sales (K Units), Revenue (\$ Million), Price

(US\$/Unit) and Gross Margin (2018-2023)

Table 156. Sakalak Main Business

Table 157. Sakalak Latest Developments

Table 158. Tanzi Basic Information, Hopper Seed Drill Manufacturing Base, Sales Area

and Its Competitors

Table 159. Tanzi Hopper Seed Drill Product Portfolios and Specifications

Table 160. Tanzi Hopper Seed Drill Sales (K Units), Revenue (\$ Million), Price

(US\$/Unit) and Gross Margin (2018-2023)

Table 161. Tanzi Main Business

Table 162. Tanzi Latest Developments

Table 163. Moreni Basic Information, Hopper Seed Drill Manufacturing Base, Sales

Area and Its Competitors

Table 164. Moreni Hopper Seed Drill Product Portfolios and Specifications

Table 165. Moreni Hopper Seed Drill Sales (K Units), Revenue (\$ Million), Price

(US\$/Unit) and Gross Margin (2018-2023)

Table 166. Moreni Main Business



Table 167. Moreni Latest Developments

Table 168. Kurttarim Basic Information, Hopper Seed Drill Manufacturing Base, Sales Area and Its Competitors

Table 169. Kurttarim Hopper Seed Drill Product Portfolios and Specifications

Table 170. Kurttarim Hopper Seed Drill Sales (K Units), Revenue (\$ Million), Price

(US\$/Unit) and Gross Margin (2018-2023)

Table 171. Kurttarim Main Business

Table 172. Kurttarim Latest Developments

Table 173. Amity Technology Basic Information, Hopper Seed Drill Manufacturing Base,

Sales Area and Its Competitors

Table 174. Amity Technology Hopper Seed Drill Product Portfolios and Specifications

Table 175. Amity Technology Hopper Seed Drill Sales (K Units), Revenue (\$ Million),

Price (US\$/Unit) and Gross Margin (2018-2023)

Table 176. Amity Technology Main Business

Table 177. Amity Technology Latest Developments

Table 178. Weaving Machinery Basic Information, Hopper Seed Drill Manufacturing

Base, Sales Area and Its Competitors

Table 179. Weaving Machinery Hopper Seed Drill Product Portfolios and Specifications

Table 180. Weaving Machinery Hopper Seed Drill Sales (K Units), Revenue (\$ Million),

Price (US\$/Unit) and Gross Margin (2018-2023)

Table 181. Weaving Machinery Main Business

Table 182. Weaving Machinery Latest Developments

Table 183. Gherardi Basic Information, Hopper Seed Drill Manufacturing Base, Sales

Area and Its Competitors

Table 184. Gherardi Hopper Seed Drill Product Portfolios and Specifications

Table 185. Gherardi Hopper Seed Drill Sales (K Units), Revenue (\$ Million), Price

(US\$/Unit) and Gross Margin (2018-2023)

Table 186. Gherardi Main Business

Table 187. Gherardi Latest Developments

Table 188. Ozduman Basic Information, Hopper Seed Drill Manufacturing Base, Sales

Area and Its Competitors

Table 189. Ozduman Hopper Seed Drill Product Portfolios and Specifications

Table 190. Ozduman Hopper Seed Drill Sales (K Units), Revenue (\$ Million), Price

(US\$/Unit) and Gross Margin (2018-2023)

Table 191. Ozduman Main Business

Table 192. Ozduman Latest Developments

Table 193. Agromaster Basic Information, Hopper Seed Drill Manufacturing Base, Sales

Area and Its Competitors

Table 194. Agromaster Hopper Seed Drill Product Portfolios and Specifications



Table 195. Agromaster Hopper Seed Drill Sales (K Units), Revenue (\$ Million), Price (US\$/Unit) and Gross Margin (2018-2023)

Table 196. Agromaster Main Business

Table 197. Agromaster Latest Developments

Table 198. Kartar Agro Industries Private Basic Information, Hopper Seed Drill

Manufacturing Base, Sales Area and Its Competitors

Table 199. Kartar Agro Industries Private Hopper Seed Drill Product Portfolios and Specifications

Table 200. Kartar Agro Industries Private Hopper Seed Drill Sales (K Units), Revenue (\$ Million), Price (US\$/Unit) and Gross Margin (2018-2023)

Table 201. Kartar Agro Industries Private Main Business

Table 202. Kartar Agro Industries Private Latest Developments

Table 203. Landforce Basic Information, Hopper Seed Drill Manufacturing Base, Sales Area and Its Competitors

Table 204. Landforce Hopper Seed Drill Product Portfolios and Specifications

Table 205. Landforce Hopper Seed Drill Sales (K Units), Revenue (\$ Million), Price

(US\$/Unit) and Gross Margin (2018-2023)

Table 206. Landforce Main Business

Table 207. Landforce Latest Developments

Table 208. Novag Basic Information, Hopper Seed Drill Manufacturing Base, Sales Area and Its Competitors

Table 209. Novag Hopper Seed Drill Product Portfolios and Specifications

Table 210. Novag Hopper Seed Drill Sales (K Units), Revenue (\$ Million), Price

(US\$/Unit) and Gross Margin (2018-2023)

Table 211. Novag Main Business

Table 212. Novag Latest Developments

Table 213. Solano Horizonte Basic Information, Hopper Seed Drill Manufacturing Base,

Sales Area and Its Competitors

Table 214. Solano Horizonte Hopper Seed Drill Product Portfolios and Specifications

Table 215. Solano Horizonte Hopper Seed Drill Sales (K Units), Revenue (\$ Million),

Price (US\$/Unit) and Gross Margin (2018-2023)

Table 216. Solano Horizonte Main Business

Table 217. Solano Horizonte Latest Developments

Table 218. Indecar Basic Information, Hopper Seed Drill Manufacturing Base, Sales Area and Its Competitors

Table 219. Indecar Hopper Seed Drill Product Portfolios and Specifications

Table 220. Indecar Hopper Seed Drill Sales (K Units), Revenue (\$ Million), Price

(US\$/Unit) and Gross Margin (2018-2023)

Table 221. Indecar Main Business



Table 222. Indecar Latest Developments

Table 223. Fendt (AGCO) Basic Information, Hopper Seed Drill Manufacturing Base,

Sales Area and Its Competitors

Table 224. Fendt (AGCO) Hopper Seed Drill Product Portfolios and Specifications

Table 225. Fendt (AGCO) Hopper Seed Drill Sales (K Units), Revenue (\$ Million), Price

(US\$/Unit) and Gross Margin (2018-2023)

Table 226. Fendt (AGCO) Main Business

Table 227. Fendt (AGCO) Latest Developments

Table 228. P?ttinger Landtechnik Basic Information, Hopper Seed Drill Manufacturing

Base, Sales Area and Its Competitors

Table 229. P?ttinger Landtechnik Hopper Seed Drill Product Portfolios and

Specifications

Table 230. P?ttinger Landtechnik Hopper Seed Drill Sales (K Units), Revenue (\$

Million), Price (US\$/Unit) and Gross Margin (2018-2023)

Table 231. P?ttinger Landtechnik Main Business

Table 232. P?ttinger Landtechnik Latest Developments

Table 233. Land Pride Basic Information, Hopper Seed Drill Manufacturing Base, Sales

Area and Its Competitors

Table 234. Land Pride Hopper Seed Drill Product Portfolios and Specifications

Table 235. Land Pride Hopper Seed Drill Sales (K Units), Revenue (\$ Million), Price

(US\$/Unit) and Gross Margin (2018-2023)

Table 236. Land Pride Main Business

Table 237. Land Pride Latest Developments

Table 238. Zoomlion Heavy Machinery Basic Information, Hopper Seed Drill

Manufacturing Base, Sales Area and Its Competitors

Table 239. Zoomlion Heavy Machinery Hopper Seed Drill Product Portfolios and

Specifications

Table 240. Zoomlion Heavy Machinery Hopper Seed Drill Sales (K Units), Revenue (\$

Million), Price (US\$/Unit) and Gross Margin (2018-2023)

Table 241. Zoomlion Heavy Machinery Main Business

Table 242. Zoomlion Heavy Machinery Latest Developments

Table 243. Blount International Basic Information, Hopper Seed Drill Manufacturing

Base, Sales Area and Its Competitors

Table 244. Blount International Hopper Seed Drill Product Portfolios and Specifications

Table 245. Blount International Hopper Seed Drill Sales (K Units), Revenue (\$ Million),

Price (US\$/Unit) and Gross Margin (2018-2023)

Table 246. Blount International Main Business

Table 247. Blount International Latest Developments

Table 248. Akpil Basic Information, Hopper Seed Drill Manufacturing Base, Sales Area



and Its Competitors

Table 249. Akpil Hopper Seed Drill Product Portfolios and Specifications

Table 250. Akpil Hopper Seed Drill Sales (K Units), Revenue (\$ Million), Price

(US\$/Unit) and Gross Margin (2018-2023)

Table 251. Akpil Main Business

Table 252. Akpil Latest Developments

Table 253. Clemens Basic Information, Hopper Seed Drill Manufacturing Base, Sales Area and Its Competitors

Table 254. Quick Attach Basic Information, Hopper Seed Drill Manufacturing Base, Sales Area and Its Competitors

Table 255. Niubo Maquinaria Agricola Basic Information, Hopper Seed Drill Manufacturing Base, Sales Area and Its Competitors



List Of Figures

LIST OF FIGURES

- Figure 1. Picture of Hopper Seed Drill
- Figure 2. Hopper Seed Drill Report Years Considered
- Figure 3. Research Objectives
- Figure 4. Research Methodology
- Figure 5. Research Process and Data Source
- Figure 6. Global Hopper Seed Drill Sales Growth Rate 2018-2029 (K Units)
- Figure 7. Global Hopper Seed Drill Revenue Growth Rate 2018-2029 (\$ Millions)
- Figure 8. Hopper Seed Drill Sales by Region (2018, 2022 & 2029) & (\$ Millions)
- Figure 9. Product Picture of Electric Hopper Seed Drill
- Figure 10. Product Picture of Diesel Hopper Seed Drill
- Figure 11. Global Hopper Seed Drill Sales Market Share by Type in 2022
- Figure 12. Global Hopper Seed Drill Revenue Market Share by Type (2018-2023)
- Figure 13. Hopper Seed Drill Consumed in Agriculture
- Figure 14. Global Hopper Seed Drill Market: Agriculture (2018-2023) & (K Units)
- Figure 15. Hopper Seed Drill Consumed in Forestry Industrial
- Figure 16. Global Hopper Seed Drill Market: Forestry Industrial (2018-2023) & (K Units)
- Figure 17. Hopper Seed Drill Consumed in Others
- Figure 18. Global Hopper Seed Drill Market: Others (2018-2023) & (K Units)
- Figure 19. Global Hopper Seed Drill Sales Market Share by Application (2022)
- Figure 20. Global Hopper Seed Drill Revenue Market Share by Application in 2022
- Figure 21. Hopper Seed Drill Sales Market by Company in 2022 (K Units)
- Figure 22. Global Hopper Seed Drill Sales Market Share by Company in 2022
- Figure 23. Hopper Seed Drill Revenue Market by Company in 2022 (\$ Million)
- Figure 24. Global Hopper Seed Drill Revenue Market Share by Company in 2022
- Figure 25. Global Hopper Seed Drill Sales Market Share by Geographic Region (2018-2023)
- Figure 26. Global Hopper Seed Drill Revenue Market Share by Geographic Region in 2022
- Figure 27. Americas Hopper Seed Drill Sales 2018-2023 (K Units)
- Figure 28. Americas Hopper Seed Drill Revenue 2018-2023 (\$ Millions)
- Figure 29. APAC Hopper Seed Drill Sales 2018-2023 (K Units)
- Figure 30. APAC Hopper Seed Drill Revenue 2018-2023 (\$ Millions)
- Figure 31. Europe Hopper Seed Drill Sales 2018-2023 (K Units)
- Figure 32. Europe Hopper Seed Drill Revenue 2018-2023 (\$ Millions)
- Figure 33. Middle East & Africa Hopper Seed Drill Sales 2018-2023 (K Units)



- Figure 34. Middle East & Africa Hopper Seed Drill Revenue 2018-2023 (\$ Millions)
- Figure 35. Americas Hopper Seed Drill Sales Market Share by Country in 2022
- Figure 36. Americas Hopper Seed Drill Revenue Market Share by Country in 2022
- Figure 37. Americas Hopper Seed Drill Sales Market Share by Type (2018-2023)
- Figure 38. Americas Hopper Seed Drill Sales Market Share by Application (2018-2023)
- Figure 39. United States Hopper Seed Drill Revenue Growth 2018-2023 (\$ Millions)
- Figure 40. Canada Hopper Seed Drill Revenue Growth 2018-2023 (\$ Millions)
- Figure 41. Mexico Hopper Seed Drill Revenue Growth 2018-2023 (\$ Millions)
- Figure 42. Brazil Hopper Seed Drill Revenue Growth 2018-2023 (\$ Millions)
- Figure 43. APAC Hopper Seed Drill Sales Market Share by Region in 2022
- Figure 44. APAC Hopper Seed Drill Revenue Market Share by Regions in 2022
- Figure 45. APAC Hopper Seed Drill Sales Market Share by Type (2018-2023)
- Figure 46. APAC Hopper Seed Drill Sales Market Share by Application (2018-2023)
- Figure 47. China Hopper Seed Drill Revenue Growth 2018-2023 (\$ Millions)
- Figure 48. Japan Hopper Seed Drill Revenue Growth 2018-2023 (\$ Millions)
- Figure 49. South Korea Hopper Seed Drill Revenue Growth 2018-2023 (\$ Millions)
- Figure 50. Southeast Asia Hopper Seed Drill Revenue Growth 2018-2023 (\$ Millions)
- Figure 51. India Hopper Seed Drill Revenue Growth 2018-2023 (\$ Millions)
- Figure 52. Australia Hopper Seed Drill Revenue Growth 2018-2023 (\$ Millions)
- Figure 53. China Taiwan Hopper Seed Drill Revenue Growth 2018-2023 (\$ Millions)
- Figure 54. Europe Hopper Seed Drill Sales Market Share by Country in 2022
- Figure 55. Europe Hopper Seed Drill Revenue Market Share by Country in 2022
- Figure 56. Europe Hopper Seed Drill Sales Market Share by Type (2018-2023)
- Figure 57. Europe Hopper Seed Drill Sales Market Share by Application (2018-2023)
- Figure 58. Germany Hopper Seed Drill Revenue Growth 2018-2023 (\$ Millions)
- Figure 59. France Hopper Seed Drill Revenue Growth 2018-2023 (\$ Millions)
- Figure 60. UK Hopper Seed Drill Revenue Growth 2018-2023 (\$ Millions)
- Figure 61. Italy Hopper Seed Drill Revenue Growth 2018-2023 (\$ Millions)
- Figure 62. Russia Hopper Seed Drill Revenue Growth 2018-2023 (\$ Millions)
- Figure 63. Middle East & Africa Hopper Seed Drill Sales Market Share by Country in 2022
- Figure 64. Middle East & Africa Hopper Seed Drill Revenue Market Share by Country in 2022
- Figure 65. Middle East & Africa Hopper Seed Drill Sales Market Share by Type (2018-2023)
- Figure 66. Middle East & Africa Hopper Seed Drill Sales Market Share by Application (2018-2023)
- Figure 67. Egypt Hopper Seed Drill Revenue Growth 2018-2023 (\$ Millions)
- Figure 68. South Africa Hopper Seed Drill Revenue Growth 2018-2023 (\$ Millions)



- Figure 69. Israel Hopper Seed Drill Revenue Growth 2018-2023 (\$ Millions)
- Figure 70. Turkey Hopper Seed Drill Revenue Growth 2018-2023 (\$ Millions)
- Figure 71. GCC Country Hopper Seed Drill Revenue Growth 2018-2023 (\$ Millions)
- Figure 72. Manufacturing Cost Structure Analysis of Hopper Seed Drill in 2022
- Figure 73. Manufacturing Process Analysis of Hopper Seed Drill
- Figure 74. Industry Chain Structure of Hopper Seed Drill
- Figure 75. Channels of Distribution
- Figure 76. Global Hopper Seed Drill Sales Market Forecast by Region (2024-2029)
- Figure 77. Global Hopper Seed Drill Revenue Market Share Forecast by Region (2024-2029)
- Figure 78. Global Hopper Seed Drill Sales Market Share Forecast by Type (2024-2029)
- Figure 79. Global Hopper Seed Drill Revenue Market Share Forecast by Type (2024-2029)
- Figure 80. Global Hopper Seed Drill Sales Market Share Forecast by Application (2024-2029)
- Figure 81. Global Hopper Seed Drill Revenue Market Share Forecast by Application (2024-2029)



I would like to order

Product name: Global Hopper Seed Drill Market Growth 2023-2029

Product link: https://marketpublishers.com/r/GC82DDF1D55AEN.html

Price: US\$ 3,660.00 (Single User License / Electronic Delivery)

If you want to order Corporate License or Hard Copy, please, contact our Customer

Service:

info@marketpublishers.com

Payment

To pay by Credit Card (Visa, MasterCard, American Express, PayPal), please, click button on product page https://marketpublishers.com/r/GC82DDF1D55AEN.html

To pay by Wire Transfer, please, fill in your contact details in the form below:

First name:	
Last name:	
Email:	
Company:	
Address:	
City:	
Zip code:	
Country:	
Tel:	
Fax:	
Your message:	
	**All fields are required
	Custumer signature

Please, note that by ordering from marketpublishers.com you are agreeing to our Terms & Conditions at https://marketpublishers.com/docs/terms.html

To place an order via fax simply print this form, fill in the information below and fax the completed form to +44 20 7900 3970