

# Global Home LED Strip Market Growth 2024-2030

https://marketpublishers.com/r/G00EF9DCA75DEN.html

Date: February 2024

Pages: 110

Price: US\$ 3,660.00 (Single User License)

ID: G00EF9DCA75DEN

# **Abstracts**

The report requires updating with new data and is sent in 48 hours after order is placed.

According to our LPI (LP Information) latest study, the global Home LED Strip market size was valued at US\$ 153.4 million in 2023. With growing demand in downstream market, the Home LED Strip is forecast to a readjusted size of US\$ 192.9 million by 2030 with a CAGR of 3.3% during review period.

The research report highlights the growth potential of the global Home LED Strip market. Home LED Strip are expected to show stable growth in the future market. However, product differentiation, reducing costs, and supply chain optimization remain crucial for the widespread adoption of Home LED Strip. Market players need to invest in research and development, forge strategic partnerships, and align their offerings with evolving consumer preferences to capitalize on the immense opportunities presented by the Home LED Strip market.

The Home LED Strip market, which involves the production and sale of LED strip lights designed for residential use, is influenced by various drivers and restrictions. Here are some key factors that drive and limit the Home LED Strip market:

#### Market Drivers:

Energy Efficiency: LED strip lights are energy-efficient, consuming less electricity than traditional incandescent or fluorescent lighting, making them attractive to environmentally conscious consumers.

Customization: LED strips come in various colors, brightness levels, and color-changing options, allowing homeowners to customize their lighting to suit different moods and occasions.



Ease of Installation: LED strips are relatively easy to install and can be placed in a variety of locations, including under cabinets, along walls, and in architectural features, making them a popular choice for DIY enthusiasts.

Longevity: LED strip lights have a longer lifespan compared to traditional lighting, reducing the frequency of replacements and maintenance.

Smart Home Integration: Many LED strips are compatible with smart home systems, enabling remote control and automation through smartphones and voice assistants, enhancing convenience.

Ambiance and Aesthetics: LED strips can create ambient lighting and enhance the aesthetics of living spaces, contributing to a cozy and modern atmosphere.

Cost Savings: Over time, the energy savings and reduced maintenance costs associated with LED strip lights can result in cost savings for homeowners.

Home Decor Trends: LED strips align with contemporary home decor trends, such as minimalism and modern design, increasing their popularity.

# Market Restrictions:

Upfront Cost: While LED strip lights offer long-term cost savings, their initial purchase price can be higher than traditional lighting options, which may deter budget-conscious consumers.

Quality Variability: The quality of LED strips can vary widely among manufacturers and brands, leading to differences in performance, color consistency, and longevity.

Complexity: Some LED strip installations may require additional accessories, such as controllers, power supplies, and connectors, which can add complexity to the setup.

Installation Challenges: Depending on the installation location and complexity, DIY installation of LED strips may pose challenges, especially for those with limited electrical or technical skills.

Compatibility Issues: Integrating LED strips with existing home automation systems and other smart devices may require careful consideration of compatibility and setup.



Color Accuracy: Achieving precise color accuracy and consistency with LED strip lights may be challenging, particularly in lower-cost products.

Environmental Concerns: Disposal of LED strip lights may pose environmental challenges due to the presence of electronic components and materials like PCBs.

Regulatory Compliance: LED strip lights must comply with safety and electrical standards, and non-compliance can result in restrictions or recalls.

Competing Lighting Technologies: Traditional lighting technologies, such as incandescent and fluorescent lighting, may still be preferred in some situations, limiting the adoption of LED strips.

In summary, the Home LED Strip market benefits from energy efficiency, customization options, ease of installation, longevity, smart home integration, ambiance, cost savings, and home decor trends. However, it faces restrictions related to upfront cost, quality variability, complexity, installation challenges, compatibility issues, color accuracy, environmental concerns, regulatory compliance, and competition from traditional lighting technologies. Manufacturers and suppliers in this market must address these challenges while offering high-quality and innovative LED strip solutions to cater to the diverse needs of homeowners.

# Key Features:

The report on Home LED Strip market reflects various aspects and provide valuable insights into the industry.

Market Size and Growth: The research report provide an overview of the current size and growth of the Home LED Strip market. It may include historical data, market segmentation by Type (e.g., 5050, 3528), and regional breakdowns.

Market Drivers and Challenges: The report can identify and analyse the factors driving the growth of the Home LED Strip market, such as government regulations, environmental concerns, technological advancements, and changing consumer preferences. It can also highlight the challenges faced by the industry, including infrastructure limitations, range anxiety, and high upfront costs.

Competitive Landscape: The research report provides analysis of the competitive



landscape within the Home LED Strip market. It includes profiles of key players, their market share, strategies, and product offerings. The report can also highlight emerging players and their potential impact on the market.

Technological Developments: The research report can delve into the latest technological developments in the Home LED Strip industry. This include advancements in Home LED Strip technology, Home LED Strip new entrants, Home LED Strip new investment, and other innovations that are shaping the future of Home LED Strip.

Downstream Procumbent Preference: The report can shed light on customer procumbent behaviour and adoption trends in the Home LED Strip market. It includes factors influencing customer 'purchasing decisions, preferences for Home LED Strip product.

Government Policies and Incentives: The research report analyse the impact of government policies and incentives on the Home LED Strip market. This may include an assessment of regulatory frameworks, subsidies, tax incentives, and other measures aimed at promoting Home LED Strip market. The report also evaluates the effectiveness of these policies in driving market growth.

Environmental Impact and Sustainability: The research report assess the environmental impact and sustainability aspects of the Home LED Strip market.

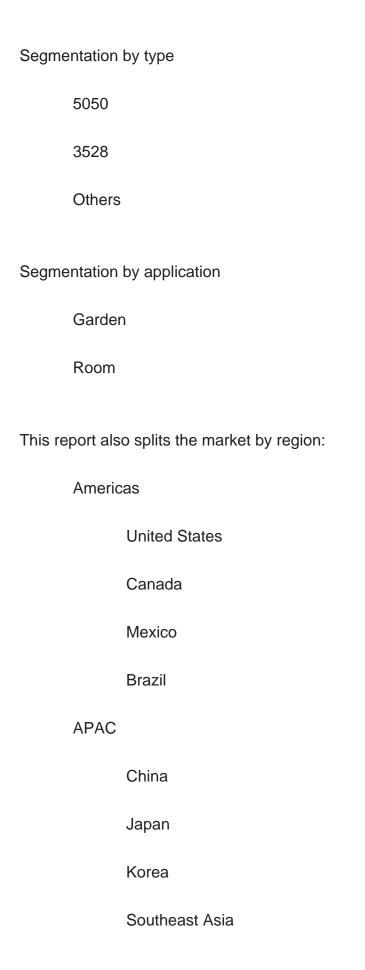
Market Forecasts and Future Outlook: Based on the analysis conducted, the research report provide market forecasts and outlook for the Home LED Strip industry. This includes projections of market size, growth rates, regional trends, and predictions on technological advancements and policy developments.

Recommendations and Opportunities: The report conclude with recommendations for industry stakeholders, policymakers, and investors. It highlights potential opportunities for market players to capitalize on emerging trends, overcome challenges, and contribute to the growth and development of the Home LED Strip market.

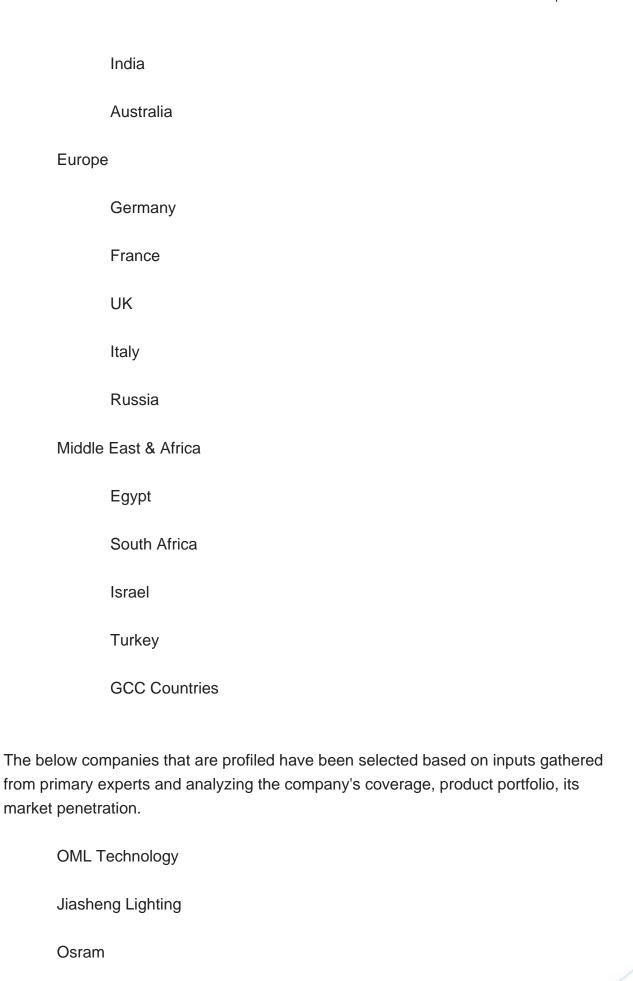
#### Market Segmentation:

Home LED Strip market is split by Type and by Application. For the period 2019-2030, the growth among segments provides accurate calculations and forecasts for consumption value by Type, and by Application in terms of volume and value.

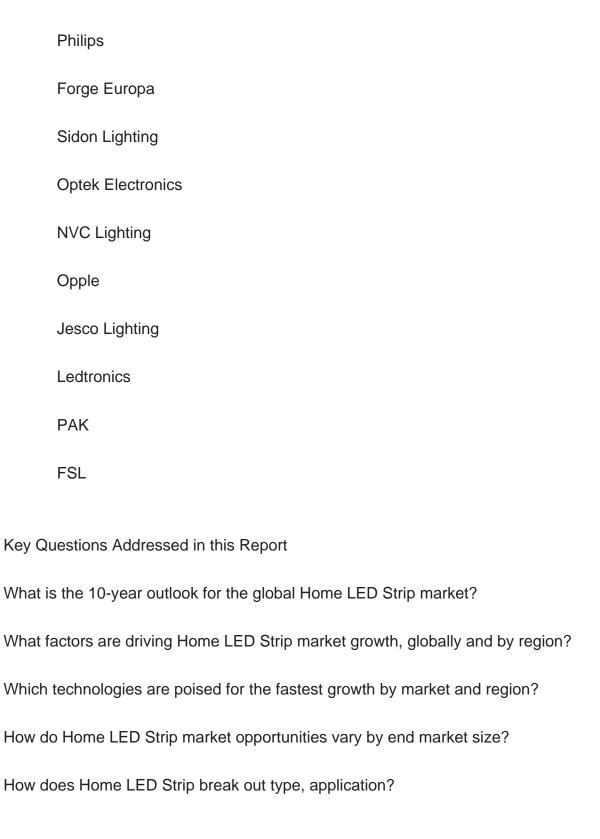














# **Contents**

# 1 SCOPE OF THE REPORT

- 1.1 Market Introduction
- 1.2 Years Considered
- 1.3 Research Objectives
- 1.4 Market Research Methodology
- 1.5 Research Process and Data Source
- 1.6 Economic Indicators
- 1.7 Currency Considered
- 1.8 Market Estimation Caveats

#### 2 EXECUTIVE SUMMARY

- 2.1 World Market Overview
  - 2.1.1 Global Home LED Strip Annual Sales 2019-2030
- 2.1.2 World Current & Future Analysis for Home LED Strip by Geographic Region, 2019, 2023 & 2030
- 2.1.3 World Current & Future Analysis for Home LED Strip by Country/Region, 2019, 2023 & 2030
- 2.2 Home LED Strip Segment by Type
  - 2.2.1 5050
  - 2.2.2 3528
  - 2.2.3 Others
- 2.3 Home LED Strip Sales by Type
- 2.3.1 Global Home LED Strip Sales Market Share by Type (2019-2024)
- 2.3.2 Global Home LED Strip Revenue and Market Share by Type (2019-2024)
- 2.3.3 Global Home LED Strip Sale Price by Type (2019-2024)
- 2.4 Home LED Strip Segment by Application
  - 2.4.1 Garden
  - 2.4.2 Room
- 2.5 Home LED Strip Sales by Application
  - 2.5.1 Global Home LED Strip Sale Market Share by Application (2019-2024)
  - 2.5.2 Global Home LED Strip Revenue and Market Share by Application (2019-2024)
  - 2.5.3 Global Home LED Strip Sale Price by Application (2019-2024)

#### 3 GLOBAL HOME LED STRIP BY COMPANY



- 3.1 Global Home LED Strip Breakdown Data by Company
  - 3.1.1 Global Home LED Strip Annual Sales by Company (2019-2024)
  - 3.1.2 Global Home LED Strip Sales Market Share by Company (2019-2024)
- 3.2 Global Home LED Strip Annual Revenue by Company (2019-2024)
  - 3.2.1 Global Home LED Strip Revenue by Company (2019-2024)
  - 3.2.2 Global Home LED Strip Revenue Market Share by Company (2019-2024)
- 3.3 Global Home LED Strip Sale Price by Company
- 3.4 Key Manufacturers Home LED Strip Producing Area Distribution, Sales Area, Product Type
- 3.4.1 Key Manufacturers Home LED Strip Product Location Distribution
- 3.4.2 Players Home LED Strip Products Offered
- 3.5 Market Concentration Rate Analysis
  - 3.5.1 Competition Landscape Analysis
  - 3.5.2 Concentration Ratio (CR3, CR5 and CR10) & (2019-2024)
- 3.6 New Products and Potential Entrants
- 3.7 Mergers & Acquisitions, Expansion

#### 4 WORLD HISTORIC REVIEW FOR HOME LED STRIP BY GEOGRAPHIC REGION

- 4.1 World Historic Home LED Strip Market Size by Geographic Region (2019-2024)
- 4.1.1 Global Home LED Strip Annual Sales by Geographic Region (2019-2024)
- 4.1.2 Global Home LED Strip Annual Revenue by Geographic Region (2019-2024)
- 4.2 World Historic Home LED Strip Market Size by Country/Region (2019-2024)
  - 4.2.1 Global Home LED Strip Annual Sales by Country/Region (2019-2024)
  - 4.2.2 Global Home LED Strip Annual Revenue by Country/Region (2019-2024)
- 4.3 Americas Home LED Strip Sales Growth
- 4.4 APAC Home LED Strip Sales Growth
- 4.5 Europe Home LED Strip Sales Growth
- 4.6 Middle East & Africa Home LED Strip Sales Growth

#### **5 AMERICAS**

- 5.1 Americas Home LED Strip Sales by Country
  - 5.1.1 Americas Home LED Strip Sales by Country (2019-2024)
  - 5.1.2 Americas Home LED Strip Revenue by Country (2019-2024)
- 5.2 Americas Home LED Strip Sales by Type
- 5.3 Americas Home LED Strip Sales by Application
- 5.4 United States
- 5.5 Canada



- 5.6 Mexico
- 5.7 Brazil

#### 6 APAC

- 6.1 APAC Home LED Strip Sales by Region
  - 6.1.1 APAC Home LED Strip Sales by Region (2019-2024)
- 6.1.2 APAC Home LED Strip Revenue by Region (2019-2024)
- 6.2 APAC Home LED Strip Sales by Type
- 6.3 APAC Home LED Strip Sales by Application
- 6.4 China
- 6.5 Japan
- 6.6 South Korea
- 6.7 Southeast Asia
- 6.8 India
- 6.9 Australia
- 6.10 China Taiwan

#### **7 EUROPE**

- 7.1 Europe Home LED Strip by Country
  - 7.1.1 Europe Home LED Strip Sales by Country (2019-2024)
- 7.1.2 Europe Home LED Strip Revenue by Country (2019-2024)
- 7.2 Europe Home LED Strip Sales by Type
- 7.3 Europe Home LED Strip Sales by Application
- 7.4 Germany
- 7.5 France
- 7.6 UK
- 7.7 Italy
- 7.8 Russia

#### **8 MIDDLE EAST & AFRICA**

- 8.1 Middle East & Africa Home LED Strip by Country
  - 8.1.1 Middle East & Africa Home LED Strip Sales by Country (2019-2024)
  - 8.1.2 Middle East & Africa Home LED Strip Revenue by Country (2019-2024)
- 8.2 Middle East & Africa Home LED Strip Sales by Type
- 8.3 Middle East & Africa Home LED Strip Sales by Application
- 8.4 Egypt



- 8.5 South Africa
- 8.6 Israel
- 8.7 Turkey
- 8.8 GCC Countries

# 9 MARKET DRIVERS, CHALLENGES AND TRENDS

- 9.1 Market Drivers & Growth Opportunities
- 9.2 Market Challenges & Risks
- 9.3 Industry Trends

## 10 MANUFACTURING COST STRUCTURE ANALYSIS

- 10.1 Raw Material and Suppliers
- 10.2 Manufacturing Cost Structure Analysis of Home LED Strip
- 10.3 Manufacturing Process Analysis of Home LED Strip
- 10.4 Industry Chain Structure of Home LED Strip

## 11 MARKETING, DISTRIBUTORS AND CUSTOMER

- 11.1 Sales Channel
  - 11.1.1 Direct Channels
  - 11.1.2 Indirect Channels
- 11.2 Home LED Strip Distributors
- 11.3 Home LED Strip Customer

# 12 WORLD FORECAST REVIEW FOR HOME LED STRIP BY GEOGRAPHIC REGION

- 12.1 Global Home LED Strip Market Size Forecast by Region
  - 12.1.1 Global Home LED Strip Forecast by Region (2025-2030)
- 12.1.2 Global Home LED Strip Annual Revenue Forecast by Region (2025-2030)
- 12.2 Americas Forecast by Country
- 12.3 APAC Forecast by Region
- 12.4 Europe Forecast by Country
- 12.5 Middle East & Africa Forecast by Country
- 12.6 Global Home LED Strip Forecast by Type
- 12.7 Global Home LED Strip Forecast by Application



#### 13 KEY PLAYERS ANALYSIS

- 13.1 OML Technology
- 13.1.1 OML Technology Company Information
- 13.1.2 OML Technology Home LED Strip Product Portfolios and Specifications
- 13.1.3 OML Technology Home LED Strip Sales, Revenue, Price and Gross Margin (2019-2024)
  - 13.1.4 OML Technology Main Business Overview
  - 13.1.5 OML Technology Latest Developments
- 13.2 Jiasheng Lighting
  - 13.2.1 Jiasheng Lighting Company Information
  - 13.2.2 Jiasheng Lighting Home LED Strip Product Portfolios and Specifications
- 13.2.3 Jiasheng Lighting Home LED Strip Sales, Revenue, Price and Gross Margin (2019-2024)
  - 13.2.4 Jiasheng Lighting Main Business Overview
  - 13.2.5 Jiasheng Lighting Latest Developments
- 13.3 Osram
  - 13.3.1 Osram Company Information
  - 13.3.2 Osram Home LED Strip Product Portfolios and Specifications
  - 13.3.3 Osram Home LED Strip Sales, Revenue, Price and Gross Margin (2019-2024)
  - 13.3.4 Osram Main Business Overview
  - 13.3.5 Osram Latest Developments
- 13.4 Philips
  - 13.4.1 Philips Company Information
  - 13.4.2 Philips Home LED Strip Product Portfolios and Specifications
  - 13.4.3 Philips Home LED Strip Sales, Revenue, Price and Gross Margin (2019-2024)
  - 13.4.4 Philips Main Business Overview
  - 13.4.5 Philips Latest Developments
- 13.5 Forge Europa
  - 13.5.1 Forge Europa Company Information
  - 13.5.2 Forge Europa Home LED Strip Product Portfolios and Specifications
- 13.5.3 Forge Europa Home LED Strip Sales, Revenue, Price and Gross Margin (2019-2024)
  - 13.5.4 Forge Europa Main Business Overview
  - 13.5.5 Forge Europa Latest Developments
- 13.6 Sidon Lighting
  - 13.6.1 Sidon Lighting Company Information
  - 13.6.2 Sidon Lighting Home LED Strip Product Portfolios and Specifications
  - 13.6.3 Sidon Lighting Home LED Strip Sales, Revenue, Price and Gross Margin



# (2019-2024)

- 13.6.4 Sidon Lighting Main Business Overview
- 13.6.5 Sidon Lighting Latest Developments
- 13.7 Optek Electronics
- 13.7.1 Optek Electronics Company Information
- 13.7.2 Optek Electronics Home LED Strip Product Portfolios and Specifications
- 13.7.3 Optek Electronics Home LED Strip Sales, Revenue, Price and Gross Margin (2019-2024)
  - 13.7.4 Optek Electronics Main Business Overview
  - 13.7.5 Optek Electronics Latest Developments
- 13.8 NVC Lighting
  - 13.8.1 NVC Lighting Company Information
  - 13.8.2 NVC Lighting Home LED Strip Product Portfolios and Specifications
- 13.8.3 NVC Lighting Home LED Strip Sales, Revenue, Price and Gross Margin (2019-2024)
  - 13.8.4 NVC Lighting Main Business Overview
  - 13.8.5 NVC Lighting Latest Developments
- 13.9 Opple
  - 13.9.1 Opple Company Information
  - 13.9.2 Opple Home LED Strip Product Portfolios and Specifications
  - 13.9.3 Opple Home LED Strip Sales, Revenue, Price and Gross Margin (2019-2024)
  - 13.9.4 Opple Main Business Overview
  - 13.9.5 Opple Latest Developments
- 13.10 Jesco Lighting
  - 13.10.1 Jesco Lighting Company Information
  - 13.10.2 Jesco Lighting Home LED Strip Product Portfolios and Specifications
- 13.10.3 Jesco Lighting Home LED Strip Sales, Revenue, Price and Gross Margin (2019-2024)
  - 13.10.4 Jesco Lighting Main Business Overview
  - 13.10.5 Jesco Lighting Latest Developments
- 13.11 Ledtronics
- 13.11.1 Ledtronics Company Information
- 13.11.2 Ledtronics Home LED Strip Product Portfolios and Specifications
- 13.11.3 Ledtronics Home LED Strip Sales, Revenue, Price and Gross Margin (2019-2024)
  - 13.11.4 Ledtronics Main Business Overview
  - 13.11.5 Ledtronics Latest Developments
- 13.12 PAK
  - 13.12.1 PAK Company Information



- 13.12.2 PAK Home LED Strip Product Portfolios and Specifications
- 13.12.3 PAK Home LED Strip Sales, Revenue, Price and Gross Margin (2019-2024)
- 13.12.4 PAK Main Business Overview
- 13.12.5 PAK Latest Developments
- 13.13 FSL
  - 13.13.1 FSL Company Information
  - 13.13.2 FSL Home LED Strip Product Portfolios and Specifications
  - 13.13.3 FSL Home LED Strip Sales, Revenue, Price and Gross Margin (2019-2024)
  - 13.13.4 FSL Main Business Overview
  - 13.13.5 FSL Latest Developments

## 14 RESEARCH FINDINGS AND CONCLUSION



# **List Of Tables**

#### LIST OF TABLES

- Table 1. Home LED Strip Annual Sales CAGR by Geographic Region (2019, 2023 &
- 2030) & (\$ millions)
- Table 2. Home LED Strip Annual Sales CAGR by Country/Region (2019, 2023 & 2030)
- & (\$ millions)
- Table 3. Major Players of 5050
- Table 4. Major Players of 3528
- Table 5. Major Players of Others
- Table 6. Global Home LED Strip Sales by Type (2019-2024) & (K Meters)
- Table 7. Global Home LED Strip Sales Market Share by Type (2019-2024)
- Table 8. Global Home LED Strip Revenue by Type (2019-2024) & (\$ million)
- Table 9. Global Home LED Strip Revenue Market Share by Type (2019-2024)
- Table 10. Global Home LED Strip Sale Price by Type (2019-2024) & (USD/Meter)
- Table 11. Global Home LED Strip Sales by Application (2019-2024) & (K Meters)
- Table 12. Global Home LED Strip Sales Market Share by Application (2019-2024)
- Table 13. Global Home LED Strip Revenue by Application (2019-2024)
- Table 14. Global Home LED Strip Revenue Market Share by Application (2019-2024)
- Table 15. Global Home LED Strip Sale Price by Application (2019-2024) & (USD/Meter)
- Table 16. Global Home LED Strip Sales by Company (2019-2024) & (K Meters)
- Table 17. Global Home LED Strip Sales Market Share by Company (2019-2024)
- Table 18. Global Home LED Strip Revenue by Company (2019-2024) (\$ Millions)
- Table 19. Global Home LED Strip Revenue Market Share by Company (2019-2024)
- Table 20. Global Home LED Strip Sale Price by Company (2019-2024) & (USD/Meter)
- Table 21. Key Manufacturers Home LED Strip Producing Area Distribution and Sales Area
- Table 22. Players Home LED Strip Products Offered
- Table 23. Home LED Strip Concentration Ratio (CR3, CR5 and CR10) & (2019-2024)
- Table 24. New Products and Potential Entrants
- Table 25. Mergers & Acquisitions, Expansion
- Table 26. Global Home LED Strip Sales by Geographic Region (2019-2024) & (K Meters)
- Table 27. Global Home LED Strip Sales Market Share Geographic Region (2019-2024)
- Table 28. Global Home LED Strip Revenue by Geographic Region (2019-2024) & (\$ millions)
- Table 29. Global Home LED Strip Revenue Market Share by Geographic Region (2019-2024)



- Table 30. Global Home LED Strip Sales by Country/Region (2019-2024) & (K Meters)
- Table 31. Global Home LED Strip Sales Market Share by Country/Region (2019-2024)
- Table 32. Global Home LED Strip Revenue by Country/Region (2019-2024) & (\$ millions)
- Table 33. Global Home LED Strip Revenue Market Share by Country/Region (2019-2024)
- Table 34. Americas Home LED Strip Sales by Country (2019-2024) & (K Meters)
- Table 35. Americas Home LED Strip Sales Market Share by Country (2019-2024)
- Table 36. Americas Home LED Strip Revenue by Country (2019-2024) & (\$ Millions)
- Table 37. Americas Home LED Strip Revenue Market Share by Country (2019-2024)
- Table 38. Americas Home LED Strip Sales by Type (2019-2024) & (K Meters)
- Table 39. Americas Home LED Strip Sales by Application (2019-2024) & (K Meters)
- Table 40. APAC Home LED Strip Sales by Region (2019-2024) & (K Meters)
- Table 41. APAC Home LED Strip Sales Market Share by Region (2019-2024)
- Table 42. APAC Home LED Strip Revenue by Region (2019-2024) & (\$ Millions)
- Table 43. APAC Home LED Strip Revenue Market Share by Region (2019-2024)
- Table 44. APAC Home LED Strip Sales by Type (2019-2024) & (K Meters)
- Table 45. APAC Home LED Strip Sales by Application (2019-2024) & (K Meters)
- Table 46. Europe Home LED Strip Sales by Country (2019-2024) & (K Meters)
- Table 47. Europe Home LED Strip Sales Market Share by Country (2019-2024)
- Table 48. Europe Home LED Strip Revenue by Country (2019-2024) & (\$ Millions)
- Table 49. Europe Home LED Strip Revenue Market Share by Country (2019-2024)
- Table 50. Europe Home LED Strip Sales by Type (2019-2024) & (K Meters)
- Table 51. Europe Home LED Strip Sales by Application (2019-2024) & (K Meters)
- Table 52. Middle East & Africa Home LED Strip Sales by Country (2019-2024) & (K Meters)
- Table 53. Middle East & Africa Home LED Strip Sales Market Share by Country (2019-2024)
- Table 54. Middle East & Africa Home LED Strip Revenue by Country (2019-2024) & (\$ Millions)
- Table 55. Middle East & Africa Home LED Strip Revenue Market Share by Country (2019-2024)
- Table 56. Middle East & Africa Home LED Strip Sales by Type (2019-2024) & (K Meters)
- Table 57. Middle East & Africa Home LED Strip Sales by Application (2019-2024) & (K Meters)
- Table 58. Key Market Drivers & Growth Opportunities of Home LED Strip
- Table 59. Key Market Challenges & Risks of Home LED Strip
- Table 60. Key Industry Trends of Home LED Strip



- Table 61. Home LED Strip Raw Material
- Table 62. Key Suppliers of Raw Materials
- Table 63. Home LED Strip Distributors List
- Table 64. Home LED Strip Customer List
- Table 65. Global Home LED Strip Sales Forecast by Region (2025-2030) & (K Meters)
- Table 66. Global Home LED Strip Revenue Forecast by Region (2025-2030) & (\$ millions)
- Table 67. Americas Home LED Strip Sales Forecast by Country (2025-2030) & (K Meters)
- Table 68. Americas Home LED Strip Revenue Forecast by Country (2025-2030) & (\$ millions)
- Table 69. APAC Home LED Strip Sales Forecast by Region (2025-2030) & (K Meters)
- Table 70. APAC Home LED Strip Revenue Forecast by Region (2025-2030) & (\$ millions)
- Table 71. Europe Home LED Strip Sales Forecast by Country (2025-2030) & (K Meters)
- Table 72. Europe Home LED Strip Revenue Forecast by Country (2025-2030) & (\$ millions)
- Table 73. Middle East & Africa Home LED Strip Sales Forecast by Country (2025-2030) & (K Meters)
- Table 74. Middle East & Africa Home LED Strip Revenue Forecast by Country (2025-2030) & (\$ millions)
- Table 75. Global Home LED Strip Sales Forecast by Type (2025-2030) & (K Meters)
- Table 76. Global Home LED Strip Revenue Forecast by Type (2025-2030) & (\$ Millions)
- Table 77. Global Home LED Strip Sales Forecast by Application (2025-2030) & (K Meters)
- Table 78. Global Home LED Strip Revenue Forecast by Application (2025-2030) & (\$ Millions)
- Table 79. OML Technology Basic Information, Home LED Strip Manufacturing Base, Sales Area and Its Competitors
- Table 80. OML Technology Home LED Strip Product Portfolios and Specifications
- Table 81. OML Technology Home LED Strip Sales (K Meters), Revenue (\$ Million),
- Price (USD/Meter) and Gross Margin (2019-2024)
- Table 82. OML Technology Main Business
- Table 83. OML Technology Latest Developments
- Table 84. Jiasheng Lighting Basic Information, Home LED Strip Manufacturing Base, Sales Area and Its Competitors
- Table 85. Jiasheng Lighting Home LED Strip Product Portfolios and Specifications
- Table 86. Jiasheng Lighting Home LED Strip Sales (K Meters), Revenue (\$ Million),
- Price (USD/Meter) and Gross Margin (2019-2024)



Table 87. Jiasheng Lighting Main Business

Table 88. Jiasheng Lighting Latest Developments

Table 89. Osram Basic Information, Home LED Strip Manufacturing Base, Sales Area and Its Competitors

Table 90. Osram Home LED Strip Product Portfolios and Specifications

Table 91. Osram Home LED Strip Sales (K Meters), Revenue (\$ Million), Price

(USD/Meter) and Gross Margin (2019-2024)

Table 92. Osram Main Business

Table 93. Osram Latest Developments

Table 94. Philips Basic Information, Home LED Strip Manufacturing Base, Sales Area and Its Competitors

Table 95. Philips Home LED Strip Product Portfolios and Specifications

Table 96. Philips Home LED Strip Sales (K Meters), Revenue (\$ Million), Price

(USD/Meter) and Gross Margin (2019-2024)

Table 97. Philips Main Business

Table 98. Philips Latest Developments

Table 99. Forge Europa Basic Information, Home LED Strip Manufacturing Base, Sales Area and Its Competitors

Table 100. Forge Europa Home LED Strip Product Portfolios and Specifications

Table 101. Forge Europa Home LED Strip Sales (K Meters), Revenue (\$ Million), Price (USD/Meter) and Gross Margin (2019-2024)

Table 102. Forge Europa Main Business

Table 103. Forge Europa Latest Developments

Table 104. Sidon Lighting Basic Information, Home LED Strip Manufacturing Base,

Sales Area and Its Competitors

Table 105. Sidon Lighting Home LED Strip Product Portfolios and Specifications

Table 106. Sidon Lighting Home LED Strip Sales (K Meters), Revenue (\$ Million), Price (USD/Meter) and Gross Margin (2019-2024)

Table 107. Sidon Lighting Main Business

Table 108. Sidon Lighting Latest Developments

Table 109. Optek Electronics Basic Information, Home LED Strip Manufacturing Base,

Sales Area and Its Competitors

Table 110. Optek Electronics Home LED Strip Product Portfolios and Specifications

Table 111. Optek Electronics Home LED Strip Sales (K Meters), Revenue (\$ Million),

Price (USD/Meter) and Gross Margin (2019-2024)

Table 112. Optek Electronics Main Business

Table 113. Optek Electronics Latest Developments

Table 114. NVC Lighting Basic Information, Home LED Strip Manufacturing Base, Sales Area and Its Competitors



Table 115. NVC Lighting Home LED Strip Product Portfolios and Specifications

Table 116. NVC Lighting Home LED Strip Sales (K Meters), Revenue (\$ Million), Price (USD/Meter) and Gross Margin (2019-2024)

Table 117. NVC Lighting Main Business

Table 118. NVC Lighting Latest Developments

Table 119. Opple Basic Information, Home LED Strip Manufacturing Base, Sales Area and Its Competitors

Table 120. Opple Home LED Strip Product Portfolios and Specifications

Table 121. Opple Home LED Strip Sales (K Meters), Revenue (\$ Million), Price

(USD/Meter) and Gross Margin (2019-2024)

Table 122. Opple Main Business

Table 123. Opple Latest Developments

Table 124. Jesco Lighting Basic Information, Home LED Strip Manufacturing Base,

Sales Area and Its Competitors

Table 125. Jesco Lighting Home LED Strip Product Portfolios and Specifications

Table 126. Jesco Lighting Home LED Strip Sales (K Meters), Revenue (\$ Million), Price (USD/Meter) and Gross Margin (2019-2024)

Table 127. Jesco Lighting Main Business

Table 128. Jesco Lighting Latest Developments

Table 129. Ledtronics Basic Information, Home LED Strip Manufacturing Base, Sales Area and Its Competitors

Table 130. Ledtronics Home LED Strip Product Portfolios and Specifications

Table 131. Ledtronics Home LED Strip Sales (K Meters), Revenue (\$ Million), Price (USD/Meter) and Gross Margin (2019-2024)

Table 132. Ledtronics Main Business

Table 133. Ledtronics Latest Developments

Table 134. PAK Basic Information, Home LED Strip Manufacturing Base, Sales Area and Its Competitors

Table 135. PAK Home LED Strip Product Portfolios and Specifications

Table 136. PAK Home LED Strip Sales (K Meters), Revenue (\$ Million), Price

(USD/Meter) and Gross Margin (2019-2024)

Table 137. PAK Main Business

Table 138. PAK Latest Developments

Table 139. FSL Basic Information, Home LED Strip Manufacturing Base, Sales Area and Its Competitors

Table 140. FSL Home LED Strip Product Portfolios and Specifications

Table 141. FSL Home LED Strip Sales (K Meters), Revenue (\$ Million), Price

(USD/Meter) and Gross Margin (2019-2024)

Table 142. FSL Main Business



Table 143. FSL Latest Developments



# **List Of Figures**

#### LIST OF FIGURES

- Figure 1. Picture of Home LED Strip
- Figure 2. Home LED Strip Report Years Considered
- Figure 3. Research Objectives
- Figure 4. Research Methodology
- Figure 5. Research Process and Data Source
- Figure 6. Global Home LED Strip Sales Growth Rate 2019-2030 (K Meters)
- Figure 7. Global Home LED Strip Revenue Growth Rate 2019-2030 (\$ Millions)
- Figure 8. Home LED Strip Sales by Region (2019, 2023 & 2030) & (\$ Millions)
- Figure 9. Product Picture of 5050
- Figure 10. Product Picture of 3528
- Figure 11. Product Picture of Others
- Figure 12. Global Home LED Strip Sales Market Share by Type in 2023
- Figure 13. Global Home LED Strip Revenue Market Share by Type (2019-2024)
- Figure 14. Home LED Strip Consumed in Garden
- Figure 15. Global Home LED Strip Market: Garden (2019-2024) & (K Meters)
- Figure 16. Home LED Strip Consumed in Room
- Figure 17. Global Home LED Strip Market: Room (2019-2024) & (K Meters)
- Figure 18. Global Home LED Strip Sales Market Share by Application (2023)
- Figure 19. Global Home LED Strip Revenue Market Share by Application in 2023
- Figure 20. Home LED Strip Sales Market by Company in 2023 (K Meters)
- Figure 21. Global Home LED Strip Sales Market Share by Company in 2023
- Figure 22. Home LED Strip Revenue Market by Company in 2023 (\$ Million)
- Figure 23. Global Home LED Strip Revenue Market Share by Company in 2023
- Figure 24. Global Home LED Strip Sales Market Share by Geographic Region (2019-2024)
- Figure 25. Global Home LED Strip Revenue Market Share by Geographic Region in 2023
- Figure 26. Americas Home LED Strip Sales 2019-2024 (K Meters)
- Figure 27. Americas Home LED Strip Revenue 2019-2024 (\$ Millions)
- Figure 28. APAC Home LED Strip Sales 2019-2024 (K Meters)
- Figure 29. APAC Home LED Strip Revenue 2019-2024 (\$ Millions)
- Figure 30. Europe Home LED Strip Sales 2019-2024 (K Meters)
- Figure 31. Europe Home LED Strip Revenue 2019-2024 (\$ Millions)
- Figure 32. Middle East & Africa Home LED Strip Sales 2019-2024 (K Meters)
- Figure 33. Middle East & Africa Home LED Strip Revenue 2019-2024 (\$ Millions)



- Figure 34. Americas Home LED Strip Sales Market Share by Country in 2023
- Figure 35. Americas Home LED Strip Revenue Market Share by Country in 2023
- Figure 36. Americas Home LED Strip Sales Market Share by Type (2019-2024)
- Figure 37. Americas Home LED Strip Sales Market Share by Application (2019-2024)
- Figure 38. United States Home LED Strip Revenue Growth 2019-2024 (\$ Millions)
- Figure 39. Canada Home LED Strip Revenue Growth 2019-2024 (\$ Millions)
- Figure 40. Mexico Home LED Strip Revenue Growth 2019-2024 (\$ Millions)
- Figure 41. Brazil Home LED Strip Revenue Growth 2019-2024 (\$ Millions)
- Figure 42. APAC Home LED Strip Sales Market Share by Region in 2023
- Figure 43. APAC Home LED Strip Revenue Market Share by Regions in 2023
- Figure 44. APAC Home LED Strip Sales Market Share by Type (2019-2024)
- Figure 45. APAC Home LED Strip Sales Market Share by Application (2019-2024)
- Figure 46. China Home LED Strip Revenue Growth 2019-2024 (\$ Millions)
- Figure 47. Japan Home LED Strip Revenue Growth 2019-2024 (\$ Millions)
- Figure 48. South Korea Home LED Strip Revenue Growth 2019-2024 (\$ Millions)
- Figure 49. Southeast Asia Home LED Strip Revenue Growth 2019-2024 (\$ Millions)
- Figure 50. India Home LED Strip Revenue Growth 2019-2024 (\$ Millions)
- Figure 51. Australia Home LED Strip Revenue Growth 2019-2024 (\$ Millions)
- Figure 52. China Taiwan Home LED Strip Revenue Growth 2019-2024 (\$ Millions)
- Figure 53. Europe Home LED Strip Sales Market Share by Country in 2023
- Figure 54. Europe Home LED Strip Revenue Market Share by Country in 2023
- Figure 55. Europe Home LED Strip Sales Market Share by Type (2019-2024)
- Figure 56. Europe Home LED Strip Sales Market Share by Application (2019-2024)
- Figure 57. Germany Home LED Strip Revenue Growth 2019-2024 (\$ Millions)
- Figure 58. France Home LED Strip Revenue Growth 2019-2024 (\$ Millions)
- Figure 59. UK Home LED Strip Revenue Growth 2019-2024 (\$ Millions)
- Figure 60. Italy Home LED Strip Revenue Growth 2019-2024 (\$ Millions)
- Figure 61. Russia Home LED Strip Revenue Growth 2019-2024 (\$ Millions)
- Figure 62. Middle East & Africa Home LED Strip Sales Market Share by Country in 2023
- Figure 63. Middle East & Africa Home LED Strip Revenue Market Share by Country in 2023
- Figure 64. Middle East & Africa Home LED Strip Sales Market Share by Type (2019-2024)
- Figure 65. Middle East & Africa Home LED Strip Sales Market Share by Application (2019-2024)
- Figure 66. Egypt Home LED Strip Revenue Growth 2019-2024 (\$ Millions)
- Figure 67. South Africa Home LED Strip Revenue Growth 2019-2024 (\$ Millions)
- Figure 68. Israel Home LED Strip Revenue Growth 2019-2024 (\$ Millions)



- Figure 69. Turkey Home LED Strip Revenue Growth 2019-2024 (\$ Millions)
- Figure 70. GCC Country Home LED Strip Revenue Growth 2019-2024 (\$ Millions)
- Figure 71. Manufacturing Cost Structure Analysis of Home LED Strip in 2023
- Figure 72. Manufacturing Process Analysis of Home LED Strip
- Figure 73. Industry Chain Structure of Home LED Strip
- Figure 74. Channels of Distribution
- Figure 75. Global Home LED Strip Sales Market Forecast by Region (2025-2030)
- Figure 76. Global Home LED Strip Revenue Market Share Forecast by Region (2025-2030)
- Figure 77. Global Home LED Strip Sales Market Share Forecast by Type (2025-2030)
- Figure 78. Global Home LED Strip Revenue Market Share Forecast by Type (2025-2030)
- Figure 79. Global Home LED Strip Sales Market Share Forecast by Application (2025-2030)
- Figure 80. Global Home LED Strip Revenue Market Share Forecast by Application (2025-2030)



# I would like to order

Product name: Global Home LED Strip Market Growth 2024-2030

Product link: https://marketpublishers.com/r/G00EF9DCA75DEN.html

Price: US\$ 3,660.00 (Single User License / Electronic Delivery)

If you want to order Corporate License or Hard Copy, please, contact our Customer

Service:

info@marketpublishers.com

# **Payment**

To pay by Credit Card (Visa, MasterCard, American Express, PayPal), please, click button on product page <a href="https://marketpublishers.com/r/G00EF9DCA75DEN.html">https://marketpublishers.com/r/G00EF9DCA75DEN.html</a>

To pay by Wire Transfer, please, fill in your contact details in the form below:

First name:	
Last name:	
Email:	
Company:	
Address:	
City:	
Zip code:	
Country:	
Tel:	
Fax:	
Your message:	
	**All fields are required
	Custumer signature

Please, note that by ordering from marketpublishers.com you are agreeing to our Terms & Conditions at <a href="https://marketpublishers.com/docs/terms.html">https://marketpublishers.com/docs/terms.html</a>

To place an order via fax simply print this form, fill in the information below and fax the completed form to +44 20 7900 3970