

# Global Home Appliance MCU Market Growth 2024-2030

https://marketpublishers.com/r/G040575D51ABEN.html

Date: October 2024

Pages: 112

Price: US\$ 3,660.00 (Single User License)

ID: G040575D51ABEN

# **Abstracts**

The report requires updating with new data and is sent in 48 hours after order is placed.

According to our LPI (LP Information) latest study, the global Home Appliance MCU market size was valued at US\$ million in 2023. With growing demand in downstream market, the Home Appliance MCU is forecast to a readjusted size of US\$ million by 2030 with a CAGR of % during review period.

The research report highlights the growth potential of the global Home Appliance MCU market. Home Appliance MCU are expected to show stable growth in the future market. However, product differentiation, reducing costs, and supply chain optimization remain crucial for the widespread adoption of Home Appliance MCU. Market players need to invest in research and development, forge strategic partnerships, and align their offerings with evolving consumer preferences to capitalize on the immense opportunities presented by the Home Appliance MCU market.

#### Key Features:

The report on Home Appliance MCU market reflects various aspects and provide valuable insights into the industry.

Market Size and Growth: The research report provide an overview of the current size and growth of the Home Appliance MCU market. It may include historical data, market segmentation by Type (e.g., 8-bit MCU, 32-bit MCU), and regional breakdowns.

Market Drivers and Challenges: The report can identify and analyse the factors driving the growth of the Home Appliance MCU market, such as government regulations,



environmental concerns, technological advancements, and changing consumer preferences. It can also highlight the challenges faced by the industry, including infrastructure limitations, range anxiety, and high upfront costs.

Competitive Landscape: The research report provides analysis of the competitive landscape within the Home Appliance MCU market. It includes profiles of key players, their market share, strategies, and product offerings. The report can also highlight emerging players and their potential impact on the market.

Technological Developments: The research report can delve into the latest technological developments in the Home Appliance MCU industry. This include advancements in Home Appliance MCU technology, Home Appliance MCU new entrants, Home Appliance MCU new investment, and other innovations that are shaping the future of Home Appliance MCU.

Downstream Procumbent Preference: The report can shed light on customer procumbent behaviour and adoption trends in the Home Appliance MCU market. It includes factors influencing customer ' purchasing decisions, preferences for Home Appliance MCU product.

Government Policies and Incentives: The research report analyse the impact of government policies and incentives on the Home Appliance MCU market. This may include an assessment of regulatory frameworks, subsidies, tax incentives, and other measures aimed at promoting Home Appliance MCU market. The report also evaluates the effectiveness of these policies in driving market growth.

Environmental Impact and Sustainability: The research report assess the environmental impact and sustainability aspects of the Home Appliance MCU market.

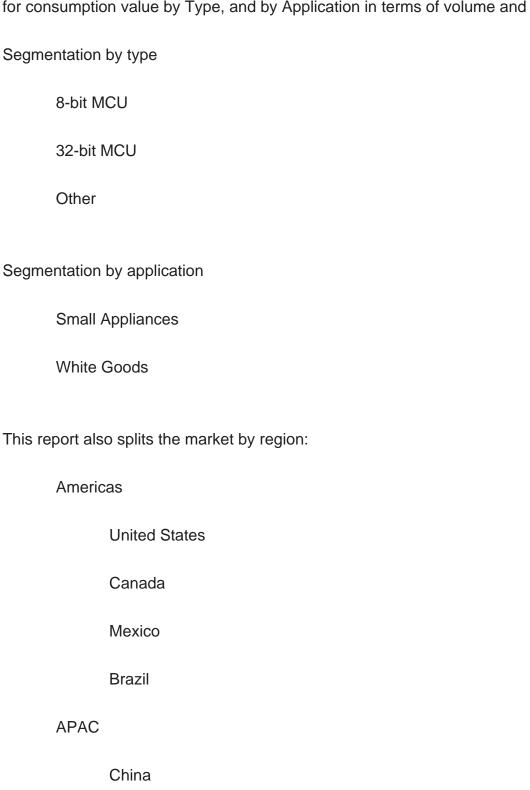
Market Forecasts and Future Outlook: Based on the analysis conducted, the research report provide market forecasts and outlook for the Home Appliance MCU industry. This includes projections of market size, growth rates, regional trends, and predictions on technological advancements and policy developments.

Recommendations and Opportunities: The report conclude with recommendations for industry stakeholders, policymakers, and investors. It highlights potential opportunities for market players to capitalize on emerging trends, overcome challenges, and contribute to the growth and development of the Home Appliance MCU market.



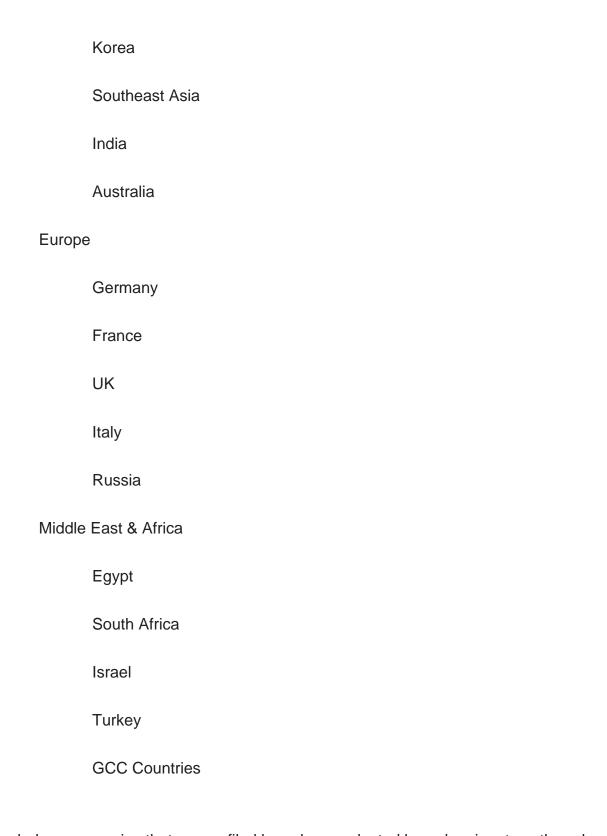
# Market Segmentation:

Home Appliance MCU market is split by Type and by Application. For the period 2019-2030, the growth among segments provides accurate calculations and forecasts for consumption value by Type, and by Application in terms of volume and value.



Japan

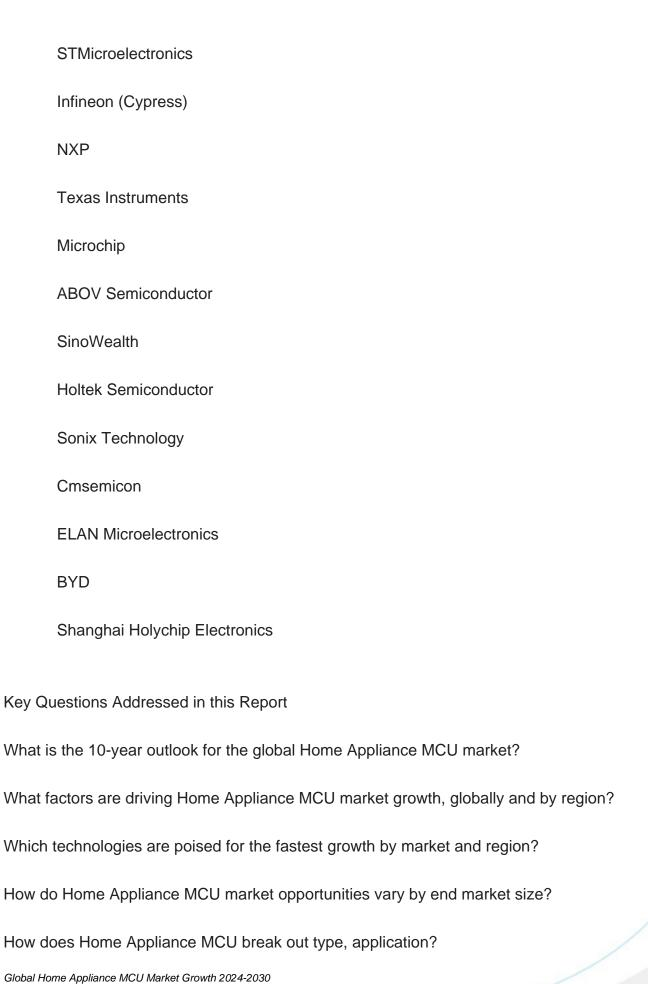




The below companies that are profiled have been selected based on inputs gathered from primary experts and analyzing the company's coverage, product portfolio, its market penetration.

Renesas







### **Contents**

#### 1 SCOPE OF THE REPORT

- 1.1 Market Introduction
- 1.2 Years Considered
- 1.3 Research Objectives
- 1.4 Market Research Methodology
- 1.5 Research Process and Data Source
- 1.6 Economic Indicators
- 1.7 Currency Considered
- 1.8 Market Estimation Caveats

#### **2 EXECUTIVE SUMMARY**

- 2.1 World Market Overview
  - 2.1.1 Global Home Appliance MCU Annual Sales 2019-2030
- 2.1.2 World Current & Future Analysis for Home Appliance MCU by Geographic Region, 2019, 2023 & 2030
- 2.1.3 World Current & Future Analysis for Home Appliance MCU by Country/Region, 2019, 2023 & 2030
- 2.2 Home Appliance MCU Segment by Type
  - 2.2.1 8-bit MCU
  - 2.2.2 32-bit MCU
  - 2.2.3 Other
- 2.3 Home Appliance MCU Sales by Type
  - 2.3.1 Global Home Appliance MCU Sales Market Share by Type (2019-2024)
  - 2.3.2 Global Home Appliance MCU Revenue and Market Share by Type (2019-2024)
  - 2.3.3 Global Home Appliance MCU Sale Price by Type (2019-2024)
- 2.4 Home Appliance MCU Segment by Application
  - 2.4.1 Small Appliances
  - 2.4.2 White Goods
- 2.5 Home Appliance MCU Sales by Application
  - 2.5.1 Global Home Appliance MCU Sale Market Share by Application (2019-2024)
- 2.5.2 Global Home Appliance MCU Revenue and Market Share by Application (2019-2024)
  - 2.5.3 Global Home Appliance MCU Sale Price by Application (2019-2024)

#### 3 GLOBAL HOME APPLIANCE MCU BY COMPANY



- 3.1 Global Home Appliance MCU Breakdown Data by Company
  - 3.1.1 Global Home Appliance MCU Annual Sales by Company (2019-2024)
  - 3.1.2 Global Home Appliance MCU Sales Market Share by Company (2019-2024)
- 3.2 Global Home Appliance MCU Annual Revenue by Company (2019-2024)
  - 3.2.1 Global Home Appliance MCU Revenue by Company (2019-2024)
  - 3.2.2 Global Home Appliance MCU Revenue Market Share by Company (2019-2024)
- 3.3 Global Home Appliance MCU Sale Price by Company
- 3.4 Key Manufacturers Home Appliance MCU Producing Area Distribution, Sales Area, Product Type
  - 3.4.1 Key Manufacturers Home Appliance MCU Product Location Distribution
  - 3.4.2 Players Home Appliance MCU Products Offered
- 3.5 Market Concentration Rate Analysis
  - 3.5.1 Competition Landscape Analysis
  - 3.5.2 Concentration Ratio (CR3, CR5 and CR10) & (2019-2024)
- 3.6 New Products and Potential Entrants
- 3.7 Mergers & Acquisitions, Expansion

# 4 WORLD HISTORIC REVIEW FOR HOME APPLIANCE MCU BY GEOGRAPHIC REGION

- 4.1 World Historic Home Appliance MCU Market Size by Geographic Region (2019-2024)
  - 4.1.1 Global Home Appliance MCU Annual Sales by Geographic Region (2019-2024)
- 4.1.2 Global Home Appliance MCU Annual Revenue by Geographic Region (2019-2024)
- 4.2 World Historic Home Appliance MCU Market Size by Country/Region (2019-2024)
  - 4.2.1 Global Home Appliance MCU Annual Sales by Country/Region (2019-2024)
- 4.2.2 Global Home Appliance MCU Annual Revenue by Country/Region (2019-2024)
- 4.3 Americas Home Appliance MCU Sales Growth
- 4.4 APAC Home Appliance MCU Sales Growth
- 4.5 Europe Home Appliance MCU Sales Growth
- 4.6 Middle East & Africa Home Appliance MCU Sales Growth

#### **5 AMERICAS**

- 5.1 Americas Home Appliance MCU Sales by Country
- 5.1.1 Americas Home Appliance MCU Sales by Country (2019-2024)
- 5.1.2 Americas Home Appliance MCU Revenue by Country (2019-2024)



- 5.2 Americas Home Appliance MCU Sales by Type
- 5.3 Americas Home Appliance MCU Sales by Application
- 5.4 United States
- 5.5 Canada
- 5.6 Mexico
- 5.7 Brazil

#### 6 APAC

- 6.1 APAC Home Appliance MCU Sales by Region
  - 6.1.1 APAC Home Appliance MCU Sales by Region (2019-2024)
- 6.1.2 APAC Home Appliance MCU Revenue by Region (2019-2024)
- 6.2 APAC Home Appliance MCU Sales by Type
- 6.3 APAC Home Appliance MCU Sales by Application
- 6.4 China
- 6.5 Japan
- 6.6 South Korea
- 6.7 Southeast Asia
- 6.8 India
- 6.9 Australia
- 6.10 China Taiwan

#### **7 EUROPE**

- 7.1 Europe Home Appliance MCU by Country
  - 7.1.1 Europe Home Appliance MCU Sales by Country (2019-2024)
  - 7.1.2 Europe Home Appliance MCU Revenue by Country (2019-2024)
- 7.2 Europe Home Appliance MCU Sales by Type
- 7.3 Europe Home Appliance MCU Sales by Application
- 7.4 Germany
- 7.5 France
- 7.6 UK
- 7.7 Italy
- 7.8 Russia

#### **8 MIDDLE EAST & AFRICA**

- 8.1 Middle East & Africa Home Appliance MCU by Country
  - 8.1.1 Middle East & Africa Home Appliance MCU Sales by Country (2019-2024)



- 8.1.2 Middle East & Africa Home Appliance MCU Revenue by Country (2019-2024)
- 8.2 Middle East & Africa Home Appliance MCU Sales by Type
- 8.3 Middle East & Africa Home Appliance MCU Sales by Application
- 8.4 Egypt
- 8.5 South Africa
- 8.6 Israel
- 8.7 Turkey
- 8.8 GCC Countries

#### 9 MARKET DRIVERS, CHALLENGES AND TRENDS

- 9.1 Market Drivers & Growth Opportunities
- 9.2 Market Challenges & Risks
- 9.3 Industry Trends

#### 10 MANUFACTURING COST STRUCTURE ANALYSIS

- 10.1 Raw Material and Suppliers
- 10.2 Manufacturing Cost Structure Analysis of Home Appliance MCU
- 10.3 Manufacturing Process Analysis of Home Appliance MCU
- 10.4 Industry Chain Structure of Home Appliance MCU

# 11 MARKETING, DISTRIBUTORS AND CUSTOMER

- 11.1 Sales Channel
  - 11.1.1 Direct Channels
  - 11.1.2 Indirect Channels
- 11.2 Home Appliance MCU Distributors
- 11.3 Home Appliance MCU Customer

# 12 WORLD FORECAST REVIEW FOR HOME APPLIANCE MCU BY GEOGRAPHIC REGION

- 12.1 Global Home Appliance MCU Market Size Forecast by Region
  - 12.1.1 Global Home Appliance MCU Forecast by Region (2025-2030)
- 12.1.2 Global Home Appliance MCU Annual Revenue Forecast by Region (2025-2030)
- 12.2 Americas Forecast by Country
- 12.3 APAC Forecast by Region



- 12.4 Europe Forecast by Country
- 12.5 Middle East & Africa Forecast by Country
- 12.6 Global Home Appliance MCU Forecast by Type
- 12.7 Global Home Appliance MCU Forecast by Application

#### 13 KEY PLAYERS ANALYSIS

- 13.1 Renesas
  - 13.1.1 Renesas Company Information
  - 13.1.2 Renesas Home Appliance MCU Product Portfolios and Specifications
- 13.1.3 Renesas Home Appliance MCU Sales, Revenue, Price and Gross Margin (2019-2024)
  - 13.1.4 Renesas Main Business Overview
  - 13.1.5 Renesas Latest Developments
- 13.2 STMicroelectronics
  - 13.2.1 STMicroelectronics Company Information
  - 13.2.2 STMicroelectronics Home Appliance MCU Product Portfolios and Specifications
- 13.2.3 STMicroelectronics Home Appliance MCU Sales, Revenue, Price and Gross Margin (2019-2024)
  - 13.2.4 STMicroelectronics Main Business Overview
  - 13.2.5 STMicroelectronics Latest Developments
- 13.3 Infineon (Cypress)
  - 13.3.1 Infineon (Cypress) Company Information
  - 13.3.2 Infineon (Cypress) Home Appliance MCU Product Portfolios and Specifications
- 13.3.3 Infineon (Cypress) Home Appliance MCU Sales, Revenue, Price and Gross Margin (2019-2024)
  - 13.3.4 Infineon (Cypress) Main Business Overview
  - 13.3.5 Infineon (Cypress) Latest Developments
- 13.4 NXP
  - 13.4.1 NXP Company Information
  - 13.4.2 NXP Home Appliance MCU Product Portfolios and Specifications
- 13.4.3 NXP Home Appliance MCU Sales, Revenue, Price and Gross Margin (2019-2024)
  - 13.4.4 NXP Main Business Overview
  - 13.4.5 NXP Latest Developments
- 13.5 Texas Instruments
  - 13.5.1 Texas Instruments Company Information
- 13.5.2 Texas Instruments Home Appliance MCU Product Portfolios and Specifications
- 13.5.3 Texas Instruments Home Appliance MCU Sales, Revenue, Price and Gross



## Margin (2019-2024)

- 13.5.4 Texas Instruments Main Business Overview
- 13.5.5 Texas Instruments Latest Developments
- 13.6 Microchip
- 13.6.1 Microchip Company Information
- 13.6.2 Microchip Home Appliance MCU Product Portfolios and Specifications
- 13.6.3 Microchip Home Appliance MCU Sales, Revenue, Price and Gross Margin (2019-2024)
  - 13.6.4 Microchip Main Business Overview
  - 13.6.5 Microchip Latest Developments
- 13.7 ABOV Semiconductor
- 13.7.1 ABOV Semiconductor Company Information
- 13.7.2 ABOV Semiconductor Home Appliance MCU Product Portfolios and Specifications
- 13.7.3 ABOV Semiconductor Home Appliance MCU Sales, Revenue, Price and Gross Margin (2019-2024)
  - 13.7.4 ABOV Semiconductor Main Business Overview
  - 13.7.5 ABOV Semiconductor Latest Developments
- 13.8 SinoWealth
  - 13.8.1 SinoWealth Company Information
  - 13.8.2 SinoWealth Home Appliance MCU Product Portfolios and Specifications
- 13.8.3 SinoWealth Home Appliance MCU Sales, Revenue, Price and Gross Margin (2019-2024)
  - 13.8.4 SinoWealth Main Business Overview
  - 13.8.5 SinoWealth Latest Developments
- 13.9 Holtek Semiconductor
  - 13.9.1 Holtek Semiconductor Company Information
- 13.9.2 Holtek Semiconductor Home Appliance MCU Product Portfolios and Specifications
- 13.9.3 Holtek Semiconductor Home Appliance MCU Sales, Revenue, Price and Gross Margin (2019-2024)
  - 13.9.4 Holtek Semiconductor Main Business Overview
  - 13.9.5 Holtek Semiconductor Latest Developments
- 13.10 Sonix Technology
  - 13.10.1 Sonix Technology Company Information
  - 13.10.2 Sonix Technology Home Appliance MCU Product Portfolios and Specifications
- 13.10.3 Sonix Technology Home Appliance MCU Sales, Revenue, Price and Gross Margin (2019-2024)
  - 13.10.4 Sonix Technology Main Business Overview



- 13.10.5 Sonix Technology Latest Developments
- 13.11 Cmsemicon
- 13.11.1 Cmsemicon Company Information
- 13.11.2 Cmsemicon Home Appliance MCU Product Portfolios and Specifications
- 13.11.3 Cmsemicon Home Appliance MCU Sales, Revenue, Price and Gross Margin (2019-2024)
  - 13.11.4 Cmsemicon Main Business Overview
  - 13.11.5 Cmsemicon Latest Developments
- 13.12 ELAN Microelectronics
  - 13.12.1 ELAN Microelectronics Company Information
- 13.12.2 ELAN Microelectronics Home Appliance MCU Product Portfolios and Specifications
- 13.12.3 ELAN Microelectronics Home Appliance MCU Sales, Revenue, Price and Gross Margin (2019-2024)
  - 13.12.4 ELAN Microelectronics Main Business Overview
  - 13.12.5 ELAN Microelectronics Latest Developments
- 13.13 BYD
- 13.13.1 BYD Company Information
- 13.13.2 BYD Home Appliance MCU Product Portfolios and Specifications
- 13.13.3 BYD Home Appliance MCU Sales, Revenue, Price and Gross Margin (2019-2024)
  - 13.13.4 BYD Main Business Overview
  - 13.13.5 BYD Latest Developments
- 13.14 Shanghai Holychip Electronics
  - 13.14.1 Shanghai Holychip Electronics Company Information
- 13.14.2 Shanghai Holychip Electronics Home Appliance MCU Product Portfolios and Specifications
- 13.14.3 Shanghai Holychip Electronics Home Appliance MCU Sales, Revenue, Price and Gross Margin (2019-2024)
  - 13.14.4 Shanghai Holychip Electronics Main Business Overview
  - 13.14.5 Shanghai Holychip Electronics Latest Developments

#### 14 RESEARCH FINDINGS AND CONCLUSION



## **List Of Tables**

#### LIST OF TABLES

- Table 1. Home Appliance MCU Annual Sales CAGR by Geographic Region (2019, 2023
- & 2030) & (\$ millions)
- Table 2. Home Appliance MCU Annual Sales CAGR by Country/Region (2019, 2023 &
- 2030) & (\$ millions)
- Table 3. Major Players of 8-bit MCU
- Table 4. Major Players of 32-bit MCU
- Table 5. Major Players of Other
- Table 6. Global Home Appliance MCU Sales by Type (2019-2024) & (K Units)
- Table 7. Global Home Appliance MCU Sales Market Share by Type (2019-2024)
- Table 8. Global Home Appliance MCU Revenue by Type (2019-2024) & (\$ million)
- Table 9. Global Home Appliance MCU Revenue Market Share by Type (2019-2024)
- Table 10. Global Home Appliance MCU Sale Price by Type (2019-2024) & (US\$/Unit)
- Table 11. Global Home Appliance MCU Sales by Application (2019-2024) & (K Units)
- Table 12. Global Home Appliance MCU Sales Market Share by Application (2019-2024)
- Table 13. Global Home Appliance MCU Revenue by Application (2019-2024)
- Table 14. Global Home Appliance MCU Revenue Market Share by Application (2019-2024)
- Table 15. Global Home Appliance MCU Sale Price by Application (2019-2024) & (US\$/Unit)
- Table 16. Global Home Appliance MCU Sales by Company (2019-2024) & (K Units)
- Table 17. Global Home Appliance MCU Sales Market Share by Company (2019-2024)
- Table 18. Global Home Appliance MCU Revenue by Company (2019-2024) (\$ Millions)
- Table 19. Global Home Appliance MCU Revenue Market Share by Company (2019-2024)
- Table 20. Global Home Appliance MCU Sale Price by Company (2019-2024) & (US\$/Unit)
- Table 21. Key Manufacturers Home Appliance MCU Producing Area Distribution and Sales Area
- Table 22. Players Home Appliance MCU Products Offered
- Table 23. Home Appliance MCU Concentration Ratio (CR3, CR5 and CR10) & (2019-2024)
- Table 24. New Products and Potential Entrants
- Table 25. Mergers & Acquisitions, Expansion
- Table 26. Global Home Appliance MCU Sales by Geographic Region (2019-2024) & (K Units)



- Table 27. Global Home Appliance MCU Sales Market Share Geographic Region (2019-2024)
- Table 28. Global Home Appliance MCU Revenue by Geographic Region (2019-2024) & (\$ millions)
- Table 29. Global Home Appliance MCU Revenue Market Share by Geographic Region (2019-2024)
- Table 30. Global Home Appliance MCU Sales by Country/Region (2019-2024) & (K Units)
- Table 31. Global Home Appliance MCU Sales Market Share by Country/Region (2019-2024)
- Table 32. Global Home Appliance MCU Revenue by Country/Region (2019-2024) & (\$ millions)
- Table 33. Global Home Appliance MCU Revenue Market Share by Country/Region (2019-2024)
- Table 34. Americas Home Appliance MCU Sales by Country (2019-2024) & (K Units)
- Table 35. Americas Home Appliance MCU Sales Market Share by Country (2019-2024)
- Table 36. Americas Home Appliance MCU Revenue by Country (2019-2024) & (\$ Millions)
- Table 37. Americas Home Appliance MCU Revenue Market Share by Country (2019-2024)
- Table 38. Americas Home Appliance MCU Sales by Type (2019-2024) & (K Units)
- Table 39. Americas Home Appliance MCU Sales by Application (2019-2024) & (K Units)
- Table 40. APAC Home Appliance MCU Sales by Region (2019-2024) & (K Units)
- Table 41. APAC Home Appliance MCU Sales Market Share by Region (2019-2024)
- Table 42. APAC Home Appliance MCU Revenue by Region (2019-2024) & (\$ Millions)
- Table 43. APAC Home Appliance MCU Revenue Market Share by Region (2019-2024)
- Table 44. APAC Home Appliance MCU Sales by Type (2019-2024) & (K Units)
- Table 45. APAC Home Appliance MCU Sales by Application (2019-2024) & (K Units)
- Table 46. Europe Home Appliance MCU Sales by Country (2019-2024) & (K Units)
- Table 47. Europe Home Appliance MCU Sales Market Share by Country (2019-2024)
- Table 48. Europe Home Appliance MCU Revenue by Country (2019-2024) & (\$ Millions)
- Table 49. Europe Home Appliance MCU Revenue Market Share by Country (2019-2024)
- Table 50. Europe Home Appliance MCU Sales by Type (2019-2024) & (K Units)
- Table 51. Europe Home Appliance MCU Sales by Application (2019-2024) & (K Units)
- Table 52. Middle East & Africa Home Appliance MCU Sales by Country (2019-2024) & (K Units)
- Table 53. Middle East & Africa Home Appliance MCU Sales Market Share by Country



(2019-2024)

Table 54. Middle East & Africa Home Appliance MCU Revenue by Country (2019-2024) & (\$ Millions)

Table 55. Middle East & Africa Home Appliance MCU Revenue Market Share by Country (2019-2024)

Table 56. Middle East & Africa Home Appliance MCU Sales by Type (2019-2024) & (K Units)

Table 57. Middle East & Africa Home Appliance MCU Sales by Application (2019-2024) & (K Units)

Table 58. Key Market Drivers & Growth Opportunities of Home Appliance MCU

Table 59. Key Market Challenges & Risks of Home Appliance MCU

Table 60. Key Industry Trends of Home Appliance MCU

Table 61. Home Appliance MCU Raw Material

Table 62. Key Suppliers of Raw Materials

Table 63. Home Appliance MCU Distributors List

Table 64. Home Appliance MCU Customer List

Table 65. Global Home Appliance MCU Sales Forecast by Region (2025-2030) & (K Units)

Table 66. Global Home Appliance MCU Revenue Forecast by Region (2025-2030) & (\$ millions)

Table 67. Americas Home Appliance MCU Sales Forecast by Country (2025-2030) & (K Units)

Table 68. Americas Home Appliance MCU Revenue Forecast by Country (2025-2030) & (\$ millions)

Table 69. APAC Home Appliance MCU Sales Forecast by Region (2025-2030) & (K Units)

Table 70. APAC Home Appliance MCU Revenue Forecast by Region (2025-2030) & (\$ millions)

Table 71. Europe Home Appliance MCU Sales Forecast by Country (2025-2030) & (K Units)

Table 72. Europe Home Appliance MCU Revenue Forecast by Country (2025-2030) & (\$ millions)

Table 73. Middle East & Africa Home Appliance MCU Sales Forecast by Country (2025-2030) & (K Units)

Table 74. Middle East & Africa Home Appliance MCU Revenue Forecast by Country (2025-2030) & (\$ millions)

Table 75. Global Home Appliance MCU Sales Forecast by Type (2025-2030) & (K Units)

Table 76. Global Home Appliance MCU Revenue Forecast by Type (2025-2030) & (\$



Millions)

Table 77. Global Home Appliance MCU Sales Forecast by Application (2025-2030) & (K Units)

Table 78. Global Home Appliance MCU Revenue Forecast by Application (2025-2030) & (\$ Millions)

Table 79. Renesas Basic Information, Home Appliance MCU Manufacturing Base, Sales Area and Its Competitors

Table 80. Renesas Home Appliance MCU Product Portfolios and Specifications

Table 81. Renesas Home Appliance MCU Sales (K Units), Revenue (\$ Million), Price (US\$/Unit) and Gross Margin (2019-2024)

Table 82. Renesas Main Business

Table 83. Renesas Latest Developments

Table 84. STMicroelectronics Basic Information, Home Appliance MCU Manufacturing

Base, Sales Area and Its Competitors

Table 85. STMicroelectronics Home Appliance MCU Product Portfolios and Specifications

Table 86. STMicroelectronics Home Appliance MCU Sales (K Units), Revenue (\$ Million), Price (US\$/Unit) and Gross Margin (2019-2024)

Table 87. STMicroelectronics Main Business

Table 88. STMicroelectronics Latest Developments

Table 89. Infineon (Cypress) Basic Information, Home Appliance MCU Manufacturing

Base, Sales Area and Its Competitors

Table 90. Infineon (Cypress) Home Appliance MCU Product Portfolios and Specifications

Table 91. Infineon (Cypress) Home Appliance MCU Sales (K Units), Revenue (\$

Million), Price (US\$/Unit) and Gross Margin (2019-2024)

Table 92. Infineon (Cypress) Main Business

Table 93. Infineon (Cypress) Latest Developments

Table 94. NXP Basic Information, Home Appliance MCU Manufacturing Base, Sales Area and Its Competitors

Table 95. NXP Home Appliance MCU Product Portfolios and Specifications

Table 96. NXP Home Appliance MCU Sales (K Units), Revenue (\$ Million), Price (US\$/Unit) and Gross Margin (2019-2024)

Table 97. NXP Main Business

Table 98. NXP Latest Developments

Table 99. Texas Instruments Basic Information, Home Appliance MCU Manufacturing

Base, Sales Area and Its Competitors

Table 100. Texas Instruments Home Appliance MCU Product Portfolios and Specifications



Table 101. Texas Instruments Home Appliance MCU Sales (K Units), Revenue (\$

Million), Price (US\$/Unit) and Gross Margin (2019-2024)

Table 102. Texas Instruments Main Business

Table 103. Texas Instruments Latest Developments

Table 104. Microchip Basic Information, Home Appliance MCU Manufacturing Base,

Sales Area and Its Competitors

Table 105. Microchip Home Appliance MCU Product Portfolios and Specifications

Table 106. Microchip Home Appliance MCU Sales (K Units), Revenue (\$ Million), Price

(US\$/Unit) and Gross Margin (2019-2024)

Table 107. Microchip Main Business

Table 108. Microchip Latest Developments

Table 109. ABOV Semiconductor Basic Information, Home Appliance MCU

Manufacturing Base, Sales Area and Its Competitors

Table 110. ABOV Semiconductor Home Appliance MCU Product Portfolios and Specifications

Table 111. ABOV Semiconductor Home Appliance MCU Sales (K Units), Revenue (\$

Million), Price (US\$/Unit) and Gross Margin (2019-2024)

Table 112. ABOV Semiconductor Main Business

Table 113. ABOV Semiconductor Latest Developments

Table 114. SinoWealth Basic Information, Home Appliance MCU Manufacturing Base,

Sales Area and Its Competitors

Table 115. SinoWealth Home Appliance MCU Product Portfolios and Specifications

Table 116. SinoWealth Home Appliance MCU Sales (K Units), Revenue (\$ Million),

Price (US\$/Unit) and Gross Margin (2019-2024)

Table 117. SinoWealth Main Business

Table 118. SinoWealth Latest Developments

Table 119. Holtek Semiconductor Basic Information, Home Appliance MCU

Manufacturing Base, Sales Area and Its Competitors

Table 120. Holtek Semiconductor Home Appliance MCU Product Portfolios and Specifications

Table 121. Holtek Semiconductor Home Appliance MCU Sales (K Units), Revenue (\$

Million), Price (US\$/Unit) and Gross Margin (2019-2024)

Table 122. Holtek Semiconductor Main Business

Table 123. Holtek Semiconductor Latest Developments

Table 124. Sonix Technology Basic Information, Home Appliance MCU Manufacturing

Base, Sales Area and Its Competitors

Table 125. Sonix Technology Home Appliance MCU Product Portfolios and Specifications

Table 126. Sonix Technology Home Appliance MCU Sales (K Units), Revenue (\$



Million), Price (US\$/Unit) and Gross Margin (2019-2024)

Table 127. Sonix Technology Main Business

Table 128. Sonix Technology Latest Developments

Table 129. Cmsemicon Basic Information, Home Appliance MCU Manufacturing Base,

Sales Area and Its Competitors

Table 130. Cmsemicon Home Appliance MCU Product Portfolios and Specifications

Table 131. Cmsemicon Home Appliance MCU Sales (K Units), Revenue (\$ Million),

Price (US\$/Unit) and Gross Margin (2019-2024)

Table 132. Cmsemicon Main Business

Table 133. Cmsemicon Latest Developments

Table 134. ELAN Microelectronics Basic Information, Home Appliance MCU

Manufacturing Base, Sales Area and Its Competitors

Table 135. ELAN Microelectronics Home Appliance MCU Product Portfolios and Specifications

Table 136. ELAN Microelectronics Home Appliance MCU Sales (K Units), Revenue (\$

Million), Price (US\$/Unit) and Gross Margin (2019-2024)

Table 137. ELAN Microelectronics Main Business

Table 138. ELAN Microelectronics Latest Developments

Table 139. BYD Basic Information, Home Appliance MCU Manufacturing Base, Sales Area and Its Competitors

Table 140. BYD Home Appliance MCU Product Portfolios and Specifications

Table 141. BYD Home Appliance MCU Sales (K Units), Revenue (\$ Million), Price

(US\$/Unit) and Gross Margin (2019-2024)

Table 142. BYD Main Business

Table 143. BYD Latest Developments

Table 144. Shanghai Holychip Electronics Basic Information, Home Appliance MCU

Manufacturing Base, Sales Area and Its Competitors

Table 145. Shanghai Holychip Electronics Home Appliance MCU Product Portfolios and Specifications

Table 146. Shanghai Holychip Electronics Home Appliance MCU Sales (K Units),

Revenue (\$ Million), Price (US\$/Unit) and Gross Margin (2019-2024)

Table 147. Shanghai Holychip Electronics Main Business

Table 148. Shanghai Holychip Electronics Latest Developments



# **List Of Figures**

#### LIST OF FIGURES

- Figure 1. Picture of Home Appliance MCU
- Figure 2. Home Appliance MCU Report Years Considered
- Figure 3. Research Objectives
- Figure 4. Research Methodology
- Figure 5. Research Process and Data Source
- Figure 6. Global Home Appliance MCU Sales Growth Rate 2019-2030 (K Units)
- Figure 7. Global Home Appliance MCU Revenue Growth Rate 2019-2030 (\$ Millions)
- Figure 8. Home Appliance MCU Sales by Region (2019, 2023 & 2030) & (\$ Millions)
- Figure 9. Product Picture of 8-bit MCU
- Figure 10. Product Picture of 32-bit MCU
- Figure 11. Product Picture of Other
- Figure 12. Global Home Appliance MCU Sales Market Share by Type in 2023
- Figure 13. Global Home Appliance MCU Revenue Market Share by Type (2019-2024)
- Figure 14. Home Appliance MCU Consumed in Small Appliances
- Figure 15. Global Home Appliance MCU Market: Small Appliances (2019-2024) & (K Units)
- Figure 16. Home Appliance MCU Consumed in White Goods
- Figure 17. Global Home Appliance MCU Market: White Goods (2019-2024) & (K Units)
- Figure 18. Global Home Appliance MCU Sales Market Share by Application (2023)
- Figure 19. Global Home Appliance MCU Revenue Market Share by Application in 2023
- Figure 20. Home Appliance MCU Sales Market by Company in 2023 (K Units)
- Figure 21. Global Home Appliance MCU Sales Market Share by Company in 2023
- Figure 22. Home Appliance MCU Revenue Market by Company in 2023 (\$ Million)
- Figure 23. Global Home Appliance MCU Revenue Market Share by Company in 2023
- Figure 24. Global Home Appliance MCU Sales Market Share by Geographic Region (2019-2024)
- Figure 25. Global Home Appliance MCU Revenue Market Share by Geographic Region in 2023
- Figure 26. Americas Home Appliance MCU Sales 2019-2024 (K Units)
- Figure 27. Americas Home Appliance MCU Revenue 2019-2024 (\$ Millions)
- Figure 28. APAC Home Appliance MCU Sales 2019-2024 (K Units)
- Figure 29. APAC Home Appliance MCU Revenue 2019-2024 (\$ Millions)
- Figure 30. Europe Home Appliance MCU Sales 2019-2024 (K Units)
- Figure 31. Europe Home Appliance MCU Revenue 2019-2024 (\$ Millions)
- Figure 32. Middle East & Africa Home Appliance MCU Sales 2019-2024 (K Units)



- Figure 33. Middle East & Africa Home Appliance MCU Revenue 2019-2024 (\$ Millions)
- Figure 34. Americas Home Appliance MCU Sales Market Share by Country in 2023
- Figure 35. Americas Home Appliance MCU Revenue Market Share by Country in 2023
- Figure 36. Americas Home Appliance MCU Sales Market Share by Type (2019-2024)
- Figure 37. Americas Home Appliance MCU Sales Market Share by Application (2019-2024)
- Figure 38. United States Home Appliance MCU Revenue Growth 2019-2024 (\$ Millions)
- Figure 39. Canada Home Appliance MCU Revenue Growth 2019-2024 (\$ Millions)
- Figure 40. Mexico Home Appliance MCU Revenue Growth 2019-2024 (\$ Millions)
- Figure 41. Brazil Home Appliance MCU Revenue Growth 2019-2024 (\$ Millions)
- Figure 42. APAC Home Appliance MCU Sales Market Share by Region in 2023
- Figure 43. APAC Home Appliance MCU Revenue Market Share by Regions in 2023
- Figure 44. APAC Home Appliance MCU Sales Market Share by Type (2019-2024)
- Figure 45. APAC Home Appliance MCU Sales Market Share by Application (2019-2024)
- Figure 46. China Home Appliance MCU Revenue Growth 2019-2024 (\$ Millions)
- Figure 47. Japan Home Appliance MCU Revenue Growth 2019-2024 (\$ Millions)
- Figure 48. South Korea Home Appliance MCU Revenue Growth 2019-2024 (\$ Millions)
- Figure 49. Southeast Asia Home Appliance MCU Revenue Growth 2019-2024 (\$ Millions)
- Figure 50. India Home Appliance MCU Revenue Growth 2019-2024 (\$ Millions)
- Figure 51. Australia Home Appliance MCU Revenue Growth 2019-2024 (\$ Millions)
- Figure 52. China Taiwan Home Appliance MCU Revenue Growth 2019-2024 (\$ Millions)
- Figure 53. Europe Home Appliance MCU Sales Market Share by Country in 2023
- Figure 54. Europe Home Appliance MCU Revenue Market Share by Country in 2023
- Figure 55. Europe Home Appliance MCU Sales Market Share by Type (2019-2024)
- Figure 56. Europe Home Appliance MCU Sales Market Share by Application (2019-2024)
- Figure 57. Germany Home Appliance MCU Revenue Growth 2019-2024 (\$ Millions)
- Figure 58. France Home Appliance MCU Revenue Growth 2019-2024 (\$ Millions)
- Figure 59. UK Home Appliance MCU Revenue Growth 2019-2024 (\$ Millions)
- Figure 60. Italy Home Appliance MCU Revenue Growth 2019-2024 (\$ Millions)
- Figure 61. Russia Home Appliance MCU Revenue Growth 2019-2024 (\$ Millions)
- Figure 62. Middle East & Africa Home Appliance MCU Sales Market Share by Country in 2023
- Figure 63. Middle East & Africa Home Appliance MCU Revenue Market Share by Country in 2023
- Figure 64. Middle East & Africa Home Appliance MCU Sales Market Share by Type (2019-2024)



- Figure 65. Middle East & Africa Home Appliance MCU Sales Market Share by Application (2019-2024)
- Figure 66. Egypt Home Appliance MCU Revenue Growth 2019-2024 (\$ Millions)
- Figure 67. South Africa Home Appliance MCU Revenue Growth 2019-2024 (\$ Millions)
- Figure 68. Israel Home Appliance MCU Revenue Growth 2019-2024 (\$ Millions)
- Figure 69. Turkey Home Appliance MCU Revenue Growth 2019-2024 (\$ Millions)
- Figure 70. GCC Country Home Appliance MCU Revenue Growth 2019-2024 (\$ Millions)
- Figure 71. Manufacturing Cost Structure Analysis of Home Appliance MCU in 2023
- Figure 72. Manufacturing Process Analysis of Home Appliance MCU
- Figure 73. Industry Chain Structure of Home Appliance MCU
- Figure 74. Channels of Distribution
- Figure 75. Global Home Appliance MCU Sales Market Forecast by Region (2025-2030)
- Figure 76. Global Home Appliance MCU Revenue Market Share Forecast by Region (2025-2030)
- Figure 77. Global Home Appliance MCU Sales Market Share Forecast by Type (2025-2030)
- Figure 78. Global Home Appliance MCU Revenue Market Share Forecast by Type (2025-2030)
- Figure 79. Global Home Appliance MCU Sales Market Share Forecast by Application (2025-2030)
- Figure 80. Global Home Appliance MCU Revenue Market Share Forecast by Application (2025-2030)



#### I would like to order

Product name: Global Home Appliance MCU Market Growth 2024-2030 Product link: <a href="https://marketpublishers.com/r/G040575D51ABEN.html">https://marketpublishers.com/r/G040575D51ABEN.html</a>

Price: US\$ 3,660.00 (Single User License / Electronic Delivery)

If you want to order Corporate License or Hard Copy, please, contact our Customer

Service:

info@marketpublishers.com

# **Payment**

To pay by Credit Card (Visa, MasterCard, American Express, PayPal), please, click button on product page <a href="https://marketpublishers.com/r/G040575D51ABEN.html">https://marketpublishers.com/r/G040575D51ABEN.html</a>

To pay by Wire Transfer, please, fill in your contact details in the form below:

First name:	
Last name:	
Email:	
Company:	
Address:	
City:	
Zip code:	
Country:	
Tel:	
Fax:	
Your message:	
	**All fields are required
	Custumer signature

To place an order via fax simply print this form, fill in the information below and fax the completed form to +44 20 7900 3970

& Conditions at https://marketpublishers.com/docs/terms.html

Please, note that by ordering from marketpublishers.com you are agreeing to our Terms