

Global High Voltage Insulating Gloves Market Growth 2019-2024

https://marketpublishers.com/r/GF9124CC510EN.html

Date: April 2019

Pages: 162

Price: US\$ 3,660.00 (Single User License)

ID: GF9124CC510EN

Abstracts

The report requires updating with new data and is sent in 48 hours after order is placed.

High Voltage Insulation Gloves are mainly used in electrical work, with the role of protecting the hand or human body. To be effective, electrical safety gloves must incorporate dielectric properties and physical strength, along with flexibility and durability to help ensure safety and performance.

Economic development and improvement of industrial safety measures will result in a significant expansion of the high voltage insulating gloves market.

According to this study, over the next five years the High Voltage Insulating Gloves market will register a xx% CAGR in terms of revenue, the global market size will reach US\$ xx million by 2024, from US\$ xx million in 2019. In particular, this report presents the global market share (sales and revenue) of key companies in High Voltage Insulating Gloves business, shared in Chapter 3.

This report presents a comprehensive overview, market shares, and growth opportunities of High Voltage Insulating Gloves market by product type, application, key manufacturers and key regions and countries.

This study considers the High Voltage Insulating Gloves value and volume generated from the sales of the following segments:

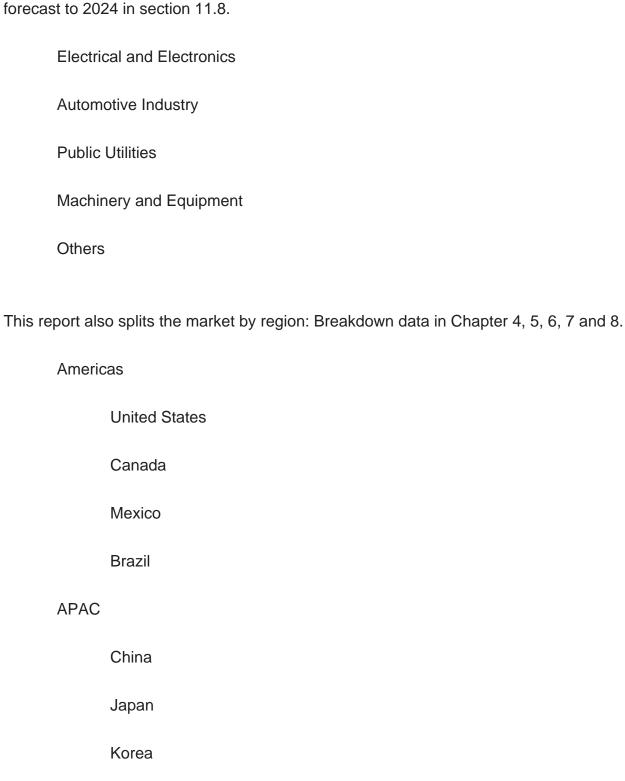
Segmentation by product type: breakdown data from 2014 to 2019, in Section 2.3; and forecast to 2024 in section 11.7.

Class 1 and Class 2



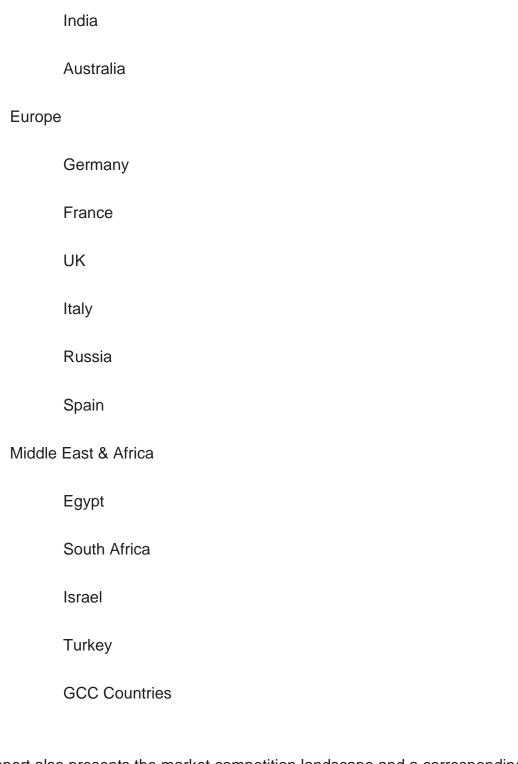
Class 3 and Class 4

Segmentation by application: breakdown data from 2014 to 2019, in Section 2.4; and forecast to 2024 in section 11.8.



Southeast Asia



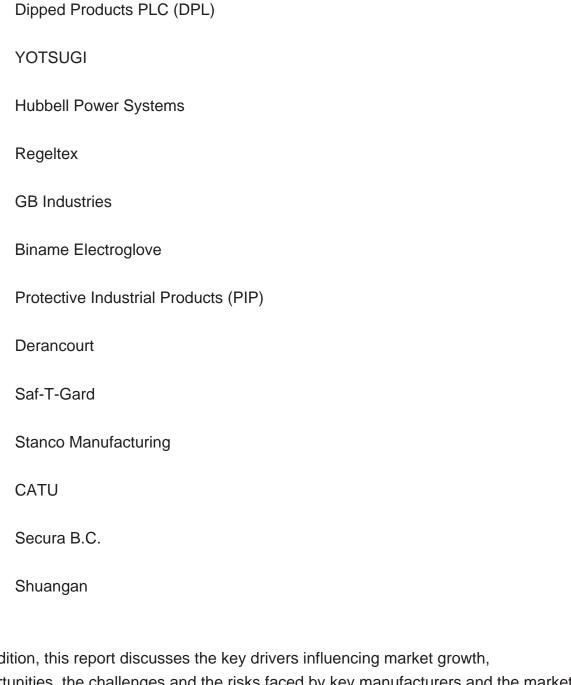


The report also presents the market competition landscape and a corresponding detailed analysis of the major vendor/manufacturers in the market. The key manufacturers covered in this report: Breakdown data in in Chapter 3.

Honeywell Safety

Ansell





In addition, this report discusses the key drivers influencing market growth, opportunities, the challenges and the risks faced by key manufacturers and the market as a whole. It also analyzes key emerging trends and their impact on present and future development.

Research objectives

To study and analyze the global High Voltage Insulating Gloves consumption (value & volume) by key regions/countries, product type and application, history data from 2014 to 2018, and forecast to 2024.



To understand the structure of High Voltage Insulating Gloves market by identifying its various subsegments.

Focuses on the key global High Voltage Insulating Gloves manufacturers, to define, describe and analyze the sales volume, value, market share, market competition landscape, SWOT analysis and development plans in next few years.

To analyze the High Voltage Insulating Gloves with respect to individual growth trends, future prospects, and their contribution to the total market.

To share detailed information about the key factors influencing the growth of the market (growth potential, opportunities, drivers, industry-specific challenges and risks).

To project the consumption of High Voltage Insulating Gloves submarkets, with respect to key regions (along with their respective key countries).

To analyze competitive developments such as expansions, agreements, new product launches, and acquisitions in the market.

To strategically profile the key players and comprehensively analyze their growth strategies.



Contents

2019-2024 GLOBAL HIGH VOLTAGE INSULATING GLOVES CONSUMPTION MARKET REPORT

1 SCOPE OF THE REPORT

- 1.1 Market Introduction
- 1.2 Research Objectives
- 1.3 Years Considered
- 1.4 Market Research Methodology
- 1.5 Economic Indicators
- 1.6 Currency Considered

2 EXECUTIVE SUMMARY

- 2.1 World Market Overview
 - 2.1.1 Global High Voltage Insulating Gloves Consumption 2014-2024
- 2.1.2 High Voltage Insulating Gloves Consumption CAGR by Region
- 2.2 High Voltage Insulating Gloves Segment by Type
 - 2.2.1 Class 1 and Class 2
 - 2.2.2 Class 3 and Class 4
- 2.3 High Voltage Insulating Gloves Consumption by Type
- 2.3.1 Global High Voltage Insulating Gloves Consumption Market Share by Type (2014-2019)
- 2.3.2 Global High Voltage Insulating Gloves Revenue and Market Share by Type (2014-2019)
- 2.3.3 Global High Voltage Insulating Gloves Sale Price by Type (2014-2019)
- 2.4 High Voltage Insulating Gloves Segment by Application
 - 2.4.1 Electrical and Electronics
 - 2.4.2 Automotive Industry
 - 2.4.3 Public Utilities
 - 2.4.4 Machinery and Equipment
 - 2.4.5 Others
- 2.5 High Voltage Insulating Gloves Consumption by Application
- 2.5.1 Global High Voltage Insulating Gloves Consumption Market Share by Application (2014-2019)
- 2.5.2 Global High Voltage Insulating Gloves Value and Market Share by Application (2014-2019)



2.5.3 Global High Voltage Insulating Gloves Sale Price by Application (2014-2019)

3 GLOBAL HIGH VOLTAGE INSULATING GLOVES BY PLAYERS

- 3.1 Global High Voltage Insulating Gloves Sales Market Share by Players
- 3.1.1 Global High Voltage Insulating Gloves Sales by Players (2017-2019)
- 3.1.2 Global High Voltage Insulating Gloves Sales Market Share by Players (2017-2019)
- 3.2 Global High Voltage Insulating Gloves Revenue Market Share by Players
- 3.2.1 Global High Voltage Insulating Gloves Revenue by Players (2017-2019)
- 3.2.2 Global High Voltage Insulating Gloves Revenue Market Share by Players (2017-2019)
- 3.3 Global High Voltage Insulating Gloves Sale Price by Players
- 3.4 Global High Voltage Insulating Gloves Manufacturing Base Distribution, Sales Area, Product Types by Players
- 3.4.1 Global High Voltage Insulating Gloves Manufacturing Base Distribution and Sales Area by Players
- 3.4.2 Players High Voltage Insulating Gloves Products Offered
- 3.5 Market Concentration Rate Analysis
 - 3.5.1 Competition Landscape Analysis
 - 3.5.2 Concentration Ratio (CR3, CR5 and CR10) (2017-2019)
- 3.6 New Products and Potential Entrants
- 3.7 Mergers & Acquisitions, Expansion

4 HIGH VOLTAGE INSULATING GLOVES BY REGIONS

- 4.1 High Voltage Insulating Gloves by Regions
- 4.1.1 Global High Voltage Insulating Gloves Consumption by Regions
- 4.1.2 Global High Voltage Insulating Gloves Value by Regions
- 4.2 Americas High Voltage Insulating Gloves Consumption Growth
- 4.3 APAC High Voltage Insulating Gloves Consumption Growth
- 4.4 Europe High Voltage Insulating Gloves Consumption Growth
- 4.5 Middle East & Africa High Voltage Insulating Gloves Consumption Growth

5 AMERICAS

- 5.1 Americas High Voltage Insulating Gloves Consumption by Countries
- 5.1.1 Americas High Voltage Insulating Gloves Consumption by Countries (2014-2019)
- 5.1.2 Americas High Voltage Insulating Gloves Value by Countries (2014-2019)



- 5.2 Americas High Voltage Insulating Gloves Consumption by Type
- 5.3 Americas High Voltage Insulating Gloves Consumption by Application
- 5.4 United States
- 5.5 Canada
- 5.6 Mexico
- 5.7 Key Economic Indicators of Few Americas Countries

6 APAC

- 6.1 APAC High Voltage Insulating Gloves Consumption by Countries
 - 6.1.1 APAC High Voltage Insulating Gloves Consumption by Countries (2014-2019)
 - 6.1.2 APAC High Voltage Insulating Gloves Value by Countries (2014-2019)
- 6.2 APAC High Voltage Insulating Gloves Consumption by Type
- 6.3 APAC High Voltage Insulating Gloves Consumption by Application
- 6.4 China
- 6.5 Japan
- 6.6 Korea
- 6.7 Southeast Asia
- 6.8 India
- 6.9 Australia
- 6.10 Key Economic Indicators of Few APAC Countries

7 EUROPE

- 7.1 Europe High Voltage Insulating Gloves by Countries
- 7.1.1 Europe High Voltage Insulating Gloves Consumption by Countries (2014-2019)
- 7.1.2 Europe High Voltage Insulating Gloves Value by Countries (2014-2019)
- 7.2 Europe High Voltage Insulating Gloves Consumption by Type
- 7.3 Europe High Voltage Insulating Gloves Consumption by Application
- 7.4 Germany
- 7.5 France
- 7.6 UK
- 7.7 Italy
- 7.8 Russia
- 7.9 Spain
- 7.10 Key Economic Indicators of Few Europe Countries

8 MIDDLE EAST & AFRICA



- 8.1 Middle East & Africa High Voltage Insulating Gloves by Countries
- 8.1.1 Middle East & Africa High Voltage Insulating Gloves Consumption by Countries (2014-2019)
- 8.1.2 Middle East & Africa High Voltage Insulating Gloves Value by Countries (2014-2019)
- 8.2 Middle East & Africa High Voltage Insulating Gloves Consumption by Type
- 8.3 Middle East & Africa High Voltage Insulating Gloves Consumption by Application
- 8.4 Egypt
- 8.5 South Africa
- 8.6 Israel
- 8.7 Turkey
- 8.8 GCC Countries

9 MARKET DRIVERS, CHALLENGES AND TRENDS

- 9.1 Market Drivers and Impact
 - 9.1.1 Growing Demand from Key Regions
 - 9.1.2 Growing Demand from Key Applications and Potential Industries
- 9.2 Market Challenges and Impact
- 9.3 Market Trends

10 MARKETING, DISTRIBUTORS AND CUSTOMER

- 10.1 Sales Channel
 - 10.1.1 Direct Channels
 - 10.1.2 Indirect Channels
- 10.2 High Voltage Insulating Gloves Distributors
- 10.3 High Voltage Insulating Gloves Customer

11 GLOBAL HIGH VOLTAGE INSULATING GLOVES MARKET FORECAST

- 11.1 Global High Voltage Insulating Gloves Consumption Forecast (2019-2024)
- 11.2 Global High Voltage Insulating Gloves Forecast by Regions
 - 11.2.1 Global High Voltage Insulating Gloves Forecast by Regions (2019-2024)
 - 11.2.2 Global High Voltage Insulating Gloves Value Forecast by Regions (2019-2024)
 - 11.2.3 Americas Consumption Forecast
- 11.2.4 APAC Consumption Forecast
- 11.2.5 Europe Consumption Forecast
- 11.2.6 Middle East & Africa Consumption Forecast



- 11.3 Americas Forecast by Countries
 - 11.3.1 United States Market Forecast
 - 11.3.2 Canada Market Forecast
 - 11.3.3 Mexico Market Forecast
 - 11.3.4 Brazil Market Forecast
- 11.4 APAC Forecast by Countries
 - 11.4.1 China Market Forecast
 - 11.4.2 Japan Market Forecast
 - 11.4.3 Korea Market Forecast
 - 11.4.4 Southeast Asia Market Forecast
 - 11.4.5 India Market Forecast
 - 11.4.6 Australia Market Forecast
- 11.5 Europe Forecast by Countries
- 11.5.1 Germany Market Forecast
- 11.5.2 France Market Forecast
- 11.5.3 UK Market Forecast
- 11.5.4 Italy Market Forecast
- 11.5.5 Russia Market Forecast
- 11.5.6 Spain Market Forecast
- 11.6 Middle East & Africa Forecast by Countries
 - 11.6.1 Egypt Market Forecast
 - 11.6.2 South Africa Market Forecast
 - 11.6.3 Israel Market Forecast
 - 11.6.4 Turkey Market Forecast
 - 11.6.5 GCC Countries Market Forecast
- 11.7 Global High Voltage Insulating Gloves Forecast by Type
- 11.8 Global High Voltage Insulating Gloves Forecast by Application

12 KEY PLAYERS ANALYSIS

- 12.1 Honeywell Safety
 - 12.1.1 Company Details
 - 12.1.2 High Voltage Insulating Gloves Product Offered
- 12.1.3 Honeywell Safety High Voltage Insulating Gloves Sales, Revenue, Price and
- Gross Margin (2017-2019)
 - 12.1.4 Main Business Overview
 - 12.1.5 Honeywell Safety News
- 12.2 Ansell
- 12.2.1 Company Details



- 12.2.2 High Voltage Insulating Gloves Product Offered
- 12.2.3 Ansell High Voltage Insulating Gloves Sales, Revenue, Price and Gross Margin (2017-2019)
 - 12.2.4 Main Business Overview
 - 12.2.5 Ansell News
- 12.3 Dipped Products PLC (DPL)
 - 12.3.1 Company Details
 - 12.3.2 High Voltage Insulating Gloves Product Offered
 - 12.3.3 Dipped Products PLC (DPL) High Voltage Insulating Gloves Sales, Revenue,

Price and Gross Margin (2017-2019)

- 12.3.4 Main Business Overview
- 12.3.5 Dipped Products PLC (DPL) News
- 12.4 YOTSUGI
 - 12.4.1 Company Details
 - 12.4.2 High Voltage Insulating Gloves Product Offered
- 12.4.3 YOTSUGI High Voltage Insulating Gloves Sales, Revenue, Price and Gross Margin (2017-2019)
 - 12.4.4 Main Business Overview
 - 12.4.5 YOTSUGI News
- 12.5 Hubbell Power Systems
 - 12.5.1 Company Details
 - 12.5.2 High Voltage Insulating Gloves Product Offered
- 12.5.3 Hubbell Power Systems High Voltage Insulating Gloves Sales, Revenue, Price and Gross Margin (2017-2019)
 - 12.5.4 Main Business Overview
 - 12.5.5 Hubbell Power Systems News
- 12.6 Regeltex
 - 12.6.1 Company Details
 - 12.6.2 High Voltage Insulating Gloves Product Offered
- 12.6.3 Regeltex High Voltage Insulating Gloves Sales, Revenue, Price and Gross

Margin (2017-2019)

- 12.6.4 Main Business Overview
- 12.6.5 Regeltex News
- 12.7 GB Industries
 - 12.7.1 Company Details
 - 12.7.2 High Voltage Insulating Gloves Product Offered
- 12.7.3 GB Industries High Voltage Insulating Gloves Sales, Revenue, Price and Gross Margin (2017-2019)
 - 12.7.4 Main Business Overview



- 12.7.5 GB Industries News
- 12.8 Biname Electroglove
 - 12.8.1 Company Details
 - 12.8.2 High Voltage Insulating Gloves Product Offered
- 12.8.3 Biname Electroglove High Voltage Insulating Gloves Sales, Revenue, Price and Gross Margin (2017-2019)
 - 12.8.4 Main Business Overview
 - 12.8.5 Biname Electroglove News
- 12.9 Protective Industrial Products (PIP)
 - 12.9.1 Company Details
 - 12.9.2 High Voltage Insulating Gloves Product Offered
 - 12.9.3 Protective Industrial Products (PIP) High Voltage Insulating Gloves Sales,

Revenue, Price and Gross Margin (2017-2019)

- 12.9.4 Main Business Overview
- 12.9.5 Protective Industrial Products (PIP) News
- 12.10 Derancourt
 - 12.10.1 Company Details
 - 12.10.2 High Voltage Insulating Gloves Product Offered
- 12.10.3 Derancourt High Voltage Insulating Gloves Sales, Revenue, Price and Gross Margin (2017-2019)
 - 12.10.4 Main Business Overview
 - 12.10.5 Derancourt News
- 12.11 Saf-T-Gard
- 12.12 Stanco Manufacturing
- 12.13 CATU
- 12.14 Secura B.C.
- 12.15 Shuangan

13 RESEARCH FINDINGS AND CONCLUSION



List Of Tables

LIST OF TABLES AND FIGURES

Figure Picture of High Voltage Insulating Gloves

Table Product Specifications of High Voltage Insulating Gloves

Figure High Voltage Insulating Gloves Report Years Considered

Figure Market Research Methodology

Figure Global High Voltage Insulating Gloves Consumption Growth Rate 2014-2024 (K Pairs)

Figure Global High Voltage Insulating Gloves Value Growth Rate 2014-2024 (\$ Millions) Table High Voltage Insulating Gloves Consumption CAGR by Region 2014-2024 (\$

Millions)

Figure Product Picture of Class 1 and Class 2

Table Major Players of Class 1 and Class 2

Figure Product Picture of Class 3 and Class 4

Table Major Players of Class 3 and Class 4

Table Global Consumption Sales by Type (2014-2019)

Table Global High Voltage Insulating Gloves Consumption Market Share by Type (2014-2019)

Figure Global High Voltage Insulating Gloves Consumption Market Share by Type (2014-2019)

Table Global High Voltage Insulating Gloves Revenue by Type (2014-2019) (\$ million)

Table Global High Voltage Insulating Gloves Value Market Share by Type (2014-2019) (\$ Millions)

Figure Global High Voltage Insulating Gloves Value Market Share by Type (2014-2019)

Table Global High Voltage Insulating Gloves Sale Price by Type (2014-2019)

Figure High Voltage Insulating Gloves Consumed in Electrical and Electronics

Figure Global High Voltage Insulating Gloves Market: Electrical and Electronics (2014-2019) (K Pairs)

Figure Global High Voltage Insulating Gloves Market: Electrical and Electronics (2014-2019) (\$ Millions)

Figure Global Electrical and Electronics YoY Growth (\$ Millions)

Figure High Voltage Insulating Gloves Consumed in Automotive Industry

Figure Global High Voltage Insulating Gloves Market: Automotive Industry (2014-2019) (K Pairs)

Figure Global High Voltage Insulating Gloves Market: Automotive Industry (2014-2019) (\$ Millions)

Figure Global Automotive Industry YoY Growth (\$ Millions)



Figure High Voltage Insulating Gloves Consumed in Public Utilities

Figure Global High Voltage Insulating Gloves Market: Public Utilities (2014-2019) (K Pairs)

Figure Global High Voltage Insulating Gloves Market: Public Utilities (2014-2019) (\$ Millions)

Figure Global Public Utilities YoY Growth (\$ Millions)

Figure High Voltage Insulating Gloves Consumed in Machinery and Equipment Figure Global High Voltage Insulating Gloves Market: Machinery and Equipment

(2014-2019) (K Pairs)

Figure Global High Voltage Insulating Gloves Market: Machinery and Equipment (2014-2019) (\$ Millions)

Figure Global Machinery and Equipment YoY Growth (\$ Millions)

Figure High Voltage Insulating Gloves Consumed in Others

Figure Global High Voltage Insulating Gloves Market: Others (2014-2019) (K Pairs)

Figure Global High Voltage Insulating Gloves Market: Others (2014-2019) (\$ Millions)

Figure Global Others YoY Growth (\$ Millions)

Table Global Consumption Sales by Application (2014-2019)

Table Global High Voltage Insulating Gloves Consumption Market Share by Application (2014-2019)

Figure Global High Voltage Insulating Gloves Consumption Market Share by Application (2014-2019)

Table Global High Voltage Insulating Gloves Value by Application (2014-2019)

Table Global High Voltage Insulating Gloves Value Market Share by Application (2014-2019)

Figure Global High Voltage Insulating Gloves Value Market Share by Application (2014-2019)

Table Global High Voltage Insulating Gloves Sale Price by Application (2014-2019)

Table Global High Voltage Insulating Gloves Sales by Players (2017-2019) (K Pairs)

Table Global High Voltage Insulating Gloves Sales Market Share by Players (2017-2019)

Figure Global High Voltage Insulating Gloves Sales Market Share by Players in 2017 Figure Global High Voltage Insulating Gloves Sales Market Share by Players in 2018 Table Global High Voltage Insulating Gloves Revenue by Players (2017-2019) (\$ Millions)

Table Global High Voltage Insulating Gloves Revenue Market Share by Players (2017-2019)

Figure Global High Voltage Insulating Gloves Revenue Market Share by Players in 2017

Figure Global High Voltage Insulating Gloves Revenue Market Share by Players in



2018

Table Global High Voltage Insulating Gloves Sale Price by Players (2017-2019)

Figure Global High Voltage Insulating Gloves Sale Price by Players in 2018

Table Global High Voltage Insulating Gloves Manufacturing Base Distribution and Sales Area by Players

Table Players High Voltage Insulating Gloves Products Offered

Table High Voltage Insulating Gloves Concentration Ratio (CR3, CR5 and CR10) (2017-2019)

Table Global High Voltage Insulating Gloves Consumption by Regions 2014-2019 (K Pairs)

Table Global High Voltage Insulating Gloves Consumption Market Share by Regions 2014-2019

Figure Global High Voltage Insulating Gloves Consumption Market Share by Regions 2014-2019

Table Global High Voltage Insulating Gloves Value by Regions 2014-2019 (\$ Millions)

Table Global High Voltage Insulating Gloves Value Market Share by Regions 2014-2019

Figure Global High Voltage Insulating Gloves Value Market Share by Regions 2014-2019

Figure Americas High Voltage Insulating Gloves Consumption 2014-2019 (K Pairs)

Figure Americas High Voltage Insulating Gloves Value 2014-2019 (\$ Millions)

Figure APAC High Voltage Insulating Gloves Consumption 2014-2019 (K Pairs)

Figure APAC High Voltage Insulating Gloves Value 2014-2019 (\$ Millions)

Figure Europe High Voltage Insulating Gloves Consumption 2014-2019 (K Pairs)

Figure Europe High Voltage Insulating Gloves Value 2014-2019 (\$ Millions)

Figure Middle East & Africa High Voltage Insulating Gloves Consumption 2014-2019 (K Pairs)

Figure Middle East & Africa High Voltage Insulating Gloves Value 2014-2019 (\$ Millions)

Table Americas High Voltage Insulating Gloves Consumption by Countries (2014-2019) (K Pairs)

Table Americas High Voltage Insulating Gloves Consumption Market Share by Countries (2014-2019)

Figure Americas High Voltage Insulating Gloves Consumption Market Share by Countries in 2018

Table Americas High Voltage Insulating Gloves Value by Countries (2014-2019) (\$ Millions)

Table Americas High Voltage Insulating Gloves Value Market Share by Countries (2014-2019)



Figure Americas High Voltage Insulating Gloves Value Market Share by Countries in 2018

Table Americas High Voltage Insulating Gloves Consumption by Type (2014-2019) (K Pairs)

Table Americas High Voltage Insulating Gloves Consumption Market Share by Type (2014-2019)

Figure Americas High Voltage Insulating Gloves Consumption Market Share by Type in 2018

Table Americas High Voltage Insulating Gloves Consumption by Application (2014-2019) (K Pairs)

Table Americas High Voltage Insulating Gloves Consumption Market Share by Application (2014-2019)

Figure Americas High Voltage Insulating Gloves Consumption Market Share by Application in 2018

Figure United States High Voltage Insulating Gloves Consumption Growth 2014-2019 (K Pairs)

Figure United States High Voltage Insulating Gloves Value Growth 2014-2019 (\$ Millions)

Figure Canada High Voltage Insulating Gloves Consumption Growth 2014-2019 (K Pairs)

Figure Canada High Voltage Insulating Gloves Value Growth 2014-2019 (\$ Millions) Figure Mexico High Voltage Insulating Gloves Consumption Growth 2014-2019 (K Pairs)

Figure Mexico High Voltage Insulating Gloves Value Growth 2014-2019 (\$ Millions)
Table APAC High Voltage Insulating Gloves Consumption by Countries (2014-2019) (K Pairs)

Table APAC High Voltage Insulating Gloves Consumption Market Share by Countries (2014-2019)

Figure APAC High Voltage Insulating Gloves Consumption Market Share by Countries in 2018

Table APAC High Voltage Insulating Gloves Value by Countries (2014-2019) (\$ Millions)

Table APAC High Voltage Insulating Gloves Value Market Share by Countries (2014-2019)

Figure APAC High Voltage Insulating Gloves Value Market Share by Countries in 2018 Table APAC High Voltage Insulating Gloves Consumption by Type (2014-2019) (K Pairs)

Table APAC High Voltage Insulating Gloves Consumption Market Share by Type (2014-2019)



Figure APAC High Voltage Insulating Gloves Consumption Market Share by Type in 2018

Table APAC High Voltage Insulating Gloves Consumption by Application (2014-2019) (K Pairs)

Table APAC High Voltage Insulating Gloves Consumption Market Share by Application (2014-2019)

Figure APAC High Voltage Insulating Gloves Consumption Market Share by Application in 2018

Figure China High Voltage Insulating Gloves Consumption Growth 2014-2019 (K Pairs)
Figure China High Voltage Insulating Gloves Value Growth 2014-2019 (\$ Millions)
Figure Japan High Voltage Insulating Gloves Consumption Growth 2014-2019 (K Pairs)
Figure Japan High Voltage Insulating Gloves Value Growth 2014-2019 (\$ Millions)
Figure Korea High Voltage Insulating Gloves Value Growth 2014-2019 (\$ Millions)

Figure Southeast Asia High Voltage Insulating Gloves Consumption Growth 2014-2019 (K Pairs)

Figure Southeast Asia High Voltage Insulating Gloves Value Growth 2014-2019 (\$ Millions)

Figure India High Voltage Insulating Gloves Consumption Growth 2014-2019 (K Pairs) Figure India High Voltage Insulating Gloves Value Growth 2014-2019 (\$ Millions) Figure Australia High Voltage Insulating Gloves Consumption Growth 2014-2019 (K Pairs)

Figure Australia High Voltage Insulating Gloves Value Growth 2014-2019 (\$ Millions) Table Europe High Voltage Insulating Gloves Consumption by Countries (2014-2019) (K Pairs)

Table Europe High Voltage Insulating Gloves Consumption Market Share by Countries (2014-2019)

Figure Europe High Voltage Insulating Gloves Consumption Market Share by Countries in 2018

Table Europe High Voltage Insulating Gloves Value by Countries (2014-2019) (\$ Millions)

Table Europe High Voltage Insulating Gloves Value Market Share by Countries (2014-2019)

Figure Europe High Voltage Insulating Gloves Value Market Share by Countries in 2018 Table Europe High Voltage Insulating Gloves Consumption by Type (2014-2019) (K Pairs)

Table Europe High Voltage Insulating Gloves Consumption Market Share by Type (2014-2019)

Figure Europe High Voltage Insulating Gloves Consumption Market Share by Type in



2018

Pairs)

Table Europe High Voltage Insulating Gloves Consumption by Application (2014-2019) (K Pairs)

Table Europe High Voltage Insulating Gloves Consumption Market Share by Application (2014-2019)

Figure Europe High Voltage Insulating Gloves Consumption Market Share by Application in 2018

Figure Germany High Voltage Insulating Gloves Consumption Growth 2014-2019 (K Pairs)

Figure Germany High Voltage Insulating Gloves Value Growth 2014-2019 (\$ Millions) Figure France High Voltage Insulating Gloves Consumption Growth 2014-2019 (K Pairs)

Figure France High Voltage Insulating Gloves Value Growth 2014-2019 (\$ Millions)
Figure UK High Voltage Insulating Gloves Consumption Growth 2014-2019 (K Pairs)
Figure UK High Voltage Insulating Gloves Value Growth 2014-2019 (\$ Millions)
Figure Italy High Voltage Insulating Gloves Consumption Growth 2014-2019 (K Pairs)
Figure Italy High Voltage Insulating Gloves Value Growth 2014-2019 (\$ Millions)
Figure Russia High Voltage Insulating Gloves Consumption Growth 2014-2019 (K

Figure Russia High Voltage Insulating Gloves Value Growth 2014-2019 (\$ Millions)
Figure Spain High Voltage Insulating Gloves Consumption Growth 2014-2019 (K Pairs)
Figure Spain High Voltage Insulating Gloves Value Growth 2014-2019 (\$ Millions)
Table Middle East & Africa High Voltage Insulating Gloves Consumption by Countries
(2014-2019) (K Pairs)

Table Middle East & Africa High Voltage Insulating Gloves Consumption Market Share by Countries (2014-2019)

Figure Middle East & Africa High Voltage Insulating Gloves Consumption Market Share by Countries in 2018

Table Middle East & Africa High Voltage Insulating Gloves Value by Countries (2014-2019) (\$ Millions)

Table Middle East & Africa High Voltage Insulating Gloves Value Market Share by Countries (2014-2019)

Figure Middle East & Africa High Voltage Insulating Gloves Value Market Share by Countries in 2018

Table Middle East & Africa High Voltage Insulating Gloves Consumption by Type (2014-2019) (K Pairs)

Table Middle East & Africa High Voltage Insulating Gloves Consumption Market Share by Type (2014-2019)

Figure Middle East & Africa High Voltage Insulating Gloves Consumption Market Share



by Type in 2018

Table Middle East & Africa High Voltage Insulating Gloves Consumption by Application (2014-2019) (K Pairs)

Table Middle East & Africa High Voltage Insulating Gloves Consumption Market Share by Application (2014-2019)

Figure Middle East & Africa High Voltage Insulating Gloves Consumption Market Share by Application in 2018

Figure Egypt High Voltage Insulating Gloves Consumption Growth 2014-2019 (K Pairs)

Figure Egypt High Voltage Insulating Gloves Value Growth 2014-2019 (\$ Millions)

Figure South Africa High Voltage Insulating Gloves Consumption Growth 2014-2019 (K Pairs)

Figure South Africa High Voltage Insulating Gloves Value Growth 2014-2019 (\$ Millions)

Figure Israel High Voltage Insulating Gloves Consumption Growth 2014-2019 (K Pairs)

Figure Israel High Voltage Insulating Gloves Value Growth 2014-2019 (\$ Millions)

Figure Turkey High Voltage Insulating Gloves Consumption Growth 2014-2019 (K Pairs)

Figure Turkey High Voltage Insulating Gloves Value Growth 2014-2019 (\$ Millions)
Figure GCC Countries High Voltage Insulating Gloves Consumption Growth 2014-2019
(K Pairs)

Figure GCC Countries High Voltage Insulating Gloves Value Growth 2014-2019 (\$ Millions)

Table High Voltage Insulating Gloves Distributors List

Table High Voltage Insulating Gloves Customer List

Figure Global High Voltage Insulating Gloves Consumption Growth Rate Forecast (2019-2024) (K Pairs)

Figure Global High Voltage Insulating Gloves Value Growth Rate Forecast (2019-2024) (\$ Millions)

Table Global High Voltage Insulating Gloves Consumption Forecast by Countries (2019-2024) (K Pairs)

Table Global High Voltage Insulating Gloves Consumption Market Forecast by Regions Table Global High Voltage Insulating Gloves Value Forecast by Countries (2019-2024) (\$ Millions)

Table Global High Voltage Insulating Gloves Value Market Share Forecast by Regions

Figure Americas High Voltage Insulating Gloves Consumption 2019-2024 (K Pairs)

Figure Americas High Voltage Insulating Gloves Value 2019-2024 (\$ Millions)

Figure APAC High Voltage Insulating Gloves Consumption 2019-2024 (K Pairs)

Figure APAC High Voltage Insulating Gloves Value 2019-2024 (\$ Millions)

Figure Europe High Voltage Insulating Gloves Consumption 2019-2024 (K Pairs)



Figure Europe High Voltage Insulating Gloves Value 2019-2024 (\$ Millions)
Figure Middle East & Africa High Voltage Insulating Gloves Consumption 2019-2024 (K Pairs)

Figure Middle East & Africa High Voltage Insulating Gloves Value 2019-2024 (\$ Millions)

Figure United States High Voltage Insulating Gloves Consumption 2019-2024 (K Pairs)

Figure United States High Voltage Insulating Gloves Value 2019-2024 (\$ Millions)

Figure Canada High Voltage Insulating Gloves Consumption 2019-2024 (K Pairs)

Figure Canada High Voltage Insulating Gloves Value 2019-2024 (\$ Millions)

Figure Mexico High Voltage Insulating Gloves Consumption 2019-2024 (K Pairs)

Figure Mexico High Voltage Insulating Gloves Value 2019-2024 (\$ Millions)

Figure Brazil High Voltage Insulating Gloves Consumption 2019-2024 (K Pairs)

Figure Brazil High Voltage Insulating Gloves Value 2019-2024 (\$ Millions)

Figure China High Voltage Insulating Gloves Consumption 2019-2024 (K Pairs)

Figure China High Voltage Insulating Gloves Value 2019-2024 (\$ Millions)

Figure Japan High Voltage Insulating Gloves Consumption 2019-2024 (K Pairs)

Figure Japan High Voltage Insulating Gloves Value 2019-2024 (\$ Millions)

Figure Korea High Voltage Insulating Gloves Consumption 2019-2024 (K Pairs)

Figure Korea High Voltage Insulating Gloves Value 2019-2024 (\$ Millions)

Figure Southeast Asia High Voltage Insulating Gloves Consumption 2019-2024 (K Pairs)

Figure Southeast Asia High Voltage Insulating Gloves Value 2019-2024 (\$ Millions)

Figure India High Voltage Insulating Gloves Consumption 2019-2024 (K Pairs)

Figure India High Voltage Insulating Gloves Value 2019-2024 (\$ Millions)

Figure Australia High Voltage Insulating Gloves Consumption 2019-2024 (K Pairs)

Figure Australia High Voltage Insulating Gloves Value 2019-2024 (\$ Millions)

Figure Germany High Voltage Insulating Gloves Consumption 2019-2024 (K Pairs)

Figure Germany High Voltage Insulating Gloves Value 2019-2024 (\$ Millions)

Figure France High Voltage Insulating Gloves Consumption 2019-2024 (K Pairs)

Figure France High Voltage Insulating Gloves Value 2019-2024 (\$ Millions)

Figure UK High Voltage Insulating Gloves Consumption 2019-2024 (K Pairs)

Figure UK High Voltage Insulating Gloves Value 2019-2024 (\$ Millions)

Figure Italy High Voltage Insulating Gloves Consumption 2019-2024 (K Pairs)

Figure Italy High Voltage Insulating Gloves Value 2019-2024 (\$ Millions)

Figure Russia High Voltage Insulating Gloves Consumption 2019-2024 (K Pairs)

Figure Russia High Voltage Insulating Gloves Value 2019-2024 (\$ Millions)

Figure Spain High Voltage Insulating Gloves Consumption 2019-2024 (K Pairs)

Figure Spain High Voltage Insulating Gloves Value 2019-2024 (\$ Millions)

Figure Egypt High Voltage Insulating Gloves Consumption 2019-2024 (K Pairs)



Figure Egypt High Voltage Insulating Gloves Value 2019-2024 (\$ Millions)

Figure South Africa High Voltage Insulating Gloves Consumption 2019-2024 (K Pairs)

Figure South Africa High Voltage Insulating Gloves Value 2019-2024 (\$ Millions)

Figure Israel High Voltage Insulating Gloves Consumption 2019-2024 (K Pairs)

Figure Israel High Voltage Insulating Gloves Value 2019-2024 (\$ Millions)

Figure Turkey High Voltage Insulating Gloves Consumption 2019-2024 (K Pairs)

Figure Turkey High Voltage Insulating Gloves Value 2019-2024 (\$ Millions)

Figure GCC Countries High Voltage Insulating Gloves Consumption 2019-2024 (K Pairs)

Figure GCC Countries High Voltage Insulating Gloves Value 2019-2024 (\$ Millions) Table Global High Voltage Insulating Gloves Consumption Forecast by Type (2019-2024) (K Pairs)

Table Global High Voltage Insulating Gloves Consumption Market Share Forecast by Type (2019-2024)

Table Global High Voltage Insulating Gloves Value Forecast by Type (2019-2024) (\$ Millions)

Table Global High Voltage Insulating Gloves Value Market Share Forecast by Type (2019-2024)

Table Global High Voltage Insulating Gloves Consumption Forecast by Application (2019-2024) (K Pairs)

Table Global High Voltage Insulating Gloves Consumption Market Share Forecast by Application (2019-2024)

Table Global High Voltage Insulating Gloves Value Forecast by Application (2019-2024) (\$ Millions)

Table Global High Voltage Insulating Gloves Value Market Share Forecast by Application (2019-2024)

Table Honeywell Safety Basic Information, Manufacturing Base, Sales Area and Its Competitors

Table Honeywell Safety High Voltage Insulating Gloves Sales, Revenue, Price and Gross Margin (2017-2019)

Figure Honeywell Safety High Voltage Insulating Gloves Market Share (2017-2019) Table Ansell Basic Information, Manufacturing Base, Sales Area and Its Competitors Table Ansell High Voltage Insulating Gloves Sales, Revenue, Price and Gross Margin (2017-2019)

Figure Ansell High Voltage Insulating Gloves Market Share (2017-2019)

Table Dipped Products PLC (DPL) Basic Information, Manufacturing Base, Sales Area and Its Competitors

Table Dipped Products PLC (DPL) High Voltage Insulating Gloves Sales, Revenue, Price and Gross Margin (2017-2019)



Figure Dipped Products PLC (DPL) High Voltage Insulating Gloves Market Share (2017-2019)

Table YOTSUGI Basic Information, Manufacturing Base, Sales Area and Its Competitors

Table YOTSUGI High Voltage Insulating Gloves Sales, Revenue, Price and Gross Margin (2017-2019)

Figure YOTSUGI High Voltage Insulating Gloves Market Share (2017-2019)

Table Hubbell Power Systems Basic Information, Manufacturing Base, Sales Area and Its Competitors

Table Hubbell Power Systems High Voltage Insulating Gloves Sales, Revenue, Price and Gross Margin (2017-2019)

Figure Hubbell Power Systems High Voltage Insulating Gloves Market Share (2017-2019)

Table Regeltex Basic Information, Manufacturing Base, Sales Area and Its Competitors Table Regeltex High Voltage Insulating Gloves Sales, Revenue, Price and Gross Margin (2017-2019)

Figure Regeltex High Voltage Insulating Gloves Market Share (2017-2019)
Table GB Industries Basic Information, Manufacturing Base, Sales Area and Its
Competitors

Table GB Industries High Voltage Insulating Gloves Sales, Revenue, Price and Gross Margin (2017-2019)

Figure GB Industries High Voltage Insulating Gloves Market Share (2017-2019)

Table Biname Electroglove Basic Information, Manufacturing Base, Sales Area and Its Competitors

Table Biname Electroglove High Voltage Insulating Gloves Sales, Revenue, Price and Gross Margin (2017-2019)

Figure Biname Electroglove High Voltage Insulating Gloves Market Share (2017-2019) Table Protective Industrial Products (PIP) Basic Information, Manufacturing Base, Sales Area and Its Competitors

Table Protective Industrial Products (PIP) High Voltage Insulating Gloves Sales, Revenue, Price and Gross Margin (2017-2019)

Figure Protective Industrial Products (PIP) High Voltage Insulating Gloves Market Share (2017-2019)

Table Derancourt Basic Information, Manufacturing Base, Sales Area and Its Competitors

Table Derancourt High Voltage Insulating Gloves Sales, Revenue, Price and Gross Margin (2017-2019)

Figure Derancourt High Voltage Insulating Gloves Market Share (2017-2019) Table Saf-T-Gard Basic Information, Manufacturing Base, Sales Area and Its



Competitors

Table Stanco Manufacturing Basic Information, Manufacturing Base, Sales Area and Its Competitors

Table CATU Basic Information, Manufacturing Base, Sales Area and Its Competitors Table Secura B.C. Basic Information, Manufacturing Base, Sales Area and Its Competitors

Table Shuangan Basic Information, Manufacturing Base, Sales Area and Its Competitors



I would like to order

Product name: Global High Voltage Insulating Gloves Market Growth 2019-2024

Product link: https://marketpublishers.com/r/GF9124CC510EN.html

Price: US\$ 3,660.00 (Single User License / Electronic Delivery)

If you want to order Corporate License or Hard Copy, please, contact our Customer

Service:

info@marketpublishers.com

Payment

First name:

To pay by Credit Card (Visa, MasterCard, American Express, PayPal), please, click button on product page https://marketpublishers.com/r/GF9124CC510EN.html

To pay by Wire Transfer, please, fill in your contact details in the form below:

Last name:	
Email:	
Company:	
Address:	
City:	
Zip code:	
Country:	
Tel:	
Fax:	
Your message:	
	**All fields are required
	Custumer signature

Please, note that by ordering from marketpublishers.com you are agreeing to our Terms & Conditions at https://marketpublishers.com/docs/terms.html

To place an order via fax simply print this form, fill in the information below and fax the completed form to +44 20 7900 3970