

Global High Temperature Bearing Steel Market Growth 2023-2029

https://marketpublishers.com/r/GBB06CD7F9D0EN.html

Date: January 2023

Pages: 121

Price: US\$ 3,660.00 (Single User License)

ID: GBB06CD7F9D0EN

Abstracts

The report requires updating with new data and is sent in 48 hours after order is placed.

Bearing steel is one kind of special steel with features of high wear resistance and rolling fatigue strength.

LPI (LP Information)' newest research report, the "High Temperature Bearing Steel Industry Forecast" looks at past sales and reviews total world High Temperature Bearing Steel sales in 2022, providing a comprehensive analysis by region and market sector of projected High Temperature Bearing Steel sales for 2023 through 2029. With High Temperature Bearing Steel sales broken down by region, market sector and subsector, this report provides a detailed analysis in US\$ millions of the world High Temperature Bearing Steel industry.

This Insight Report provides a comprehensive analysis of the global High Temperature Bearing Steel landscape and highlights key trends related to product segmentation, company formation, revenue, and market share, latest development, and M&A activity. This report also analyzes the strategies of leading global companies with a focus on High Temperature Bearing Steel portfolios and capabilities, market entry strategies, market positions, and geographic footprints, to better understand these firms' unique position in an accelerating global High Temperature Bearing Steel market.

This Insight Report evaluates the key market trends, drivers, and affecting factors shaping the global outlook for High Temperature Bearing Steel and breaks down the forecast by type, by application, geography, and market size to highlight emerging pockets of opportunity. With a transparent methodology based on hundreds of bottom-up qualitative and quantitative market inputs, this study forecast offers a highly nuanced



view of the current state and future trajectory in the global High Temperature Bearing Steel.

The global High Temperature Bearing Steel market size is projected to grow from US\$ million in 2022 to US\$ million in 2029; it is expected to grow at a CAGR of % from 2023 to 2029.

United States market for High Temperature Bearing Steel is estimated to increase from US\$ million in 2022 to US\$ million by 2029, at a CAGR of % from 2023 through 2029.

China market for High Temperature Bearing Steel is estimated to increase from US\$ million in 2022 to US\$ million by 2029, at a CAGR of % from 2023 through 2029.

Europe market for High Temperature Bearing Steel is estimated to increase from US\$ million in 2022 to US\$ million by 2029, at a CAGR of % from 2023 through 2029.

Global key High Temperature Bearing Steel players cover CITIC Steel, Nippon Steel, Sanyo Special Steel, Saarstahl, POSCO, Dongbei Special Steel, JFE Steel, Kobe Steel and SeAH, etc. In terms of revenue, the global two largest companies occupied for a share nearly % in 2022.

This report presents a comprehensive overview, market shares, and growth opportunities of High Temperature Bearing Steel market by product type, application, key manufacturers and key regions and countries.

Market Segmentation:

Segmentation by type

High-carbon Chromium Bearing Steel


Carburizing Bearing Steel

Others

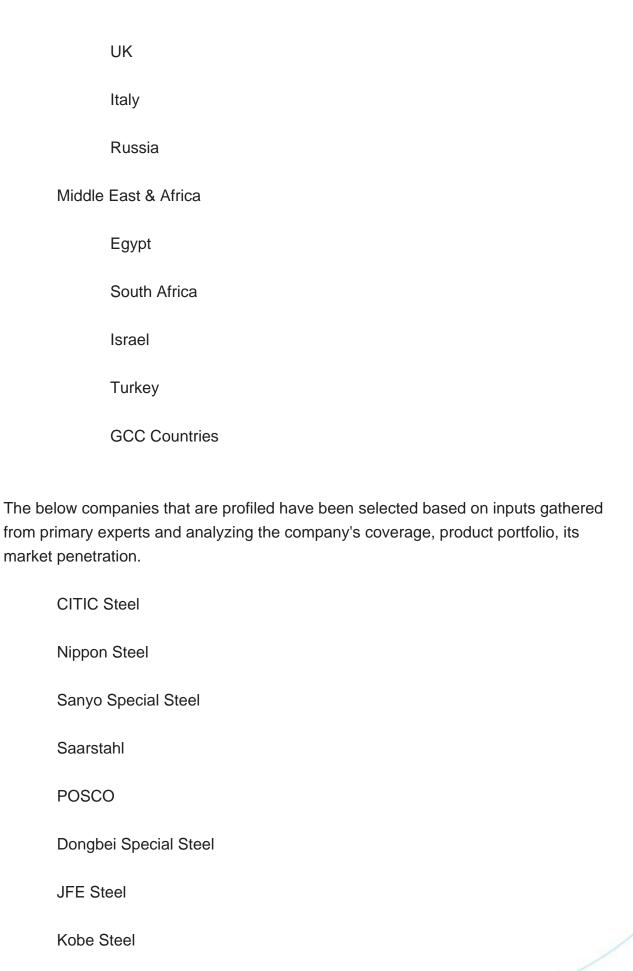
Segmentation by application

Bearing Rings

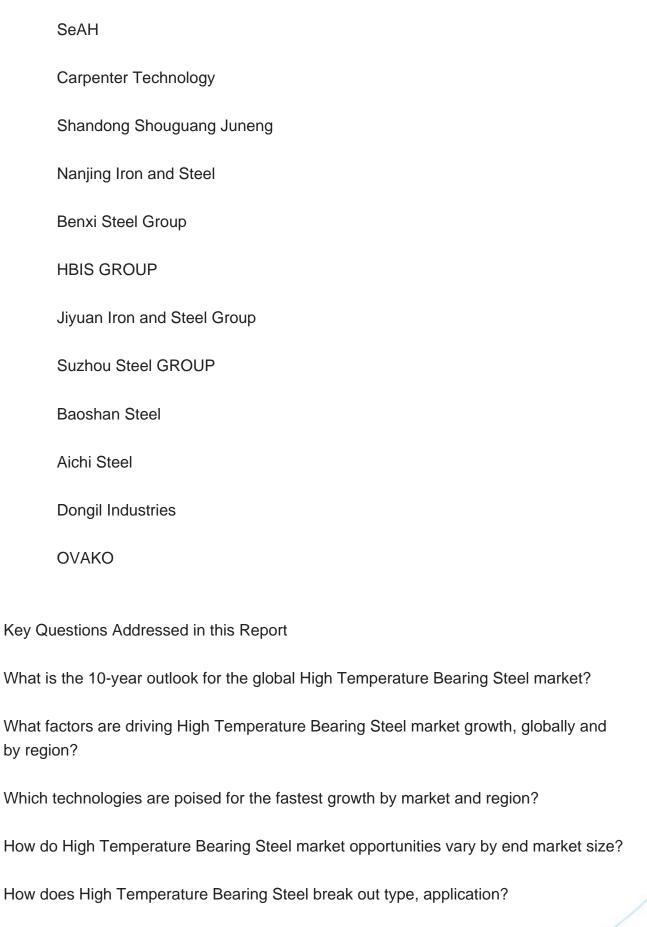














What are the influences of COVID-19 and Russia-Ukraine war?



Contents

1 SCOPE OF THE REPORT

- 1.1 Market Introduction
- 1.2 Years Considered
- 1.3 Research Objectives
- 1.4 Market Research Methodology
- 1.5 Research Process and Data Source
- 1.6 Economic Indicators
- 1.7 Currency Considered
- 1.8 Market Estimation Caveats

2 EXECUTIVE SUMMARY

- 2.1 World Market Overview
 - 2.1.1 Global High Temperature Bearing Steel Annual Sales 2018-2029
- 2.1.2 World Current & Future Analysis for High Temperature Bearing Steel by Geographic Region, 2018, 2022 & 2029
- 2.1.3 World Current & Future Analysis for High Temperature Bearing Steel by Country/Region, 2018, 2022 & 2029
- 2.2 High Temperature Bearing Steel Segment by Type
 - 2.2.1 High-carbon Chromium Bearing Steel
 - 2.2.2 Carburizing Bearing Steel
 - 2.2.3 Others
- 2.3 High Temperature Bearing Steel Sales by Type
- 2.3.1 Global High Temperature Bearing Steel Sales Market Share by Type (2018-2023)
- 2.3.2 Global High Temperature Bearing Steel Revenue and Market Share by Type (2018-2023)
- 2.3.3 Global High Temperature Bearing Steel Sale Price by Type (2018-2023)
- 2.4 High Temperature Bearing Steel Segment by Application
 - 2.4.1 Bearing Rings
 - 2.4.2 Rolling Body
 - 2.4.3 Cage
 - 2.4.4 Others
- 2.5 High Temperature Bearing Steel Sales by Application
- 2.5.1 Global High Temperature Bearing Steel Sale Market Share by Application (2018-2023)



- 2.5.2 Global High Temperature Bearing Steel Revenue and Market Share by Application (2018-2023)
- 2.5.3 Global High Temperature Bearing Steel Sale Price by Application (2018-2023)

3 GLOBAL HIGH TEMPERATURE BEARING STEEL BY COMPANY

- 3.1 Global High Temperature Bearing Steel Breakdown Data by Company
 - 3.1.1 Global High Temperature Bearing Steel Annual Sales by Company (2018-2023)
- 3.1.2 Global High Temperature Bearing Steel Sales Market Share by Company (2018-2023)
- 3.2 Global High Temperature Bearing Steel Annual Revenue by Company (2018-2023)
- 3.2.1 Global High Temperature Bearing Steel Revenue by Company (2018-2023)
- 3.2.2 Global High Temperature Bearing Steel Revenue Market Share by Company (2018-2023)
- 3.3 Global High Temperature Bearing Steel Sale Price by Company
- 3.4 Key Manufacturers High Temperature Bearing Steel Producing Area Distribution, Sales Area, Product Type
- 3.4.1 Key Manufacturers High Temperature Bearing Steel Product Location Distribution
 - 3.4.2 Players High Temperature Bearing Steel Products Offered
- 3.5 Market Concentration Rate Analysis
 - 3.5.1 Competition Landscape Analysis
- 3.5.2 Concentration Ratio (CR3, CR5 and CR10) & (2018-2023)
- 3.6 New Products and Potential Entrants
- 3.7 Mergers & Acquisitions, Expansion

4 WORLD HISTORIC REVIEW FOR HIGH TEMPERATURE BEARING STEEL BY GEOGRAPHIC REGION

- 4.1 World Historic High Temperature Bearing Steel Market Size by Geographic Region (2018-2023)
- 4.1.1 Global High Temperature Bearing Steel Annual Sales by Geographic Region (2018-2023)
- 4.1.2 Global High Temperature Bearing Steel Annual Revenue by Geographic Region (2018-2023)
- 4.2 World Historic High Temperature Bearing Steel Market Size by Country/Region (2018-2023)
- 4.2.1 Global High Temperature Bearing Steel Annual Sales by Country/Region (2018-2023)



- 4.2.2 Global High Temperature Bearing Steel Annual Revenue by Country/Region (2018-2023)
- 4.3 Americas High Temperature Bearing Steel Sales Growth
- 4.4 APAC High Temperature Bearing Steel Sales Growth
- 4.5 Europe High Temperature Bearing Steel Sales Growth
- 4.6 Middle East & Africa High Temperature Bearing Steel Sales Growth

5 AMERICAS

- 5.1 Americas High Temperature Bearing Steel Sales by Country
- 5.1.1 Americas High Temperature Bearing Steel Sales by Country (2018-2023)
- 5.1.2 Americas High Temperature Bearing Steel Revenue by Country (2018-2023)
- 5.2 Americas High Temperature Bearing Steel Sales by Type
- 5.3 Americas High Temperature Bearing Steel Sales by Application
- 5.4 United States
- 5.5 Canada
- 5.6 Mexico
- 5.7 Brazil

6 APAC

- 6.1 APAC High Temperature Bearing Steel Sales by Region
- 6.1.1 APAC High Temperature Bearing Steel Sales by Region (2018-2023)
- 6.1.2 APAC High Temperature Bearing Steel Revenue by Region (2018-2023)
- 6.2 APAC High Temperature Bearing Steel Sales by Type
- 6.3 APAC High Temperature Bearing Steel Sales by Application
- 6.4 China
- 6.5 Japan
- 6.6 South Korea
- 6.7 Southeast Asia
- 6.8 India
- 6.9 Australia
- 6.10 China Taiwan

7 EUROPE

- 7.1 Europe High Temperature Bearing Steel by Country
 - 7.1.1 Europe High Temperature Bearing Steel Sales by Country (2018-2023)
 - 7.1.2 Europe High Temperature Bearing Steel Revenue by Country (2018-2023)



- 7.2 Europe High Temperature Bearing Steel Sales by Type
- 7.3 Europe High Temperature Bearing Steel Sales by Application
- 7.4 Germany
- 7.5 France
- 7.6 UK
- 7.7 Italy
- 7.8 Russia

8 MIDDLE EAST & AFRICA

- 8.1 Middle East & Africa High Temperature Bearing Steel by Country
- 8.1.1 Middle East & Africa High Temperature Bearing Steel Sales by Country (2018-2023)
- 8.1.2 Middle East & Africa High Temperature Bearing Steel Revenue by Country (2018-2023)
- 8.2 Middle East & Africa High Temperature Bearing Steel Sales by Type
- 8.3 Middle East & Africa High Temperature Bearing Steel Sales by Application
- 8.4 Egypt
- 8.5 South Africa
- 8.6 Israel
- 8.7 Turkey
- 8.8 GCC Countries

9 MARKET DRIVERS, CHALLENGES AND TRENDS

- 9.1 Market Drivers & Growth Opportunities
- 9.2 Market Challenges & Risks
- 9.3 Industry Trends

10 MANUFACTURING COST STRUCTURE ANALYSIS

- 10.1 Raw Material and Suppliers
- 10.2 Manufacturing Cost Structure Analysis of High Temperature Bearing Steel
- 10.3 Manufacturing Process Analysis of High Temperature Bearing Steel
- 10.4 Industry Chain Structure of High Temperature Bearing Steel

11 MARKETING, DISTRIBUTORS AND CUSTOMER

11.1 Sales Channel



- 11.1.1 Direct Channels
- 11.1.2 Indirect Channels
- 11.2 High Temperature Bearing Steel Distributors
- 11.3 High Temperature Bearing Steel Customer

12 WORLD FORECAST REVIEW FOR HIGH TEMPERATURE BEARING STEEL BY GEOGRAPHIC REGION

- 12.1 Global High Temperature Bearing Steel Market Size Forecast by Region
- 12.1.1 Global High Temperature Bearing Steel Forecast by Region (2024-2029)
- 12.1.2 Global High Temperature Bearing Steel Annual Revenue Forecast by Region (2024-2029)
- 12.2 Americas Forecast by Country
- 12.3 APAC Forecast by Region
- 12.4 Europe Forecast by Country
- 12.5 Middle East & Africa Forecast by Country
- 12.6 Global High Temperature Bearing Steel Forecast by Type
- 12.7 Global High Temperature Bearing Steel Forecast by Application

13 KEY PLAYERS ANALYSIS

- 13.1 CITIC Steel
 - 13.1.1 CITIC Steel Company Information
- 13.1.2 CITIC Steel High Temperature Bearing Steel Product Portfolios and Specifications
- 13.1.3 CITIC Steel High Temperature Bearing Steel Sales, Revenue, Price and Gross Margin (2018-2023)
 - 13.1.4 CITIC Steel Main Business Overview
 - 13.1.5 CITIC Steel Latest Developments
- 13.2 Nippon Steel
 - 13.2.1 Nippon Steel Company Information
- 13.2.2 Nippon Steel High Temperature Bearing Steel Product Portfolios and Specifications
- 13.2.3 Nippon Steel High Temperature Bearing Steel Sales, Revenue, Price and Gross Margin (2018-2023)
 - 13.2.4 Nippon Steel Main Business Overview
 - 13.2.5 Nippon Steel Latest Developments
- 13.3 Sanyo Special Steel
- 13.3.1 Sanyo Special Steel Company Information



- 13.3.2 Sanyo Special Steel High Temperature Bearing Steel Product Portfolios and Specifications
- 13.3.3 Sanyo Special Steel High Temperature Bearing Steel Sales, Revenue, Price and Gross Margin (2018-2023)
 - 13.3.4 Sanyo Special Steel Main Business Overview
 - 13.3.5 Sanyo Special Steel Latest Developments
- 13.4 Saarstahl
- 13.4.1 Saarstahl Company Information
- 13.4.2 Saarstahl High Temperature Bearing Steel Product Portfolios and Specifications
- 13.4.3 Saarstahl High Temperature Bearing Steel Sales, Revenue, Price and Gross Margin (2018-2023)
 - 13.4.4 Saarstahl Main Business Overview
 - 13.4.5 Saarstahl Latest Developments
- **13.5 POSCO**
 - 13.5.1 POSCO Company Information
 - 13.5.2 POSCO High Temperature Bearing Steel Product Portfolios and Specifications
- 13.5.3 POSCO High Temperature Bearing Steel Sales, Revenue, Price and Gross Margin (2018-2023)
 - 13.5.4 POSCO Main Business Overview
 - 13.5.5 POSCO Latest Developments
- 13.6 Dongbei Special Steel
 - 13.6.1 Dongbei Special Steel Company Information
- 13.6.2 Dongbei Special Steel High Temperature Bearing Steel Product Portfolios and Specifications
- 13.6.3 Dongbei Special Steel High Temperature Bearing Steel Sales, Revenue, Price and Gross Margin (2018-2023)
 - 13.6.4 Dongbei Special Steel Main Business Overview
 - 13.6.5 Dongbei Special Steel Latest Developments
- 13.7 JFE Steel
 - 13.7.1 JFE Steel Company Information
- 13.7.2 JFE Steel High Temperature Bearing Steel Product Portfolios and Specifications
- 13.7.3 JFE Steel High Temperature Bearing Steel Sales, Revenue, Price and Gross Margin (2018-2023)
 - 13.7.4 JFE Steel Main Business Overview
 - 13.7.5 JFE Steel Latest Developments
- 13.8 Kobe Steel
- 13.8.1 Kobe Steel Company Information



- 13.8.2 Kobe Steel High Temperature Bearing Steel Product Portfolios and Specifications
- 13.8.3 Kobe Steel High Temperature Bearing Steel Sales, Revenue, Price and Gross Margin (2018-2023)
 - 13.8.4 Kobe Steel Main Business Overview
 - 13.8.5 Kobe Steel Latest Developments
- 13.9 SeAH
 - 13.9.1 SeAH Company Information
 - 13.9.2 SeAH High Temperature Bearing Steel Product Portfolios and Specifications
- 13.9.3 SeAH High Temperature Bearing Steel Sales, Revenue, Price and Gross Margin (2018-2023)
 - 13.9.4 SeAH Main Business Overview
 - 13.9.5 SeAH Latest Developments
- 13.10 Carpenter Technology
- 13.10.1 Carpenter Technology Company Information
- 13.10.2 Carpenter Technology High Temperature Bearing Steel Product Portfolios and Specifications
- 13.10.3 Carpenter Technology High Temperature Bearing Steel Sales, Revenue, Price and Gross Margin (2018-2023)
 - 13.10.4 Carpenter Technology Main Business Overview
 - 13.10.5 Carpenter Technology Latest Developments
- 13.11 Shandong Shouguang Juneng
 - 13.11.1 Shandong Shouguang Juneng Company Information
- 13.11.2 Shandong Shouguang Juneng High Temperature Bearing Steel Product Portfolios and Specifications
- 13.11.3 Shandong Shouguang Juneng High Temperature Bearing Steel Sales,
- Revenue, Price and Gross Margin (2018-2023)
- 13.11.4 Shandong Shouguang Juneng Main Business Overview
- 13.11.5 Shandong Shouguang Juneng Latest Developments
- 13.12 Nanjing Iron and Steel
 - 13.12.1 Nanjing Iron and Steel Company Information
- 13.12.2 Nanjing Iron and Steel High Temperature Bearing Steel Product Portfolios and Specifications
- 13.12.3 Nanjing Iron and Steel High Temperature Bearing Steel Sales, Revenue, Price and Gross Margin (2018-2023)
 - 13.12.4 Nanjing Iron and Steel Main Business Overview
 - 13.12.5 Nanjing Iron and Steel Latest Developments
- 13.13 Benxi Steel Group
- 13.13.1 Benxi Steel Group Company Information



- 13.13.2 Benxi Steel Group High Temperature Bearing Steel Product Portfolios and Specifications
- 13.13.3 Benxi Steel Group High Temperature Bearing Steel Sales, Revenue, Price and Gross Margin (2018-2023)
 - 13.13.4 Benxi Steel Group Main Business Overview
 - 13.13.5 Benxi Steel Group Latest Developments
- 13.14 HBIS GROUP
 - 13.14.1 HBIS GROUP Company Information
- 13.14.2 HBIS GROUP High Temperature Bearing Steel Product Portfolios and Specifications
- 13.14.3 HBIS GROUP High Temperature Bearing Steel Sales, Revenue, Price and Gross Margin (2018-2023)
 - 13.14.4 HBIS GROUP Main Business Overview
 - 13.14.5 HBIS GROUP Latest Developments
- 13.15 Jiyuan Iron and Steel Group
 - 13.15.1 Jiyuan Iron and Steel Group Company Information
- 13.15.2 Jiyuan Iron and Steel Group High Temperature Bearing Steel Product Portfolios and Specifications
- 13.15.3 Jiyuan Iron and Steel Group High Temperature Bearing Steel Sales, Revenue, Price and Gross Margin (2018-2023)
 - 13.15.4 Jiyuan Iron and Steel Group Main Business Overview
- 13.15.5 Jiyuan Iron and Steel Group Latest Developments
- 13.16 Suzhou Steel GROUP
 - 13.16.1 Suzhou Steel GROUP Company Information
- 13.16.2 Suzhou Steel GROUP High Temperature Bearing Steel Product Portfolios and Specifications
- 13.16.3 Suzhou Steel GROUP High Temperature Bearing Steel Sales, Revenue, Price and Gross Margin (2018-2023)
 - 13.16.4 Suzhou Steel GROUP Main Business Overview
 - 13.16.5 Suzhou Steel GROUP Latest Developments
- 13.17 Baoshan Steel
 - 13.17.1 Baoshan Steel Company Information
- 13.17.2 Baoshan Steel High Temperature Bearing Steel Product Portfolios and Specifications
- 13.17.3 Baoshan Steel High Temperature Bearing Steel Sales, Revenue, Price and Gross Margin (2018-2023)
 - 13.17.4 Baoshan Steel Main Business Overview
 - 13.17.5 Baoshan Steel Latest Developments
- 13.18 Aichi Steel



- 13.18.1 Aichi Steel Company Information
- 13.18.2 Aichi Steel High Temperature Bearing Steel Product Portfolios and Specifications
- 13.18.3 Aichi Steel High Temperature Bearing Steel Sales, Revenue, Price and Gross Margin (2018-2023)
 - 13.18.4 Aichi Steel Main Business Overview
 - 13.18.5 Aichi Steel Latest Developments
- 13.19 Dongil Industries
 - 13.19.1 Dongil Industries Company Information
- 13.19.2 Dongil Industries High Temperature Bearing Steel Product Portfolios and Specifications
- 13.19.3 Dongil Industries High Temperature Bearing Steel Sales, Revenue, Price and Gross Margin (2018-2023)
 - 13.19.4 Dongil Industries Main Business Overview
 - 13.19.5 Dongil Industries Latest Developments
- 13.20 OVAKO
 - 13.20.1 OVAKO Company Information
 - 13.20.2 OVAKO High Temperature Bearing Steel Product Portfolios and Specifications
- 13.20.3 OVAKO High Temperature Bearing Steel Sales, Revenue, Price and Gross Margin (2018-2023)
- 13.20.4 OVAKO Main Business Overview
- 13.20.5 OVAKO Latest Developments

14 RESEARCH FINDINGS AND CONCLUSION



List Of Tables

LIST OF TABLES

- Table 1. High Temperature Bearing Steel Annual Sales CAGR by Geographic Region (2018, 2022 & 2029) & (\$ millions)
- Table 2. High Temperature Bearing Steel Annual Sales CAGR by Country/Region (2018, 2022 & 2029) & (\$ millions)
- Table 3. Major Players of High-carbon Chromium Bearing Steel
- Table 4. Major Players of Carburizing Bearing Steel
- Table 5. Major Players of Others
- Table 6. Global High Temperature Bearing Steel Sales by Type (2018-2023) & (Tons)
- Table 7. Global High Temperature Bearing Steel Sales Market Share by Type (2018-2023)
- Table 8. Global High Temperature Bearing Steel Revenue by Type (2018-2023) & (\$ million)
- Table 9. Global High Temperature Bearing Steel Revenue Market Share by Type (2018-2023)
- Table 10. Global High Temperature Bearing Steel Sale Price by Type (2018-2023) & (US\$/Ton)
- Table 11. Global High Temperature Bearing Steel Sales by Application (2018-2023) & (Tons)
- Table 12. Global High Temperature Bearing Steel Sales Market Share by Application (2018-2023)
- Table 13. Global High Temperature Bearing Steel Revenue by Application (2018-2023)
- Table 14. Global High Temperature Bearing Steel Revenue Market Share by Application (2018-2023)
- Table 15. Global High Temperature Bearing Steel Sale Price by Application (2018-2023) & (US\$/Ton)
- Table 16. Global High Temperature Bearing Steel Sales by Company (2018-2023) & (Tons)
- Table 17. Global High Temperature Bearing Steel Sales Market Share by Company (2018-2023)
- Table 18. Global High Temperature Bearing Steel Revenue by Company (2018-2023) (\$ Millions)
- Table 19. Global High Temperature Bearing Steel Revenue Market Share by Company (2018-2023)
- Table 20. Global High Temperature Bearing Steel Sale Price by Company (2018-2023) & (US\$/Ton)



- Table 21. Key Manufacturers High Temperature Bearing Steel Producing Area Distribution and Sales Area
- Table 22. Players High Temperature Bearing Steel Products Offered
- Table 23. High Temperature Bearing Steel Concentration Ratio (CR3, CR5 and CR10) & (2018-2023)
- Table 24. New Products and Potential Entrants
- Table 25. Mergers & Acquisitions, Expansion
- Table 26. Global High Temperature Bearing Steel Sales by Geographic Region (2018-2023) & (Tons)
- Table 27. Global High Temperature Bearing Steel Sales Market Share Geographic Region (2018-2023)
- Table 28. Global High Temperature Bearing Steel Revenue by Geographic Region (2018-2023) & (\$ millions)
- Table 29. Global High Temperature Bearing Steel Revenue Market Share by Geographic Region (2018-2023)
- Table 30. Global High Temperature Bearing Steel Sales by Country/Region (2018-2023) & (Tons)
- Table 31. Global High Temperature Bearing Steel Sales Market Share by Country/Region (2018-2023)
- Table 32. Global High Temperature Bearing Steel Revenue by Country/Region (2018-2023) & (\$ millions)
- Table 33. Global High Temperature Bearing Steel Revenue Market Share by Country/Region (2018-2023)
- Table 34. Americas High Temperature Bearing Steel Sales by Country (2018-2023) & (Tons)
- Table 35. Americas High Temperature Bearing Steel Sales Market Share by Country (2018-2023)
- Table 36. Americas High Temperature Bearing Steel Revenue by Country (2018-2023) & (\$ Millions)
- Table 37. Americas High Temperature Bearing Steel Revenue Market Share by Country (2018-2023)
- Table 38. Americas High Temperature Bearing Steel Sales by Type (2018-2023) & (Tons)
- Table 39. Americas High Temperature Bearing Steel Sales by Application (2018-2023) & (Tons)
- Table 40. APAC High Temperature Bearing Steel Sales by Region (2018-2023) & (Tons)
- Table 41. APAC High Temperature Bearing Steel Sales Market Share by Region (2018-2023)



- Table 42. APAC High Temperature Bearing Steel Revenue by Region (2018-2023) & (\$ Millions)
- Table 43. APAC High Temperature Bearing Steel Revenue Market Share by Region (2018-2023)
- Table 44. APAC High Temperature Bearing Steel Sales by Type (2018-2023) & (Tons)
- Table 45. APAC High Temperature Bearing Steel Sales by Application (2018-2023) & (Tons)
- Table 46. Europe High Temperature Bearing Steel Sales by Country (2018-2023) & (Tons)
- Table 47. Europe High Temperature Bearing Steel Sales Market Share by Country (2018-2023)
- Table 48. Europe High Temperature Bearing Steel Revenue by Country (2018-2023) & (\$ Millions)
- Table 49. Europe High Temperature Bearing Steel Revenue Market Share by Country (2018-2023)
- Table 50. Europe High Temperature Bearing Steel Sales by Type (2018-2023) & (Tons)
- Table 51. Europe High Temperature Bearing Steel Sales by Application (2018-2023) & (Tons)
- Table 52. Middle East & Africa High Temperature Bearing Steel Sales by Country (2018-2023) & (Tons)
- Table 53. Middle East & Africa High Temperature Bearing Steel Sales Market Share by Country (2018-2023)
- Table 54. Middle East & Africa High Temperature Bearing Steel Revenue by Country (2018-2023) & (\$ Millions)
- Table 55. Middle East & Africa High Temperature Bearing Steel Revenue Market Share by Country (2018-2023)
- Table 56. Middle East & Africa High Temperature Bearing Steel Sales by Type (2018-2023) & (Tons)
- Table 57. Middle East & Africa High Temperature Bearing Steel Sales by Application (2018-2023) & (Tons)
- Table 58. Key Market Drivers & Growth Opportunities of High Temperature Bearing Steel
- Table 59. Key Market Challenges & Risks of High Temperature Bearing Steel
- Table 60. Key Industry Trends of High Temperature Bearing Steel
- Table 61. High Temperature Bearing Steel Raw Material
- Table 62. Key Suppliers of Raw Materials
- Table 63. High Temperature Bearing Steel Distributors List
- Table 64. High Temperature Bearing Steel Customer List
- Table 65. Global High Temperature Bearing Steel Sales Forecast by Region



(2024-2029) & (Tons)

Table 66. Global High Temperature Bearing Steel Revenue Forecast by Region (2024-2029) & (\$ millions)

Table 67. Americas High Temperature Bearing Steel Sales Forecast by Country (2024-2029) & (Tons)

Table 68. Americas High Temperature Bearing Steel Revenue Forecast by Country (2024-2029) & (\$ millions)

Table 69. APAC High Temperature Bearing Steel Sales Forecast by Region (2024-2029) & (Tons)

Table 70. APAC High Temperature Bearing Steel Revenue Forecast by Region (2024-2029) & (\$ millions)

Table 71. Europe High Temperature Bearing Steel Sales Forecast by Country (2024-2029) & (Tons)

Table 72. Europe High Temperature Bearing Steel Revenue Forecast by Country (2024-2029) & (\$ millions)

Table 73. Middle East & Africa High Temperature Bearing Steel Sales Forecast by Country (2024-2029) & (Tons)

Table 74. Middle East & Africa High Temperature Bearing Steel Revenue Forecast by Country (2024-2029) & (\$ millions)

Table 75. Global High Temperature Bearing Steel Sales Forecast by Type (2024-2029) & (Tons)

Table 76. Global High Temperature Bearing Steel Revenue Forecast by Type (2024-2029) & (\$ Millions)

Table 77. Global High Temperature Bearing Steel Sales Forecast by Application (2024-2029) & (Tons)

Table 78. Global High Temperature Bearing Steel Revenue Forecast by Application (2024-2029) & (\$ Millions)

Table 79. CITIC Steel Basic Information, High Temperature Bearing Steel Manufacturing Base, Sales Area and Its Competitors

Table 80. CITIC Steel High Temperature Bearing Steel Product Portfolios and Specifications

Table 81. CITIC Steel High Temperature Bearing Steel Sales (Tons), Revenue (\$ Million), Price (US\$/Ton) and Gross Margin (2018-2023)

Table 82. CITIC Steel Main Business

Table 83. CITIC Steel Latest Developments

Table 84. Nippon Steel Basic Information, High Temperature Bearing Steel Manufacturing Base, Sales Area and Its Competitors

Table 85. Nippon Steel High Temperature Bearing Steel Product Portfolios and Specifications



Table 86. Nippon Steel High Temperature Bearing Steel Sales (Tons), Revenue (\$ Million), Price (US\$/Ton) and Gross Margin (2018-2023)

Table 87. Nippon Steel Main Business

Table 88. Nippon Steel Latest Developments

Table 89. Sanyo Special Steel Basic Information, High Temperature Bearing Steel Manufacturing Base, Sales Area and Its Competitors

Table 90. Sanyo Special Steel High Temperature Bearing Steel Product Portfolios and Specifications

Table 91. Sanyo Special Steel High Temperature Bearing Steel Sales (Tons), Revenue (\$ Million), Price (US\$/Ton) and Gross Margin (2018-2023)

Table 92. Sanyo Special Steel Main Business

Table 93. Sanyo Special Steel Latest Developments

Table 94. Saarstahl Basic Information, High Temperature Bearing Steel Manufacturing Base, Sales Area and Its Competitors

Table 95. Saarstahl High Temperature Bearing Steel Product Portfolios and Specifications

Table 96. Saarstahl High Temperature Bearing Steel Sales (Tons), Revenue (\$ Million), Price (US\$/Ton) and Gross Margin (2018-2023)

Table 97. Saarstahl Main Business

Table 98. Saarstahl Latest Developments

Table 99. POSCO Basic Information, High Temperature Bearing Steel Manufacturing

Base, Sales Area and Its Competitors

Table 100. POSCO High Temperature Bearing Steel Product Portfolios and Specifications

Table 101. POSCO High Temperature Bearing Steel Sales (Tons), Revenue (\$ Million), Price (US\$/Ton) and Gross Margin (2018-2023)

Table 102. POSCO Main Business

Table 103. POSCO Latest Developments

Table 104. Dongbei Special Steel Basic Information, High Temperature Bearing Steel Manufacturing Base, Sales Area and Its Competitors

Table 105. Dongbei Special Steel High Temperature Bearing Steel Product Portfolios and Specifications

Table 106. Dongbei Special Steel High Temperature Bearing Steel Sales (Tons),

Revenue (\$ Million), Price (US\$/Ton) and Gross Margin (2018-2023)

Table 107. Dongbei Special Steel Main Business

Table 108. Dongbei Special Steel Latest Developments

Table 109. JFE Steel Basic Information, High Temperature Bearing Steel Manufacturing Base, Sales Area and Its Competitors

Table 110. JFE Steel High Temperature Bearing Steel Product Portfolios and



Specifications

Table 111. JFE Steel High Temperature Bearing Steel Sales (Tons), Revenue (\$

Million), Price (US\$/Ton) and Gross Margin (2018-2023)

Table 112. JFE Steel Main Business

Table 113. JFE Steel Latest Developments

Table 114. Kobe Steel Basic Information, High Temperature Bearing Steel

Manufacturing Base, Sales Area and Its Competitors

Table 115. Kobe Steel High Temperature Bearing Steel Product Portfolios and Specifications

Table 116. Kobe Steel High Temperature Bearing Steel Sales (Tons), Revenue (\$

Million), Price (US\$/Ton) and Gross Margin (2018-2023)

Table 117. Kobe Steel Main Business

Table 118. Kobe Steel Latest Developments

Table 119. SeAH Basic Information, High Temperature Bearing Steel Manufacturing

Base, Sales Area and Its Competitors

Table 120. SeAH High Temperature Bearing Steel Product Portfolios and Specifications

Table 121. SeAH High Temperature Bearing Steel Sales (Tons), Revenue (\$ Million),

Price (US\$/Ton) and Gross Margin (2018-2023)

Table 122. SeAH Main Business

Table 123. SeAH Latest Developments

Table 124. Carpenter Technology Basic Information, High Temperature Bearing Steel Manufacturing Base, Sales Area and Its Competitors

Table 125. Carpenter Technology High Temperature Bearing Steel Product Portfolios and Specifications

Table 126. Carpenter Technology High Temperature Bearing Steel Sales (Tons),

Revenue (\$ Million), Price (US\$/Ton) and Gross Margin (2018-2023)

Table 127. Carpenter Technology Main Business

Table 128. Carpenter Technology Latest Developments

Table 129. Shandong Shouguang Juneng Basic Information, High Temperature Bearing

Steel Manufacturing Base, Sales Area and Its Competitors

Table 130. Shandong Shouguang Juneng High Temperature Bearing Steel Product

Portfolios and Specifications

Table 131. Shandong Shouguang Juneng High Temperature Bearing Steel Sales

(Tons), Revenue (\$ Million), Price (US\$/Ton) and Gross Margin (2018-2023)

Table 132. Shandong Shouguang Juneng Main Business

Table 133. Shandong Shouguang Juneng Latest Developments

Table 134. Nanjing Iron and Steel Basic Information, High Temperature Bearing Steel

Manufacturing Base, Sales Area and Its Competitors

Table 135. Nanjing Iron and Steel High Temperature Bearing Steel Product Portfolios



and Specifications

Table 136. Nanjing Iron and Steel High Temperature Bearing Steel Sales (Tons),

Revenue (\$ Million), Price (US\$/Ton) and Gross Margin (2018-2023)

Table 137. Nanjing Iron and Steel Main Business

Table 138. Nanjing Iron and Steel Latest Developments

Table 139. Benxi Steel Group Basic Information, High Temperature Bearing Steel

Manufacturing Base, Sales Area and Its Competitors

Table 140. Benxi Steel Group High Temperature Bearing Steel Product Portfolios and Specifications

Table 141. Benxi Steel Group High Temperature Bearing Steel Sales (Tons), Revenue

(\$ Million), Price (US\$/Ton) and Gross Margin (2018-2023)

Table 142. Benxi Steel Group Main Business

Table 143. Benxi Steel Group Latest Developments

Table 144. HBIS GROUP Basic Information, High Temperature Bearing Steel

Manufacturing Base, Sales Area and Its Competitors

Table 145. HBIS GROUP High Temperature Bearing Steel Product Portfolios and Specifications

Table 146. HBIS GROUP High Temperature Bearing Steel Sales (Tons), Revenue (\$ Million), Price (US\$/Ton) and Gross Margin (2018-2023)

Table 147. HBIS GROUP Main Business

Table 148. HBIS GROUP Latest Developments

Table 149. Jiyuan Iron and Steel Group Basic Information, High Temperature Bearing

Steel Manufacturing Base, Sales Area and Its Competitors

Table 150. Jiyuan Iron and Steel Group High Temperature Bearing Steel Product Portfolios and Specifications

Table 151. Jiyuan Iron and Steel Group High Temperature Bearing Steel Sales (Tons),

Revenue (\$ Million), Price (US\$/Ton) and Gross Margin (2018-2023)

Table 152. Jiyuan Iron and Steel Group Main Business

Table 153. Jiyuan Iron and Steel Group Latest Developments

Table 154. Suzhou Steel GROUP Basic Information, High Temperature Bearing Steel

Manufacturing Base, Sales Area and Its Competitors

Table 155. Suzhou Steel GROUP High Temperature Bearing Steel Product Portfolios and Specifications

Table 156. Suzhou Steel GROUP High Temperature Bearing Steel Sales (Tons),

Revenue (\$ Million), Price (US\$/Ton) and Gross Margin (2018-2023)

Table 157. Suzhou Steel GROUP Main Business

Table 158. Suzhou Steel GROUP Latest Developments

Table 159. Baoshan Steel Basic Information, High Temperature Bearing Steel

Manufacturing Base, Sales Area and Its Competitors



Table 160. Baoshan Steel High Temperature Bearing Steel Product Portfolios and Specifications

Table 161. Baoshan Steel High Temperature Bearing Steel Sales (Tons), Revenue (\$ Million), Price (US\$/Ton) and Gross Margin (2018-2023)

Table 162. Baoshan Steel Main Business

Table 163. Baoshan Steel Latest Developments

Table 164. Aichi Steel Basic Information, High Temperature Bearing Steel

Manufacturing Base, Sales Area and Its Competitors

Table 165. Aichi Steel High Temperature Bearing Steel Product Portfolios and Specifications

Table 166. Aichi Steel High Temperature Bearing Steel Sales (Tons), Revenue (\$ Million), Price (US\$/Ton) and Gross Margin (2018-2023)

Table 167. Aichi Steel Main Business

Table 168. Aichi Steel Latest Developments

Table 169. Dongil Industries Basic Information, High Temperature Bearing Steel Manufacturing Base, Sales Area and Its Competitors

Table 170. Dongil Industries High Temperature Bearing Steel Product Portfolios and Specifications

Table 171. Dongil Industries High Temperature Bearing Steel Sales (Tons), Revenue (\$ Million), Price (US\$/Ton) and Gross Margin (2018-2023)

Table 172. Dongil Industries Main Business

Table 173. Dongil Industries Latest Developments

Table 174. OVAKO Basic Information, High Temperature Bearing Steel Manufacturing Base, Sales Area and Its Competitors

Table 175. OVAKO High Temperature Bearing Steel Product Portfolios and Specifications

Table 176. OVAKO High Temperature Bearing Steel Sales (Tons), Revenue (\$ Million), Price (US\$/Ton) and Gross Margin (2018-2023)

Table 177. OVAKO Main Business

Table 178. OVAKO Latest Developments



List Of Figures

LIST OF FIGURES

- Figure 1. Picture of High Temperature Bearing Steel
- Figure 2. High Temperature Bearing Steel Report Years Considered
- Figure 3. Research Objectives
- Figure 4. Research Methodology
- Figure 5. Research Process and Data Source
- Figure 6. Global High Temperature Bearing Steel Sales Growth Rate 2018-2029 (Tons)
- Figure 7. Global High Temperature Bearing Steel Revenue Growth Rate 2018-2029 (\$ Millions)
- Figure 8. High Temperature Bearing Steel Sales by Region (2018, 2022 & 2029) & (\$ Millions)
- Figure 9. Product Picture of High-carbon Chromium Bearing Steel
- Figure 10. Product Picture of Carburizing Bearing Steel
- Figure 11. Product Picture of Others
- Figure 12. Global High Temperature Bearing Steel Sales Market Share by Type in 2022
- Figure 13. Global High Temperature Bearing Steel Revenue Market Share by Type (2018-2023)
- Figure 14. High Temperature Bearing Steel Consumed in Bearing Rings
- Figure 15. Global High Temperature Bearing Steel Market: Bearing Rings (2018-2023) & (Tons)
- Figure 16. High Temperature Bearing Steel Consumed in Rolling Body
- Figure 17. Global High Temperature Bearing Steel Market: Rolling Body (2018-2023) & (Tons)
- Figure 18. High Temperature Bearing Steel Consumed in Cage
- Figure 19. Global High Temperature Bearing Steel Market: Cage (2018-2023) & (Tons)
- Figure 20. High Temperature Bearing Steel Consumed in Others
- Figure 21. Global High Temperature Bearing Steel Market: Others (2018-2023) & (Tons)
- Figure 22. Global High Temperature Bearing Steel Sales Market Share by Application (2022)
- Figure 23. Global High Temperature Bearing Steel Revenue Market Share by Application in 2022
- Figure 24. High Temperature Bearing Steel Sales Market by Company in 2022 (Tons)
- Figure 25. Global High Temperature Bearing Steel Sales Market Share by Company in 2022
- Figure 26. High Temperature Bearing Steel Revenue Market by Company in 2022 (\$



Million)

- Figure 27. Global High Temperature Bearing Steel Revenue Market Share by Company in 2022
- Figure 28. Global High Temperature Bearing Steel Sales Market Share by Geographic Region (2018-2023)
- Figure 29. Global High Temperature Bearing Steel Revenue Market Share by Geographic Region in 2022
- Figure 30. Americas High Temperature Bearing Steel Sales 2018-2023 (Tons)
- Figure 31. Americas High Temperature Bearing Steel Revenue 2018-2023 (\$ Millions)
- Figure 32. APAC High Temperature Bearing Steel Sales 2018-2023 (Tons)
- Figure 33. APAC High Temperature Bearing Steel Revenue 2018-2023 (\$ Millions)
- Figure 34. Europe High Temperature Bearing Steel Sales 2018-2023 (Tons)
- Figure 35. Europe High Temperature Bearing Steel Revenue 2018-2023 (\$ Millions)
- Figure 36. Middle East & Africa High Temperature Bearing Steel Sales 2018-2023 (Tons)
- Figure 37. Middle East & Africa High Temperature Bearing Steel Revenue 2018-2023 (\$ Millions)
- Figure 38. Americas High Temperature Bearing Steel Sales Market Share by Country in 2022
- Figure 39. Americas High Temperature Bearing Steel Revenue Market Share by Country in 2022
- Figure 40. Americas High Temperature Bearing Steel Sales Market Share by Type (2018-2023)
- Figure 41. Americas High Temperature Bearing Steel Sales Market Share by Application (2018-2023)
- Figure 42. United States High Temperature Bearing Steel Revenue Growth 2018-2023 (\$ Millions)
- Figure 43. Canada High Temperature Bearing Steel Revenue Growth 2018-2023 (\$ Millions)
- Figure 44. Mexico High Temperature Bearing Steel Revenue Growth 2018-2023 (\$ Millions)
- Figure 45. Brazil High Temperature Bearing Steel Revenue Growth 2018-2023 (\$ Millions)
- Figure 46. APAC High Temperature Bearing Steel Sales Market Share by Region in 2022
- Figure 47. APAC High Temperature Bearing Steel Revenue Market Share by Regions in 2022
- Figure 48. APAC High Temperature Bearing Steel Sales Market Share by Type (2018-2023)



- Figure 49. APAC High Temperature Bearing Steel Sales Market Share by Application (2018-2023)
- Figure 50. China High Temperature Bearing Steel Revenue Growth 2018-2023 (\$ Millions)
- Figure 51. Japan High Temperature Bearing Steel Revenue Growth 2018-2023 (\$ Millions)
- Figure 52. South Korea High Temperature Bearing Steel Revenue Growth 2018-2023 (\$ Millions)
- Figure 53. Southeast Asia High Temperature Bearing Steel Revenue Growth 2018-2023 (\$ Millions)
- Figure 54. India High Temperature Bearing Steel Revenue Growth 2018-2023 (\$ Millions)
- Figure 55. Australia High Temperature Bearing Steel Revenue Growth 2018-2023 (\$ Millions)
- Figure 56. China Taiwan High Temperature Bearing Steel Revenue Growth 2018-2023 (\$ Millions)
- Figure 57. Europe High Temperature Bearing Steel Sales Market Share by Country in 2022
- Figure 58. Europe High Temperature Bearing Steel Revenue Market Share by Country in 2022
- Figure 59. Europe High Temperature Bearing Steel Sales Market Share by Type (2018-2023)
- Figure 60. Europe High Temperature Bearing Steel Sales Market Share by Application (2018-2023)
- Figure 61. Germany High Temperature Bearing Steel Revenue Growth 2018-2023 (\$ Millions)
- Figure 62. France High Temperature Bearing Steel Revenue Growth 2018-2023 (\$ Millions)
- Figure 63. UK High Temperature Bearing Steel Revenue Growth 2018-2023 (\$ Millions)
- Figure 64. Italy High Temperature Bearing Steel Revenue Growth 2018-2023 (\$ Millions)
- Figure 65. Russia High Temperature Bearing Steel Revenue Growth 2018-2023 (\$ Millions)
- Figure 66. Middle East & Africa High Temperature Bearing Steel Sales Market Share by Country in 2022
- Figure 67. Middle East & Africa High Temperature Bearing Steel Revenue Market Share by Country in 2022
- Figure 68. Middle East & Africa High Temperature Bearing Steel Sales Market Share by Type (2018-2023)



- Figure 69. Middle East & Africa High Temperature Bearing Steel Sales Market Share by Application (2018-2023)
- Figure 70. Egypt High Temperature Bearing Steel Revenue Growth 2018-2023 (\$ Millions)
- Figure 71. South Africa High Temperature Bearing Steel Revenue Growth 2018-2023 (\$ Millions)
- Figure 72. Israel High Temperature Bearing Steel Revenue Growth 2018-2023 (\$ Millions)
- Figure 73. Turkey High Temperature Bearing Steel Revenue Growth 2018-2023 (\$ Millions)
- Figure 74. GCC Country High Temperature Bearing Steel Revenue Growth 2018-2023 (\$ Millions)
- Figure 75. Manufacturing Cost Structure Analysis of High Temperature Bearing Steel in 2022
- Figure 76. Manufacturing Process Analysis of High Temperature Bearing Steel
- Figure 77. Industry Chain Structure of High Temperature Bearing Steel
- Figure 78. Channels of Distribution
- Figure 79. Global High Temperature Bearing Steel Sales Market Forecast by Region (2024-2029)
- Figure 80. Global High Temperature Bearing Steel Revenue Market Share Forecast by Region (2024-2029)
- Figure 81. Global High Temperature Bearing Steel Sales Market Share Forecast by Type (2024-2029)
- Figure 82. Global High Temperature Bearing Steel Revenue Market Share Forecast by Type (2024-2029)
- Figure 83. Global High Temperature Bearing Steel Sales Market Share Forecast by Application (2024-2029)
- Figure 84. Global High Temperature Bearing Steel Revenue Market Share Forecast by Application (2024-2029)



I would like to order

Product name: Global High Temperature Bearing Steel Market Growth 2023-2029

Product link: https://marketpublishers.com/r/GBB06CD7F9D0EN.html

Price: US\$ 3,660.00 (Single User License / Electronic Delivery)

If you want to order Corporate License or Hard Copy, please, contact our Customer

Service:

info@marketpublishers.com

Payment

To pay by Credit Card (Visa, MasterCard, American Express, PayPal), please, click button on product page https://marketpublishers.com/r/GBB06CD7F9D0EN.html