

Global High-strength Abrasion Resistant (HSAR) Steel Market Growth 2023-2029

https://marketpublishers.com/r/G131C676DCCBEN.html

Date: June 2023

Pages: 109

Price: US\$ 3,660.00 (Single User License)

ID: G131C676DCCBEN

Abstracts

The report requires updating with new data and is sent in 48 hours after order is placed.

The global High-strength Abrasion Resistant (HSAR) Steel market size is projected to grow from US\$ 3267.4 million in 2022 to US\$ 4785.1 million in 2029; it is expected to grow at a CAGR of 5.6% from 2023 to 2029.

United States market for High-strength Abrasion Resistant (HSAR) Steel is estimated to increase from US\$ million in 2022 to US\$ million by 2029, at a CAGR of % from 2023 through 2029.

China market for High-strength Abrasion Resistant (HSAR) Steel is estimated to increase from US\$ million in 2022 to US\$ million by 2029, at a CAGR of % from 2023 through 2029.

Europe market for High-strength Abrasion Resistant (HSAR) Steel is estimated to increase from US\$ million in 2022 to US\$ million by 2029, at a CAGR of % from 2023 through 2029.

Global key High-strength Abrasion Resistant (HSAR) Steel players cover JFE Steel, SSAB, NLMK Clabecq, ArcelorMittal, Tata Steel, ThyssenKrupp, Nippon Steel, Dillinger H?ttenwerke and Bisalloy Steel, etc. In terms of revenue, the global two largest companies occupied for a share nearly % in 2022.

High-strength abrasion-resistant steel (AR steel) is a type of steel specifically designed to provide high strength and exceptional resistance to abrasion and wear. It is commonly used in industries such as mining, construction, and manufacturing, where



equipment and components are exposed to abrasive materials, impact, and wear. AR steel is typically alloyed with various elements to enhance its mechanical properties, such as hardness, toughness, and strength. The most common grades of AR steel include AR400, AR450, AR500, and AR600, with each grade offering different levels of hardness and wear resistance.

LPI (LP Information)' newest research report, the "High-strength Abrasion Resistant (HSAR) Steel Industry Forecast" looks at past sales and reviews total world High-strength Abrasion Resistant (HSAR) Steel sales in 2022, providing a comprehensive analysis by region and market sector of projected High-strength Abrasion Resistant (HSAR) Steel sales for 2023 through 2029. With High-strength Abrasion Resistant (HSAR) Steel sales broken down by region, market sector and sub-sector, this report provides a detailed analysis in US\$ millions of the world High-strength Abrasion Resistant (HSAR) Steel industry.

This Insight Report provides a comprehensive analysis of the global High-strength Abrasion Resistant (HSAR) Steel landscape and highlights key trends related to product segmentation, company formation, revenue, and market share, latest development, and M&A activity. This report also analyzes the strategies of leading global companies with a focus on High-strength Abrasion Resistant (HSAR) Steel portfolios and capabilities, market entry strategies, market positions, and geographic footprints, to better understand these firms' unique position in an accelerating global High-strength Abrasion Resistant (HSAR) Steel market.

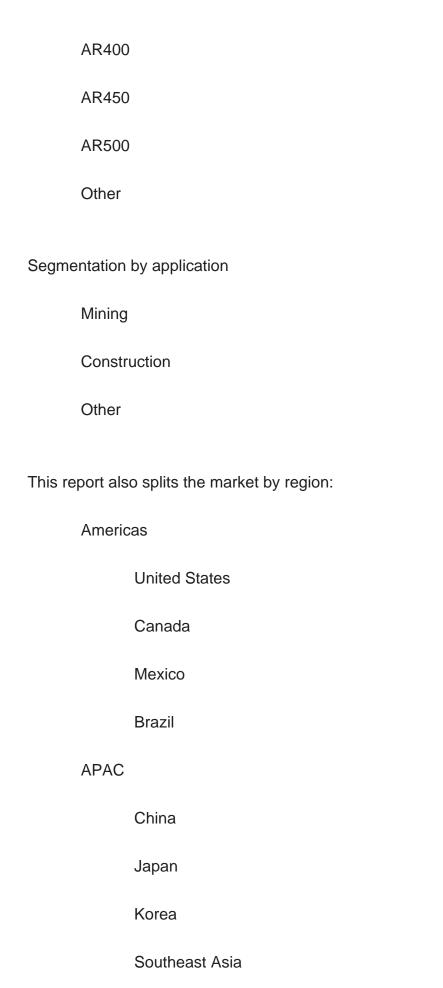
This Insight Report evaluates the key market trends, drivers, and affecting factors shaping the global outlook for High-strength Abrasion Resistant (HSAR) Steel and breaks down the forecast by type, by application, geography, and market size to highlight emerging pockets of opportunity. With a transparent methodology based on hundreds of bottom-up qualitative and quantitative market inputs, this study forecast offers a highly nuanced view of the current state and future trajectory in the global Highstrength Abrasion Resistant (HSAR) Steel.

This report presents a comprehensive overview, market shares, and growth opportunities of High-strength Abrasion Resistant (HSAR) Steel market by product type, application, key manufacturers and key regions and countries.


Market Segmentation:

Segmentation by type









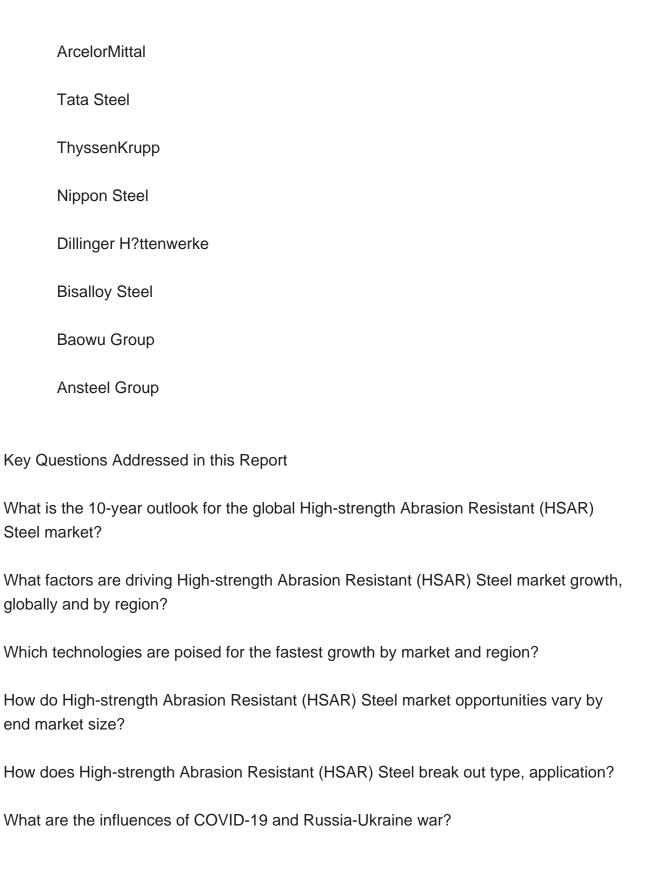
The below companies that are profiled have been selected based on inputs gathered from primary experts and analyzing the company's coverage, product portfolio, its market penetration.

JFE Steel

SSAB

NLMK Clabecq







Contents

1 SCOPE OF THE REPORT

- 1.1 Market Introduction
- 1.2 Years Considered
- 1.3 Research Objectives
- 1.4 Market Research Methodology
- 1.5 Research Process and Data Source
- 1.6 Economic Indicators
- 1.7 Currency Considered
- 1.8 Market Estimation Caveats

2 EXECUTIVE SUMMARY

- 2.1 World Market Overview
 - 2.1.1 Global High-strength Abrasion Resistant (HSAR) Steel Annual Sales 2018-2029
- 2.1.2 World Current & Future Analysis for High-strength Abrasion Resistant (HSAR) Steel by Geographic Region, 2018, 2022 & 2029
- 2.1.3 World Current & Future Analysis for High-strength Abrasion Resistant (HSAR) Steel by Country/Region, 2018, 2022 & 2029
- 2.2 High-strength Abrasion Resistant (HSAR) Steel Segment by Type
 - 2.2.1 AR400
 - 2.2.2 AR450
 - 2.2.3 AR500
 - 2.2.4 Other
- 2.3 High-strength Abrasion Resistant (HSAR) Steel Sales by Type
- 2.3.1 Global High-strength Abrasion Resistant (HSAR) Steel Sales Market Share by Type (2018-2023)
- 2.3.2 Global High-strength Abrasion Resistant (HSAR) Steel Revenue and Market Share by Type (2018-2023)
- 2.3.3 Global High-strength Abrasion Resistant (HSAR) Steel Sale Price by Type (2018-2023)
- 2.4 High-strength Abrasion Resistant (HSAR) Steel Segment by Application
 - 2.4.1 Mining
 - 2.4.2 Construction
 - 2.4.3 Other
- 2.5 High-strength Abrasion Resistant (HSAR) Steel Sales by Application
 - 2.5.1 Global High-strength Abrasion Resistant (HSAR) Steel Sale Market Share by



Application (2018-2023)

- 2.5.2 Global High-strength Abrasion Resistant (HSAR) Steel Revenue and Market Share by Application (2018-2023)
- 2.5.3 Global High-strength Abrasion Resistant (HSAR) Steel Sale Price by Application (2018-2023)

3 GLOBAL HIGH-STRENGTH ABRASION RESISTANT (HSAR) STEEL BY COMPANY

- 3.1 Global High-strength Abrasion Resistant (HSAR) Steel Breakdown Data by Company
- 3.1.1 Global High-strength Abrasion Resistant (HSAR) Steel Annual Sales by Company (2018-2023)
- 3.1.2 Global High-strength Abrasion Resistant (HSAR) Steel Sales Market Share by Company (2018-2023)
- 3.2 Global High-strength Abrasion Resistant (HSAR) Steel Annual Revenue by Company (2018-2023)
- 3.2.1 Global High-strength Abrasion Resistant (HSAR) Steel Revenue by Company (2018-2023)
- 3.2.2 Global High-strength Abrasion Resistant (HSAR) Steel Revenue Market Share by Company (2018-2023)
- 3.3 Global High-strength Abrasion Resistant (HSAR) Steel Sale Price by Company
- 3.4 Key Manufacturers High-strength Abrasion Resistant (HSAR) Steel Producing Area Distribution, Sales Area, Product Type
- 3.4.1 Key Manufacturers High-strength Abrasion Resistant (HSAR) Steel Product Location Distribution
- 3.4.2 Players High-strength Abrasion Resistant (HSAR) Steel Products Offered
- 3.5 Market Concentration Rate Analysis
 - 3.5.1 Competition Landscape Analysis
 - 3.5.2 Concentration Ratio (CR3, CR5 and CR10) & (2018-2023)
- 3.6 New Products and Potential Entrants
- 3.7 Mergers & Acquisitions, Expansion

4 WORLD HISTORIC REVIEW FOR HIGH-STRENGTH ABRASION RESISTANT (HSAR) STEEL BY GEOGRAPHIC REGION

- 4.1 World Historic High-strength Abrasion Resistant (HSAR) Steel Market Size by Geographic Region (2018-2023)
 - 4.1.1 Global High-strength Abrasion Resistant (HSAR) Steel Annual Sales by



Geographic Region (2018-2023)

- 4.1.2 Global High-strength Abrasion Resistant (HSAR) Steel Annual Revenue by Geographic Region (2018-2023)
- 4.2 World Historic High-strength Abrasion Resistant (HSAR) Steel Market Size by Country/Region (2018-2023)
- 4.2.1 Global High-strength Abrasion Resistant (HSAR) Steel Annual Sales by Country/Region (2018-2023)
- 4.2.2 Global High-strength Abrasion Resistant (HSAR) Steel Annual Revenue by Country/Region (2018-2023)
- 4.3 Americas High-strength Abrasion Resistant (HSAR) Steel Sales Growth
- 4.4 APAC High-strength Abrasion Resistant (HSAR) Steel Sales Growth
- 4.5 Europe High-strength Abrasion Resistant (HSAR) Steel Sales Growth
- 4.6 Middle East & Africa High-strength Abrasion Resistant (HSAR) Steel Sales Growth

5 AMERICAS

- 5.1 Americas High-strength Abrasion Resistant (HSAR) Steel Sales by Country
- 5.1.1 Americas High-strength Abrasion Resistant (HSAR) Steel Sales by Country (2018-2023)
- 5.1.2 Americas High-strength Abrasion Resistant (HSAR) Steel Revenue by Country (2018-2023)
- 5.2 Americas High-strength Abrasion Resistant (HSAR) Steel Sales by Type
- 5.3 Americas High-strength Abrasion Resistant (HSAR) Steel Sales by Application
- 5.4 United States
- 5.5 Canada
- 5.6 Mexico
- 5.7 Brazil

6 APAC

- 6.1 APAC High-strength Abrasion Resistant (HSAR) Steel Sales by Region
- 6.1.1 APAC High-strength Abrasion Resistant (HSAR) Steel Sales by Region (2018-2023)
- 6.1.2 APAC High-strength Abrasion Resistant (HSAR) Steel Revenue by Region (2018-2023)
- 6.2 APAC High-strength Abrasion Resistant (HSAR) Steel Sales by Type
- 6.3 APAC High-strength Abrasion Resistant (HSAR) Steel Sales by Application
- 6.4 China
- 6.5 Japan



- 6.6 South Korea
- 6.7 Southeast Asia
- 6.8 India
- 6.9 Australia
- 6.10 China Taiwan

7 EUROPE

- 7.1 Europe High-strength Abrasion Resistant (HSAR) Steel by Country
- 7.1.1 Europe High-strength Abrasion Resistant (HSAR) Steel Sales by Country (2018-2023)
- 7.1.2 Europe High-strength Abrasion Resistant (HSAR) Steel Revenue by Country (2018-2023)
- 7.2 Europe High-strength Abrasion Resistant (HSAR) Steel Sales by Type
- 7.3 Europe High-strength Abrasion Resistant (HSAR) Steel Sales by Application
- 7.4 Germany
- 7.5 France
- 7.6 UK
- 7.7 Italy
- 7.8 Russia

8 MIDDLE EAST & AFRICA

- 8.1 Middle East & Africa High-strength Abrasion Resistant (HSAR) Steel by Country
- 8.1.1 Middle East & Africa High-strength Abrasion Resistant (HSAR) Steel Sales by Country (2018-2023)
- 8.1.2 Middle East & Africa High-strength Abrasion Resistant (HSAR) Steel Revenue by Country (2018-2023)
- 8.2 Middle East & Africa High-strength Abrasion Resistant (HSAR) Steel Sales by Type
- 8.3 Middle East & Africa High-strength Abrasion Resistant (HSAR) Steel Sales by Application
- 8.4 Egypt
- 8.5 South Africa
- 8.6 Israel
- 8.7 Turkey
- 8.8 GCC Countries

9 MARKET DRIVERS, CHALLENGES AND TRENDS



- 9.1 Market Drivers & Growth Opportunities
- 9.2 Market Challenges & Risks
- 9.3 Industry Trends

10 MANUFACTURING COST STRUCTURE ANALYSIS

- 10.1 Raw Material and Suppliers
- 10.2 Manufacturing Cost Structure Analysis of High-strength Abrasion Resistant (HSAR) Steel
- 10.3 Manufacturing Process Analysis of High-strength Abrasion Resistant (HSAR) Steel
- 10.4 Industry Chain Structure of High-strength Abrasion Resistant (HSAR) Steel

11 MARKETING, DISTRIBUTORS AND CUSTOMER

- 11.1 Sales Channel
- 11.1.1 Direct Channels
- 11.1.2 Indirect Channels
- 11.2 High-strength Abrasion Resistant (HSAR) Steel Distributors
- 11.3 High-strength Abrasion Resistant (HSAR) Steel Customer

12 WORLD FORECAST REVIEW FOR HIGH-STRENGTH ABRASION RESISTANT (HSAR) STEEL BY GEOGRAPHIC REGION

- 12.1 Global High-strength Abrasion Resistant (HSAR) Steel Market Size Forecast by Region
- 12.1.1 Global High-strength Abrasion Resistant (HSAR) Steel Forecast by Region (2024-2029)
- 12.1.2 Global High-strength Abrasion Resistant (HSAR) Steel Annual Revenue Forecast by Region (2024-2029)
- 12.2 Americas Forecast by Country
- 12.3 APAC Forecast by Region
- 12.4 Europe Forecast by Country
- 12.5 Middle East & Africa Forecast by Country
- 12.6 Global High-strength Abrasion Resistant (HSAR) Steel Forecast by Type
- 12.7 Global High-strength Abrasion Resistant (HSAR) Steel Forecast by Application

13 KEY PLAYERS ANALYSIS

13.1 JFE Steel



- 13.1.1 JFE Steel Company Information
- 13.1.2 JFE Steel High-strength Abrasion Resistant (HSAR) Steel Product Portfolios and Specifications
- 13.1.3 JFE Steel High-strength Abrasion Resistant (HSAR) Steel Sales, Revenue, Price and Gross Margin (2018-2023)
 - 13.1.4 JFE Steel Main Business Overview
 - 13.1.5 JFE Steel Latest Developments
- 13.2 SSAB
 - 13.2.1 SSAB Company Information
- 13.2.2 SSAB High-strength Abrasion Resistant (HSAR) Steel Product Portfolios and Specifications
- 13.2.3 SSAB High-strength Abrasion Resistant (HSAR) Steel Sales, Revenue, Price and Gross Margin (2018-2023)
 - 13.2.4 SSAB Main Business Overview
 - 13.2.5 SSAB Latest Developments
- 13.3 NLMK Clabecq
 - 13.3.1 NLMK Clabecq Company Information
- 13.3.2 NLMK Clabecq High-strength Abrasion Resistant (HSAR) Steel Product Portfolios and Specifications
 - 13.3.3 NLMK Clabecq High-strength Abrasion Resistant (HSAR) Steel Sales,

Revenue, Price and Gross Margin (2018-2023)

- 13.3.4 NLMK Clabecq Main Business Overview
- 13.3.5 NLMK Clabecq Latest Developments
- 13.4 ArcelorMittal
 - 13.4.1 ArcelorMittal Company Information
- 13.4.2 ArcelorMittal High-strength Abrasion Resistant (HSAR) Steel Product Portfolios and Specifications
- 13.4.3 ArcelorMittal High-strength Abrasion Resistant (HSAR) Steel Sales, Revenue, Price and Gross Margin (2018-2023)
 - 13.4.4 ArcelorMittal Main Business Overview
 - 13.4.5 ArcelorMittal Latest Developments
- 13.5 Tata Steel
 - 13.5.1 Tata Steel Company Information
- 13.5.2 Tata Steel High-strength Abrasion Resistant (HSAR) Steel Product Portfolios and Specifications
- 13.5.3 Tata Steel High-strength Abrasion Resistant (HSAR) Steel Sales, Revenue, Price and Gross Margin (2018-2023)
 - 13.5.4 Tata Steel Main Business Overview
 - 13.5.5 Tata Steel Latest Developments



- 13.6 ThyssenKrupp
 - 13.6.1 ThyssenKrupp Company Information
 - 13.6.2 ThyssenKrupp High-strength Abrasion Resistant (HSAR) Steel Product

Portfolios and Specifications

- 13.6.3 ThyssenKrupp High-strength Abrasion Resistant (HSAR) Steel Sales, Revenue, Price and Gross Margin (2018-2023)
 - 13.6.4 ThyssenKrupp Main Business Overview
 - 13.6.5 ThyssenKrupp Latest Developments
- 13.7 Nippon Steel
 - 13.7.1 Nippon Steel Company Information
- 13.7.2 Nippon Steel High-strength Abrasion Resistant (HSAR) Steel Product Portfolios and Specifications
- 13.7.3 Nippon Steel High-strength Abrasion Resistant (HSAR) Steel Sales, Revenue, Price and Gross Margin (2018-2023)
 - 13.7.4 Nippon Steel Main Business Overview
 - 13.7.5 Nippon Steel Latest Developments
- 13.8 Dillinger H?ttenwerke
 - 13.8.1 Dillinger H?ttenwerke Company Information
- 13.8.2 Dillinger H?ttenwerke High-strength Abrasion Resistant (HSAR) Steel Product Portfolios and Specifications
- 13.8.3 Dillinger H?ttenwerke High-strength Abrasion Resistant (HSAR) Steel Sales,

Revenue, Price and Gross Margin (2018-2023)

- 13.8.4 Dillinger H?ttenwerke Main Business Overview
- 13.8.5 Dillinger H?ttenwerke Latest Developments
- 13.9 Bisalloy Steel
- 13.9.1 Bisalloy Steel Company Information
- 13.9.2 Bisalloy Steel High-strength Abrasion Resistant (HSAR) Steel Product

Portfolios and Specifications

13.9.3 Bisalloy Steel High-strength Abrasion Resistant (HSAR) Steel Sales, Revenue,

Price and Gross Margin (2018-2023)

- 13.9.4 Bisalloy Steel Main Business Overview
- 13.9.5 Bisalloy Steel Latest Developments
- 13.10 Baowu Group
 - 13.10.1 Baowu Group Company Information
 - 13.10.2 Baowu Group High-strength Abrasion Resistant (HSAR) Steel Product

Portfolios and Specifications

13.10.3 Baowu Group High-strength Abrasion Resistant (HSAR) Steel Sales,

Revenue, Price and Gross Margin (2018-2023)

13.10.4 Baowu Group Main Business Overview



- 13.10.5 Baowu Group Latest Developments
- 13.11 Ansteel Group
 - 13.11.1 Ansteel Group Company Information
- 13.11.2 Ansteel Group High-strength Abrasion Resistant (HSAR) Steel Product Portfolios and Specifications
- 13.11.3 Ansteel Group High-strength Abrasion Resistant (HSAR) Steel Sales, Revenue, Price and Gross Margin (2018-2023)
 - 13.11.4 Ansteel Group Main Business Overview
 - 13.11.5 Ansteel Group Latest Developments

14 RESEARCH FINDINGS AND CONCLUSION



List Of Tables

LIST OF TABLES

Table 1. High-strength Abrasion Resistant (HSAR) Steel Annual Sales CAGR by Geographic Region (2018, 2022 & 2029) & (\$ millions)

Table 2. High-strength Abrasion Resistant (HSAR) Steel Annual Sales CAGR by Country/Region (2018, 2022 & 2029) & (\$ millions)

Table 3. Major Players of AR400

Table 4. Major Players of AR450

Table 5. Major Players of AR500

Table 6. Major Players of Other

Table 7. Global High-strength Abrasion Resistant (HSAR) Steel Sales by Type (2018-2023) & (Tons)

Table 8. Global High-strength Abrasion Resistant (HSAR) Steel Sales Market Share by Type (2018-2023)

Table 9. Global High-strength Abrasion Resistant (HSAR) Steel Revenue by Type (2018-2023) & (\$ million)

Table 10. Global High-strength Abrasion Resistant (HSAR) Steel Revenue Market Share by Type (2018-2023)

Table 11. Global High-strength Abrasion Resistant (HSAR) Steel Sale Price by Type (2018-2023) & (US\$/Ton)

Table 12. Global High-strength Abrasion Resistant (HSAR) Steel Sales by Application (2018-2023) & (Tons)

Table 13. Global High-strength Abrasion Resistant (HSAR) Steel Sales Market Share by Application (2018-2023)

Table 14. Global High-strength Abrasion Resistant (HSAR) Steel Revenue by Application (2018-2023)

Table 15. Global High-strength Abrasion Resistant (HSAR) Steel Revenue Market Share by Application (2018-2023)

Table 16. Global High-strength Abrasion Resistant (HSAR) Steel Sale Price by Application (2018-2023) & (US\$/Ton)

Table 17. Global High-strength Abrasion Resistant (HSAR) Steel Sales by Company (2018-2023) & (Tons)

Table 18. Global High-strength Abrasion Resistant (HSAR) Steel Sales Market Share by Company (2018-2023)

Table 19. Global High-strength Abrasion Resistant (HSAR) Steel Revenue by Company (2018-2023) (\$ Millions)

Table 20. Global High-strength Abrasion Resistant (HSAR) Steel Revenue Market



Share by Company (2018-2023)

Table 21. Global High-strength Abrasion Resistant (HSAR) Steel Sale Price by Company (2018-2023) & (US\$/Ton)

Table 22. Key Manufacturers High-strength Abrasion Resistant (HSAR) Steel Producing Area Distribution and Sales Area

Table 23. Players High-strength Abrasion Resistant (HSAR) Steel Products Offered

Table 24. High-strength Abrasion Resistant (HSAR) Steel Concentration Ratio (CR3, CR5 and CR10) & (2018-2023)

Table 25. New Products and Potential Entrants

Table 26. Mergers & Acquisitions, Expansion

Table 27. Global High-strength Abrasion Resistant (HSAR) Steel Sales by Geographic Region (2018-2023) & (Tons)

Table 28. Global High-strength Abrasion Resistant (HSAR) Steel Sales Market Share Geographic Region (2018-2023)

Table 29. Global High-strength Abrasion Resistant (HSAR) Steel Revenue by Geographic Region (2018-2023) & (\$ millions)

Table 30. Global High-strength Abrasion Resistant (HSAR) Steel Revenue Market Share by Geographic Region (2018-2023)

Table 31. Global High-strength Abrasion Resistant (HSAR) Steel Sales by Country/Region (2018-2023) & (Tons)

Table 32. Global High-strength Abrasion Resistant (HSAR) Steel Sales Market Share by Country/Region (2018-2023)

Table 33. Global High-strength Abrasion Resistant (HSAR) Steel Revenue by Country/Region (2018-2023) & (\$ millions)

Table 34. Global High-strength Abrasion Resistant (HSAR) Steel Revenue Market Share by Country/Region (2018-2023)

Table 35. Americas High-strength Abrasion Resistant (HSAR) Steel Sales by Country (2018-2023) & (Tons)

Table 36. Americas High-strength Abrasion Resistant (HSAR) Steel Sales Market Share by Country (2018-2023)

Table 37. Americas High-strength Abrasion Resistant (HSAR) Steel Revenue by Country (2018-2023) & (\$ Millions)

Table 38. Americas High-strength Abrasion Resistant (HSAR) Steel Revenue Market Share by Country (2018-2023)

Table 39. Americas High-strength Abrasion Resistant (HSAR) Steel Sales by Type (2018-2023) & (Tons)

Table 40. Americas High-strength Abrasion Resistant (HSAR) Steel Sales by Application (2018-2023) & (Tons)

Table 41. APAC High-strength Abrasion Resistant (HSAR) Steel Sales by Region



(2018-2023) & (Tons)

Table 42. APAC High-strength Abrasion Resistant (HSAR) Steel Sales Market Share by Region (2018-2023)

Table 43. APAC High-strength Abrasion Resistant (HSAR) Steel Revenue by Region (2018-2023) & (\$ Millions)

Table 44. APAC High-strength Abrasion Resistant (HSAR) Steel Revenue Market Share by Region (2018-2023)

Table 45. APAC High-strength Abrasion Resistant (HSAR) Steel Sales by Type (2018-2023) & (Tons)

Table 46. APAC High-strength Abrasion Resistant (HSAR) Steel Sales by Application (2018-2023) & (Tons)

Table 47. Europe High-strength Abrasion Resistant (HSAR) Steel Sales by Country (2018-2023) & (Tons)

Table 48. Europe High-strength Abrasion Resistant (HSAR) Steel Sales Market Share by Country (2018-2023)

Table 49. Europe High-strength Abrasion Resistant (HSAR) Steel Revenue by Country (2018-2023) & (\$ Millions)

Table 50. Europe High-strength Abrasion Resistant (HSAR) Steel Revenue Market Share by Country (2018-2023)

Table 51. Europe High-strength Abrasion Resistant (HSAR) Steel Sales by Type (2018-2023) & (Tons)

Table 52. Europe High-strength Abrasion Resistant (HSAR) Steel Sales by Application (2018-2023) & (Tons)

Table 53. Middle East & Africa High-strength Abrasion Resistant (HSAR) Steel Sales by Country (2018-2023) & (Tons)

Table 54. Middle East & Africa High-strength Abrasion Resistant (HSAR) Steel Sales Market Share by Country (2018-2023)

Table 55. Middle East & Africa High-strength Abrasion Resistant (HSAR) Steel Revenue by Country (2018-2023) & (\$ Millions)

Table 56. Middle East & Africa High-strength Abrasion Resistant (HSAR) Steel Revenue Market Share by Country (2018-2023)

Table 57. Middle East & Africa High-strength Abrasion Resistant (HSAR) Steel Sales by Type (2018-2023) & (Tons)

Table 58. Middle East & Africa High-strength Abrasion Resistant (HSAR) Steel Sales by Application (2018-2023) & (Tons)

Table 59. Key Market Drivers & Growth Opportunities of High-strength Abrasion Resistant (HSAR) Steel

Table 60. Key Market Challenges & Risks of High-strength Abrasion Resistant (HSAR) Steel



- Table 61. Key Industry Trends of High-strength Abrasion Resistant (HSAR) Steel
- Table 62. High-strength Abrasion Resistant (HSAR) Steel Raw Material
- Table 63. Key Suppliers of Raw Materials
- Table 64. High-strength Abrasion Resistant (HSAR) Steel Distributors List
- Table 65. High-strength Abrasion Resistant (HSAR) Steel Customer List
- Table 66. Global High-strength Abrasion Resistant (HSAR) Steel Sales Forecast by Region (2024-2029) & (Tons)
- Table 67. Global High-strength Abrasion Resistant (HSAR) Steel Revenue Forecast by Region (2024-2029) & (\$ millions)
- Table 68. Americas High-strength Abrasion Resistant (HSAR) Steel Sales Forecast by Country (2024-2029) & (Tons)
- Table 69. Americas High-strength Abrasion Resistant (HSAR) Steel Revenue Forecast by Country (2024-2029) & (\$ millions)
- Table 70. APAC High-strength Abrasion Resistant (HSAR) Steel Sales Forecast by Region (2024-2029) & (Tons)
- Table 71. APAC High-strength Abrasion Resistant (HSAR) Steel Revenue Forecast by Region (2024-2029) & (\$ millions)
- Table 72. Europe High-strength Abrasion Resistant (HSAR) Steel Sales Forecast by Country (2024-2029) & (Tons)
- Table 73. Europe High-strength Abrasion Resistant (HSAR) Steel Revenue Forecast by Country (2024-2029) & (\$ millions)
- Table 74. Middle East & Africa High-strength Abrasion Resistant (HSAR) Steel Sales Forecast by Country (2024-2029) & (Tons)
- Table 75. Middle East & Africa High-strength Abrasion Resistant (HSAR) Steel Revenue Forecast by Country (2024-2029) & (\$ millions)
- Table 76. Global High-strength Abrasion Resistant (HSAR) Steel Sales Forecast by Type (2024-2029) & (Tons)
- Table 77. Global High-strength Abrasion Resistant (HSAR) Steel Revenue Forecast by Type (2024-2029) & (\$ Millions)
- Table 78. Global High-strength Abrasion Resistant (HSAR) Steel Sales Forecast by Application (2024-2029) & (Tons)
- Table 79. Global High-strength Abrasion Resistant (HSAR) Steel Revenue Forecast by Application (2024-2029) & (\$ Millions)
- Table 80. JFE Steel Basic Information, High-strength Abrasion Resistant (HSAR) Steel Manufacturing Base, Sales Area and Its Competitors
- Table 81. JFE Steel High-strength Abrasion Resistant (HSAR) Steel Product Portfolios and Specifications
- Table 82. JFE Steel High-strength Abrasion Resistant (HSAR) Steel Sales (Tons), Revenue (\$ Million), Price (US\$/Ton) and Gross Margin (2018-2023)



Table 83. JFE Steel Main Business

Table 84. JFE Steel Latest Developments

Table 85. SSAB Basic Information, High-strength Abrasion Resistant (HSAR) Steel

Manufacturing Base, Sales Area and Its Competitors

Table 86. SSAB High-strength Abrasion Resistant (HSAR) Steel Product Portfolios and Specifications

Table 87. SSAB High-strength Abrasion Resistant (HSAR) Steel Sales (Tons), Revenue (\$ Million), Price (US\$/Ton) and Gross Margin (2018-2023)

Table 88. SSAB Main Business

Table 89. SSAB Latest Developments

Table 90. NLMK Clabecq Basic Information, High-strength Abrasion Resistant (HSAR)

Steel Manufacturing Base, Sales Area and Its Competitors

Table 91. NLMK Clabecq High-strength Abrasion Resistant (HSAR) Steel Product

Portfolios and Specifications

Table 92. NLMK Clabecq High-strength Abrasion Resistant (HSAR) Steel Sales (Tons),

Revenue (\$ Million), Price (US\$/Ton) and Gross Margin (2018-2023)

Table 93. NLMK Clabecq Main Business

Table 94. NLMK Clabecq Latest Developments

Table 95. ArcelorMittal Basic Information, High-strength Abrasion Resistant (HSAR)

Steel Manufacturing Base, Sales Area and Its Competitors

Table 96. ArcelorMittal High-strength Abrasion Resistant (HSAR) Steel Product

Portfolios and Specifications

Table 97. ArcelorMittal High-strength Abrasion Resistant (HSAR) Steel Sales (Tons),

Revenue (\$ Million), Price (US\$/Ton) and Gross Margin (2018-2023)

Table 98. ArcelorMittal Main Business

Table 99. ArcelorMittal Latest Developments

Table 100. Tata Steel Basic Information, High-strength Abrasion Resistant (HSAR)

Steel Manufacturing Base, Sales Area and Its Competitors

Table 101. Tata Steel High-strength Abrasion Resistant (HSAR) Steel Product Portfolios and Specifications

Table 102. Tata Steel High-strength Abrasion Resistant (HSAR) Steel Sales (Tons),

Revenue (\$ Million), Price (US\$/Ton) and Gross Margin (2018-2023)

Table 103. Tata Steel Main Business

Table 104. Tata Steel Latest Developments

Table 105. ThyssenKrupp Basic Information, High-strength Abrasion Resistant (HSAR)

Steel Manufacturing Base, Sales Area and Its Competitors

Table 106. ThyssenKrupp High-strength Abrasion Resistant (HSAR) Steel Product

Portfolios and Specifications

Table 107. ThyssenKrupp High-strength Abrasion Resistant (HSAR) Steel Sales (Tons),



Revenue (\$ Million), Price (US\$/Ton) and Gross Margin (2018-2023)

Table 108. ThyssenKrupp Main Business

Table 109. ThyssenKrupp Latest Developments

Table 110. Nippon Steel Basic Information, High-strength Abrasion Resistant (HSAR)

Steel Manufacturing Base, Sales Area and Its Competitors

Table 111. Nippon Steel High-strength Abrasion Resistant (HSAR) Steel Product Portfolios and Specifications

Table 112. Nippon Steel High-strength Abrasion Resistant (HSAR) Steel Sales (Tons),

Revenue (\$ Million), Price (US\$/Ton) and Gross Margin (2018-2023)

Table 113. Nippon Steel Main Business

Table 114. Nippon Steel Latest Developments

Table 115. Dillinger H?ttenwerke Basic Information, High-strength Abrasion Resistant

(HSAR) Steel Manufacturing Base, Sales Area and Its Competitors

Table 116. Dillinger H?ttenwerke High-strength Abrasion Resistant (HSAR) Steel

Product Portfolios and Specifications

Table 117. Dillinger H?ttenwerke High-strength Abrasion Resistant (HSAR) Steel Sales

(Tons), Revenue (\$ Million), Price (US\$/Ton) and Gross Margin (2018-2023)

Table 118. Dillinger H?ttenwerke Main Business

Table 119. Dillinger H?ttenwerke Latest Developments

Table 120. Bisalloy Steel Basic Information, High-strength Abrasion Resistant (HSAR)

Steel Manufacturing Base, Sales Area and Its Competitors

Table 121. Bisalloy Steel High-strength Abrasion Resistant (HSAR) Steel Product

Portfolios and Specifications

Table 122. Bisalloy Steel High-strength Abrasion Resistant (HSAR) Steel Sales (Tons),

Revenue (\$ Million), Price (US\$/Ton) and Gross Margin (2018-2023)

Table 123. Bisalloy Steel Main Business

Table 124. Bisalloy Steel Latest Developments

Table 125. Baowu Group Basic Information, High-strength Abrasion Resistant (HSAR)

Steel Manufacturing Base, Sales Area and Its Competitors

Table 126. Baowu Group High-strength Abrasion Resistant (HSAR) Steel Product

Portfolios and Specifications

Table 127. Baowu Group High-strength Abrasion Resistant (HSAR) Steel Sales (Tons),

Revenue (\$ Million), Price (US\$/Ton) and Gross Margin (2018-2023)

Table 128. Baowu Group Main Business

Table 129. Baowu Group Latest Developments

Table 130. Ansteel Group Basic Information, High-strength Abrasion Resistant (HSAR)

Steel Manufacturing Base, Sales Area and Its Competitors

Table 131. Ansteel Group High-strength Abrasion Resistant (HSAR) Steel Product

Portfolios and Specifications



Table 132. Ansteel Group High-strength Abrasion Resistant (HSAR) Steel Sales (Tons), Revenue (\$ Million), Price (US\$/Ton) and Gross Margin (2018-2023)

Table 133. Ansteel Group Main Business

Table 134. Ansteel Group Latest Developments



List Of Figures

LIST OF FIGURES

- Figure 1. Picture of High-strength Abrasion Resistant (HSAR) Steel
- Figure 2. High-strength Abrasion Resistant (HSAR) Steel Report Years Considered
- Figure 3. Research Objectives
- Figure 4. Research Methodology
- Figure 5. Research Process and Data Source
- Figure 6. Global High-strength Abrasion Resistant (HSAR) Steel Sales Growth Rate 2018-2029 (Tons)
- Figure 7. Global High-strength Abrasion Resistant (HSAR) Steel Revenue Growth Rate 2018-2029 (\$ Millions)
- Figure 8. High-strength Abrasion Resistant (HSAR) Steel Sales by Region (2018, 2022 & 2029) & (\$ Millions)
- Figure 9. Product Picture of AR400
- Figure 10. Product Picture of AR450
- Figure 11. Product Picture of AR500
- Figure 12. Product Picture of Other
- Figure 13. Global High-strength Abrasion Resistant (HSAR) Steel Sales Market Share by Type in 2022
- Figure 14. Global High-strength Abrasion Resistant (HSAR) Steel Revenue Market Share by Type (2018-2023)
- Figure 15. High-strength Abrasion Resistant (HSAR) Steel Consumed in Mining
- Figure 16. Global High-strength Abrasion Resistant (HSAR) Steel Market: Mining (2018-2023) & (Tons)
- Figure 17. High-strength Abrasion Resistant (HSAR) Steel Consumed in Construction
- Figure 18. Global High-strength Abrasion Resistant (HSAR) Steel Market: Construction (2018-2023) & (Tons)
- Figure 19. High-strength Abrasion Resistant (HSAR) Steel Consumed in Other
- Figure 20. Global High-strength Abrasion Resistant (HSAR) Steel Market: Other (2018-2023) & (Tons)
- Figure 21. Global High-strength Abrasion Resistant (HSAR) Steel Sales Market Share by Application (2022)
- Figure 22. Global High-strength Abrasion Resistant (HSAR) Steel Revenue Market Share by Application in 2022
- Figure 23. High-strength Abrasion Resistant (HSAR) Steel Sales Market by Company in 2022 (Tons)
- Figure 24. Global High-strength Abrasion Resistant (HSAR) Steel Sales Market Share



by Company in 2022

Figure 25. High-strength Abrasion Resistant (HSAR) Steel Revenue Market by Company in 2022 (\$ Million)

Figure 26. Global High-strength Abrasion Resistant (HSAR) Steel Revenue Market Share by Company in 2022

Figure 27. Global High-strength Abrasion Resistant (HSAR) Steel Sales Market Share by Geographic Region (2018-2023)

Figure 28. Global High-strength Abrasion Resistant (HSAR) Steel Revenue Market Share by Geographic Region in 2022

Figure 29. Americas High-strength Abrasion Resistant (HSAR) Steel Sales 2018-2023 (Tons)

Figure 30. Americas High-strength Abrasion Resistant (HSAR) Steel Revenue 2018-2023 (\$ Millions)

Figure 31. APAC High-strength Abrasion Resistant (HSAR) Steel Sales 2018-2023 (Tons)

Figure 32. APAC High-strength Abrasion Resistant (HSAR) Steel Revenue 2018-2023 (\$ Millions)

Figure 33. Europe High-strength Abrasion Resistant (HSAR) Steel Sales 2018-2023 (Tons)

Figure 34. Europe High-strength Abrasion Resistant (HSAR) Steel Revenue 2018-2023 (\$ Millions)

Figure 35. Middle East & Africa High-strength Abrasion Resistant (HSAR) Steel Sales 2018-2023 (Tons)

Figure 36. Middle East & Africa High-strength Abrasion Resistant (HSAR) Steel Revenue 2018-2023 (\$ Millions)

Figure 37. Americas High-strength Abrasion Resistant (HSAR) Steel Sales Market Share by Country in 2022

Figure 38. Americas High-strength Abrasion Resistant (HSAR) Steel Revenue Market Share by Country in 2022

Figure 39. Americas High-strength Abrasion Resistant (HSAR) Steel Sales Market Share by Type (2018-2023)

Figure 40. Americas High-strength Abrasion Resistant (HSAR) Steel Sales Market Share by Application (2018-2023)

Figure 41. United States High-strength Abrasion Resistant (HSAR) Steel Revenue Growth 2018-2023 (\$ Millions)

Figure 42. Canada High-strength Abrasion Resistant (HSAR) Steel Revenue Growth 2018-2023 (\$ Millions)

Figure 43. Mexico High-strength Abrasion Resistant (HSAR) Steel Revenue Growth 2018-2023 (\$ Millions)



Figure 44. Brazil High-strength Abrasion Resistant (HSAR) Steel Revenue Growth 2018-2023 (\$ Millions)

Figure 45. APAC High-strength Abrasion Resistant (HSAR) Steel Sales Market Share by Region in 2022

Figure 46. APAC High-strength Abrasion Resistant (HSAR) Steel Revenue Market Share by Regions in 2022

Figure 47. APAC High-strength Abrasion Resistant (HSAR) Steel Sales Market Share by Type (2018-2023)

Figure 48. APAC High-strength Abrasion Resistant (HSAR) Steel Sales Market Share by Application (2018-2023)

Figure 49. China High-strength Abrasion Resistant (HSAR) Steel Revenue Growth 2018-2023 (\$ Millions)

Figure 50. Japan High-strength Abrasion Resistant (HSAR) Steel Revenue Growth 2018-2023 (\$ Millions)

Figure 51. South Korea High-strength Abrasion Resistant (HSAR) Steel Revenue Growth 2018-2023 (\$ Millions)

Figure 52. Southeast Asia High-strength Abrasion Resistant (HSAR) Steel Revenue Growth 2018-2023 (\$ Millions)

Figure 53. India High-strength Abrasion Resistant (HSAR) Steel Revenue Growth 2018-2023 (\$ Millions)

Figure 54. Australia High-strength Abrasion Resistant (HSAR) Steel Revenue Growth 2018-2023 (\$ Millions)

Figure 55. China Taiwan High-strength Abrasion Resistant (HSAR) Steel Revenue Growth 2018-2023 (\$ Millions)

Figure 56. Europe High-strength Abrasion Resistant (HSAR) Steel Sales Market Share by Country in 2022

Figure 57. Europe High-strength Abrasion Resistant (HSAR) Steel Revenue Market Share by Country in 2022

Figure 58. Europe High-strength Abrasion Resistant (HSAR) Steel Sales Market Share by Type (2018-2023)

Figure 59. Europe High-strength Abrasion Resistant (HSAR) Steel Sales Market Share by Application (2018-2023)

Figure 60. Germany High-strength Abrasion Resistant (HSAR) Steel Revenue Growth 2018-2023 (\$ Millions)

Figure 61. France High-strength Abrasion Resistant (HSAR) Steel Revenue Growth 2018-2023 (\$ Millions)

Figure 62. UK High-strength Abrasion Resistant (HSAR) Steel Revenue Growth 2018-2023 (\$ Millions)

Figure 63. Italy High-strength Abrasion Resistant (HSAR) Steel Revenue Growth



2018-2023 (\$ Millions)

Figure 64. Russia High-strength Abrasion Resistant (HSAR) Steel Revenue Growth 2018-2023 (\$ Millions)

Figure 65. Middle East & Africa High-strength Abrasion Resistant (HSAR) Steel Sales Market Share by Country in 2022

Figure 66. Middle East & Africa High-strength Abrasion Resistant (HSAR) Steel Revenue Market Share by Country in 2022

Figure 67. Middle East & Africa High-strength Abrasion Resistant (HSAR) Steel Sales Market Share by Type (2018-2023)

Figure 68. Middle East & Africa High-strength Abrasion Resistant (HSAR) Steel Sales Market Share by Application (2018-2023)

Figure 69. Egypt High-strength Abrasion Resistant (HSAR) Steel Revenue Growth 2018-2023 (\$ Millions)

Figure 70. South Africa High-strength Abrasion Resistant (HSAR) Steel Revenue Growth 2018-2023 (\$ Millions)

Figure 71. Israel High-strength Abrasion Resistant (HSAR) Steel Revenue Growth 2018-2023 (\$ Millions)

Figure 72. Turkey High-strength Abrasion Resistant (HSAR) Steel Revenue Growth 2018-2023 (\$ Millions)

Figure 73. GCC Country High-strength Abrasion Resistant (HSAR) Steel Revenue Growth 2018-2023 (\$ Millions)

Figure 74. Manufacturing Cost Structure Analysis of High-strength Abrasion Resistant (HSAR) Steel in 2022

Figure 75. Manufacturing Process Analysis of High-strength Abrasion Resistant (HSAR) Steel

Figure 76. Industry Chain Structure of High-strength Abrasion Resistant (HSAR) Steel Figure 77. Channels of Distribution

Figure 78. Global High-strength Abrasion Resistant (HSAR) Steel Sales Market Forecast by Region (2024-2029)

Figure 79. Global High-strength Abrasion Resistant (HSAR) Steel Revenue Market Share Forecast by Region (2024-2029)

Figure 80. Global High-strength Abrasion Resistant (HSAR) Steel Sales Market Share Forecast by Type (2024-2029)

Figure 81. Global High-strength Abrasion Resistant (HSAR) Steel Revenue Market Share Forecast by Type (2024-2029)

Figure 82. Global High-strength Abrasion Resistant (HSAR) Steel Sales Market Share Forecast by Application (2024-2029)

Figure 83. Global High-strength Abrasion Resistant (HSAR) Steel Revenue Market Share Forecast by Application (2024-2029)



I would like to order

Product name: Global High-strength Abrasion Resistant (HSAR) Steel Market Growth 2023-2029

Product link: https://marketpublishers.com/r/G131C676DCCBEN.html

Price: US\$ 3,660.00 (Single User License / Electronic Delivery)

If you want to order Corporate License or Hard Copy, please, contact our Customer

Service:

info@marketpublishers.com

Payment

To pay by Credit Card (Visa, MasterCard, American Express, PayPal), please, click button on product page https://marketpublishers.com/r/G131C676DCCBEN.html

To pay by Wire Transfer, please, fill in your contact details in the form below:

First name:	
Last name:	
Email:	
Company:	
Address:	
City:	
Zip code:	
Country:	
Tel:	
Fax:	
Your message:	
	**All fields are required
	Custumer signature

Please, note that by ordering from marketpublishers.com you are agreeing to our Terms & Conditions at https://marketpublishers.com/docs/terms.html

To place an order via fax simply print this form, fill in the information below and fax the completed form to +44 20 7900 3970