

Global High Purity 2-Hydroxyethyl Methacrylate Market Growth 2024-2030

https://marketpublishers.com/r/GA0FCF441007EN.html

Date: August 2024

Pages: 122

Price: US\$ 3,660.00 (Single User License)

ID: GA0FCF441007EN

Abstracts

The report requires updating with new data and is sent in 48 hours after order is placed.

High-purity 2-hydroxyethyl methacrylate is an important organic compound mainly used in the manufacture of various polymers and resins. For many applications, high purity 2-hydroxyethyl methacrylate is necessary to ensure final product performance and quality. High purity means the compound contains very low levels of impurities. High-purity 2-hydroxyethyl methacrylate is an important organic compound widely used in the polymer and resin industry. Its high purity ensures the quality and performance of the final product.

The global High Purity 2-Hydroxyethyl Methacrylate market size is projected to grow from US\$ million in 2024 to US\$ million in 2030; it is expected to grow at a CAGR of %from 2024 to 2030.

LP Information, Inc. (LPI) 'newest research report, the "High Purity 2-Hydroxyethyl Methacrylate Industry Forecast" looks at past sales and reviews total world High Purity 2-Hydroxyethyl Methacrylate sales in 2023, providing a comprehensive analysis by region and market sector of projected High Purity 2-Hydroxyethyl Methacrylate sales for 2024 through 2030. With High Purity 2-Hydroxyethyl Methacrylate sales broken down by region, market sector and sub-sector, this report provides a detailed analysis in US\$ millions of the world High Purity 2-Hydroxyethyl Methacrylate industry.

This Insight Report provides a comprehensive analysis of the global High Purity 2-Hydroxyethyl Methacrylate landscape and highlights key trends related to product segmentation, company formation, revenue, and market share, latest development, and M&A activity. This report also analyzes the strategies of leading global companies with



a focus on High Purity 2-Hydroxyethyl Methacrylate portfolios and capabilities, market entry strategies, market positions, and geographic footprints, to better understand these firms' unique position in an accelerating global High Purity 2-Hydroxyethyl Methacrylate market.

This Insight Report evaluates the key market trends, drivers, and affecting factors shaping the global outlook for High Purity 2-Hydroxyethyl Methacrylate and breaks down the forecast by Type, by Application, geography, and market size to highlight emerging pockets of opportunity. With a transparent methodology based on hundreds of bottom-up qualitative and quantitative market inputs, this study forecast offers a highly nuanced view of the current state and future trajectory in the global High Purity 2-Hydroxyethyl Methacrylate.

United States market for High Purity 2-Hydroxyethyl Methacrylate is estimated to increase from US\$ million in 2023 to US\$ million by 2030, at a CAGR of % from 2024 through 2030.

China market for High Purity 2-Hydroxyethyl Methacrylate is estimated to increase from US\$ million in 2023 to US\$ million by 2030, at a CAGR of % from 2024 through 2030.

Europe market for High Purity 2-Hydroxyethyl Methacrylate is estimated to increase from US\$ million in 2023 to US\$ million by 2030, at a CAGR of % from 2024 through 2030.

Global key High Purity 2-Hydroxyethyl Methacrylate players cover Mitsubishi Chemical, Dow, Rohm GmbH, Geo, Nippon Shokubai, etc. In terms of revenue, the global two largest companies occupied for a share nearly

% in 2023.

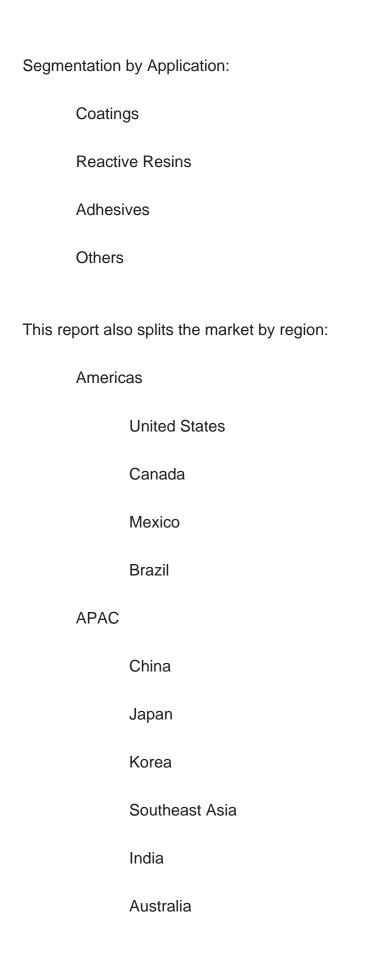
This report presents a comprehensive overview, market shares, and growth opportunities of High Purity 2-Hydroxyethyl Methacrylate market by product type, application, key manufacturers and key regions and countries.

Segmentation by Type:

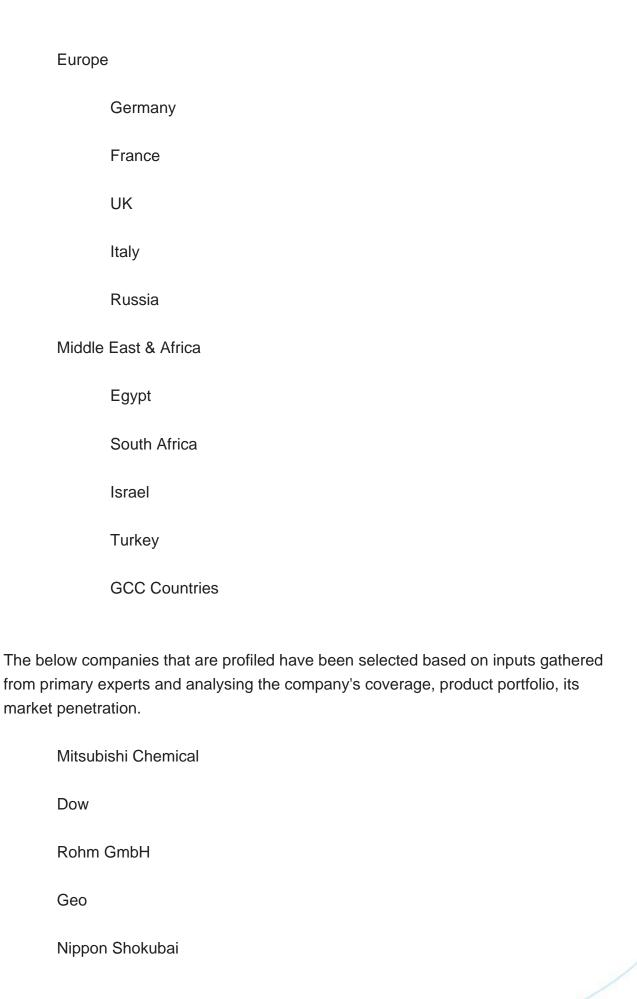
?97%

?99%

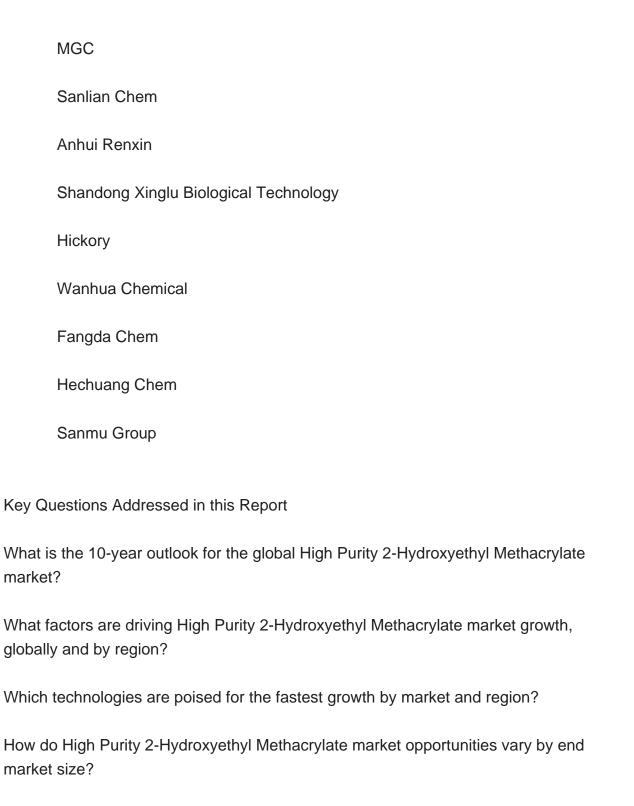












How does High Purity 2-Hydroxyethyl Methacrylate break out by Type, by Application?



Contents

1 SCOPE OF THE REPORT

- 1.1 Market Introduction
- 1.2 Years Considered
- 1.3 Research Objectives
- 1.4 Market Research Methodology
- 1.5 Research Process and Data Source
- 1.6 Economic Indicators
- 1.7 Currency Considered
- 1.8 Market Estimation Caveats

2 EXECUTIVE SUMMARY

- 2.1 World Market Overview
 - 2.1.1 Global High Purity 2-Hydroxyethyl Methacrylate Annual Sales 2019-2030
- 2.1.2 World Current & Future Analysis for High Purity 2-Hydroxyethyl Methacrylate by Geographic Region, 2019, 2023 & 2030
- 2.1.3 World Current & Future Analysis for High Purity 2-Hydroxyethyl Methacrylate by Country/Region, 2019, 2023 & 2030
- 2.2 High Purity 2-Hydroxyethyl Methacrylate Segment by Type
 - 2.2.1 ?97%
 - 2.2.2 ?99%
- 2.3 High Purity 2-Hydroxyethyl Methacrylate Sales by Type
- 2.3.1 Global High Purity 2-Hydroxyethyl Methacrylate Sales Market Share by Type (2019-2024)
- 2.3.2 Global High Purity 2-Hydroxyethyl Methacrylate Revenue and Market Share by Type (2019-2024)
 - 2.3.3 Global High Purity 2-Hydroxyethyl Methacrylate Sale Price by Type (2019-2024)
- 2.4 High Purity 2-Hydroxyethyl Methacrylate Segment by Application
 - 2.4.1 Coatings
 - 2.4.2 Reactive Resins
 - 2.4.3 Adhesives
 - 2.4.4 Others
- 2.5 High Purity 2-Hydroxyethyl Methacrylate Sales by Application
- 2.5.1 Global High Purity 2-Hydroxyethyl Methacrylate Sale Market Share by Application (2019-2024)
- 2.5.2 Global High Purity 2-Hydroxyethyl Methacrylate Revenue and Market Share by



Application (2019-2024)

2.5.3 Global High Purity 2-Hydroxyethyl Methacrylate Sale Price by Application (2019-2024)

3 GLOBAL BY COMPANY

- 3.1 Global High Purity 2-Hydroxyethyl Methacrylate Breakdown Data by Company
- 3.1.1 Global High Purity 2-Hydroxyethyl Methacrylate Annual Sales by Company (2019-2024)
- 3.1.2 Global High Purity 2-Hydroxyethyl Methacrylate Sales Market Share by Company (2019-2024)
- 3.2 Global High Purity 2-Hydroxyethyl Methacrylate Annual Revenue by Company (2019-2024)
- 3.2.1 Global High Purity 2-Hydroxyethyl Methacrylate Revenue by Company (2019-2024)
- 3.2.2 Global High Purity 2-Hydroxyethyl Methacrylate Revenue Market Share by Company (2019-2024)
- 3.3 Global High Purity 2-Hydroxyethyl Methacrylate Sale Price by Company
- 3.4 Key Manufacturers High Purity 2-Hydroxyethyl Methacrylate Producing Area Distribution, Sales Area, Product Type
- 3.4.1 Key Manufacturers High Purity 2-Hydroxyethyl Methacrylate Product Location Distribution
- 3.4.2 Players High Purity 2-Hydroxyethyl Methacrylate Products Offered
- 3.5 Market Concentration Rate Analysis
 - 3.5.1 Competition Landscape Analysis
 - 3.5.2 Concentration Ratio (CR3, CR5 and CR10) & (2019-2024)
- 3.6 New Products and Potential Entrants
- 3.7 Market M&A Activity & Strategy

4 WORLD HISTORIC REVIEW FOR HIGH PURITY 2-HYDROXYETHYL METHACRYLATE BY GEOGRAPHIC REGION

- 4.1 World Historic High Purity 2-Hydroxyethyl Methacrylate Market Size by Geographic Region (2019-2024)
- 4.1.1 Global High Purity 2-Hydroxyethyl Methacrylate Annual Sales by Geographic Region (2019-2024)
- 4.1.2 Global High Purity 2-Hydroxyethyl Methacrylate Annual Revenue by Geographic Region (2019-2024)
- 4.2 World Historic High Purity 2-Hydroxyethyl Methacrylate Market Size by



Country/Region (2019-2024)

- 4.2.1 Global High Purity 2-Hydroxyethyl Methacrylate Annual Sales by Country/Region (2019-2024)
- 4.2.2 Global High Purity 2-Hydroxyethyl Methacrylate Annual Revenue by Country/Region (2019-2024)
- 4.3 Americas High Purity 2-Hydroxyethyl Methacrylate Sales Growth
- 4.4 APAC High Purity 2-Hydroxyethyl Methacrylate Sales Growth
- 4.5 Europe High Purity 2-Hydroxyethyl Methacrylate Sales Growth
- 4.6 Middle East & Africa High Purity 2-Hydroxyethyl Methacrylate Sales Growth

5 AMERICAS

- 5.1 Americas High Purity 2-Hydroxyethyl Methacrylate Sales by Country
 - 5.1.1 Americas High Purity 2-Hydroxyethyl Methacrylate Sales by Country (2019-2024)
- 5.1.2 Americas High Purity 2-Hydroxyethyl Methacrylate Revenue by Country (2019-2024)
- 5.2 Americas High Purity 2-Hydroxyethyl Methacrylate Sales by Type (2019-2024)
- 5.3 Americas High Purity 2-Hydroxyethyl Methacrylate Sales by Application (2019-2024)
- 5.4 United States
- 5.5 Canada
- 5.6 Mexico
- 5.7 Brazil

6 APAC

- 6.1 APAC High Purity 2-Hydroxyethyl Methacrylate Sales by Region
 - 6.1.1 APAC High Purity 2-Hydroxyethyl Methacrylate Sales by Region (2019-2024)
 - 6.1.2 APAC High Purity 2-Hydroxyethyl Methacrylate Revenue by Region (2019-2024)
- 6.2 APAC High Purity 2-Hydroxyethyl Methacrylate Sales by Type (2019-2024)
- 6.3 APAC High Purity 2-Hydroxyethyl Methacrylate Sales by Application (2019-2024)
- 6.4 China
- 6.5 Japan
- 6.6 South Korea
- 6.7 Southeast Asia
- 6.8 India
- 6.9 Australia
- 6.10 China Taiwan

7 EUROPE



- 7.1 Europe High Purity 2-Hydroxyethyl Methacrylate by Country
 - 7.1.1 Europe High Purity 2-Hydroxyethyl Methacrylate Sales by Country (2019-2024)
- 7.1.2 Europe High Purity 2-Hydroxyethyl Methacrylate Revenue by Country (2019-2024)
- 7.2 Europe High Purity 2-Hydroxyethyl Methacrylate Sales by Type (2019-2024)
- 7.3 Europe High Purity 2-Hydroxyethyl Methacrylate Sales by Application (2019-2024)
- 7.4 Germany
- 7.5 France
- 7.6 UK
- 7.7 Italy
- 7.8 Russia

8 MIDDLE EAST & AFRICA

- 8.1 Middle East & Africa High Purity 2-Hydroxyethyl Methacrylate by Country
- 8.1.1 Middle East & Africa High Purity 2-Hydroxyethyl Methacrylate Sales by Country (2019-2024)
- 8.1.2 Middle East & Africa High Purity 2-Hydroxyethyl Methacrylate Revenue by Country (2019-2024)
- 8.2 Middle East & Africa High Purity 2-Hydroxyethyl Methacrylate Sales by Type (2019-2024)
- 8.3 Middle East & Africa High Purity 2-Hydroxyethyl Methacrylate Sales by Application (2019-2024)
- 8.4 Egypt
- 8.5 South Africa
- 8.6 Israel
- 8.7 Turkey
- 8.8 GCC Countries

9 MARKET DRIVERS, CHALLENGES AND TRENDS

- 9.1 Market Drivers & Growth Opportunities
- 9.2 Market Challenges & Risks
- 9.3 Industry Trends

10 MANUFACTURING COST STRUCTURE ANALYSIS

10.1 Raw Material and Suppliers



- 10.2 Manufacturing Cost Structure Analysis of High Purity 2-Hydroxyethyl Methacrylate
- 10.3 Manufacturing Process Analysis of High Purity 2-Hydroxyethyl Methacrylate
- 10.4 Industry Chain Structure of High Purity 2-Hydroxyethyl Methacrylate

11 MARKETING, DISTRIBUTORS AND CUSTOMER

- 11.1 Sales Channel
 - 11.1.1 Direct Channels
 - 11.1.2 Indirect Channels
- 11.2 High Purity 2-Hydroxyethyl Methacrylate Distributors
- 11.3 High Purity 2-Hydroxyethyl Methacrylate Customer

12 WORLD FORECAST REVIEW FOR HIGH PURITY 2-HYDROXYETHYL METHACRYLATE BY GEOGRAPHIC REGION

- 12.1 Global High Purity 2-Hydroxyethyl Methacrylate Market Size Forecast by Region
- 12.1.1 Global High Purity 2-Hydroxyethyl Methacrylate Forecast by Region (2025-2030)
- 12.1.2 Global High Purity 2-Hydroxyethyl Methacrylate Annual Revenue Forecast by Region (2025-2030)
- 12.2 Americas Forecast by Country (2025-2030)
- 12.3 APAC Forecast by Region (2025-2030)
- 12.4 Europe Forecast by Country (2025-2030)
- 12.5 Middle East & Africa Forecast by Country (2025-2030)
- 12.6 Global High Purity 2-Hydroxyethyl Methacrylate Forecast by Type (2025-2030)
- 12.7 Global High Purity 2-Hydroxyethyl Methacrylate Forecast by Application (2025-2030)

13 KEY PLAYERS ANALYSIS

- 13.1 Mitsubishi Chemical
 - 13.1.1 Mitsubishi Chemical Company Information
- 13.1.2 Mitsubishi Chemical High Purity 2-Hydroxyethyl Methacrylate Product Portfolios and Specifications
- 13.1.3 Mitsubishi Chemical High Purity 2-Hydroxyethyl Methacrylate Sales, Revenue, Price and Gross Margin (2019-2024)
 - 13.1.4 Mitsubishi Chemical Main Business Overview
 - 13.1.5 Mitsubishi Chemical Latest Developments
- 13.2 Dow



- 13.2.1 Dow Company Information
- 13.2.2 Dow High Purity 2-Hydroxyethyl Methacrylate Product Portfolios and Specifications
- 13.2.3 Dow High Purity 2-Hydroxyethyl Methacrylate Sales, Revenue, Price and Gross Margin (2019-2024)
 - 13.2.4 Dow Main Business Overview
 - 13.2.5 Dow Latest Developments
- 13.3 Rohm GmbH
 - 13.3.1 Rohm GmbH Company Information
- 13.3.2 Rohm GmbH High Purity 2-Hydroxyethyl Methacrylate Product Portfolios and Specifications
- 13.3.3 Rohm GmbH High Purity 2-Hydroxyethyl Methacrylate Sales, Revenue, Price and Gross Margin (2019-2024)
 - 13.3.4 Rohm GmbH Main Business Overview
 - 13.3.5 Rohm GmbH Latest Developments
- 13.4 Geo
 - 13.4.1 Geo Company Information
- 13.4.2 Geo High Purity 2-Hydroxyethyl Methacrylate Product Portfolios and Specifications
- 13.4.3 Geo High Purity 2-Hydroxyethyl Methacrylate Sales, Revenue, Price and Gross Margin (2019-2024)
 - 13.4.4 Geo Main Business Overview
 - 13.4.5 Geo Latest Developments
- 13.5 Nippon Shokubai
 - 13.5.1 Nippon Shokubai Company Information
- 13.5.2 Nippon Shokubai High Purity 2-Hydroxyethyl Methacrylate Product Portfolios and Specifications
- 13.5.3 Nippon Shokubai High Purity 2-Hydroxyethyl Methacrylate Sales, Revenue, Price and Gross Margin (2019-2024)
 - 13.5.4 Nippon Shokubai Main Business Overview
 - 13.5.5 Nippon Shokubai Latest Developments
- 13.6 MGC
 - 13.6.1 MGC Company Information
- 13.6.2 MGC High Purity 2-Hydroxyethyl Methacrylate Product Portfolios and Specifications
- 13.6.3 MGC High Purity 2-Hydroxyethyl Methacrylate Sales, Revenue, Price and Gross Margin (2019-2024)
 - 13.6.4 MGC Main Business Overview
 - 13.6.5 MGC Latest Developments



- 13.7 Sanlian Chem
 - 13.7.1 Sanlian Chem Company Information
- 13.7.2 Sanlian Chem High Purity 2-Hydroxyethyl Methacrylate Product Portfolios and Specifications
- 13.7.3 Sanlian Chem High Purity 2-Hydroxyethyl Methacrylate Sales, Revenue, Price and Gross Margin (2019-2024)
 - 13.7.4 Sanlian Chem Main Business Overview
 - 13.7.5 Sanlian Chem Latest Developments
- 13.8 Anhui Renxin
 - 13.8.1 Anhui Renxin Company Information
- 13.8.2 Anhui Renxin High Purity 2-Hydroxyethyl Methacrylate Product Portfolios and Specifications
- 13.8.3 Anhui Renxin High Purity 2-Hydroxyethyl Methacrylate Sales, Revenue, Price and Gross Margin (2019-2024)
 - 13.8.4 Anhui Renxin Main Business Overview
 - 13.8.5 Anhui Renxin Latest Developments
- 13.9 Shandong Xinglu Biological Technology
- 13.9.1 Shandong Xinglu Biological Technology Company Information
- 13.9.2 Shandong Xinglu Biological Technology High Purity 2-Hydroxyethyl

Methacrylate Product Portfolios and Specifications

13.9.3 Shandong Xinglu Biological Technology High Purity 2-Hydroxyethyl

Methacrylate Sales, Revenue, Price and Gross Margin (2019-2024)

- 13.9.4 Shandong Xinglu Biological Technology Main Business Overview
- 13.9.5 Shandong Xinglu Biological Technology Latest Developments
- 13.10 Hickory
 - 13.10.1 Hickory Company Information
- 13.10.2 Hickory High Purity 2-Hydroxyethyl Methacrylate Product Portfolios and Specifications
- 13.10.3 Hickory High Purity 2-Hydroxyethyl Methacrylate Sales, Revenue, Price and Gross Margin (2019-2024)
 - 13.10.4 Hickory Main Business Overview
 - 13.10.5 Hickory Latest Developments
- 13.11 Wanhua Chemical
 - 13.11.1 Wanhua Chemical Company Information
- 13.11.2 Wanhua Chemical High Purity 2-Hydroxyethyl Methacrylate Product Portfolios and Specifications
- 13.11.3 Wanhua Chemical High Purity 2-Hydroxyethyl Methacrylate Sales, Revenue, Price and Gross Margin (2019-2024)
 - 13.11.4 Wanhua Chemical Main Business Overview



- 13.11.5 Wanhua Chemical Latest Developments
- 13.12 Fangda Chem
 - 13.12.1 Fangda Chem Company Information
- 13.12.2 Fangda Chem High Purity 2-Hydroxyethyl Methacrylate Product Portfolios and Specifications
- 13.12.3 Fangda Chem High Purity 2-Hydroxyethyl Methacrylate Sales, Revenue, Price and Gross Margin (2019-2024)
 - 13.12.4 Fangda Chem Main Business Overview
 - 13.12.5 Fangda Chem Latest Developments
- 13.13 Hechuang Chem
 - 13.13.1 Hechuang Chem Company Information
- 13.13.2 Hechuang Chem High Purity 2-Hydroxyethyl Methacrylate Product Portfolios and Specifications
- 13.13.3 Hechuang Chem High Purity 2-Hydroxyethyl Methacrylate Sales, Revenue, Price and Gross Margin (2019-2024)
 - 13.13.4 Hechuang Chem Main Business Overview
 - 13.13.5 Hechuang Chem Latest Developments
- 13.14 Sanmu Group
 - 13.14.1 Sanmu Group Company Information
- 13.14.2 Sanmu Group High Purity 2-Hydroxyethyl Methacrylate Product Portfolios and Specifications
- 13.14.3 Sanmu Group High Purity 2-Hydroxyethyl Methacrylate Sales, Revenue, Price and Gross Margin (2019-2024)
 - 13.14.4 Sanmu Group Main Business Overview
 - 13.14.5 Sanmu Group Latest Developments

14 RESEARCH FINDINGS AND CONCLUSION



List Of Tables

LIST OF TABLES

Table 1. High Purity 2-Hydroxyethyl Methacrylate Annual Sales CAGR by Geographic Region (2019, 2023 & 2030) & (\$ millions)

Table 2. High Purity 2-Hydroxyethyl Methacrylate Annual Sales CAGR by Country/Region (2019, 2023 & 2030) & (\$ millions)

Table 3. Major Players of ?97%

Table 4. Major Players of ?99%

Table 5. Global High Purity 2-Hydroxyethyl Methacrylate Sales by Type (2019-2024) & (Tons)

Table 6. Global High Purity 2-Hydroxyethyl Methacrylate Sales Market Share by Type (2019-2024)

Table 7. Global High Purity 2-Hydroxyethyl Methacrylate Revenue by Type (2019-2024) & (\$ million)

Table 8. Global High Purity 2-Hydroxyethyl Methacrylate Revenue Market Share by Type (2019-2024)

Table 9. Global High Purity 2-Hydroxyethyl Methacrylate Sale Price by Type (2019-2024) & (US\$/Ton)

Table 10. Global High Purity 2-Hydroxyethyl Methacrylate Sale by Application (2019-2024) & (Tons)

Table 11. Global High Purity 2-Hydroxyethyl Methacrylate Sale Market Share by Application (2019-2024)

Table 12. Global High Purity 2-Hydroxyethyl Methacrylate Revenue by Application (2019-2024) & (\$ million)

Table 13. Global High Purity 2-Hydroxyethyl Methacrylate Revenue Market Share by Application (2019-2024)

Table 14. Global High Purity 2-Hydroxyethyl Methacrylate Sale Price by Application (2019-2024) & (US\$/Ton)

Table 15. Global High Purity 2-Hydroxyethyl Methacrylate Sales by Company (2019-2024) & (Tons)

Table 16. Global High Purity 2-Hydroxyethyl Methacrylate Sales Market Share by Company (2019-2024)

Table 17. Global High Purity 2-Hydroxyethyl Methacrylate Revenue by Company (2019-2024) & (\$ millions)

Table 18. Global High Purity 2-Hydroxyethyl Methacrylate Revenue Market Share by Company (2019-2024)

Table 19. Global High Purity 2-Hydroxyethyl Methacrylate Sale Price by Company



(2019-2024) & (US\$/Ton)

Table 20. Key Manufacturers High Purity 2-Hydroxyethyl Methacrylate Producing Area Distribution and Sales Area

Table 21. Players High Purity 2-Hydroxyethyl Methacrylate Products Offered

Table 22. High Purity 2-Hydroxyethyl Methacrylate Concentration Ratio (CR3, CR5 and CR10) & (2019-2024)

Table 23. New Products and Potential Entrants

Table 24. Market M&A Activity & Strategy

Table 25. Global High Purity 2-Hydroxyethyl Methacrylate Sales by Geographic Region (2019-2024) & (Tons)

Table 26. Global High Purity 2-Hydroxyethyl Methacrylate Sales Market Share Geographic Region (2019-2024)

Table 27. Global High Purity 2-Hydroxyethyl Methacrylate Revenue by Geographic Region (2019-2024) & (\$ millions)

Table 28. Global High Purity 2-Hydroxyethyl Methacrylate Revenue Market Share by Geographic Region (2019-2024)

Table 29. Global High Purity 2-Hydroxyethyl Methacrylate Sales by Country/Region (2019-2024) & (Tons)

Table 30. Global High Purity 2-Hydroxyethyl Methacrylate Sales Market Share by Country/Region (2019-2024)

Table 31. Global High Purity 2-Hydroxyethyl Methacrylate Revenue by Country/Region (2019-2024) & (\$ millions)

Table 32. Global High Purity 2-Hydroxyethyl Methacrylate Revenue Market Share by Country/Region (2019-2024)

Table 33. Americas High Purity 2-Hydroxyethyl Methacrylate Sales by Country (2019-2024) & (Tons)

Table 34. Americas High Purity 2-Hydroxyethyl Methacrylate Sales Market Share by Country (2019-2024)

Table 35. Americas High Purity 2-Hydroxyethyl Methacrylate Revenue by Country (2019-2024) & (\$ millions)

Table 36. Americas High Purity 2-Hydroxyethyl Methacrylate Sales by Type (2019-2024) & (Tons)

Table 37. Americas High Purity 2-Hydroxyethyl Methacrylate Sales by Application (2019-2024) & (Tons)

Table 38. APAC High Purity 2-Hydroxyethyl Methacrylate Sales by Region (2019-2024) & (Tons)

Table 39. APAC High Purity 2-Hydroxyethyl Methacrylate Sales Market Share by Region (2019-2024)

Table 40. APAC High Purity 2-Hydroxyethyl Methacrylate Revenue by Region



(2019-2024) & (\$ millions)

Table 41. APAC High Purity 2-Hydroxyethyl Methacrylate Sales by Type (2019-2024) & (Tons)

Table 42. APAC High Purity 2-Hydroxyethyl Methacrylate Sales by Application (2019-2024) & (Tons)

Table 43. Europe High Purity 2-Hydroxyethyl Methacrylate Sales by Country (2019-2024) & (Tons)

Table 44. Europe High Purity 2-Hydroxyethyl Methacrylate Revenue by Country (2019-2024) & (\$ millions)

Table 45. Europe High Purity 2-Hydroxyethyl Methacrylate Sales by Type (2019-2024) & (Tons)

Table 46. Europe High Purity 2-Hydroxyethyl Methacrylate Sales by Application (2019-2024) & (Tons)

Table 47. Middle East & Africa High Purity 2-Hydroxyethyl Methacrylate Sales by Country (2019-2024) & (Tons)

Table 48. Middle East & Africa High Purity 2-Hydroxyethyl Methacrylate Revenue Market Share by Country (2019-2024)

Table 49. Middle East & Africa High Purity 2-Hydroxyethyl Methacrylate Sales by Type (2019-2024) & (Tons)

Table 50. Middle East & Africa High Purity 2-Hydroxyethyl Methacrylate Sales by Application (2019-2024) & (Tons)

Table 51. Key Market Drivers & Growth Opportunities of High Purity 2-Hydroxyethyl Methacrylate

Table 52. Key Market Challenges & Risks of High Purity 2-Hydroxyethyl Methacrylate

Table 53. Key Industry Trends of High Purity 2-Hydroxyethyl Methacrylate

Table 54. High Purity 2-Hydroxyethyl Methacrylate Raw Material

Table 55. Key Suppliers of Raw Materials

Table 56. High Purity 2-Hydroxyethyl Methacrylate Distributors List

Table 57. High Purity 2-Hydroxyethyl Methacrylate Customer List

Table 58. Global High Purity 2-Hydroxyethyl Methacrylate Sales Forecast by Region (2025-2030) & (Tons)

Table 59. Global High Purity 2-Hydroxyethyl Methacrylate Revenue Forecast by Region (2025-2030) & (\$ millions)

Table 60. Americas High Purity 2-Hydroxyethyl Methacrylate Sales Forecast by Country (2025-2030) & (Tons)

Table 61. Americas High Purity 2-Hydroxyethyl Methacrylate Annual Revenue Forecast by Country (2025-2030) & (\$ millions)

Table 62. APAC High Purity 2-Hydroxyethyl Methacrylate Sales Forecast by Region (2025-2030) & (Tons)



Table 63. APAC High Purity 2-Hydroxyethyl Methacrylate Annual Revenue Forecast by Region (2025-2030) & (\$ millions)

Table 64. Europe High Purity 2-Hydroxyethyl Methacrylate Sales Forecast by Country (2025-2030) & (Tons)

Table 65. Europe High Purity 2-Hydroxyethyl Methacrylate Revenue Forecast by Country (2025-2030) & (\$ millions)

Table 66. Middle East & Africa High Purity 2-Hydroxyethyl Methacrylate Sales Forecast by Country (2025-2030) & (Tons)

Table 67. Middle East & Africa High Purity 2-Hydroxyethyl Methacrylate Revenue Forecast by Country (2025-2030) & (\$ millions)

Table 68. Global High Purity 2-Hydroxyethyl Methacrylate Sales Forecast by Type (2025-2030) & (Tons)

Table 69. Global High Purity 2-Hydroxyethyl Methacrylate Revenue Forecast by Type (2025-2030) & (\$ millions)

Table 70. Global High Purity 2-Hydroxyethyl Methacrylate Sales Forecast by Application (2025-2030) & (Tons)

Table 71. Global High Purity 2-Hydroxyethyl Methacrylate Revenue Forecast by Application (2025-2030) & (\$ millions)

Table 72. Mitsubishi Chemical Basic Information, High Purity 2-Hydroxyethyl Methacrylate Manufacturing Base, Sales Area and Its Competitors

Table 73. Mitsubishi Chemical High Purity 2-Hydroxyethyl Methacrylate Product Portfolios and Specifications

Table 74. Mitsubishi Chemical High Purity 2-Hydroxyethyl Methacrylate Sales (Tons),

Revenue (\$ Million), Price (US\$/Ton) and Gross Margin (2019-2024)

Table 75. Mitsubishi Chemical Main Business

Table 76. Mitsubishi Chemical Latest Developments

Table 77. Dow Basic Information, High Purity 2-Hydroxyethyl Methacrylate

Manufacturing Base, Sales Area and Its Competitors

Table 78. Dow High Purity 2-Hydroxyethyl Methacrylate Product Portfolios and Specifications

Table 79. Dow High Purity 2-Hydroxyethyl Methacrylate Sales (Tons), Revenue (\$ Million), Price (US\$/Ton) and Gross Margin (2019-2024)

Table 80. Dow Main Business

Table 81. Dow Latest Developments

Table 82. Rohm GmbH Basic Information, High Purity 2-Hydroxyethyl Methacrylate Manufacturing Base, Sales Area and Its Competitors

Table 83. Rohm GmbH High Purity 2-Hydroxyethyl Methacrylate Product Portfolios and Specifications

Table 84. Rohm GmbH High Purity 2-Hydroxyethyl Methacrylate Sales (Tons), Revenue



(\$ Million), Price (US\$/Ton) and Gross Margin (2019-2024)

Table 85. Rohm GmbH Main Business

Table 86. Rohm GmbH Latest Developments

Table 87. Geo Basic Information, High Purity 2-Hydroxyethyl Methacrylate

Manufacturing Base, Sales Area and Its Competitors

Table 88. Geo High Purity 2-Hydroxyethyl Methacrylate Product Portfolios and Specifications

Table 89. Geo High Purity 2-Hydroxyethyl Methacrylate Sales (Tons), Revenue (\$ Million), Price (US\$/Ton) and Gross Margin (2019-2024)

Table 90. Geo Main Business

Table 91. Geo Latest Developments

Table 92. Nippon Shokubai Basic Information, High Purity 2-Hydroxyethyl Methacrylate Manufacturing Base, Sales Area and Its Competitors

Table 93. Nippon Shokubai High Purity 2-Hydroxyethyl Methacrylate Product Portfolios and Specifications

Table 94. Nippon Shokubai High Purity 2-Hydroxyethyl Methacrylate Sales (Tons),

Revenue (\$ Million), Price (US\$/Ton) and Gross Margin (2019-2024)

Table 95. Nippon Shokubai Main Business

Table 96. Nippon Shokubai Latest Developments

Table 97. MGC Basic Information, High Purity 2-Hydroxyethyl Methacrylate

Manufacturing Base, Sales Area and Its Competitors

Table 98. MGC High Purity 2-Hydroxyethyl Methacrylate Product Portfolios and Specifications

Table 99. MGC High Purity 2-Hydroxyethyl Methacrylate Sales (Tons), Revenue (\$ Million), Price (US\$/Ton) and Gross Margin (2019-2024)

Table 100. MGC Main Business

Table 101. MGC Latest Developments

Table 102. Sanlian Chem Basic Information, High Purity 2-Hydroxyethyl Methacrylate Manufacturing Base, Sales Area and Its Competitors

Table 103. Sanlian Chem High Purity 2-Hydroxyethyl Methacrylate Product Portfolios and Specifications

Table 104. Sanlian Chem High Purity 2-Hydroxyethyl Methacrylate Sales (Tons),

Revenue (\$ Million), Price (US\$/Ton) and Gross Margin (2019-2024)

Table 105. Sanlian Chem Main Business

Table 106. Sanlian Chem Latest Developments

Table 107. Anhui Renxin Basic Information, High Purity 2-Hydroxyethyl Methacrylate Manufacturing Base, Sales Area and Its Competitors

Table 108. Anhui Renxin High Purity 2-Hydroxyethyl Methacrylate Product Portfolios and Specifications



Table 109. Anhui Renxin High Purity 2-Hydroxyethyl Methacrylate Sales (Tons),

Revenue (\$ Million), Price (US\$/Ton) and Gross Margin (2019-2024)

Table 110. Anhui Renxin Main Business

Table 111. Anhui Renxin Latest Developments

Table 112. Shandong Xinglu Biological Technology Basic Information, High Purity

2-Hydroxyethyl Methacrylate Manufacturing Base, Sales Area and Its Competitors

Table 113. Shandong Xinglu Biological Technology High Purity 2-Hydroxyethyl

Methacrylate Product Portfolios and Specifications

Table 114. Shandong Xinglu Biological Technology High Purity 2-Hydroxyethyl Methacrylate Sales (Tons), Revenue (\$ Million), Price (US\$/Ton) and Gross Margin (2019-2024)

Table 115. Shandong Xinglu Biological Technology Main Business

Table 116. Shandong Xinglu Biological Technology Latest Developments

Table 117. Hickory Basic Information, High Purity 2-Hydroxyethyl Methacrylate

Manufacturing Base, Sales Area and Its Competitors

Table 118. Hickory High Purity 2-Hydroxyethyl Methacrylate Product Portfolios and Specifications

Table 119. Hickory High Purity 2-Hydroxyethyl Methacrylate Sales (Tons), Revenue (\$ Million), Price (US\$/Ton) and Gross Margin (2019-2024)

Table 120. Hickory Main Business

Table 121. Hickory Latest Developments

Table 122. Wanhua Chemical Basic Information, High Purity 2-Hydroxyethyl

Methacrylate Manufacturing Base, Sales Area and Its Competitors

Table 123. Wanhua Chemical High Purity 2-Hydroxyethyl Methacrylate Product Portfolios and Specifications

Table 124. Wanhua Chemical High Purity 2-Hydroxyethyl Methacrylate Sales (Tons),

Revenue (\$ Million), Price (US\$/Ton) and Gross Margin (2019-2024)

Table 125. Wanhua Chemical Main Business

Table 126. Wanhua Chemical Latest Developments

Table 127. Fangda Chem Basic Information, High Purity 2-Hydroxyethyl Methacrylate Manufacturing Base, Sales Area and Its Competitors

Table 128. Fangda Chem High Purity 2-Hydroxyethyl Methacrylate Product Portfolios and Specifications

Table 129. Fangda Chem High Purity 2-Hydroxyethyl Methacrylate Sales (Tons),

Revenue (\$ Million), Price (US\$/Ton) and Gross Margin (2019-2024)

Table 130. Fangda Chem Main Business

Table 131. Fangda Chem Latest Developments

Table 132. Hechuang Chem Basic Information, High Purity 2-Hydroxyethyl Methacrylate Manufacturing Base, Sales Area and Its Competitors



Table 133. Hechuang Chem High Purity 2-Hydroxyethyl Methacrylate Product Portfolios and Specifications

Table 134. Hechuang Chem High Purity 2-Hydroxyethyl Methacrylate Sales (Tons),

Revenue (\$ Million), Price (US\$/Ton) and Gross Margin (2019-2024)

Table 135. Hechuang Chem Main Business

Table 136. Hechuang Chem Latest Developments

Table 137. Sanmu Group Basic Information, High Purity 2-Hydroxyethyl Methacrylate Manufacturing Base, Sales Area and Its Competitors

Table 138. Sanmu Group High Purity 2-Hydroxyethyl Methacrylate Product Portfolios and Specifications

Table 139. Sanmu Group High Purity 2-Hydroxyethyl Methacrylate Sales (Tons),

Revenue (\$ Million), Price (US\$/Ton) and Gross Margin (2019-2024)

Table 140. Sanmu Group Main Business

Table 141. Sanmu Group Latest Developments



List Of Figures

LIST OF FIGURES

- Figure 1. Picture of High Purity 2-Hydroxyethyl Methacrylate
- Figure 2. High Purity 2-Hydroxyethyl Methacrylate Report Years Considered
- Figure 3. Research Objectives
- Figure 4. Research Methodology
- Figure 5. Research Process and Data Source
- Figure 6. Global High Purity 2-Hydroxyethyl Methacrylate Sales Growth Rate 2019-2030 (Tons)
- Figure 7. Global High Purity 2-Hydroxyethyl Methacrylate Revenue Growth Rate 2019-2030 (\$ millions)
- Figure 8. High Purity 2-Hydroxyethyl Methacrylate Sales by Geographic Region (2019, 2023 & 2030) & (\$ millions)
- Figure 9. High Purity 2-Hydroxyethyl Methacrylate Sales Market Share by Country/Region (2023)
- Figure 10. High Purity 2-Hydroxyethyl Methacrylate Sales Market Share by Country/Region (2019, 2023 & 2030)
- Figure 11. Product Picture of ?97%
- Figure 12. Product Picture of ?99%
- Figure 13. Global High Purity 2-Hydroxyethyl Methacrylate Sales Market Share by Type in 2023
- Figure 14. Global High Purity 2-Hydroxyethyl Methacrylate Revenue Market Share by Type (2019-2024)
- Figure 15. High Purity 2-Hydroxyethyl Methacrylate Consumed in Coatings
- Figure 16. Global High Purity 2-Hydroxyethyl Methacrylate Market: Coatings (2019-2024) & (Tons)
- Figure 17. High Purity 2-Hydroxyethyl Methacrylate Consumed in Reactive Resins
- Figure 18. Global High Purity 2-Hydroxyethyl Methacrylate Market: Reactive Resins (2019-2024) & (Tons)
- Figure 19. High Purity 2-Hydroxyethyl Methacrylate Consumed in Adhesives
- Figure 20. Global High Purity 2-Hydroxyethyl Methacrylate Market: Adhesives (2019-2024) & (Tons)
- Figure 21. High Purity 2-Hydroxyethyl Methacrylate Consumed in Others
- Figure 22. Global High Purity 2-Hydroxyethyl Methacrylate Market: Others (2019-2024) & (Tons)
- Figure 23. Global High Purity 2-Hydroxyethyl Methacrylate Sale Market Share by Application (2023)



- Figure 24. Global High Purity 2-Hydroxyethyl Methacrylate Revenue Market Share by Application in 2023
- Figure 25. High Purity 2-Hydroxyethyl Methacrylate Sales by Company in 2023 (Tons)
- Figure 26. Global High Purity 2-Hydroxyethyl Methacrylate Sales Market Share by Company in 2023
- Figure 27. High Purity 2-Hydroxyethyl Methacrylate Revenue by Company in 2023 (\$ millions)
- Figure 28. Global High Purity 2-Hydroxyethyl Methacrylate Revenue Market Share by Company in 2023
- Figure 29. Global High Purity 2-Hydroxyethyl Methacrylate Sales Market Share by Geographic Region (2019-2024)
- Figure 30. Global High Purity 2-Hydroxyethyl Methacrylate Revenue Market Share by Geographic Region in 2023
- Figure 31. Americas High Purity 2-Hydroxyethyl Methacrylate Sales 2019-2024 (Tons)
- Figure 32. Americas High Purity 2-Hydroxyethyl Methacrylate Revenue 2019-2024 (\$ millions)
- Figure 33. APAC High Purity 2-Hydroxyethyl Methacrylate Sales 2019-2024 (Tons)
- Figure 34. APAC High Purity 2-Hydroxyethyl Methacrylate Revenue 2019-2024 (\$ millions)
- Figure 35. Europe High Purity 2-Hydroxyethyl Methacrylate Sales 2019-2024 (Tons)
- Figure 36. Europe High Purity 2-Hydroxyethyl Methacrylate Revenue 2019-2024 (\$ millions)
- Figure 37. Middle East & Africa High Purity 2-Hydroxyethyl Methacrylate Sales 2019-2024 (Tons)
- Figure 38. Middle East & Africa High Purity 2-Hydroxyethyl Methacrylate Revenue 2019-2024 (\$ millions)
- Figure 39. Americas High Purity 2-Hydroxyethyl Methacrylate Sales Market Share by Country in 2023
- Figure 40. Americas High Purity 2-Hydroxyethyl Methacrylate Revenue Market Share by Country (2019-2024)
- Figure 41. Americas High Purity 2-Hydroxyethyl Methacrylate Sales Market Share by Type (2019-2024)
- Figure 42. Americas High Purity 2-Hydroxyethyl Methacrylate Sales Market Share by Application (2019-2024)
- Figure 43. United States High Purity 2-Hydroxyethyl Methacrylate Revenue Growth 2019-2024 (\$ millions)
- Figure 44. Canada High Purity 2-Hydroxyethyl Methacrylate Revenue Growth 2019-2024 (\$ millions)
- Figure 45. Mexico High Purity 2-Hydroxyethyl Methacrylate Revenue Growth 2019-2024



(\$ millions)

Figure 46. Brazil High Purity 2-Hydroxyethyl Methacrylate Revenue Growth 2019-2024 (\$ millions)

Figure 47. APAC High Purity 2-Hydroxyethyl Methacrylate Sales Market Share by Region in 2023

Figure 48. APAC High Purity 2-Hydroxyethyl Methacrylate Revenue Market Share by Region (2019-2024)

Figure 49. APAC High Purity 2-Hydroxyethyl Methacrylate Sales Market Share by Type (2019-2024)

Figure 50. APAC High Purity 2-Hydroxyethyl Methacrylate Sales Market Share by Application (2019-2024)

Figure 51. China High Purity 2-Hydroxyethyl Methacrylate Revenue Growth 2019-2024 (\$ millions)

Figure 52. Japan High Purity 2-Hydroxyethyl Methacrylate Revenue Growth 2019-2024 (\$ millions)

Figure 53. South Korea High Purity 2-Hydroxyethyl Methacrylate Revenue Growth 2019-2024 (\$ millions)

Figure 54. Southeast Asia High Purity 2-Hydroxyethyl Methacrylate Revenue Growth 2019-2024 (\$ millions)

Figure 55. India High Purity 2-Hydroxyethyl Methacrylate Revenue Growth 2019-2024 (\$ millions)

Figure 56. Australia High Purity 2-Hydroxyethyl Methacrylate Revenue Growth 2019-2024 (\$ millions)

Figure 57. China Taiwan High Purity 2-Hydroxyethyl Methacrylate Revenue Growth 2019-2024 (\$ millions)

Figure 58. Europe High Purity 2-Hydroxyethyl Methacrylate Sales Market Share by Country in 2023

Figure 59. Europe High Purity 2-Hydroxyethyl Methacrylate Revenue Market Share by Country (2019-2024)

Figure 60. Europe High Purity 2-Hydroxyethyl Methacrylate Sales Market Share by Type (2019-2024)

Figure 61. Europe High Purity 2-Hydroxyethyl Methacrylate Sales Market Share by Application (2019-2024)

Figure 62. Germany High Purity 2-Hydroxyethyl Methacrylate Revenue Growth 2019-2024 (\$ millions)

Figure 63. France High Purity 2-Hydroxyethyl Methacrylate Revenue Growth 2019-2024 (\$ millions)

Figure 64. UK High Purity 2-Hydroxyethyl Methacrylate Revenue Growth 2019-2024 (\$ millions)



Figure 65. Italy High Purity 2-Hydroxyethyl Methacrylate Revenue Growth 2019-2024 (\$ millions)

Figure 66. Russia High Purity 2-Hydroxyethyl Methacrylate Revenue Growth 2019-2024 (\$ millions)

Figure 67. Middle East & Africa High Purity 2-Hydroxyethyl Methacrylate Sales Market Share by Country (2019-2024)

Figure 68. Middle East & Africa High Purity 2-Hydroxyethyl Methacrylate Sales Market Share by Type (2019-2024)

Figure 69. Middle East & Africa High Purity 2-Hydroxyethyl Methacrylate Sales Market Share by Application (2019-2024)

Figure 70. Egypt High Purity 2-Hydroxyethyl Methacrylate Revenue Growth 2019-2024 (\$ millions)

Figure 71. South Africa High Purity 2-Hydroxyethyl Methacrylate Revenue Growth 2019-2024 (\$ millions)

Figure 72. Israel High Purity 2-Hydroxyethyl Methacrylate Revenue Growth 2019-2024 (\$ millions)

Figure 73. Turkey High Purity 2-Hydroxyethyl Methacrylate Revenue Growth 2019-2024 (\$ millions)

Figure 74. GCC Countries High Purity 2-Hydroxyethyl Methacrylate Revenue Growth 2019-2024 (\$ millions)

Figure 75. Manufacturing Cost Structure Analysis of High Purity 2-Hydroxyethyl Methacrylate in 2023

Figure 76. Manufacturing Process Analysis of High Purity 2-Hydroxyethyl Methacrylate

Figure 77. Industry Chain Structure of High Purity 2-Hydroxyethyl Methacrylate

Figure 78. Channels of Distribution

Figure 79. Global High Purity 2-Hydroxyethyl Methacrylate Sales Market Forecast by Region (2025-2030)

Figure 80. Global High Purity 2-Hydroxyethyl Methacrylate Revenue Market Share Forecast by Region (2025-2030)

Figure 81. Global High Purity 2-Hydroxyethyl Methacrylate Sales Market Share Forecast by Type (2025-2030)

Figure 82. Global High Purity 2-Hydroxyethyl Methacrylate Revenue Market Share Forecast by Type (2025-2030)

Figure 83. Global High Purity 2-Hydroxyethyl Methacrylate Sales Market Share Forecast by Application (2025-2030)

Figure 84. Global High Purity 2-Hydroxyethyl Methacrylate Revenue Market Share Forecast by Application (2025-2030)



I would like to order

Product name: Global High Purity 2-Hydroxyethyl Methacrylate Market Growth 2024-2030

Product link: https://marketpublishers.com/r/GA0FCF441007EN.html

Price: US\$ 3,660.00 (Single User License / Electronic Delivery)

If you want to order Corporate License or Hard Copy, please, contact our Customer

Service:

info@marketpublishers.com

Payment

To pay by Credit Card (Visa, MasterCard, American Express, PayPal), please, click button on product page https://marketpublishers.com/r/GA0FCF441007EN.html

To pay by Wire Transfer, please, fill in your contact details in the form below:

riist name.	
Last name:	
Email:	
Company:	
Address:	
City:	
Zip code:	
Country:	
Tel:	
Fax:	
Your message:	
	**All fields are required
	Custumer signature

Please, note that by ordering from marketpublishers.com you are agreeing to our Terms & Conditions at https://marketpublishers.com/docs/terms.html

To place an order via fax simply print this form, fill in the information below and fax the completed form to +44 20 7900 3970