

Global High-pressure Spray Automatic Gram Stainer Market Growth 2023-2029

https://marketpublishers.com/r/G29B6FE3E4B3EN.html

Date: June 2023

Pages: 107

Price: US\$ 3,660.00 (Single User License)

ID: G29B6FE3E4B3EN

Abstracts

The report requires updating with new data and is sent in 48 hours after order is placed.

The global High-pressure Spray Automatic Gram Stainer market size is projected to grow from US\$ million in 2022 to US\$ million in 2029; it is expected to grow at a CAGR of % from 2023 to 2029.

United States market for High-pressure Spray Automatic Gram Stainer is estimated to increase from US\$ million in 2022 to US\$ million by 2029, at a CAGR of % from 2023 through 2029.

China market for High-pressure Spray Automatic Gram Stainer is estimated to increase from US\$ million in 2022 to US\$ million by 2029, at a CAGR of % from 2023 through 2029.

Europe market for High-pressure Spray Automatic Gram Stainer is estimated to increase from US\$ million in 2022 to US\$ million by 2029, at a CAGR of % from 2023 through 2029.

Global key High-pressure Spray Automatic Gram Stainer players cover Dagatronics Corporation, BioM?rieux, Eppendorf, Zimed Healthcare, Labtron Equipment, ELI Tech Group, Cardinal Health, Meta Systems and Hardy Diagnostics, etc. In terms of revenue, the global two largest companies occupied for a share nearly % in 2022.

High-pressure spray automatic Gram stainer is a medical equipment, mainly used for rapid and accurate detection of bacteria and fungi in clinical samples, using high-pressure spray technology and fully automated operation process, can quickly carry out



Gram staining on samples Dyeing treatment, and the dyeing effect is evaluated and analyzed by techniques such as microscope observation and image analysis. During the dyeing process, the high-pressure spray technology can fully penetrate the dye into the cells, improving the uniformity and consistency of the dyeing effect; and the fully automated operation process can avoid human error and the risk of cross-infection, and can also improve detection Efficiency and reliability, simple operation, fast detection speed, uniform dyeing effect and high accuracy.

LPI (LP Information)' newest research report, the "High-pressure Spray Automatic Gram Stainer Industry Forecast" looks at past sales and reviews total world High-pressure Spray Automatic Gram Stainer sales in 2022, providing a comprehensive analysis by region and market sector of projected High-pressure Spray Automatic Gram Stainer sales for 2023 through 2029. With High-pressure Spray Automatic Gram Stainer sales broken down by region, market sector and sub-sector, this report provides a detailed analysis in US\$ millions of the world High-pressure Spray Automatic Gram Stainer industry.

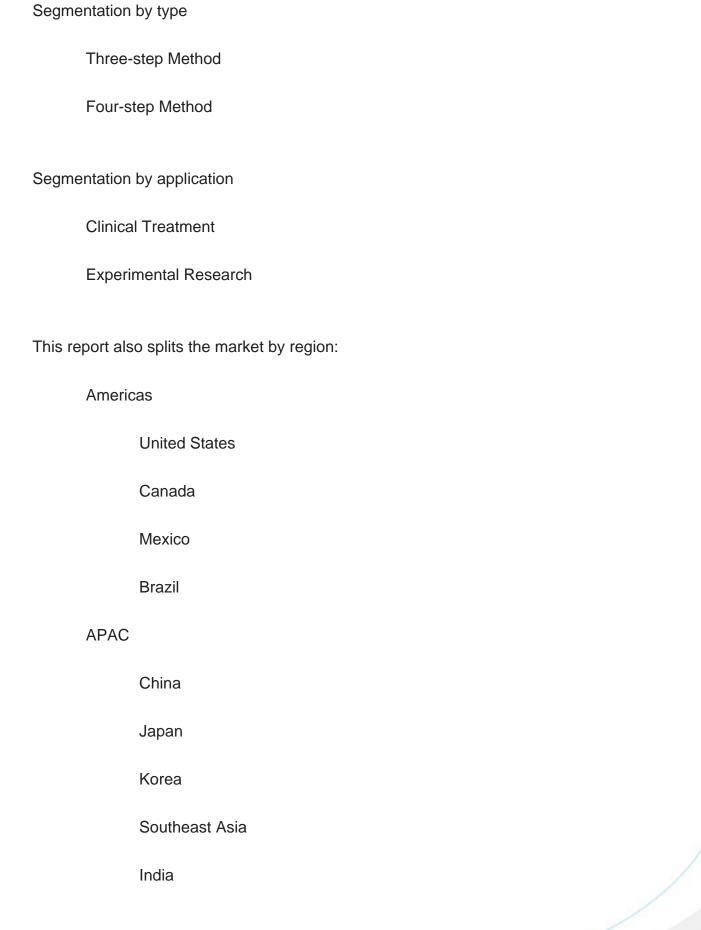
This Insight Report provides a comprehensive analysis of the global High-pressure Spray Automatic Gram Stainer landscape and highlights key trends related to product segmentation, company formation, revenue, and market share, latest development, and M&A activity. This report also analyzes the strategies of leading global companies with a focus on High-pressure Spray Automatic Gram Stainer portfolios and capabilities, market entry strategies, market positions, and geographic footprints, to better understand these firms' unique position in an accelerating global High-pressure Spray Automatic Gram Stainer market.

This Insight Report evaluates the key market trends, drivers, and affecting factors shaping the global outlook for High-pressure Spray Automatic Gram Stainer and breaks down the forecast by type, by application, geography, and market size to highlight emerging pockets of opportunity. With a transparent methodology based on hundreds of bottom-up qualitative and quantitative market inputs, this study forecast offers a highly nuanced view of the current state and future trajectory in the global High-pressure Spray Automatic Gram Stainer.

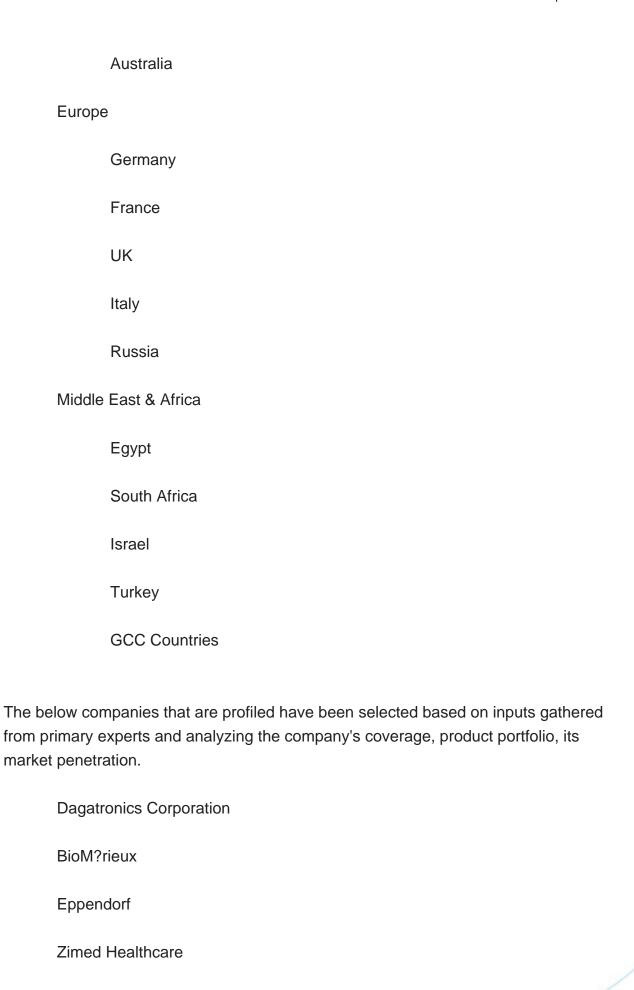
This report presents a comprehensive overview, market shares, and growth opportunities of High-pressure Spray Automatic Gram Stainer market by product type, application, key manufacturers and key regions and countries.

Market Segmentation:

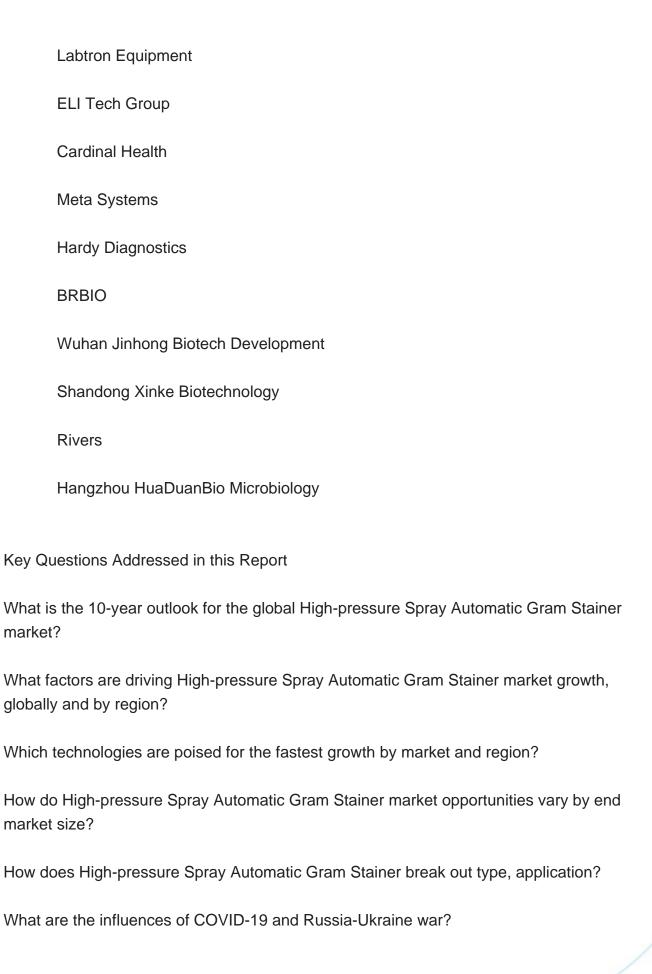














Contents

1 SCOPE OF THE REPORT

- 1.1 Market Introduction
- 1.2 Years Considered
- 1.3 Research Objectives
- 1.4 Market Research Methodology
- 1.5 Research Process and Data Source
- 1.6 Economic Indicators
- 1.7 Currency Considered
- 1.8 Market Estimation Caveats

2 EXECUTIVE SUMMARY

- 2.1 World Market Overview
- 2.1.1 Global High-pressure Spray Automatic Gram Stainer Annual Sales 2018-2029
- 2.1.2 World Current & Future Analysis for High-pressure Spray Automatic Gram Stainer by Geographic Region, 2018, 2022 & 2029
- 2.1.3 World Current & Future Analysis for High-pressure Spray Automatic Gram Stainer by Country/Region, 2018, 2022 & 2029
- 2.2 High-pressure Spray Automatic Gram Stainer Segment by Type
 - 2.2.1 Three-step Method
 - 2.2.2 Four-step Method
- 2.3 High-pressure Spray Automatic Gram Stainer Sales by Type
- 2.3.1 Global High-pressure Spray Automatic Gram Stainer Sales Market Share by Type (2018-2023)
- 2.3.2 Global High-pressure Spray Automatic Gram Stainer Revenue and Market Share by Type (2018-2023)
- 2.3.3 Global High-pressure Spray Automatic Gram Stainer Sale Price by Type (2018-2023)
- 2.4 High-pressure Spray Automatic Gram Stainer Segment by Application
 - 2.4.1 Clinical Treatment
 - 2.4.2 Experimental Research
- 2.5 High-pressure Spray Automatic Gram Stainer Sales by Application
- 2.5.1 Global High-pressure Spray Automatic Gram Stainer Sale Market Share by Application (2018-2023)
- 2.5.2 Global High-pressure Spray Automatic Gram Stainer Revenue and Market Share by Application (2018-2023)



2.5.3 Global High-pressure Spray Automatic Gram Stainer Sale Price by Application (2018-2023)

3 GLOBAL HIGH-PRESSURE SPRAY AUTOMATIC GRAM STAINER BY COMPANY

- 3.1 Global High-pressure Spray Automatic Gram Stainer Breakdown Data by Company
- 3.1.1 Global High-pressure Spray Automatic Gram Stainer Annual Sales by Company (2018-2023)
- 3.1.2 Global High-pressure Spray Automatic Gram Stainer Sales Market Share by Company (2018-2023)
- 3.2 Global High-pressure Spray Automatic Gram Stainer Annual Revenue by Company (2018-2023)
- 3.2.1 Global High-pressure Spray Automatic Gram Stainer Revenue by Company (2018-2023)
- 3.2.2 Global High-pressure Spray Automatic Gram Stainer Revenue Market Share by Company (2018-2023)
- 3.3 Global High-pressure Spray Automatic Gram Stainer Sale Price by Company
- 3.4 Key Manufacturers High-pressure Spray Automatic Gram Stainer Producing Area Distribution, Sales Area, Product Type
- 3.4.1 Key Manufacturers High-pressure Spray Automatic Gram Stainer Product Location Distribution
- 3.4.2 Players High-pressure Spray Automatic Gram Stainer Products Offered
- 3.5 Market Concentration Rate Analysis
 - 3.5.1 Competition Landscape Analysis
 - 3.5.2 Concentration Ratio (CR3, CR5 and CR10) & (2018-2023)
- 3.6 New Products and Potential Entrants
- 3.7 Mergers & Acquisitions, Expansion

4 WORLD HISTORIC REVIEW FOR HIGH-PRESSURE SPRAY AUTOMATIC GRAM STAINER BY GEOGRAPHIC REGION

- 4.1 World Historic High-pressure Spray Automatic Gram Stainer Market Size by Geographic Region (2018-2023)
- 4.1.1 Global High-pressure Spray Automatic Gram Stainer Annual Sales by Geographic Region (2018-2023)
- 4.1.2 Global High-pressure Spray Automatic Gram Stainer Annual Revenue by Geographic Region (2018-2023)
- 4.2 World Historic High-pressure Spray Automatic Gram Stainer Market Size by Country/Region (2018-2023)



- 4.2.1 Global High-pressure Spray Automatic Gram Stainer Annual Sales by Country/Region (2018-2023)
- 4.2.2 Global High-pressure Spray Automatic Gram Stainer Annual Revenue by Country/Region (2018-2023)
- 4.3 Americas High-pressure Spray Automatic Gram Stainer Sales Growth
- 4.4 APAC High-pressure Spray Automatic Gram Stainer Sales Growth
- 4.5 Europe High-pressure Spray Automatic Gram Stainer Sales Growth
- 4.6 Middle East & Africa High-pressure Spray Automatic Gram Stainer Sales Growth

5 AMERICAS

- 5.1 Americas High-pressure Spray Automatic Gram Stainer Sales by Country
- 5.1.1 Americas High-pressure Spray Automatic Gram Stainer Sales by Country (2018-2023)
- 5.1.2 Americas High-pressure Spray Automatic Gram Stainer Revenue by Country (2018-2023)
- 5.2 Americas High-pressure Spray Automatic Gram Stainer Sales by Type
- 5.3 Americas High-pressure Spray Automatic Gram Stainer Sales by Application
- 5.4 United States
- 5.5 Canada
- 5.6 Mexico
- 5.7 Brazil

6 APAC

- 6.1 APAC High-pressure Spray Automatic Gram Stainer Sales by Region
- 6.1.1 APAC High-pressure Spray Automatic Gram Stainer Sales by Region (2018-2023)
- 6.1.2 APAC High-pressure Spray Automatic Gram Stainer Revenue by Region (2018-2023)
- 6.2 APAC High-pressure Spray Automatic Gram Stainer Sales by Type
- 6.3 APAC High-pressure Spray Automatic Gram Stainer Sales by Application
- 6.4 China
- 6.5 Japan
- 6.6 South Korea
- 6.7 Southeast Asia
- 6.8 India
- 6.9 Australia
- 6.10 China Taiwan



7 EUROPE

- 7.1 Europe High-pressure Spray Automatic Gram Stainer by Country
- 7.1.1 Europe High-pressure Spray Automatic Gram Stainer Sales by Country (2018-2023)
- 7.1.2 Europe High-pressure Spray Automatic Gram Stainer Revenue by Country (2018-2023)
- 7.2 Europe High-pressure Spray Automatic Gram Stainer Sales by Type
- 7.3 Europe High-pressure Spray Automatic Gram Stainer Sales by Application
- 7.4 Germany
- 7.5 France
- 7.6 UK
- 7.7 Italy
- 7.8 Russia

8 MIDDLE EAST & AFRICA

- 8.1 Middle East & Africa High-pressure Spray Automatic Gram Stainer by Country
- 8.1.1 Middle East & Africa High-pressure Spray Automatic Gram Stainer Sales by Country (2018-2023)
- 8.1.2 Middle East & Africa High-pressure Spray Automatic Gram Stainer Revenue by Country (2018-2023)
- 8.2 Middle East & Africa High-pressure Spray Automatic Gram Stainer Sales by Type
- 8.3 Middle East & Africa High-pressure Spray Automatic Gram Stainer Sales by Application
- 8.4 Egypt
- 8.5 South Africa
- 8.6 Israel
- 8.7 Turkey
- 8.8 GCC Countries

9 MARKET DRIVERS, CHALLENGES AND TRENDS

- 9.1 Market Drivers & Growth Opportunities
- 9.2 Market Challenges & Risks
- 9.3 Industry Trends

10 MANUFACTURING COST STRUCTURE ANALYSIS



- 10.1 Raw Material and Suppliers
- 10.2 Manufacturing Cost Structure Analysis of High-pressure Spray Automatic Gram Stainer
- 10.3 Manufacturing Process Analysis of High-pressure Spray Automatic Gram Stainer
- 10.4 Industry Chain Structure of High-pressure Spray Automatic Gram Stainer

11 MARKETING, DISTRIBUTORS AND CUSTOMER

- 11.1 Sales Channel
 - 11.1.1 Direct Channels
 - 11.1.2 Indirect Channels
- 11.2 High-pressure Spray Automatic Gram Stainer Distributors
- 11.3 High-pressure Spray Automatic Gram Stainer Customer

12 WORLD FORECAST REVIEW FOR HIGH-PRESSURE SPRAY AUTOMATIC GRAM STAINER BY GEOGRAPHIC REGION

- 12.1 Global High-pressure Spray Automatic Gram Stainer Market Size Forecast by Region
- 12.1.1 Global High-pressure Spray Automatic Gram Stainer Forecast by Region (2024-2029)
- 12.1.2 Global High-pressure Spray Automatic Gram Stainer Annual Revenue Forecast by Region (2024-2029)
- 12.2 Americas Forecast by Country
- 12.3 APAC Forecast by Region
- 12.4 Europe Forecast by Country
- 12.5 Middle East & Africa Forecast by Country
- 12.6 Global High-pressure Spray Automatic Gram Stainer Forecast by Type
- 12.7 Global High-pressure Spray Automatic Gram Stainer Forecast by Application

13 KEY PLAYERS ANALYSIS

- 13.1 Dagatronics Corporation
 - 13.1.1 Dagatronics Corporation Company Information
- 13.1.2 Dagatronics Corporation High-pressure Spray Automatic Gram Stainer Product Portfolios and Specifications
- 13.1.3 Dagatronics Corporation High-pressure Spray Automatic Gram Stainer Sales, Revenue, Price and Gross Margin (2018-2023)



- 13.1.4 Dagatronics Corporation Main Business Overview
- 13.1.5 Dagatronics Corporation Latest Developments
- 13.2 BioM?rieux
 - 13.2.1 BioM?rieux Company Information
- 13.2.2 BioM?rieux High-pressure Spray Automatic Gram Stainer Product Portfolios and Specifications
- 13.2.3 BioM?rieux High-pressure Spray Automatic Gram Stainer Sales, Revenue,

Price and Gross Margin (2018-2023)

- 13.2.4 BioM?rieux Main Business Overview
- 13.2.5 BioM?rieux Latest Developments
- 13.3 Eppendorf
 - 13.3.1 Eppendorf Company Information
- 13.3.2 Eppendorf High-pressure Spray Automatic Gram Stainer Product Portfolios and Specifications
- 13.3.3 Eppendorf High-pressure Spray Automatic Gram Stainer Sales, Revenue, Price and Gross Margin (2018-2023)
 - 13.3.4 Eppendorf Main Business Overview
 - 13.3.5 Eppendorf Latest Developments
- 13.4 Zimed Healthcare
 - 13.4.1 Zimed Healthcare Company Information
- 13.4.2 Zimed Healthcare High-pressure Spray Automatic Gram Stainer Product Portfolios and Specifications
 - 13.4.3 Zimed Healthcare High-pressure Spray Automatic Gram Stainer Sales,

Revenue, Price and Gross Margin (2018-2023)

- 13.4.4 Zimed Healthcare Main Business Overview
- 13.4.5 Zimed Healthcare Latest Developments
- 13.5 Labtron Equipment
 - 13.5.1 Labtron Equipment Company Information
- 13.5.2 Labtron Equipment High-pressure Spray Automatic Gram Stainer Product Portfolios and Specifications
 - 13.5.3 Labtron Equipment High-pressure Spray Automatic Gram Stainer Sales,

Revenue, Price and Gross Margin (2018-2023)

- 13.5.4 Labtron Equipment Main Business Overview
- 13.5.5 Labtron Equipment Latest Developments
- 13.6 ELI Tech Group
 - 13.6.1 ELI Tech Group Company Information
- 13.6.2 ELI Tech Group High-pressure Spray Automatic Gram Stainer Product Portfolios and Specifications
 - 13.6.3 ELI Tech Group High-pressure Spray Automatic Gram Stainer Sales, Revenue,



Price and Gross Margin (2018-2023)

13.6.4 ELI Tech Group Main Business Overview

13.6.5 ELI Tech Group Latest Developments

13.7 Cardinal Health

13.7.1 Cardinal Health Company Information

13.7.2 Cardinal Health High-pressure Spray Automatic Gram Stainer Product

Portfolios and Specifications

13.7.3 Cardinal Health High-pressure Spray Automatic Gram Stainer Sales, Revenue,

Price and Gross Margin (2018-2023)

13.7.4 Cardinal Health Main Business Overview

13.7.5 Cardinal Health Latest Developments

13.8 Meta Systems

13.8.1 Meta Systems Company Information

13.8.2 Meta Systems High-pressure Spray Automatic Gram Stainer Product Portfolios and Specifications

13.8.3 Meta Systems High-pressure Spray Automatic Gram Stainer Sales, Revenue,

Price and Gross Margin (2018-2023)

13.8.4 Meta Systems Main Business Overview

13.8.5 Meta Systems Latest Developments

13.9 Hardy Diagnostics

13.9.1 Hardy Diagnostics Company Information

13.9.2 Hardy Diagnostics High-pressure Spray Automatic Gram Stainer Product

Portfolios and Specifications

13.9.3 Hardy Diagnostics High-pressure Spray Automatic Gram Stainer Sales,

Revenue, Price and Gross Margin (2018-2023)

13.9.4 Hardy Diagnostics Main Business Overview

13.9.5 Hardy Diagnostics Latest Developments

13.10 BRBIO

13.10.1 BRBIO Company Information

13.10.2 BRBIO High-pressure Spray Automatic Gram Stainer Product Portfolios and Specifications

13.10.3 BRBIO High-pressure Spray Automatic Gram Stainer Sales, Revenue, Price and Gross Margin (2018-2023)

13.10.4 BRBIO Main Business Overview

13.10.5 BRBIO Latest Developments

13.11 Wuhan Jinhong Biotech Development

13.11.1 Wuhan Jinhong Biotech Development Company Information

13.11.2 Wuhan Jinhong Biotech Development High-pressure Spray Automatic Gram Stainer Product Portfolios and Specifications



- 13.11.3 Wuhan Jinhong Biotech Development High-pressure Spray Automatic Gram Stainer Sales, Revenue, Price and Gross Margin (2018-2023)
- 13.11.4 Wuhan Jinhong Biotech Development Main Business Overview
- 13.11.5 Wuhan Jinhong Biotech Development Latest Developments
- 13.12 Shandong Xinke Biotechnology
 - 13.12.1 Shandong Xinke Biotechnology Company Information
- 13.12.2 Shandong Xinke Biotechnology High-pressure Spray Automatic Gram Stainer Product Portfolios and Specifications
- 13.12.3 Shandong Xinke Biotechnology High-pressure Spray Automatic Gram Stainer Sales, Revenue, Price and Gross Margin (2018-2023)
 - 13.12.4 Shandong Xinke Biotechnology Main Business Overview
 - 13.12.5 Shandong Xinke Biotechnology Latest Developments
- **13.13 Rivers**
 - 13.13.1 Rivers Company Information
- 13.13.2 Rivers High-pressure Spray Automatic Gram Stainer Product Portfolios and Specifications
- 13.13.3 Rivers High-pressure Spray Automatic Gram Stainer Sales, Revenue, Price and Gross Margin (2018-2023)
 - 13.13.4 Rivers Main Business Overview
 - 13.13.5 Rivers Latest Developments
- 13.14 Hangzhou HuaDuanBio Microbiology
 - 13.14.1 Hangzhou HuaDuanBio Microbiology Company Information
- 13.14.2 Hangzhou HuaDuanBio Microbiology High-pressure Spray Automatic Gram Stainer Product Portfolios and Specifications
- 13.14.3 Hangzhou HuaDuanBio Microbiology High-pressure Spray Automatic Gram Stainer Sales, Revenue, Price and Gross Margin (2018-2023)
 - 13.14.4 Hangzhou HuaDuanBio Microbiology Main Business Overview
 - 13.14.5 Hangzhou HuaDuanBio Microbiology Latest Developments

14 RESEARCH FINDINGS AND CONCLUSION



List Of Tables

LIST OF TABLES

Table 1. High-pressure Spray Automatic Gram Stainer Annual Sales CAGR by Geographic Region (2018, 2022 & 2029) & (\$ millions)

Table 2. High-pressure Spray Automatic Gram Stainer Annual Sales CAGR by Country/Region (2018, 2022 & 2029) & (\$ millions)

Table 3. Major Players of Three-step Method

Table 4. Major Players of Four-step Method

Table 5. Global High-pressure Spray Automatic Gram Stainer Sales by Type (2018-2023) & (Units)

Table 6. Global High-pressure Spray Automatic Gram Stainer Sales Market Share by Type (2018-2023)

Table 7. Global High-pressure Spray Automatic Gram Stainer Revenue by Type (2018-2023) & (\$ million)

Table 8. Global High-pressure Spray Automatic Gram Stainer Revenue Market Share by Type (2018-2023)

Table 9. Global High-pressure Spray Automatic Gram Stainer Sale Price by Type (2018-2023) & (US\$/Unit)

Table 10. Global High-pressure Spray Automatic Gram Stainer Sales by Application (2018-2023) & (Units)

Table 11. Global High-pressure Spray Automatic Gram Stainer Sales Market Share by Application (2018-2023)

Table 12. Global High-pressure Spray Automatic Gram Stainer Revenue by Application (2018-2023)

Table 13. Global High-pressure Spray Automatic Gram Stainer Revenue Market Share by Application (2018-2023)

Table 14. Global High-pressure Spray Automatic Gram Stainer Sale Price by Application (2018-2023) & (US\$/Unit)

Table 15. Global High-pressure Spray Automatic Gram Stainer Sales by Company (2018-2023) & (Units)

Table 16. Global High-pressure Spray Automatic Gram Stainer Sales Market Share by Company (2018-2023)

Table 17. Global High-pressure Spray Automatic Gram Stainer Revenue by Company (2018-2023) (\$ Millions)

Table 18. Global High-pressure Spray Automatic Gram Stainer Revenue Market Share by Company (2018-2023)

Table 19. Global High-pressure Spray Automatic Gram Stainer Sale Price by Company



(2018-2023) & (US\$/Unit)

Table 20. Key Manufacturers High-pressure Spray Automatic Gram Stainer Producing Area Distribution and Sales Area

Table 21. Players High-pressure Spray Automatic Gram Stainer Products Offered

Table 22. High-pressure Spray Automatic Gram Stainer Concentration Ratio (CR3, CR5 and CR10) & (2018-2023)

Table 23. New Products and Potential Entrants

Table 24. Mergers & Acquisitions, Expansion

Table 25. Global High-pressure Spray Automatic Gram Stainer Sales by Geographic Region (2018-2023) & (Units)

Table 26. Global High-pressure Spray Automatic Gram Stainer Sales Market Share Geographic Region (2018-2023)

Table 27. Global High-pressure Spray Automatic Gram Stainer Revenue by Geographic Region (2018-2023) & (\$ millions)

Table 28. Global High-pressure Spray Automatic Gram Stainer Revenue Market Share by Geographic Region (2018-2023)

Table 29. Global High-pressure Spray Automatic Gram Stainer Sales by Country/Region (2018-2023) & (Units)

Table 30. Global High-pressure Spray Automatic Gram Stainer Sales Market Share by Country/Region (2018-2023)

Table 31. Global High-pressure Spray Automatic Gram Stainer Revenue by Country/Region (2018-2023) & (\$ millions)

Table 32. Global High-pressure Spray Automatic Gram Stainer Revenue Market Share by Country/Region (2018-2023)

Table 33. Americas High-pressure Spray Automatic Gram Stainer Sales by Country (2018-2023) & (Units)

Table 34. Americas High-pressure Spray Automatic Gram Stainer Sales Market Share by Country (2018-2023)

Table 35. Americas High-pressure Spray Automatic Gram Stainer Revenue by Country (2018-2023) & (\$ Millions)

Table 36. Americas High-pressure Spray Automatic Gram Stainer Revenue Market Share by Country (2018-2023)

Table 37. Americas High-pressure Spray Automatic Gram Stainer Sales by Type (2018-2023) & (Units)

Table 38. Americas High-pressure Spray Automatic Gram Stainer Sales by Application (2018-2023) & (Units)

Table 39. APAC High-pressure Spray Automatic Gram Stainer Sales by Region (2018-2023) & (Units)

Table 40. APAC High-pressure Spray Automatic Gram Stainer Sales Market Share by



Region (2018-2023)

Table 41. APAC High-pressure Spray Automatic Gram Stainer Revenue by Region (2018-2023) & (\$ Millions)

Table 42. APAC High-pressure Spray Automatic Gram Stainer Revenue Market Share by Region (2018-2023)

Table 43. APAC High-pressure Spray Automatic Gram Stainer Sales by Type (2018-2023) & (Units)

Table 44. APAC High-pressure Spray Automatic Gram Stainer Sales by Application (2018-2023) & (Units)

Table 45. Europe High-pressure Spray Automatic Gram Stainer Sales by Country (2018-2023) & (Units)

Table 46. Europe High-pressure Spray Automatic Gram Stainer Sales Market Share by Country (2018-2023)

Table 47. Europe High-pressure Spray Automatic Gram Stainer Revenue by Country (2018-2023) & (\$ Millions)

Table 48. Europe High-pressure Spray Automatic Gram Stainer Revenue Market Share by Country (2018-2023)

Table 49. Europe High-pressure Spray Automatic Gram Stainer Sales by Type (2018-2023) & (Units)

Table 50. Europe High-pressure Spray Automatic Gram Stainer Sales by Application (2018-2023) & (Units)

Table 51. Middle East & Africa High-pressure Spray Automatic Gram Stainer Sales by Country (2018-2023) & (Units)

Table 52. Middle East & Africa High-pressure Spray Automatic Gram Stainer Sales Market Share by Country (2018-2023)

Table 53. Middle East & Africa High-pressure Spray Automatic Gram Stainer Revenue by Country (2018-2023) & (\$ Millions)

Table 54. Middle East & Africa High-pressure Spray Automatic Gram Stainer Revenue Market Share by Country (2018-2023)

Table 55. Middle East & Africa High-pressure Spray Automatic Gram Stainer Sales by Type (2018-2023) & (Units)

Table 56. Middle East & Africa High-pressure Spray Automatic Gram Stainer Sales by Application (2018-2023) & (Units)

Table 57. Key Market Drivers & Growth Opportunities of High-pressure Spray Automatic Gram Stainer

Table 58. Key Market Challenges & Risks of High-pressure Spray Automatic Gram Stainer

Table 59. Key Industry Trends of High-pressure Spray Automatic Gram Stainer

Table 60. High-pressure Spray Automatic Gram Stainer Raw Material



- Table 61. Key Suppliers of Raw Materials
- Table 62. High-pressure Spray Automatic Gram Stainer Distributors List
- Table 63. High-pressure Spray Automatic Gram Stainer Customer List
- Table 64. Global High-pressure Spray Automatic Gram Stainer Sales Forecast by Region (2024-2029) & (Units)
- Table 65. Global High-pressure Spray Automatic Gram Stainer Revenue Forecast by Region (2024-2029) & (\$ millions)
- Table 66. Americas High-pressure Spray Automatic Gram Stainer Sales Forecast by Country (2024-2029) & (Units)
- Table 67. Americas High-pressure Spray Automatic Gram Stainer Revenue Forecast by Country (2024-2029) & (\$ millions)
- Table 68. APAC High-pressure Spray Automatic Gram Stainer Sales Forecast by Region (2024-2029) & (Units)
- Table 69. APAC High-pressure Spray Automatic Gram Stainer Revenue Forecast by Region (2024-2029) & (\$ millions)
- Table 70. Europe High-pressure Spray Automatic Gram Stainer Sales Forecast by Country (2024-2029) & (Units)
- Table 71. Europe High-pressure Spray Automatic Gram Stainer Revenue Forecast by Country (2024-2029) & (\$ millions)
- Table 72. Middle East & Africa High-pressure Spray Automatic Gram Stainer Sales Forecast by Country (2024-2029) & (Units)
- Table 73. Middle East & Africa High-pressure Spray Automatic Gram Stainer Revenue Forecast by Country (2024-2029) & (\$ millions)
- Table 74. Global High-pressure Spray Automatic Gram Stainer Sales Forecast by Type (2024-2029) & (Units)
- Table 75. Global High-pressure Spray Automatic Gram Stainer Revenue Forecast by Type (2024-2029) & (\$ Millions)
- Table 76. Global High-pressure Spray Automatic Gram Stainer Sales Forecast by Application (2024-2029) & (Units)
- Table 77. Global High-pressure Spray Automatic Gram Stainer Revenue Forecast by Application (2024-2029) & (\$ Millions)
- Table 78. Dagatronics Corporation Basic Information, High-pressure Spray Automatic Gram Stainer Manufacturing Base, Sales Area and Its Competitors
- Table 79. Dagatronics Corporation High-pressure Spray Automatic Gram Stainer Product Portfolios and Specifications
- Table 80. Dagatronics Corporation High-pressure Spray Automatic Gram Stainer Sales (Units), Revenue (\$ Million), Price (US\$/Unit) and Gross Margin (2018-2023)
- Table 81. Dagatronics Corporation Main Business
- Table 82. Dagatronics Corporation Latest Developments



Table 83. BioM?rieux Basic Information, High-pressure Spray Automatic Gram Stainer Manufacturing Base, Sales Area and Its Competitors

Table 84. BioM?rieux High-pressure Spray Automatic Gram Stainer Product Portfolios and Specifications

Table 85. BioM?rieux High-pressure Spray Automatic Gram Stainer Sales (Units),

Revenue (\$ Million), Price (US\$/Unit) and Gross Margin (2018-2023)

Table 86. BioM?rieux Main Business

Table 87. BioM?rieux Latest Developments

Table 88. Eppendorf Basic Information, High-pressure Spray Automatic Gram Stainer Manufacturing Base, Sales Area and Its Competitors

Table 89. Eppendorf High-pressure Spray Automatic Gram Stainer Product Portfolios and Specifications

Table 90. Eppendorf High-pressure Spray Automatic Gram Stainer Sales (Units),

Revenue (\$ Million), Price (US\$/Unit) and Gross Margin (2018-2023)

Table 91. Eppendorf Main Business

Table 92. Eppendorf Latest Developments

Table 93. Zimed Healthcare Basic Information, High-pressure Spray Automatic Gram Stainer Manufacturing Base, Sales Area and Its Competitors

Table 94. Zimed Healthcare High-pressure Spray Automatic Gram Stainer Product Portfolios and Specifications

Table 95. Zimed Healthcare High-pressure Spray Automatic Gram Stainer Sales (Units), Revenue (\$ Million), Price (US\$/Unit) and Gross Margin (2018-2023)

Table 96. Zimed Healthcare Main Business

Table 97. Zimed Healthcare Latest Developments

Table 98. Labtron Equipment Basic Information, High-pressure Spray Automatic Gram Stainer Manufacturing Base, Sales Area and Its Competitors

Table 99. Labtron Equipment High-pressure Spray Automatic Gram Stainer Product Portfolios and Specifications

Table 100. Labtron Equipment High-pressure Spray Automatic Gram Stainer Sales (Units), Revenue (\$ Million), Price (US\$/Unit) and Gross Margin (2018-2023)

Table 101. Labtron Equipment Main Business

Table 102. Labtron Equipment Latest Developments

Table 103. ELI Tech Group Basic Information, High-pressure Spray Automatic Gram Stainer Manufacturing Base, Sales Area and Its Competitors

Table 104. ELI Tech Group High-pressure Spray Automatic Gram Stainer Product Portfolios and Specifications

Table 105. ELI Tech Group High-pressure Spray Automatic Gram Stainer Sales (Units), Revenue (\$ Million), Price (US\$/Unit) and Gross Margin (2018-2023)

Table 106. ELI Tech Group Main Business



Table 107. ELI Tech Group Latest Developments

Table 108. Cardinal Health Basic Information, High-pressure Spray Automatic Gram Stainer Manufacturing Base, Sales Area and Its Competitors

Table 109. Cardinal Health High-pressure Spray Automatic Gram Stainer Product Portfolios and Specifications

Table 110. Cardinal Health High-pressure Spray Automatic Gram Stainer Sales (Units),

Revenue (\$ Million), Price (US\$/Unit) and Gross Margin (2018-2023)

Table 111. Cardinal Health Main Business

Table 112. Cardinal Health Latest Developments

Table 113. Meta Systems Basic Information, High-pressure Spray Automatic Gram

Stainer Manufacturing Base, Sales Area and Its Competitors

Table 114. Meta Systems High-pressure Spray Automatic Gram Stainer Product Portfolios and Specifications

Table 115. Meta Systems High-pressure Spray Automatic Gram Stainer Sales (Units),

Revenue (\$ Million), Price (US\$/Unit) and Gross Margin (2018-2023)

Table 116. Meta Systems Main Business

Table 117. Meta Systems Latest Developments

Table 118. Hardy Diagnostics Basic Information, High-pressure Spray Automatic Gram Stainer Manufacturing Base, Sales Area and Its Competitors

Table 119. Hardy Diagnostics High-pressure Spray Automatic Gram Stainer Product Portfolios and Specifications

Table 120. Hardy Diagnostics High-pressure Spray Automatic Gram Stainer Sales

(Units), Revenue (\$ Million), Price (US\$/Unit) and Gross Margin (2018-2023)

Table 121. Hardy Diagnostics Main Business

Table 122. Hardy Diagnostics Latest Developments

Table 123. BRBIO Basic Information, High-pressure Spray Automatic Gram Stainer Manufacturing Base, Sales Area and Its Competitors

Table 124. BRBIO High-pressure Spray Automatic Gram Stainer Product Portfolios and Specifications

Table 125. BRBIO High-pressure Spray Automatic Gram Stainer Sales (Units),

Revenue (\$ Million), Price (US\$/Unit) and Gross Margin (2018-2023)

Table 126. BRBIO Main Business

Table 127. BRBIO Latest Developments

Table 128. Wuhan Jinhong Biotech Development Basic Information, High-pressure

Spray Automatic Gram Stainer Manufacturing Base, Sales Area and Its Competitors

Table 129. Wuhan Jinhong Biotech Development High-pressure Spray Automatic Gram

Stainer Product Portfolios and Specifications

Table 130. Wuhan Jinhong Biotech Development High-pressure Spray Automatic Gram Stainer Sales (Units), Revenue (\$ Million), Price (US\$/Unit) and Gross Margin



(2018-2023)

Table 131. Wuhan Jinhong Biotech Development Main Business

Table 132. Wuhan Jinhong Biotech Development Latest Developments

Table 133. Shandong Xinke Biotechnology Basic Information, High-pressure Spray

Automatic Gram Stainer Manufacturing Base, Sales Area and Its Competitors

Table 134. Shandong Xinke Biotechnology High-pressure Spray Automatic Gram Stainer Product Portfolios and Specifications

Table 135. Shandong Xinke Biotechnology High-pressure Spray Automatic Gram Stainer Sales (Units), Revenue (\$ Million), Price (US\$/Unit) and Gross Margin (2018-2023)

Table 136. Shandong Xinke Biotechnology Main Business

Table 137. Shandong Xinke Biotechnology Latest Developments

Table 138. Rivers Basic Information, High-pressure Spray Automatic Gram Stainer Manufacturing Base, Sales Area and Its Competitors

Table 139. Rivers High-pressure Spray Automatic Gram Stainer Product Portfolios and Specifications

Table 140. Rivers High-pressure Spray Automatic Gram Stainer Sales (Units), Revenue (\$ Million), Price (US\$/Unit) and Gross Margin (2018-2023)

Table 141. Rivers Main Business

Table 142. Rivers Latest Developments

Table 143. Hangzhou HuaDuanBio Microbiology Basic Information, High-pressure Spray Automatic Gram Stainer Manufacturing Base, Sales Area and Its Competitors Table 144. Hangzhou HuaDuanBio Microbiology High-pressure Spray Automatic Gram Stainer Product Portfolios and Specifications

Table 145. Hangzhou HuaDuanBio Microbiology High-pressure Spray Automatic Gram Stainer Sales (Units), Revenue (\$ Million), Price (US\$/Unit) and Gross Margin (2018-2023)

Table 146. Hangzhou HuaDuanBio Microbiology Main Business

Table 147. Hangzhou HuaDuanBio Microbiology Latest Developments



List Of Figures

LIST OF FIGURES

- Figure 1. Picture of High-pressure Spray Automatic Gram Stainer
- Figure 2. High-pressure Spray Automatic Gram Stainer Report Years Considered
- Figure 3. Research Objectives
- Figure 4. Research Methodology
- Figure 5. Research Process and Data Source
- Figure 6. Global High-pressure Spray Automatic Gram Stainer Sales Growth Rate 2018-2029 (Units)
- Figure 7. Global High-pressure Spray Automatic Gram Stainer Revenue Growth Rate 2018-2029 (\$ Millions)
- Figure 8. High-pressure Spray Automatic Gram Stainer Sales by Region (2018, 2022 & 2029) & (\$ Millions)
- Figure 9. Product Picture of Three-step Method
- Figure 10. Product Picture of Four-step Method
- Figure 11. Global High-pressure Spray Automatic Gram Stainer Sales Market Share by Type in 2022
- Figure 12. Global High-pressure Spray Automatic Gram Stainer Revenue Market Share by Type (2018-2023)
- Figure 13. High-pressure Spray Automatic Gram Stainer Consumed in Clinical Treatment
- Figure 14. Global High-pressure Spray Automatic Gram Stainer Market: Clinical Treatment (2018-2023) & (Units)
- Figure 15. High-pressure Spray Automatic Gram Stainer Consumed in Experimental Research
- Figure 16. Global High-pressure Spray Automatic Gram Stainer Market: Experimental Research (2018-2023) & (Units)
- Figure 17. Global High-pressure Spray Automatic Gram Stainer Sales Market Share by Application (2022)
- Figure 18. Global High-pressure Spray Automatic Gram Stainer Revenue Market Share by Application in 2022
- Figure 19. High-pressure Spray Automatic Gram Stainer Sales Market by Company in 2022 (Units)
- Figure 20. Global High-pressure Spray Automatic Gram Stainer Sales Market Share by Company in 2022
- Figure 21. High-pressure Spray Automatic Gram Stainer Revenue Market by Company in 2022 (\$ Million)



- Figure 22. Global High-pressure Spray Automatic Gram Stainer Revenue Market Share by Company in 2022
- Figure 23. Global High-pressure Spray Automatic Gram Stainer Sales Market Share by Geographic Region (2018-2023)
- Figure 24. Global High-pressure Spray Automatic Gram Stainer Revenue Market Share by Geographic Region in 2022
- Figure 25. Americas High-pressure Spray Automatic Gram Stainer Sales 2018-2023 (Units)
- Figure 26. Americas High-pressure Spray Automatic Gram Stainer Revenue 2018-2023 (\$ Millions)
- Figure 27. APAC High-pressure Spray Automatic Gram Stainer Sales 2018-2023 (Units)
- Figure 28. APAC High-pressure Spray Automatic Gram Stainer Revenue 2018-2023 (\$ Millions)
- Figure 29. Europe High-pressure Spray Automatic Gram Stainer Sales 2018-2023 (Units)
- Figure 30. Europe High-pressure Spray Automatic Gram Stainer Revenue 2018-2023 (\$ Millions)
- Figure 31. Middle East & Africa High-pressure Spray Automatic Gram Stainer Sales 2018-2023 (Units)
- Figure 32. Middle East & Africa High-pressure Spray Automatic Gram Stainer Revenue 2018-2023 (\$ Millions)
- Figure 33. Americas High-pressure Spray Automatic Gram Stainer Sales Market Share by Country in 2022
- Figure 34. Americas High-pressure Spray Automatic Gram Stainer Revenue Market Share by Country in 2022
- Figure 35. Americas High-pressure Spray Automatic Gram Stainer Sales Market Share by Type (2018-2023)
- Figure 36. Americas High-pressure Spray Automatic Gram Stainer Sales Market Share by Application (2018-2023)
- Figure 37. United States High-pressure Spray Automatic Gram Stainer Revenue Growth 2018-2023 (\$ Millions)
- Figure 38. Canada High-pressure Spray Automatic Gram Stainer Revenue Growth 2018-2023 (\$ Millions)
- Figure 39. Mexico High-pressure Spray Automatic Gram Stainer Revenue Growth 2018-2023 (\$ Millions)
- Figure 40. Brazil High-pressure Spray Automatic Gram Stainer Revenue Growth 2018-2023 (\$ Millions)
- Figure 41. APAC High-pressure Spray Automatic Gram Stainer Sales Market Share by Region in 2022



Figure 42. APAC High-pressure Spray Automatic Gram Stainer Revenue Market Share by Regions in 2022

Figure 43. APAC High-pressure Spray Automatic Gram Stainer Sales Market Share by Type (2018-2023)

Figure 44. APAC High-pressure Spray Automatic Gram Stainer Sales Market Share by Application (2018-2023)

Figure 45. China High-pressure Spray Automatic Gram Stainer Revenue Growth 2018-2023 (\$ Millions)

Figure 46. Japan High-pressure Spray Automatic Gram Stainer Revenue Growth 2018-2023 (\$ Millions)

Figure 47. South Korea High-pressure Spray Automatic Gram Stainer Revenue Growth 2018-2023 (\$ Millions)

Figure 48. Southeast Asia High-pressure Spray Automatic Gram Stainer Revenue Growth 2018-2023 (\$ Millions)

Figure 49. India High-pressure Spray Automatic Gram Stainer Revenue Growth 2018-2023 (\$ Millions)

Figure 50. Australia High-pressure Spray Automatic Gram Stainer Revenue Growth 2018-2023 (\$ Millions)

Figure 51. China Taiwan High-pressure Spray Automatic Gram Stainer Revenue Growth 2018-2023 (\$ Millions)

Figure 52. Europe High-pressure Spray Automatic Gram Stainer Sales Market Share by Country in 2022

Figure 53. Europe High-pressure Spray Automatic Gram Stainer Revenue Market Share by Country in 2022

Figure 54. Europe High-pressure Spray Automatic Gram Stainer Sales Market Share by Type (2018-2023)

Figure 55. Europe High-pressure Spray Automatic Gram Stainer Sales Market Share by Application (2018-2023)

Figure 56. Germany High-pressure Spray Automatic Gram Stainer Revenue Growth 2018-2023 (\$ Millions)

Figure 57. France High-pressure Spray Automatic Gram Stainer Revenue Growth 2018-2023 (\$ Millions)

Figure 58. UK High-pressure Spray Automatic Gram Stainer Revenue Growth 2018-2023 (\$ Millions)

Figure 59. Italy High-pressure Spray Automatic Gram Stainer Revenue Growth 2018-2023 (\$ Millions)

Figure 60. Russia High-pressure Spray Automatic Gram Stainer Revenue Growth 2018-2023 (\$ Millions)

Figure 61. Middle East & Africa High-pressure Spray Automatic Gram Stainer Sales



Market Share by Country in 2022

Figure 62. Middle East & Africa High-pressure Spray Automatic Gram Stainer Revenue Market Share by Country in 2022

Figure 63. Middle East & Africa High-pressure Spray Automatic Gram Stainer Sales Market Share by Type (2018-2023)

Figure 64. Middle East & Africa High-pressure Spray Automatic Gram Stainer Sales Market Share by Application (2018-2023)

Figure 65. Egypt High-pressure Spray Automatic Gram Stainer Revenue Growth 2018-2023 (\$ Millions)

Figure 66. South Africa High-pressure Spray Automatic Gram Stainer Revenue Growth 2018-2023 (\$ Millions)

Figure 67. Israel High-pressure Spray Automatic Gram Stainer Revenue Growth 2018-2023 (\$ Millions)

Figure 68. Turkey High-pressure Spray Automatic Gram Stainer Revenue Growth 2018-2023 (\$ Millions)

Figure 69. GCC Country High-pressure Spray Automatic Gram Stainer Revenue Growth 2018-2023 (\$ Millions)

Figure 70. Manufacturing Cost Structure Analysis of High-pressure Spray Automatic Gram Stainer in 2022

Figure 71. Manufacturing Process Analysis of High-pressure Spray Automatic Gram Stainer

Figure 72. Industry Chain Structure of High-pressure Spray Automatic Gram Stainer

Figure 73. Channels of Distribution

Figure 74. Global High-pressure Spray Automatic Gram Stainer Sales Market Forecast by Region (2024-2029)

Figure 75. Global High-pressure Spray Automatic Gram Stainer Revenue Market Share Forecast by Region (2024-2029)

Figure 76. Global High-pressure Spray Automatic Gram Stainer Sales Market Share Forecast by Type (2024-2029)

Figure 77. Global High-pressure Spray Automatic Gram Stainer Revenue Market Share Forecast by Type (2024-2029)

Figure 78. Global High-pressure Spray Automatic Gram Stainer Sales Market Share Forecast by Application (2024-2029)

Figure 79. Global High-pressure Spray Automatic Gram Stainer Revenue Market Share Forecast by Application (2024-2029)



I would like to order

Product name: Global High-pressure Spray Automatic Gram Stainer Market Growth 2023-2029

Product link: https://marketpublishers.com/r/G29B6FE3E4B3EN.html

Price: US\$ 3,660.00 (Single User License / Electronic Delivery)

If you want to order Corporate License or Hard Copy, please, contact our Customer

Service:

info@marketpublishers.com

Payment

To pay by Credit Card (Visa, MasterCard, American Express, PayPal), please, click button on product page https://marketpublishers.com/r/G29B6FE3E4B3EN.html

To pay by Wire Transfer, please, fill in your contact details in the form below:

First name:	
Last name:	
Email:	
Company:	
Address:	
City:	
Zip code:	
Country:	
Tel:	
Fax:	
Your message:	
	**All fields are required
	Custumer signature

Please, note that by ordering from marketpublishers.com you are agreeing to our Terms & Conditions at https://marketpublishers.com/docs/terms.html

To place an order via fax simply print this form, fill in the information below and fax the completed form to +44 20 7900 3970