

Global High Carbon Rod Market Growth 2024-2030

https://marketpublishers.com/r/GE518647980CEN.html

Date: June 2024

Pages: 98

Price: US\$ 3,660.00 (Single User License)

ID: GE518647980CEN

Abstracts

The report requires updating with new data and is sent in 48 hours after order is placed.

According to our LPI (LP Information) latest study, the global High Carbon Rod market size was valued at US\$ million in 2023. With growing demand in downstream market, the High Carbon Rod is forecast to a readjusted size of US\$ million by 2030 with a CAGR of % during review period.

The research report highlights the growth potential of the global High Carbon Rod market. High Carbon Rod are expected to show stable growth in the future market. However, product differentiation, reducing costs, and supply chain optimization remain crucial for the widespread adoption of High Carbon Rod. Market players need to invest in research and development, forge strategic partnerships, and align their offerings with evolving consumer preferences to capitalize on the immense opportunities presented by the High Carbon Rod market.

The high-carbon rod is a fishing rod made mainly of carbon fiber cloth.

Key Features:

The report on High Carbon Rod market reflects various aspects and provide valuable insights into the industry.

Market Size and Growth: The research report provide an overview of the current size and growth of the High Carbon Rod market. It may include historical data, market segmentation by Type (e.g., Saltwater Fishing Rods, Freshwater Rods), and regional breakdowns.

Market Drivers and Challenges: The report can identify and analyse the factors driving



the growth of the High Carbon Rod market, such as government regulations, environmental concerns, technological advancements, and changing consumer preferences. It can also highlight the challenges faced by the industry, including infrastructure limitations, range anxiety, and high upfront costs.

Competitive Landscape: The research report provides analysis of the competitive landscape within the High Carbon Rod market. It includes profiles of key players, their market share, strategies, and product offerings. The report can also highlight emerging players and their potential impact on the market.

Technological Developments: The research report can delve into the latest technological developments in the High Carbon Rod industry. This include advancements in High Carbon Rod technology, High Carbon Rod new entrants, High Carbon Rod new investment, and other innovations that are shaping the future of High Carbon Rod.

Downstream Procumbent Preference: The report can shed light on customer procumbent behaviour and adoption trends in the High Carbon Rod market. It includes factors influencing customer 'purchasing decisions, preferences for High Carbon Rod product.

Government Policies and Incentives: The research report analyse the impact of government policies and incentives on the High Carbon Rod market. This may include an assessment of regulatory frameworks, subsidies, tax incentives, and other measures aimed at promoting High Carbon Rod market. The report also evaluates the effectiveness of these policies in driving market growth.

Environmental Impact and Sustainability: The research report assess the environmental impact and sustainability aspects of the High Carbon Rod market.

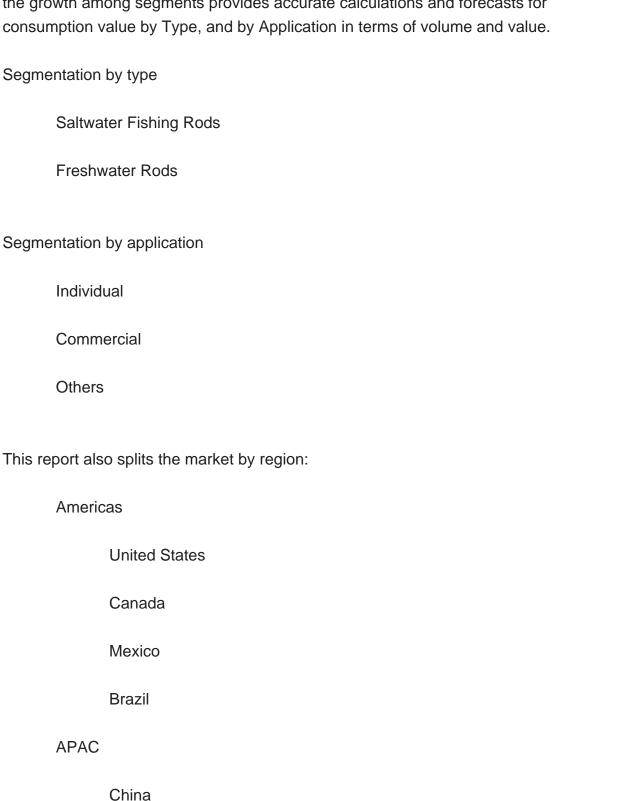
Market Forecasts and Future Outlook: Based on the analysis conducted, the research report provide market forecasts and outlook for the High Carbon Rod industry. This includes projections of market size, growth rates, regional trends, and predictions on technological advancements and policy developments.

Recommendations and Opportunities: The report conclude with recommendations for industry stakeholders, policymakers, and investors. It highlights potential opportunities for market players to capitalize on emerging trends, overcome challenges, and contribute to the growth and development of the High Carbon Rod market.

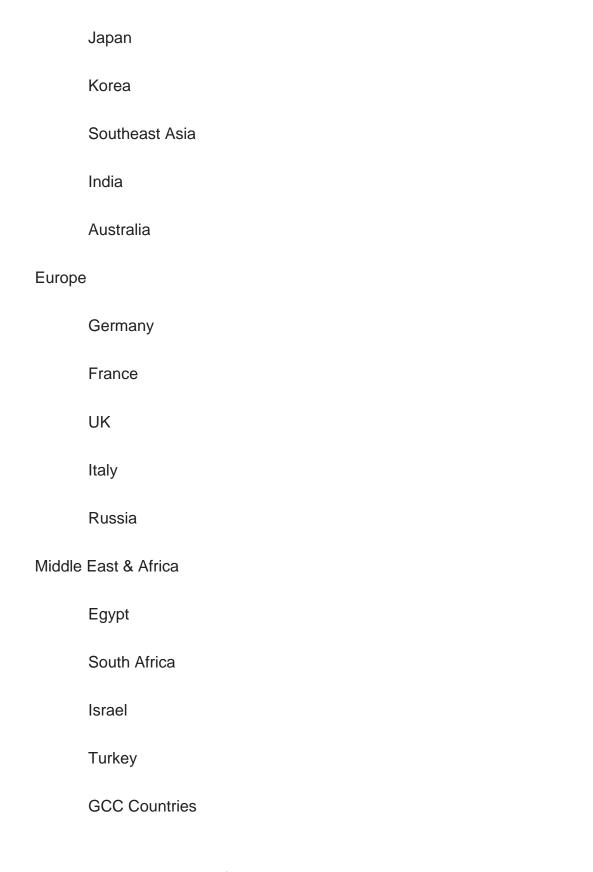


Market Segmentation:

High Carbon Rod market is split by Type and by Application. For the period 2019-2030, the growth among segments provides accurate calculations and forecasts for consumption value by Type, and by Application in terms of volume and value.

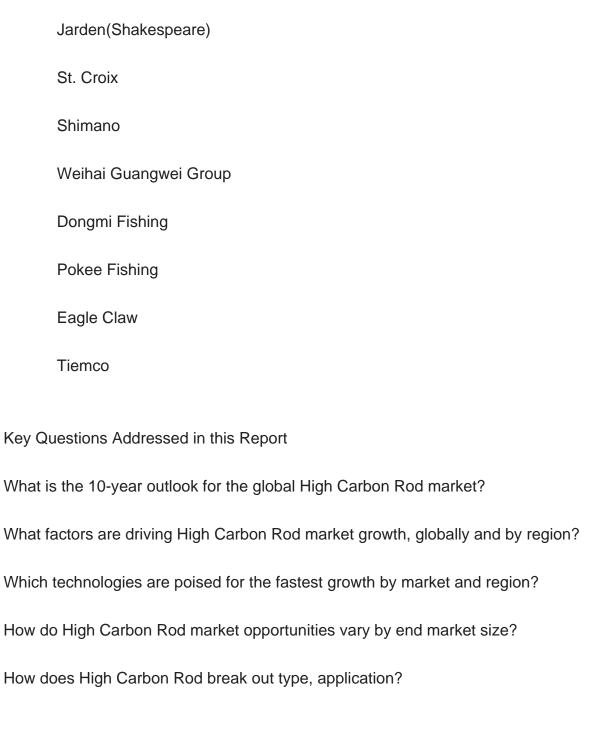






The below companies that are profiled have been selected based on inputs gathered from primary experts and analyzing the company's coverage, product portfolio, its market penetration.







Contents

1 SCOPE OF THE REPORT

- 1.1 Market Introduction
- 1.2 Years Considered
- 1.3 Research Objectives
- 1.4 Market Research Methodology
- 1.5 Research Process and Data Source
- 1.6 Economic Indicators
- 1.7 Currency Considered
- 1.8 Market Estimation Caveats

2 EXECUTIVE SUMMARY

- 2.1 World Market Overview
 - 2.1.1 Global High Carbon Rod Annual Sales 2019-2030
- 2.1.2 World Current & Future Analysis for High Carbon Rod by Geographic Region, 2019, 2023 & 2030
- 2.1.3 World Current & Future Analysis for High Carbon Rod by Country/Region, 2019, 2023 & 2030
- 2.2 High Carbon Rod Segment by Type
 - 2.2.1 Saltwater Fishing Rods
 - 2.2.2 Freshwater Rods
- 2.3 High Carbon Rod Sales by Type
 - 2.3.1 Global High Carbon Rod Sales Market Share by Type (2019-2024)
 - 2.3.2 Global High Carbon Rod Revenue and Market Share by Type (2019-2024)
 - 2.3.3 Global High Carbon Rod Sale Price by Type (2019-2024)
- 2.4 High Carbon Rod Segment by Application
 - 2.4.1 Individual
 - 2.4.2 Commercial
 - 2.4.3 Others
- 2.5 High Carbon Rod Sales by Application
 - 2.5.1 Global High Carbon Rod Sale Market Share by Application (2019-2024)
 - 2.5.2 Global High Carbon Rod Revenue and Market Share by Application (2019-2024)
 - 2.5.3 Global High Carbon Rod Sale Price by Application (2019-2024)

3 GLOBAL HIGH CARBON ROD BY COMPANY



- 3.1 Global High Carbon Rod Breakdown Data by Company
 - 3.1.1 Global High Carbon Rod Annual Sales by Company (2019-2024)
 - 3.1.2 Global High Carbon Rod Sales Market Share by Company (2019-2024)
- 3.2 Global High Carbon Rod Annual Revenue by Company (2019-2024)
 - 3.2.1 Global High Carbon Rod Revenue by Company (2019-2024)
 - 3.2.2 Global High Carbon Rod Revenue Market Share by Company (2019-2024)
- 3.3 Global High Carbon Rod Sale Price by Company
- 3.4 Key Manufacturers High Carbon Rod Producing Area Distribution, Sales Area, Product Type
 - 3.4.1 Key Manufacturers High Carbon Rod Product Location Distribution
 - 3.4.2 Players High Carbon Rod Products Offered
- 3.5 Market Concentration Rate Analysis
 - 3.5.1 Competition Landscape Analysis
 - 3.5.2 Concentration Ratio (CR3, CR5 and CR10) & (2019-2024)
- 3.6 New Products and Potential Entrants
- 3.7 Mergers & Acquisitions, Expansion

4 WORLD HISTORIC REVIEW FOR HIGH CARBON ROD BY GEOGRAPHIC REGION

- 4.1 World Historic High Carbon Rod Market Size by Geographic Region (2019-2024)
 - 4.1.1 Global High Carbon Rod Annual Sales by Geographic Region (2019-2024)
- 4.1.2 Global High Carbon Rod Annual Revenue by Geographic Region (2019-2024)
- 4.2 World Historic High Carbon Rod Market Size by Country/Region (2019-2024)
 - 4.2.1 Global High Carbon Rod Annual Sales by Country/Region (2019-2024)
 - 4.2.2 Global High Carbon Rod Annual Revenue by Country/Region (2019-2024)
- 4.3 Americas High Carbon Rod Sales Growth
- 4.4 APAC High Carbon Rod Sales Growth
- 4.5 Europe High Carbon Rod Sales Growth
- 4.6 Middle East & Africa High Carbon Rod Sales Growth

5 AMERICAS

- 5.1 Americas High Carbon Rod Sales by Country
 - 5.1.1 Americas High Carbon Rod Sales by Country (2019-2024)
 - 5.1.2 Americas High Carbon Rod Revenue by Country (2019-2024)
- 5.2 Americas High Carbon Rod Sales by Type
- 5.3 Americas High Carbon Rod Sales by Application
- 5.4 United States



- 5.5 Canada
- 5.6 Mexico
- 5.7 Brazil

6 APAC

- 6.1 APAC High Carbon Rod Sales by Region
 - 6.1.1 APAC High Carbon Rod Sales by Region (2019-2024)
 - 6.1.2 APAC High Carbon Rod Revenue by Region (2019-2024)
- 6.2 APAC High Carbon Rod Sales by Type
- 6.3 APAC High Carbon Rod Sales by Application
- 6.4 China
- 6.5 Japan
- 6.6 South Korea
- 6.7 Southeast Asia
- 6.8 India
- 6.9 Australia
- 6.10 China Taiwan

7 EUROPE

- 7.1 Europe High Carbon Rod by Country
 - 7.1.1 Europe High Carbon Rod Sales by Country (2019-2024)
- 7.1.2 Europe High Carbon Rod Revenue by Country (2019-2024)
- 7.2 Europe High Carbon Rod Sales by Type
- 7.3 Europe High Carbon Rod Sales by Application
- 7.4 Germany
- 7.5 France
- 7.6 UK
- 7.7 Italy
- 7.8 Russia

8 MIDDLE EAST & AFRICA

- 8.1 Middle East & Africa High Carbon Rod by Country
 - 8.1.1 Middle East & Africa High Carbon Rod Sales by Country (2019-2024)
 - 8.1.2 Middle East & Africa High Carbon Rod Revenue by Country (2019-2024)
- 8.2 Middle East & Africa High Carbon Rod Sales by Type
- 8.3 Middle East & Africa High Carbon Rod Sales by Application



- 8.4 Egypt
- 8.5 South Africa
- 8.6 Israel
- 8.7 Turkey
- 8.8 GCC Countries

9 MARKET DRIVERS, CHALLENGES AND TRENDS

- 9.1 Market Drivers & Growth Opportunities
- 9.2 Market Challenges & Risks
- 9.3 Industry Trends

10 MANUFACTURING COST STRUCTURE ANALYSIS

- 10.1 Raw Material and Suppliers
- 10.2 Manufacturing Cost Structure Analysis of High Carbon Rod
- 10.3 Manufacturing Process Analysis of High Carbon Rod
- 10.4 Industry Chain Structure of High Carbon Rod

11 MARKETING, DISTRIBUTORS AND CUSTOMER

- 11.1 Sales Channel
 - 11.1.1 Direct Channels
- 11.1.2 Indirect Channels
- 11.2 High Carbon Rod Distributors
- 11.3 High Carbon Rod Customer

12 WORLD FORECAST REVIEW FOR HIGH CARBON ROD BY GEOGRAPHIC REGION

- 12.1 Global High Carbon Rod Market Size Forecast by Region
 - 12.1.1 Global High Carbon Rod Forecast by Region (2025-2030)
- 12.1.2 Global High Carbon Rod Annual Revenue Forecast by Region (2025-2030)
- 12.2 Americas Forecast by Country
- 12.3 APAC Forecast by Region
- 12.4 Europe Forecast by Country
- 12.5 Middle East & Africa Forecast by Country
- 12.6 Global High Carbon Rod Forecast by Type
- 12.7 Global High Carbon Rod Forecast by Application



13 KEY PLAYERS ANALYSIS

- 13.1 Jarden(Shakespeare)
 - 13.1.1 Jarden(Shakespeare) Company Information
 - 13.1.2 Jarden(Shakespeare) High Carbon Rod Product Portfolios and Specifications
- 13.1.3 Jarden(Shakespeare) High Carbon Rod Sales, Revenue, Price and Gross Margin (2019-2024)
 - 13.1.4 Jarden(Shakespeare) Main Business Overview
 - 13.1.5 Jarden(Shakespeare) Latest Developments
- 13.2 St. Croix
- 13.2.1 St. Croix Company Information
- 13.2.2 St. Croix High Carbon Rod Product Portfolios and Specifications
- 13.2.3 St. Croix High Carbon Rod Sales, Revenue, Price and Gross Margin (2019-2024)
 - 13.2.4 St. Croix Main Business Overview
 - 13.2.5 St. Croix Latest Developments
- 13.3 Shimano
 - 13.3.1 Shimano Company Information
 - 13.3.2 Shimano High Carbon Rod Product Portfolios and Specifications
- 13.3.3 Shimano High Carbon Rod Sales, Revenue, Price and Gross Margin (2019-2024)
 - 13.3.4 Shimano Main Business Overview
 - 13.3.5 Shimano Latest Developments
- 13.4 Weihai Guangwei Group
 - 13.4.1 Weihai Guangwei Group Company Information
- 13.4.2 Weihai Guangwei Group High Carbon Rod Product Portfolios and Specifications
- 13.4.3 Weihai Guangwei Group High Carbon Rod Sales, Revenue, Price and Gross Margin (2019-2024)
 - 13.4.4 Weihai Guangwei Group Main Business Overview
 - 13.4.5 Weihai Guangwei Group Latest Developments
- 13.5 Dongmi Fishing
- 13.5.1 Dongmi Fishing Company Information
- 13.5.2 Dongmi Fishing High Carbon Rod Product Portfolios and Specifications
- 13.5.3 Dongmi Fishing High Carbon Rod Sales, Revenue, Price and Gross Margin (2019-2024)
 - 13.5.4 Dongmi Fishing Main Business Overview
 - 13.5.5 Dongmi Fishing Latest Developments



- 13.6 Pokee Fishing
 - 13.6.1 Pokee Fishing Company Information
 - 13.6.2 Pokee Fishing High Carbon Rod Product Portfolios and Specifications
- 13.6.3 Pokee Fishing High Carbon Rod Sales, Revenue, Price and Gross Margin (2019-2024)
 - 13.6.4 Pokee Fishing Main Business Overview
 - 13.6.5 Pokee Fishing Latest Developments
- 13.7 Eagle Claw
 - 13.7.1 Eagle Claw Company Information
 - 13.7.2 Eagle Claw High Carbon Rod Product Portfolios and Specifications
- 13.7.3 Eagle Claw High Carbon Rod Sales, Revenue, Price and Gross Margin (2019-2024)
 - 13.7.4 Eagle Claw Main Business Overview
 - 13.7.5 Eagle Claw Latest Developments
- 13.8 Tiemco
 - 13.8.1 Tiemco Company Information
 - 13.8.2 Tiemco High Carbon Rod Product Portfolios and Specifications
- 13.8.3 Tiemco High Carbon Rod Sales, Revenue, Price and Gross Margin (2019-2024)
 - 13.8.4 Tiemco Main Business Overview
 - 13.8.5 Tiemco Latest Developments

14 RESEARCH FINDINGS AND CONCLUSION



List Of Tables

LIST OF TABLES

- Table 1. High Carbon Rod Annual Sales CAGR by Geographic Region (2019, 2023 & 2030) & (\$ millions)
- Table 2. High Carbon Rod Annual Sales CAGR by Country/Region (2019, 2023 & 2030) & (\$ millions)
- Table 3. Major Players of Saltwater Fishing Rods
- Table 4. Major Players of Freshwater Rods
- Table 5. Global High Carbon Rod Sales by Type (2019-2024) & (K Units)
- Table 6. Global High Carbon Rod Sales Market Share by Type (2019-2024)
- Table 7. Global High Carbon Rod Revenue by Type (2019-2024) & (\$ million)
- Table 8. Global High Carbon Rod Revenue Market Share by Type (2019-2024)
- Table 9. Global High Carbon Rod Sale Price by Type (2019-2024) & (US\$/Unit)
- Table 10. Global High Carbon Rod Sales by Application (2019-2024) & (K Units)
- Table 11. Global High Carbon Rod Sales Market Share by Application (2019-2024)
- Table 12. Global High Carbon Rod Revenue by Application (2019-2024)
- Table 13. Global High Carbon Rod Revenue Market Share by Application (2019-2024)
- Table 14. Global High Carbon Rod Sale Price by Application (2019-2024) & (US\$/Unit)
- Table 15. Global High Carbon Rod Sales by Company (2019-2024) & (K Units)
- Table 16. Global High Carbon Rod Sales Market Share by Company (2019-2024)
- Table 17. Global High Carbon Rod Revenue by Company (2019-2024) (\$ Millions)
- Table 18. Global High Carbon Rod Revenue Market Share by Company (2019-2024)
- Table 19. Global High Carbon Rod Sale Price by Company (2019-2024) & (US\$/Unit)
- Table 20. Key Manufacturers High Carbon Rod Producing Area Distribution and Sales Area
- Table 21. Players High Carbon Rod Products Offered
- Table 22. High Carbon Rod Concentration Ratio (CR3, CR5 and CR10) & (2019-2024)
- Table 23. New Products and Potential Entrants
- Table 24. Mergers & Acquisitions, Expansion
- Table 25. Global High Carbon Rod Sales by Geographic Region (2019-2024) & (K Units)
- Table 26. Global High Carbon Rod Sales Market Share Geographic Region (2019-2024)
- Table 27. Global High Carbon Rod Revenue by Geographic Region (2019-2024) & (\$ millions)
- Table 28. Global High Carbon Rod Revenue Market Share by Geographic Region (2019-2024)



- Table 29. Global High Carbon Rod Sales by Country/Region (2019-2024) & (K Units)
- Table 30. Global High Carbon Rod Sales Market Share by Country/Region (2019-2024)
- Table 31. Global High Carbon Rod Revenue by Country/Region (2019-2024) & (\$ millions)
- Table 32. Global High Carbon Rod Revenue Market Share by Country/Region (2019-2024)
- Table 33. Americas High Carbon Rod Sales by Country (2019-2024) & (K Units)
- Table 34. Americas High Carbon Rod Sales Market Share by Country (2019-2024)
- Table 35. Americas High Carbon Rod Revenue by Country (2019-2024) & (\$ Millions)
- Table 36. Americas High Carbon Rod Revenue Market Share by Country (2019-2024)
- Table 37. Americas High Carbon Rod Sales by Type (2019-2024) & (K Units)
- Table 38. Americas High Carbon Rod Sales by Application (2019-2024) & (K Units)
- Table 39. APAC High Carbon Rod Sales by Region (2019-2024) & (K Units)
- Table 40. APAC High Carbon Rod Sales Market Share by Region (2019-2024)
- Table 41. APAC High Carbon Rod Revenue by Region (2019-2024) & (\$ Millions)
- Table 42. APAC High Carbon Rod Revenue Market Share by Region (2019-2024)
- Table 43. APAC High Carbon Rod Sales by Type (2019-2024) & (K Units)
- Table 44. APAC High Carbon Rod Sales by Application (2019-2024) & (K Units)
- Table 45. Europe High Carbon Rod Sales by Country (2019-2024) & (K Units)
- Table 46. Europe High Carbon Rod Sales Market Share by Country (2019-2024)
- Table 47. Europe High Carbon Rod Revenue by Country (2019-2024) & (\$ Millions)
- Table 48. Europe High Carbon Rod Revenue Market Share by Country (2019-2024)
- Table 49. Europe High Carbon Rod Sales by Type (2019-2024) & (K Units)
- Table 50. Europe High Carbon Rod Sales by Application (2019-2024) & (K Units)
- Table 51. Middle East & Africa High Carbon Rod Sales by Country (2019-2024) & (K Units)
- Table 52. Middle East & Africa High Carbon Rod Sales Market Share by Country (2019-2024)
- Table 53. Middle East & Africa High Carbon Rod Revenue by Country (2019-2024) & (\$ Millions)
- Table 54. Middle East & Africa High Carbon Rod Revenue Market Share by Country (2019-2024)
- Table 55. Middle East & Africa High Carbon Rod Sales by Type (2019-2024) & (K Units)
- Table 56. Middle East & Africa High Carbon Rod Sales by Application (2019-2024) & (K Units)
- Table 57. Key Market Drivers & Growth Opportunities of High Carbon Rod
- Table 58. Key Market Challenges & Risks of High Carbon Rod
- Table 59. Key Industry Trends of High Carbon Rod
- Table 60. High Carbon Rod Raw Material



- Table 61. Key Suppliers of Raw Materials
- Table 62. High Carbon Rod Distributors List
- Table 63. High Carbon Rod Customer List
- Table 64. Global High Carbon Rod Sales Forecast by Region (2025-2030) & (K Units)
- Table 65. Global High Carbon Rod Revenue Forecast by Region (2025-2030) & (\$ millions)
- Table 66. Americas High Carbon Rod Sales Forecast by Country (2025-2030) & (K Units)
- Table 67. Americas High Carbon Rod Revenue Forecast by Country (2025-2030) & (\$ millions)
- Table 68. APAC High Carbon Rod Sales Forecast by Region (2025-2030) & (K Units)
- Table 69. APAC High Carbon Rod Revenue Forecast by Region (2025-2030) & (\$ millions)
- Table 70. Europe High Carbon Rod Sales Forecast by Country (2025-2030) & (K Units)
- Table 71. Europe High Carbon Rod Revenue Forecast by Country (2025-2030) & (\$ millions)
- Table 72. Middle East & Africa High Carbon Rod Sales Forecast by Country (2025-2030) & (K Units)
- Table 73. Middle East & Africa High Carbon Rod Revenue Forecast by Country (2025-2030) & (\$ millions)
- Table 74. Global High Carbon Rod Sales Forecast by Type (2025-2030) & (K Units)
- Table 75. Global High Carbon Rod Revenue Forecast by Type (2025-2030) & (\$ Millions)
- Table 76. Global High Carbon Rod Sales Forecast by Application (2025-2030) & (K Units)
- Table 77. Global High Carbon Rod Revenue Forecast by Application (2025-2030) & (\$ Millions)
- Table 78. Jarden(Shakespeare) Basic Information, High Carbon Rod Manufacturing Base, Sales Area and Its Competitors
- Table 79. Jarden(Shakespeare) High Carbon Rod Product Portfolios and Specifications
- Table 80. Jarden(Shakespeare) High Carbon Rod Sales (K Units), Revenue (\$ Million),
- Price (US\$/Unit) and Gross Margin (2019-2024)
- Table 81. Jarden(Shakespeare) Main Business
- Table 82. Jarden(Shakespeare) Latest Developments
- Table 83. St. Croix Basic Information, High Carbon Rod Manufacturing Base, Sales Area and Its Competitors
- Table 84. St. Croix High Carbon Rod Product Portfolios and Specifications
- Table 85. St. Croix High Carbon Rod Sales (K Units), Revenue (\$ Million), Price (US\$/Unit) and Gross Margin (2019-2024)



Table 86. St. Croix Main Business

Table 87. St. Croix Latest Developments

Table 88. Shimano Basic Information, High Carbon Rod Manufacturing Base, Sales

Area and Its Competitors

Table 89. Shimano High Carbon Rod Product Portfolios and Specifications

Table 90. Shimano High Carbon Rod Sales (K Units), Revenue (\$ Million), Price

(US\$/Unit) and Gross Margin (2019-2024)

Table 91. Shimano Main Business

Table 92. Shimano Latest Developments

Table 93. Weihai Guangwei Group Basic Information, High Carbon Rod Manufacturing

Base, Sales Area and Its Competitors

Table 94. Weihai Guangwei Group High Carbon Rod Product Portfolios and

Specifications

Table 95. Weihai Guangwei Group High Carbon Rod Sales (K Units), Revenue (\$

Million), Price (US\$/Unit) and Gross Margin (2019-2024)

Table 96. Weihai Guangwei Group Main Business

Table 97. Weihai Guangwei Group Latest Developments

Table 98. Dongmi Fishing Basic Information, High Carbon Rod Manufacturing Base,

Sales Area and Its Competitors

Table 99. Dongmi Fishing High Carbon Rod Product Portfolios and Specifications

Table 100. Dongmi Fishing High Carbon Rod Sales (K Units), Revenue (\$ Million), Price

(US\$/Unit) and Gross Margin (2019-2024)

Table 101. Dongmi Fishing Main Business

Table 102. Dongmi Fishing Latest Developments

Table 103. Pokee Fishing Basic Information, High Carbon Rod Manufacturing Base,

Sales Area and Its Competitors

Table 104. Pokee Fishing High Carbon Rod Product Portfolios and Specifications

Table 105. Pokee Fishing High Carbon Rod Sales (K Units), Revenue (\$ Million), Price

(US\$/Unit) and Gross Margin (2019-2024)

Table 106. Pokee Fishing Main Business

Table 107. Pokee Fishing Latest Developments

Table 108. Eagle Claw Basic Information, High Carbon Rod Manufacturing Base, Sales

Area and Its Competitors

Table 109. Eagle Claw High Carbon Rod Product Portfolios and Specifications

Table 110. Eagle Claw High Carbon Rod Sales (K Units), Revenue (\$ Million), Price

(US\$/Unit) and Gross Margin (2019-2024)

Table 111. Eagle Claw Main Business

Table 112. Eagle Claw Latest Developments

Table 113. Tiemco Basic Information, High Carbon Rod Manufacturing Base, Sales



Area and Its Competitors

Table 114. Tiemco High Carbon Rod Product Portfolios and Specifications

Table 115. Tiemco High Carbon Rod Sales (K Units), Revenue (\$ Million), Price

(US\$/Unit) and Gross Margin (2019-2024)

Table 116. Tiemco Main Business

Table 117. Tiemco Latest Developments



List Of Figures

LIST OF FIGURES

- Figure 1. Picture of High Carbon Rod
- Figure 2. High Carbon Rod Report Years Considered
- Figure 3. Research Objectives
- Figure 4. Research Methodology
- Figure 5. Research Process and Data Source
- Figure 6. Global High Carbon Rod Sales Growth Rate 2019-2030 (K Units)
- Figure 7. Global High Carbon Rod Revenue Growth Rate 2019-2030 (\$ Millions)
- Figure 8. High Carbon Rod Sales by Region (2019, 2023 & 2030) & (\$ Millions)
- Figure 9. Product Picture of Saltwater Fishing Rods
- Figure 10. Product Picture of Freshwater Rods
- Figure 11. Global High Carbon Rod Sales Market Share by Type in 2023
- Figure 12. Global High Carbon Rod Revenue Market Share by Type (2019-2024)
- Figure 13. High Carbon Rod Consumed in Individual
- Figure 14. Global High Carbon Rod Market: Individual (2019-2024) & (K Units)
- Figure 15. High Carbon Rod Consumed in Commercial
- Figure 16. Global High Carbon Rod Market: Commercial (2019-2024) & (K Units)
- Figure 17. High Carbon Rod Consumed in Others
- Figure 18. Global High Carbon Rod Market: Others (2019-2024) & (K Units)
- Figure 19. Global High Carbon Rod Sales Market Share by Application (2023)
- Figure 20. Global High Carbon Rod Revenue Market Share by Application in 2023
- Figure 21. High Carbon Rod Sales Market by Company in 2023 (K Units)
- Figure 22. Global High Carbon Rod Sales Market Share by Company in 2023
- Figure 23. High Carbon Rod Revenue Market by Company in 2023 (\$ Million)
- Figure 24. Global High Carbon Rod Revenue Market Share by Company in 2023
- Figure 25. Global High Carbon Rod Sales Market Share by Geographic Region (2019-2024)
- Figure 26. Global High Carbon Rod Revenue Market Share by Geographic Region in 2023
- Figure 27. Americas High Carbon Rod Sales 2019-2024 (K Units)
- Figure 28. Americas High Carbon Rod Revenue 2019-2024 (\$ Millions)
- Figure 29. APAC High Carbon Rod Sales 2019-2024 (K Units)
- Figure 30. APAC High Carbon Rod Revenue 2019-2024 (\$ Millions)
- Figure 31. Europe High Carbon Rod Sales 2019-2024 (K Units)
- Figure 32. Europe High Carbon Rod Revenue 2019-2024 (\$ Millions)
- Figure 33. Middle East & Africa High Carbon Rod Sales 2019-2024 (K Units)



- Figure 34. Middle East & Africa High Carbon Rod Revenue 2019-2024 (\$ Millions)
- Figure 35. Americas High Carbon Rod Sales Market Share by Country in 2023
- Figure 36. Americas High Carbon Rod Revenue Market Share by Country in 2023
- Figure 37. Americas High Carbon Rod Sales Market Share by Type (2019-2024)
- Figure 38. Americas High Carbon Rod Sales Market Share by Application (2019-2024)
- Figure 39. United States High Carbon Rod Revenue Growth 2019-2024 (\$ Millions)
- Figure 40. Canada High Carbon Rod Revenue Growth 2019-2024 (\$ Millions)
- Figure 41. Mexico High Carbon Rod Revenue Growth 2019-2024 (\$ Millions)
- Figure 42. Brazil High Carbon Rod Revenue Growth 2019-2024 (\$ Millions)
- Figure 43. APAC High Carbon Rod Sales Market Share by Region in 2023
- Figure 44. APAC High Carbon Rod Revenue Market Share by Regions in 2023
- Figure 45. APAC High Carbon Rod Sales Market Share by Type (2019-2024)
- Figure 46. APAC High Carbon Rod Sales Market Share by Application (2019-2024)
- Figure 47. China High Carbon Rod Revenue Growth 2019-2024 (\$ Millions)
- Figure 48. Japan High Carbon Rod Revenue Growth 2019-2024 (\$ Millions)
- Figure 49. South Korea High Carbon Rod Revenue Growth 2019-2024 (\$ Millions)
- Figure 50. Southeast Asia High Carbon Rod Revenue Growth 2019-2024 (\$ Millions)
- Figure 51. India High Carbon Rod Revenue Growth 2019-2024 (\$ Millions)
- Figure 52. Australia High Carbon Rod Revenue Growth 2019-2024 (\$ Millions)
- Figure 53. China Taiwan High Carbon Rod Revenue Growth 2019-2024 (\$ Millions)
- Figure 54. Europe High Carbon Rod Sales Market Share by Country in 2023
- Figure 55. Europe High Carbon Rod Revenue Market Share by Country in 2023
- Figure 56. Europe High Carbon Rod Sales Market Share by Type (2019-2024)
- Figure 57. Europe High Carbon Rod Sales Market Share by Application (2019-2024)
- Figure 58. Germany High Carbon Rod Revenue Growth 2019-2024 (\$ Millions)
- Figure 59. France High Carbon Rod Revenue Growth 2019-2024 (\$ Millions)
- Figure 60. UK High Carbon Rod Revenue Growth 2019-2024 (\$ Millions)
- Figure 61. Italy High Carbon Rod Revenue Growth 2019-2024 (\$ Millions)
- Figure 62. Russia High Carbon Rod Revenue Growth 2019-2024 (\$ Millions)
- Figure 63. Middle East & Africa High Carbon Rod Sales Market Share by Country in 2023
- Figure 64. Middle East & Africa High Carbon Rod Revenue Market Share by Country in 2023
- Figure 65. Middle East & Africa High Carbon Rod Sales Market Share by Type (2019-2024)
- Figure 66. Middle East & Africa High Carbon Rod Sales Market Share by Application (2019-2024)
- Figure 67. Egypt High Carbon Rod Revenue Growth 2019-2024 (\$ Millions)
- Figure 68. South Africa High Carbon Rod Revenue Growth 2019-2024 (\$ Millions)



- Figure 69. Israel High Carbon Rod Revenue Growth 2019-2024 (\$ Millions)
- Figure 70. Turkey High Carbon Rod Revenue Growth 2019-2024 (\$ Millions)
- Figure 71. GCC Country High Carbon Rod Revenue Growth 2019-2024 (\$ Millions)
- Figure 72. Manufacturing Cost Structure Analysis of High Carbon Rod in 2023
- Figure 73. Manufacturing Process Analysis of High Carbon Rod
- Figure 74. Industry Chain Structure of High Carbon Rod
- Figure 75. Channels of Distribution
- Figure 76. Global High Carbon Rod Sales Market Forecast by Region (2025-2030)
- Figure 77. Global High Carbon Rod Revenue Market Share Forecast by Region (2025-2030)
- Figure 78. Global High Carbon Rod Sales Market Share Forecast by Type (2025-2030)
- Figure 79. Global High Carbon Rod Revenue Market Share Forecast by Type (2025-2030)
- Figure 80. Global High Carbon Rod Sales Market Share Forecast by Application (2025-2030)
- Figure 81. Global High Carbon Rod Revenue Market Share Forecast by Application (2025-2030)



I would like to order

Product name: Global High Carbon Rod Market Growth 2024-2030

Product link: https://marketpublishers.com/r/GE518647980CEN.html

Price: US\$ 3,660.00 (Single User License / Electronic Delivery)

If you want to order Corporate License or Hard Copy, please, contact our Customer

Service:

info@marketpublishers.com

Payment

To pay by Credit Card (Visa, MasterCard, American Express, PayPal), please, click button on product page https://marketpublishers.com/r/GE518647980CEN.html

To pay by Wire Transfer, please, fill in your contact details in the form below:

First name:	
Last name:	
Email:	
Company:	
Address:	
City:	
Zip code:	
Country:	
Tel:	
Fax:	
Your message:	
	**All fields are required
	Custumer signature

Please, note that by ordering from marketpublishers.com you are agreeing to our Terms & Conditions at https://marketpublishers.com/docs/terms.html

To place an order via fax simply print this form, fill in the information below and fax the completed form to +44 20 7900 3970