

Global Heavy Duty Adult Bib Market Growth 2023-2029

https://marketpublishers.com/r/GBA631EDE755EN.html

Date: July 2023

Pages: 108

Price: US\$ 3,660.00 (Single User License)

ID: GBA631EDE755EN

Abstracts

The report requires updating with new data and is sent in 48 hours after order is placed.

According to our (LP Info Research) latest study, the global Heavy Duty Adult Bib market size was valued at US\$ 82 million in 2022. With growing demand in downstream market and recovery from influence of COVID-19 and the Russia-Ukraine War, the Heavy Duty Adult Bib is forecast to a readjusted size of US\$ 123.7 million by 2029 with a CAGR of 6.0% during review period.

The research report highlights the growth potential of the global Heavy Duty Adult Bib market. With recovery from influence of COVID-19 and the Russia-Ukraine War, Heavy Duty Adult Bib are expected to show stable growth in the future market. However, product differentiation, reducing costs, and supply chain optimization remain crucial for the widespread adoption of Heavy Duty Adult Bib. Market players need to invest in research and development, forge strategic partnerships, and align their offerings with evolving consumer preferences to capitalize on the immense opportunities presented by the Heavy Duty Adult Bib market.

Key Features:

The report on Heavy Duty Adult Bib market reflects various aspects and provide valuable insights into the industry.

Market Size and Growth: The research report provide an overview of the current size and growth of the Heavy Duty Adult Bib market. It may include historical data, market segmentation by Type (e.g., Medium, Large), and regional breakdowns.

Market Drivers and Challenges: The report can identify and analyse the factors driving the growth of the Heavy Duty Adult Bib market, such as government regulations,



environmental concerns, technological advancements, and changing consumer preferences. It can also highlight the challenges faced by the industry, including infrastructure limitations, range anxiety, and high upfront costs.

Competitive Landscape: The research report provides analysis of the competitive landscape within the Heavy Duty Adult Bib market. It includes profiles of key players, their market share, strategies, and product offerings. The report can also highlight emerging players and their potential impact on the market.

Technological Developments: The research report can delve into the latest technological developments in the Heavy Duty Adult Bib industry. This include advancements in Heavy Duty Adult Bib technology, Heavy Duty Adult Bib new entrants, Heavy Duty Adult Bib new investment, and other innovations that are shaping the future of Heavy Duty Adult Bib.

Downstream Procumbent Preference: The report can shed light on customer procumbent behaviour and adoption trends in the Heavy Duty Adult Bib market. It includes factors influencing customer 'purchasing decisions, preferences for Heavy Duty Adult Bib product.

Government Policies and Incentives: The research report analyse the impact of government policies and incentives on the Heavy Duty Adult Bib market. This may include an assessment of regulatory frameworks, subsidies, tax incentives, and other measures aimed at promoting Heavy Duty Adult Bib market. The report also evaluates the effectiveness of these policies in driving market growth.

Environmental Impact and Sustainability: The research report assess the environmental impact and sustainability aspects of the Heavy Duty Adult Bib market.

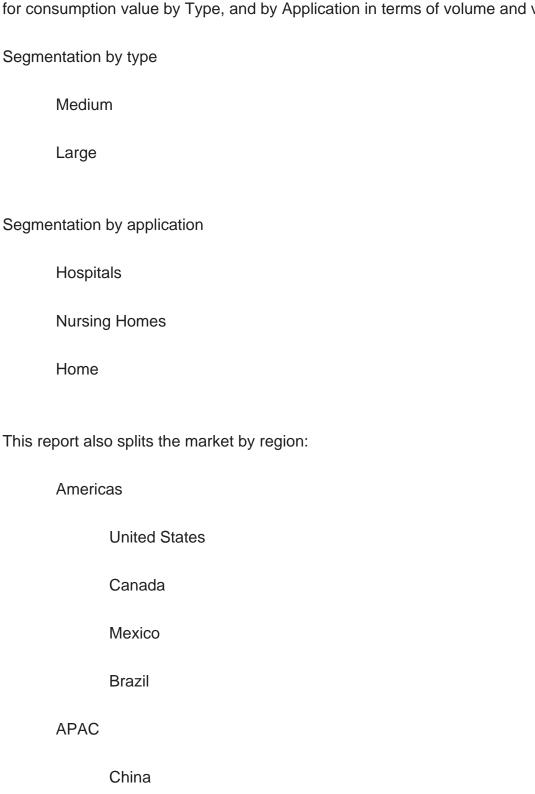
Market Forecasts and Future Outlook: Based on the analysis conducted, the research report provide market forecasts and outlook for the Heavy Duty Adult Bib industry. This includes projections of market size, growth rates, regional trends, and predictions on technological advancements and policy developments.

Recommendations and Opportunities: The report conclude with recommendations for industry stakeholders, policymakers, and investors. It highlights potential opportunities for market players to capitalize on emerging trends, overcome challenges, and contribute to the growth and development of the Heavy Duty Adult Bib market.



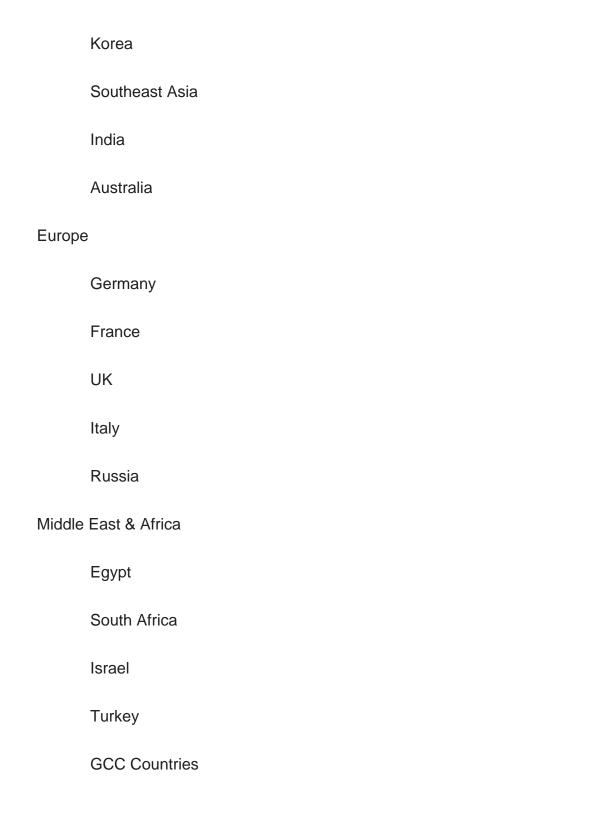
Market Segmentation:

Heavy Duty Adult Bib market is split by Type and by Application. For the period 2018-2029, the growth among segments provides accurate calculations and forecasts for consumption value by Type, and by Application in terms of volume and value.



Japan

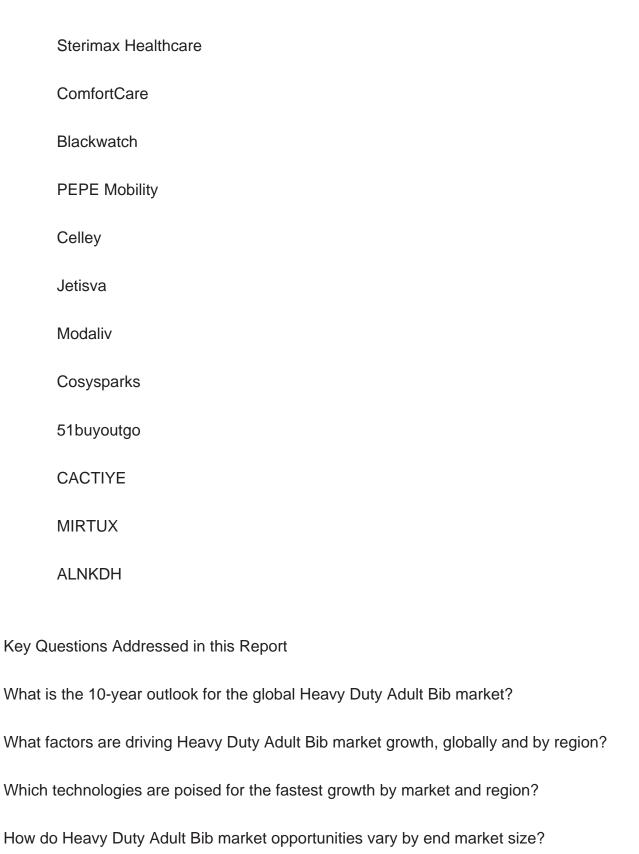




The below companies that are profiled have been selected based on inputs gathered from primary experts and analyzing the company's coverage, product portfolio, its market penetration.

Abena





Global Heavy Duty Adult Bib Market Growth 2023-2029

How does Heavy Duty Adult Bib break out type, application?

What are the influences of COVID-19 and Russia-Ukraine war?



Contents

1 SCOPE OF THE REPORT

- 1.1 Market Introduction
- 1.2 Years Considered
- 1.3 Research Objectives
- 1.4 Market Research Methodology
- 1.5 Research Process and Data Source
- 1.6 Economic Indicators
- 1.7 Currency Considered
- 1.8 Market Estimation Caveats

2 EXECUTIVE SUMMARY

- 2.1 World Market Overview
 - 2.1.1 Global Heavy Duty Adult Bib Annual Sales 2018-2029
- 2.1.2 World Current & Future Analysis for Heavy Duty Adult Bib by Geographic Region, 2018, 2022 & 2029
- 2.1.3 World Current & Future Analysis for Heavy Duty Adult Bib by Country/Region, 2018, 2022 & 2029
- 2.2 Heavy Duty Adult Bib Segment by Type
 - 2.2.1 Medium
 - 2.2.2 Large
- 2.3 Heavy Duty Adult Bib Sales by Type
 - 2.3.1 Global Heavy Duty Adult Bib Sales Market Share by Type (2018-2023)
 - 2.3.2 Global Heavy Duty Adult Bib Revenue and Market Share by Type (2018-2023)
 - 2.3.3 Global Heavy Duty Adult Bib Sale Price by Type (2018-2023)
- 2.4 Heavy Duty Adult Bib Segment by Application
 - 2.4.1 Hospitals
 - 2.4.2 Nursing Homes
 - 2.4.3 Home
- 2.5 Heavy Duty Adult Bib Sales by Application
 - 2.5.1 Global Heavy Duty Adult Bib Sale Market Share by Application (2018-2023)
- 2.5.2 Global Heavy Duty Adult Bib Revenue and Market Share by Application (2018-2023)
 - 2.5.3 Global Heavy Duty Adult Bib Sale Price by Application (2018-2023)

3 GLOBAL HEAVY DUTY ADULT BIB BY COMPANY



- 3.1 Global Heavy Duty Adult Bib Breakdown Data by Company
 - 3.1.1 Global Heavy Duty Adult Bib Annual Sales by Company (2018-2023)
- 3.1.2 Global Heavy Duty Adult Bib Sales Market Share by Company (2018-2023)
- 3.2 Global Heavy Duty Adult Bib Annual Revenue by Company (2018-2023)
 - 3.2.1 Global Heavy Duty Adult Bib Revenue by Company (2018-2023)
 - 3.2.2 Global Heavy Duty Adult Bib Revenue Market Share by Company (2018-2023)
- 3.3 Global Heavy Duty Adult Bib Sale Price by Company
- 3.4 Key Manufacturers Heavy Duty Adult Bib Producing Area Distribution, Sales Area, Product Type
 - 3.4.1 Key Manufacturers Heavy Duty Adult Bib Product Location Distribution
 - 3.4.2 Players Heavy Duty Adult Bib Products Offered
- 3.5 Market Concentration Rate Analysis
 - 3.5.1 Competition Landscape Analysis
 - 3.5.2 Concentration Ratio (CR3, CR5 and CR10) & (2018-2023)
- 3.6 New Products and Potential Entrants
- 3.7 Mergers & Acquisitions, Expansion

4 WORLD HISTORIC REVIEW FOR HEAVY DUTY ADULT BIB BY GEOGRAPHIC REGION

- 4.1 World Historic Heavy Duty Adult Bib Market Size by Geographic Region (2018-2023)
 - 4.1.1 Global Heavy Duty Adult Bib Annual Sales by Geographic Region (2018-2023)
- 4.1.2 Global Heavy Duty Adult Bib Annual Revenue by Geographic Region (2018-2023)
- 4.2 World Historic Heavy Duty Adult Bib Market Size by Country/Region (2018-2023)
 - 4.2.1 Global Heavy Duty Adult Bib Annual Sales by Country/Region (2018-2023)
 - 4.2.2 Global Heavy Duty Adult Bib Annual Revenue by Country/Region (2018-2023)
- 4.3 Americas Heavy Duty Adult Bib Sales Growth
- 4.4 APAC Heavy Duty Adult Bib Sales Growth
- 4.5 Europe Heavy Duty Adult Bib Sales Growth
- 4.6 Middle East & Africa Heavy Duty Adult Bib Sales Growth

5 AMERICAS

- 5.1 Americas Heavy Duty Adult Bib Sales by Country
- 5.1.1 Americas Heavy Duty Adult Bib Sales by Country (2018-2023)
- 5.1.2 Americas Heavy Duty Adult Bib Revenue by Country (2018-2023)



- 5.2 Americas Heavy Duty Adult Bib Sales by Type
- 5.3 Americas Heavy Duty Adult Bib Sales by Application
- 5.4 United States
- 5.5 Canada
- 5.6 Mexico
- 5.7 Brazil

6 APAC

- 6.1 APAC Heavy Duty Adult Bib Sales by Region
 - 6.1.1 APAC Heavy Duty Adult Bib Sales by Region (2018-2023)
 - 6.1.2 APAC Heavy Duty Adult Bib Revenue by Region (2018-2023)
- 6.2 APAC Heavy Duty Adult Bib Sales by Type
- 6.3 APAC Heavy Duty Adult Bib Sales by Application
- 6.4 China
- 6.5 Japan
- 6.6 South Korea
- 6.7 Southeast Asia
- 6.8 India
- 6.9 Australia
- 6.10 China Taiwan

7 EUROPE

- 7.1 Europe Heavy Duty Adult Bib by Country
- 7.1.1 Europe Heavy Duty Adult Bib Sales by Country (2018-2023)
- 7.1.2 Europe Heavy Duty Adult Bib Revenue by Country (2018-2023)
- 7.2 Europe Heavy Duty Adult Bib Sales by Type
- 7.3 Europe Heavy Duty Adult Bib Sales by Application
- 7.4 Germany
- 7.5 France
- 7.6 UK
- 7.7 Italy
- 7.8 Russia

8 MIDDLE EAST & AFRICA

- 8.1 Middle East & Africa Heavy Duty Adult Bib by Country
 - 8.1.1 Middle East & Africa Heavy Duty Adult Bib Sales by Country (2018-2023)



- 8.1.2 Middle East & Africa Heavy Duty Adult Bib Revenue by Country (2018-2023)
- 8.2 Middle East & Africa Heavy Duty Adult Bib Sales by Type
- 8.3 Middle East & Africa Heavy Duty Adult Bib Sales by Application
- 8.4 Egypt
- 8.5 South Africa
- 8.6 Israel
- 8.7 Turkey
- 8.8 GCC Countries

9 MARKET DRIVERS, CHALLENGES AND TRENDS

- 9.1 Market Drivers & Growth Opportunities
- 9.2 Market Challenges & Risks
- 9.3 Industry Trends

10 MANUFACTURING COST STRUCTURE ANALYSIS

- 10.1 Raw Material and Suppliers
- 10.2 Manufacturing Cost Structure Analysis of Heavy Duty Adult Bib
- 10.3 Manufacturing Process Analysis of Heavy Duty Adult Bib
- 10.4 Industry Chain Structure of Heavy Duty Adult Bib

11 MARKETING, DISTRIBUTORS AND CUSTOMER

- 11.1 Sales Channel
 - 11.1.1 Direct Channels
 - 11.1.2 Indirect Channels
- 11.2 Heavy Duty Adult Bib Distributors
- 11.3 Heavy Duty Adult Bib Customer

12 WORLD FORECAST REVIEW FOR HEAVY DUTY ADULT BIB BY GEOGRAPHIC REGION

- 12.1 Global Heavy Duty Adult Bib Market Size Forecast by Region
 - 12.1.1 Global Heavy Duty Adult Bib Forecast by Region (2024-2029)
 - 12.1.2 Global Heavy Duty Adult Bib Annual Revenue Forecast by Region (2024-2029)
- 12.2 Americas Forecast by Country
- 12.3 APAC Forecast by Region
- 12.4 Europe Forecast by Country



- 12.5 Middle East & Africa Forecast by Country
- 12.6 Global Heavy Duty Adult Bib Forecast by Type
- 12.7 Global Heavy Duty Adult Bib Forecast by Application

13 KEY PLAYERS ANALYSIS

- 13.1 Abena
 - 13.1.1 Abena Company Information
 - 13.1.2 Abena Heavy Duty Adult Bib Product Portfolios and Specifications
- 13.1.3 Abena Heavy Duty Adult Bib Sales, Revenue, Price and Gross Margin (2018-2023)
- 13.1.4 Abena Main Business Overview
- 13.1.5 Abena Latest Developments
- 13.2 Sterimax Healthcare
 - 13.2.1 Sterimax Healthcare Company Information
 - 13.2.2 Sterimax Healthcare Heavy Duty Adult Bib Product Portfolios and Specifications
- 13.2.3 Sterimax Healthcare Heavy Duty Adult Bib Sales, Revenue, Price and Gross Margin (2018-2023)
 - 13.2.4 Sterimax Healthcare Main Business Overview
 - 13.2.5 Sterimax Healthcare Latest Developments
- 13.3 ComfortCare
 - 13.3.1 ComfortCare Company Information
 - 13.3.2 ComfortCare Heavy Duty Adult Bib Product Portfolios and Specifications
- 13.3.3 ComfortCare Heavy Duty Adult Bib Sales, Revenue, Price and Gross Margin (2018-2023)
 - 13.3.4 ComfortCare Main Business Overview
 - 13.3.5 ComfortCare Latest Developments
- 13.4 Blackwatch
 - 13.4.1 Blackwatch Company Information
 - 13.4.2 Blackwatch Heavy Duty Adult Bib Product Portfolios and Specifications
- 13.4.3 Blackwatch Heavy Duty Adult Bib Sales, Revenue, Price and Gross Margin (2018-2023)
 - 13.4.4 Blackwatch Main Business Overview
 - 13.4.5 Blackwatch Latest Developments
- 13.5 PEPE Mobility
- 13.5.1 PEPE Mobility Company Information
- 13.5.2 PEPE Mobility Heavy Duty Adult Bib Product Portfolios and Specifications
- 13.5.3 PEPE Mobility Heavy Duty Adult Bib Sales, Revenue, Price and Gross Margin (2018-2023)



- 13.5.4 PEPE Mobility Main Business Overview
- 13.5.5 PEPE Mobility Latest Developments
- 13.6 Celley
 - 13.6.1 Celley Company Information
 - 13.6.2 Celley Heavy Duty Adult Bib Product Portfolios and Specifications
- 13.6.3 Celley Heavy Duty Adult Bib Sales, Revenue, Price and Gross Margin (2018-2023)
 - 13.6.4 Celley Main Business Overview
 - 13.6.5 Celley Latest Developments
- 13.7 Jetisva
 - 13.7.1 Jetisva Company Information
 - 13.7.2 Jetisva Heavy Duty Adult Bib Product Portfolios and Specifications
- 13.7.3 Jetisva Heavy Duty Adult Bib Sales, Revenue, Price and Gross Margin (2018-2023)
 - 13.7.4 Jetisva Main Business Overview
 - 13.7.5 Jetisva Latest Developments
- 13.8 Modaliv
 - 13.8.1 Modaliv Company Information
 - 13.8.2 Modaliv Heavy Duty Adult Bib Product Portfolios and Specifications
- 13.8.3 Modaliv Heavy Duty Adult Bib Sales, Revenue, Price and Gross Margin (2018-2023)
 - 13.8.4 Modaliv Main Business Overview
 - 13.8.5 Modaliv Latest Developments
- 13.9 Cosysparks
 - 13.9.1 Cosysparks Company Information
 - 13.9.2 Cosysparks Heavy Duty Adult Bib Product Portfolios and Specifications
- 13.9.3 Cosysparks Heavy Duty Adult Bib Sales, Revenue, Price and Gross Margin (2018-2023)
 - 13.9.4 Cosysparks Main Business Overview
 - 13.9.5 Cosysparks Latest Developments
- 13.10 51buyoutgo
 - 13.10.1 51buyoutgo Company Information
 - 13.10.2 51buyoutgo Heavy Duty Adult Bib Product Portfolios and Specifications
- 13.10.3 51buyoutgo Heavy Duty Adult Bib Sales, Revenue, Price and Gross Margin (2018-2023)
 - 13.10.4 51buyoutgo Main Business Overview
 - 13.10.5 51buyoutgo Latest Developments
- 13.11 CACTIYE
- 13.11.1 CACTIYE Company Information



- 13.11.2 CACTIYE Heavy Duty Adult Bib Product Portfolios and Specifications
- 13.11.3 CACTIYE Heavy Duty Adult Bib Sales, Revenue, Price and Gross Margin (2018-2023)
 - 13.11.4 CACTIYE Main Business Overview
- 13.11.5 CACTIYE Latest Developments
- 13.12 MIRTUX
 - 13.12.1 MIRTUX Company Information
 - 13.12.2 MIRTUX Heavy Duty Adult Bib Product Portfolios and Specifications
- 13.12.3 MIRTUX Heavy Duty Adult Bib Sales, Revenue, Price and Gross Margin (2018-2023)
 - 13.12.4 MIRTUX Main Business Overview
 - 13.12.5 MIRTUX Latest Developments
- 13.13 ALNKDH
 - 13.13.1 ALNKDH Company Information
 - 13.13.2 ALNKDH Heavy Duty Adult Bib Product Portfolios and Specifications
- 13.13.3 ALNKDH Heavy Duty Adult Bib Sales, Revenue, Price and Gross Margin (2018-2023)
 - 13.13.4 ALNKDH Main Business Overview
 - 13.13.5 ALNKDH Latest Developments

14 RESEARCH FINDINGS AND CONCLUSION



List Of Tables

LIST OF TABLES

- Table 1. Heavy Duty Adult Bib Annual Sales CAGR by Geographic Region (2018, 2022 & 2029) & (\$ millions)
- Table 2. Heavy Duty Adult Bib Annual Sales CAGR by Country/Region (2018, 2022 & 2029) & (\$ millions)
- Table 3. Major Players of Medium
- Table 4. Major Players of Large
- Table 5. Global Heavy Duty Adult Bib Sales by Type (2018-2023) & (K Units)
- Table 6. Global Heavy Duty Adult Bib Sales Market Share by Type (2018-2023)
- Table 7. Global Heavy Duty Adult Bib Revenue by Type (2018-2023) & (\$ million)
- Table 8. Global Heavy Duty Adult Bib Revenue Market Share by Type (2018-2023)
- Table 9. Global Heavy Duty Adult Bib Sale Price by Type (2018-2023) & (US\$/Unit)
- Table 10. Global Heavy Duty Adult Bib Sales by Application (2018-2023) & (K Units)
- Table 11. Global Heavy Duty Adult Bib Sales Market Share by Application (2018-2023)
- Table 12. Global Heavy Duty Adult Bib Revenue by Application (2018-2023)
- Table 13. Global Heavy Duty Adult Bib Revenue Market Share by Application (2018-2023)
- Table 14. Global Heavy Duty Adult Bib Sale Price by Application (2018-2023) & (US\$/Unit)
- Table 15. Global Heavy Duty Adult Bib Sales by Company (2018-2023) & (K Units)
- Table 16. Global Heavy Duty Adult Bib Sales Market Share by Company (2018-2023)
- Table 17. Global Heavy Duty Adult Bib Revenue by Company (2018-2023) (\$ Millions)
- Table 18. Global Heavy Duty Adult Bib Revenue Market Share by Company (2018-2023)
- Table 19. Global Heavy Duty Adult Bib Sale Price by Company (2018-2023) & (US\$/Unit)
- Table 20. Key Manufacturers Heavy Duty Adult Bib Producing Area Distribution and Sales Area
- Table 21. Players Heavy Duty Adult Bib Products Offered
- Table 22. Heavy Duty Adult Bib Concentration Ratio (CR3, CR5 and CR10) & (2018-2023)
- Table 23. New Products and Potential Entrants
- Table 24. Mergers & Acquisitions, Expansion
- Table 25. Global Heavy Duty Adult Bib Sales by Geographic Region (2018-2023) & (K Units)
- Table 26. Global Heavy Duty Adult Bib Sales Market Share Geographic Region



(2018-2023)

Table 27. Global Heavy Duty Adult Bib Revenue by Geographic Region (2018-2023) & (\$ millions)

Table 28. Global Heavy Duty Adult Bib Revenue Market Share by Geographic Region (2018-2023)

Table 29. Global Heavy Duty Adult Bib Sales by Country/Region (2018-2023) & (K Units)

Table 30. Global Heavy Duty Adult Bib Sales Market Share by Country/Region (2018-2023)

Table 31. Global Heavy Duty Adult Bib Revenue by Country/Region (2018-2023) & (\$ millions)

Table 32. Global Heavy Duty Adult Bib Revenue Market Share by Country/Region (2018-2023)

Table 33. Americas Heavy Duty Adult Bib Sales by Country (2018-2023) & (K Units)

Table 34. Americas Heavy Duty Adult Bib Sales Market Share by Country (2018-2023)

Table 35. Americas Heavy Duty Adult Bib Revenue by Country (2018-2023) & (\$ Millions)

Table 36. Americas Heavy Duty Adult Bib Revenue Market Share by Country (2018-2023)

Table 37. Americas Heavy Duty Adult Bib Sales by Type (2018-2023) & (K Units)

Table 38. Americas Heavy Duty Adult Bib Sales by Application (2018-2023) & (K Units)

Table 39. APAC Heavy Duty Adult Bib Sales by Region (2018-2023) & (K Units)

Table 40. APAC Heavy Duty Adult Bib Sales Market Share by Region (2018-2023)

Table 41. APAC Heavy Duty Adult Bib Revenue by Region (2018-2023) & (\$ Millions)

Table 42. APAC Heavy Duty Adult Bib Revenue Market Share by Region (2018-2023)

Table 43. APAC Heavy Duty Adult Bib Sales by Type (2018-2023) & (K Units)

Table 44. APAC Heavy Duty Adult Bib Sales by Application (2018-2023) & (K Units)

Table 45. Europe Heavy Duty Adult Bib Sales by Country (2018-2023) & (K Units)

Table 46. Europe Heavy Duty Adult Bib Sales Market Share by Country (2018-2023)

Table 47. Europe Heavy Duty Adult Bib Revenue by Country (2018-2023) & (\$ Millions)

Table 48. Europe Heavy Duty Adult Bib Revenue Market Share by Country (2018-2023)

Table 49. Europe Heavy Duty Adult Bib Sales by Type (2018-2023) & (K Units)

Table 50. Europe Heavy Duty Adult Bib Sales by Application (2018-2023) & (K Units)

Table 51. Middle East & Africa Heavy Duty Adult Bib Sales by Country (2018-2023) & (K Units)

Table 52. Middle East & Africa Heavy Duty Adult Bib Sales Market Share by Country (2018-2023)

Table 53. Middle East & Africa Heavy Duty Adult Bib Revenue by Country (2018-2023) & (\$ Millions)



- Table 54. Middle East & Africa Heavy Duty Adult Bib Revenue Market Share by Country (2018-2023)
- Table 55. Middle East & Africa Heavy Duty Adult Bib Sales by Type (2018-2023) & (K Units)
- Table 56. Middle East & Africa Heavy Duty Adult Bib Sales by Application (2018-2023) & (K Units)
- Table 57. Key Market Drivers & Growth Opportunities of Heavy Duty Adult Bib
- Table 58. Key Market Challenges & Risks of Heavy Duty Adult Bib
- Table 59. Key Industry Trends of Heavy Duty Adult Bib
- Table 60. Heavy Duty Adult Bib Raw Material
- Table 61. Key Suppliers of Raw Materials
- Table 62. Heavy Duty Adult Bib Distributors List
- Table 63. Heavy Duty Adult Bib Customer List
- Table 64. Global Heavy Duty Adult Bib Sales Forecast by Region (2024-2029) & (K Units)
- Table 65. Global Heavy Duty Adult Bib Revenue Forecast by Region (2024-2029) & (\$ millions)
- Table 66. Americas Heavy Duty Adult Bib Sales Forecast by Country (2024-2029) & (K Units)
- Table 67. Americas Heavy Duty Adult Bib Revenue Forecast by Country (2024-2029) & (\$ millions)
- Table 68. APAC Heavy Duty Adult Bib Sales Forecast by Region (2024-2029) & (K Units)
- Table 69. APAC Heavy Duty Adult Bib Revenue Forecast by Region (2024-2029) & (\$ millions)
- Table 70. Europe Heavy Duty Adult Bib Sales Forecast by Country (2024-2029) & (K Units)
- Table 71. Europe Heavy Duty Adult Bib Revenue Forecast by Country (2024-2029) & (\$ millions)
- Table 72. Middle East & Africa Heavy Duty Adult Bib Sales Forecast by Country (2024-2029) & (K Units)
- Table 73. Middle East & Africa Heavy Duty Adult Bib Revenue Forecast by Country (2024-2029) & (\$ millions)
- Table 74. Global Heavy Duty Adult Bib Sales Forecast by Type (2024-2029) & (K Units)
- Table 75. Global Heavy Duty Adult Bib Revenue Forecast by Type (2024-2029) & (\$ Millions)
- Table 76. Global Heavy Duty Adult Bib Sales Forecast by Application (2024-2029) & (K Units)
- Table 77. Global Heavy Duty Adult Bib Revenue Forecast by Application (2024-2029) &



(\$ Millions)

Table 78. Abena Basic Information, Heavy Duty Adult Bib Manufacturing Base, Sales Area and Its Competitors

Table 79. Abena Heavy Duty Adult Bib Product Portfolios and Specifications

Table 80. Abena Heavy Duty Adult Bib Sales (K Units), Revenue (\$ Million), Price (US\$/Unit) and Gross Margin (2018-2023)

Table 81. Abena Main Business

Table 82. Abena Latest Developments

Table 83. Sterimax Healthcare Basic Information, Heavy Duty Adult Bib Manufacturing Base, Sales Area and Its Competitors

Table 84. Sterimax Healthcare Heavy Duty Adult Bib Product Portfolios and Specifications

Table 85. Sterimax Healthcare Heavy Duty Adult Bib Sales (K Units), Revenue (\$ Million), Price (US\$/Unit) and Gross Margin (2018-2023)

Table 86. Sterimax Healthcare Main Business

Table 87. Sterimax Healthcare Latest Developments

Table 88. ComfortCare Basic Information, Heavy Duty Adult Bib Manufacturing Base,

Sales Area and Its Competitors

Table 89. ComfortCare Heavy Duty Adult Bib Product Portfolios and Specifications

Table 90. ComfortCare Heavy Duty Adult Bib Sales (K Units), Revenue (\$ Million), Price (US\$/Unit) and Gross Margin (2018-2023)

Table 91. ComfortCare Main Business

Table 92. ComfortCare Latest Developments

Table 93. Blackwatch Basic Information, Heavy Duty Adult Bib Manufacturing Base,

Sales Area and Its Competitors

Table 94. Blackwatch Heavy Duty Adult Bib Product Portfolios and Specifications

Table 95. Blackwatch Heavy Duty Adult Bib Sales (K Units), Revenue (\$ Million), Price (US\$/Unit) and Gross Margin (2018-2023)

Table 96. Blackwatch Main Business

Table 97. Blackwatch Latest Developments

Table 98. PEPE Mobility Basic Information, Heavy Duty Adult Bib Manufacturing Base, Sales Area and Its Competitors

Table 99. PEPE Mobility Heavy Duty Adult Bib Product Portfolios and Specifications

Table 100. PEPE Mobility Heavy Duty Adult Bib Sales (K Units), Revenue (\$ Million),

Price (US\$/Unit) and Gross Margin (2018-2023)

Table 101. PEPE Mobility Main Business

Table 102. PEPE Mobility Latest Developments

Table 103. Celley Basic Information, Heavy Duty Adult Bib Manufacturing Base, Sales Area and Its Competitors



Table 104. Celley Heavy Duty Adult Bib Product Portfolios and Specifications

Table 105. Celley Heavy Duty Adult Bib Sales (K Units), Revenue (\$ Million), Price

(US\$/Unit) and Gross Margin (2018-2023)

Table 106. Celley Main Business

Table 107. Celley Latest Developments

Table 108. Jetisva Basic Information, Heavy Duty Adult Bib Manufacturing Base, Sales Area and Its Competitors

Table 109. Jetisva Heavy Duty Adult Bib Product Portfolios and Specifications

Table 110. Jetisva Heavy Duty Adult Bib Sales (K Units), Revenue (\$ Million), Price

(US\$/Unit) and Gross Margin (2018-2023)

Table 111. Jetisva Main Business

Table 112. Jetisva Latest Developments

Table 113. Modaliv Basic Information, Heavy Duty Adult Bib Manufacturing Base, Sales Area and Its Competitors

Table 114. Modaliv Heavy Duty Adult Bib Product Portfolios and Specifications

Table 115. Modaliv Heavy Duty Adult Bib Sales (K Units), Revenue (\$ Million), Price (US\$/Unit) and Gross Margin (2018-2023)

Table 116. Modaliv Main Business

Table 117. Modaliv Latest Developments

Table 118. Cosysparks Basic Information, Heavy Duty Adult Bib Manufacturing Base,

Sales Area and Its Competitors

Table 119. Cosysparks Heavy Duty Adult Bib Product Portfolios and Specifications

Table 120. Cosysparks Heavy Duty Adult Bib Sales (K Units), Revenue (\$ Million), Price

(US\$/Unit) and Gross Margin (2018-2023)

Table 121. Cosysparks Main Business

Table 122. Cosysparks Latest Developments

Table 123. 51buyoutgo Basic Information, Heavy Duty Adult Bib Manufacturing Base,

Sales Area and Its Competitors

Table 124. 51buyoutgo Heavy Duty Adult Bib Product Portfolios and Specifications

Table 125. 51buyoutgo Heavy Duty Adult Bib Sales (K Units), Revenue (\$ Million), Price

(US\$/Unit) and Gross Margin (2018-2023)

Table 126. 51buyoutgo Main Business

Table 127. 51buyoutgo Latest Developments

Table 128. CACTIYE Basic Information, Heavy Duty Adult Bib Manufacturing Base,

Sales Area and Its Competitors

Table 129. CACTIYE Heavy Duty Adult Bib Product Portfolios and Specifications

Table 130. CACTIYE Heavy Duty Adult Bib Sales (K Units), Revenue (\$ Million), Price

(US\$/Unit) and Gross Margin (2018-2023)

Table 131. CACTIYE Main Business



Table 132. CACTIYE Latest Developments

Table 133. MIRTUX Basic Information, Heavy Duty Adult Bib Manufacturing Base,

Sales Area and Its Competitors

Table 134. MIRTUX Heavy Duty Adult Bib Product Portfolios and Specifications

Table 135. MIRTUX Heavy Duty Adult Bib Sales (K Units), Revenue (\$ Million), Price

(US\$/Unit) and Gross Margin (2018-2023)

Table 136. MIRTUX Main Business

Table 137. MIRTUX Latest Developments

Table 138. ALNKDH Basic Information, Heavy Duty Adult Bib Manufacturing Base,

Sales Area and Its Competitors

Table 139. ALNKDH Heavy Duty Adult Bib Product Portfolios and Specifications

Table 140. ALNKDH Heavy Duty Adult Bib Sales (K Units), Revenue (\$ Million), Price

(US\$/Unit) and Gross Margin (2018-2023)

Table 141. ALNKDH Main Business

Table 142. ALNKDH Latest Developments



List Of Figures

LIST OF FIGURES

- Figure 1. Picture of Heavy Duty Adult Bib
- Figure 2. Heavy Duty Adult Bib Report Years Considered
- Figure 3. Research Objectives
- Figure 4. Research Methodology
- Figure 5. Research Process and Data Source
- Figure 6. Global Heavy Duty Adult Bib Sales Growth Rate 2018-2029 (K Units)
- Figure 7. Global Heavy Duty Adult Bib Revenue Growth Rate 2018-2029 (\$ Millions)
- Figure 8. Heavy Duty Adult Bib Sales by Region (2018, 2022 & 2029) & (\$ Millions)
- Figure 9. Product Picture of Medium
- Figure 10. Product Picture of Large
- Figure 11. Global Heavy Duty Adult Bib Sales Market Share by Type in 2022
- Figure 12. Global Heavy Duty Adult Bib Revenue Market Share by Type (2018-2023)
- Figure 13. Heavy Duty Adult Bib Consumed in Hospitals
- Figure 14. Global Heavy Duty Adult Bib Market: Hospitals (2018-2023) & (K Units)
- Figure 15. Heavy Duty Adult Bib Consumed in Nursing Homes
- Figure 16. Global Heavy Duty Adult Bib Market: Nursing Homes (2018-2023) & (K Units)
- Figure 17. Heavy Duty Adult Bib Consumed in Home
- Figure 18. Global Heavy Duty Adult Bib Market: Home (2018-2023) & (K Units)
- Figure 19. Global Heavy Duty Adult Bib Sales Market Share by Application (2022)
- Figure 20. Global Heavy Duty Adult Bib Revenue Market Share by Application in 2022
- Figure 21. Heavy Duty Adult Bib Sales Market by Company in 2022 (K Units)
- Figure 22. Global Heavy Duty Adult Bib Sales Market Share by Company in 2022
- Figure 23. Heavy Duty Adult Bib Revenue Market by Company in 2022 (\$ Million)
- Figure 24. Global Heavy Duty Adult Bib Revenue Market Share by Company in 2022
- Figure 25. Global Heavy Duty Adult Bib Sales Market Share by Geographic Region (2018-2023)
- Figure 26. Global Heavy Duty Adult Bib Revenue Market Share by Geographic Region in 2022
- Figure 27. Americas Heavy Duty Adult Bib Sales 2018-2023 (K Units)
- Figure 28. Americas Heavy Duty Adult Bib Revenue 2018-2023 (\$ Millions)
- Figure 29. APAC Heavy Duty Adult Bib Sales 2018-2023 (K Units)
- Figure 30. APAC Heavy Duty Adult Bib Revenue 2018-2023 (\$ Millions)
- Figure 31. Europe Heavy Duty Adult Bib Sales 2018-2023 (K Units)
- Figure 32. Europe Heavy Duty Adult Bib Revenue 2018-2023 (\$ Millions)



- Figure 33. Middle East & Africa Heavy Duty Adult Bib Sales 2018-2023 (K Units)
- Figure 34. Middle East & Africa Heavy Duty Adult Bib Revenue 2018-2023 (\$ Millions)
- Figure 35. Americas Heavy Duty Adult Bib Sales Market Share by Country in 2022
- Figure 36. Americas Heavy Duty Adult Bib Revenue Market Share by Country in 2022
- Figure 37. Americas Heavy Duty Adult Bib Sales Market Share by Type (2018-2023)
- Figure 38. Americas Heavy Duty Adult Bib Sales Market Share by Application (2018-2023)
- Figure 39. United States Heavy Duty Adult Bib Revenue Growth 2018-2023 (\$ Millions)
- Figure 40. Canada Heavy Duty Adult Bib Revenue Growth 2018-2023 (\$ Millions)
- Figure 41. Mexico Heavy Duty Adult Bib Revenue Growth 2018-2023 (\$ Millions)
- Figure 42. Brazil Heavy Duty Adult Bib Revenue Growth 2018-2023 (\$ Millions)
- Figure 43. APAC Heavy Duty Adult Bib Sales Market Share by Region in 2022
- Figure 44. APAC Heavy Duty Adult Bib Revenue Market Share by Regions in 2022
- Figure 45. APAC Heavy Duty Adult Bib Sales Market Share by Type (2018-2023)
- Figure 46. APAC Heavy Duty Adult Bib Sales Market Share by Application (2018-2023)
- Figure 47. China Heavy Duty Adult Bib Revenue Growth 2018-2023 (\$ Millions)
- Figure 48. Japan Heavy Duty Adult Bib Revenue Growth 2018-2023 (\$ Millions)
- Figure 49. South Korea Heavy Duty Adult Bib Revenue Growth 2018-2023 (\$ Millions)
- Figure 50. Southeast Asia Heavy Duty Adult Bib Revenue Growth 2018-2023 (\$ Millions)
- Figure 51. India Heavy Duty Adult Bib Revenue Growth 2018-2023 (\$ Millions)
- Figure 52. Australia Heavy Duty Adult Bib Revenue Growth 2018-2023 (\$ Millions)
- Figure 53. China Taiwan Heavy Duty Adult Bib Revenue Growth 2018-2023 (\$ Millions)
- Figure 54. Europe Heavy Duty Adult Bib Sales Market Share by Country in 2022
- Figure 55. Europe Heavy Duty Adult Bib Revenue Market Share by Country in 2022
- Figure 56. Europe Heavy Duty Adult Bib Sales Market Share by Type (2018-2023)
- Figure 57. Europe Heavy Duty Adult Bib Sales Market Share by Application (2018-2023)
- Figure 58. Germany Heavy Duty Adult Bib Revenue Growth 2018-2023 (\$ Millions)
- Figure 59. France Heavy Duty Adult Bib Revenue Growth 2018-2023 (\$ Millions)
- Figure 60. UK Heavy Duty Adult Bib Revenue Growth 2018-2023 (\$ Millions)
- Figure 61. Italy Heavy Duty Adult Bib Revenue Growth 2018-2023 (\$ Millions)
- Figure 62. Russia Heavy Duty Adult Bib Revenue Growth 2018-2023 (\$ Millions)
- Figure 63. Middle East & Africa Heavy Duty Adult Bib Sales Market Share by Country in 2022
- Figure 64. Middle East & Africa Heavy Duty Adult Bib Revenue Market Share by Country in 2022
- Figure 65. Middle East & Africa Heavy Duty Adult Bib Sales Market Share by Type (2018-2023)



Figure 66. Middle East & Africa Heavy Duty Adult Bib Sales Market Share by Application (2018-2023)

Figure 67. Egypt Heavy Duty Adult Bib Revenue Growth 2018-2023 (\$ Millions)

Figure 68. South Africa Heavy Duty Adult Bib Revenue Growth 2018-2023 (\$ Millions)

Figure 69. Israel Heavy Duty Adult Bib Revenue Growth 2018-2023 (\$ Millions)

Figure 70. Turkey Heavy Duty Adult Bib Revenue Growth 2018-2023 (\$ Millions)

Figure 71. GCC Country Heavy Duty Adult Bib Revenue Growth 2018-2023 (\$ Millions)

Figure 72. Manufacturing Cost Structure Analysis of Heavy Duty Adult Bib in 2022

Figure 73. Manufacturing Process Analysis of Heavy Duty Adult Bib

Figure 74. Industry Chain Structure of Heavy Duty Adult Bib

Figure 75. Channels of Distribution

Figure 76. Global Heavy Duty Adult Bib Sales Market Forecast by Region (2024-2029)

Figure 77. Global Heavy Duty Adult Bib Revenue Market Share Forecast by Region (2024-2029)

Figure 78. Global Heavy Duty Adult Bib Sales Market Share Forecast by Type (2024-2029)

Figure 79. Global Heavy Duty Adult Bib Revenue Market Share Forecast by Type (2024-2029)

Figure 80. Global Heavy Duty Adult Bib Sales Market Share Forecast by Application (2024-2029)

Figure 81. Global Heavy Duty Adult Bib Revenue Market Share Forecast by Application (2024-2029)



I would like to order

Product name: Global Heavy Duty Adult Bib Market Growth 2023-2029
Product link: https://marketpublishers.com/r/GBA631EDE755EN.html

Price: US\$ 3,660.00 (Single User License / Electronic Delivery)

If you want to order Corporate License or Hard Copy, please, contact our Customer

Service:

info@marketpublishers.com

Payment

To pay by Credit Card (Visa, MasterCard, American Express, PayPal), please, click button on product page https://marketpublishers.com/r/GBA631EDE755EN.html

To pay by Wire Transfer, please, fill in your contact details in the form below:

First name:		
Last name:		
Email:		
Company:		
Address:		
City:		
Zip code:		
Country:		
Tel:		
Fax:		
Your message:		
	**All fields are required	
	Custumer signature	

Please, note that by ordering from marketpublishers.com you are agreeing to our Terms & Conditions at https://marketpublishers.com/docs/terms.html

To place an order via fax simply print this form, fill in the information below and fax the completed form to +44 20 7900 3970