

Global Heatless Curler Market Growth 2023-2029

https://marketpublishers.com/r/GF148A42397EEN.html

Date: October 2023

Pages: 112

Price: US\$ 3,660.00 (Single User License)

ID: GF148A42397EEN

Abstracts

The report requires updating with new data and is sent in 48 hours after order is placed.

According to our LPI (LP Information) latest study, the global Heatless Curler market size was valued at US\$ million in 2022. With growing demand in downstream market, the Heatless Curler is forecast to a readjusted size of US\$ million by 2029 with a CAGR of % during review period.

The research report highlights the growth potential of the global Heatless Curler market. Heatless Curler are expected to show stable growth in the future market. However, product differentiation, reducing costs, and supply chain optimization remain crucial for the widespread adoption of Heatless Curler. Market players need to invest in research and development, forge strategic partnerships, and align their offerings with evolving consumer preferences to capitalize on the immense opportunities presented by the Heatless Curler market.

Key Features:

The report on Heatless Curler market reflects various aspects and provide valuable insights into the industry.

Market Size and Growth: The research report provide an overview of the current size and growth of the Heatless Curler market. It may include historical data, market segmentation by Type (e.g., Foam Curlers, Plastic Curlers), and regional breakdowns.

Market Drivers and Challenges: The report can identify and analyse the factors driving the growth of the Heatless Curler market, such as government regulations, environmental concerns, technological advancements, and changing consumer preferences. It can also highlight the challenges faced by the industry, including



infrastructure limitations, range anxiety, and high upfront costs.

Competitive Landscape: The research report provides analysis of the competitive landscape within the Heatless Curler market. It includes profiles of key players, their market share, strategies, and product offerings. The report can also highlight emerging players and their potential impact on the market.

Technological Developments: The research report can delve into the latest technological developments in the Heatless Curler industry. This include advancements in Heatless Curler technology, Heatless Curler new entrants, Heatless Curler new investment, and other innovations that are shaping the future of Heatless Curler.

Downstream Procumbent Preference: The report can shed light on customer procumbent behaviour and adoption trends in the Heatless Curler market. It includes factors influencing customer 'purchasing decisions, preferences for Heatless Curler product.

Government Policies and Incentives: The research report analyse the impact of government policies and incentives on the Heatless Curler market. This may include an assessment of regulatory frameworks, subsidies, tax incentives, and other measures aimed at promoting Heatless Curler market. The report also evaluates the effectiveness of these policies in driving market growth.

Environmental Impact and Sustainability: The research report assess the environmental impact and sustainability aspects of the Heatless Curler market.

Market Forecasts and Future Outlook: Based on the analysis conducted, the research report provide market forecasts and outlook for the Heatless Curler industry. This includes projections of market size, growth rates, regional trends, and predictions on technological advancements and policy developments.

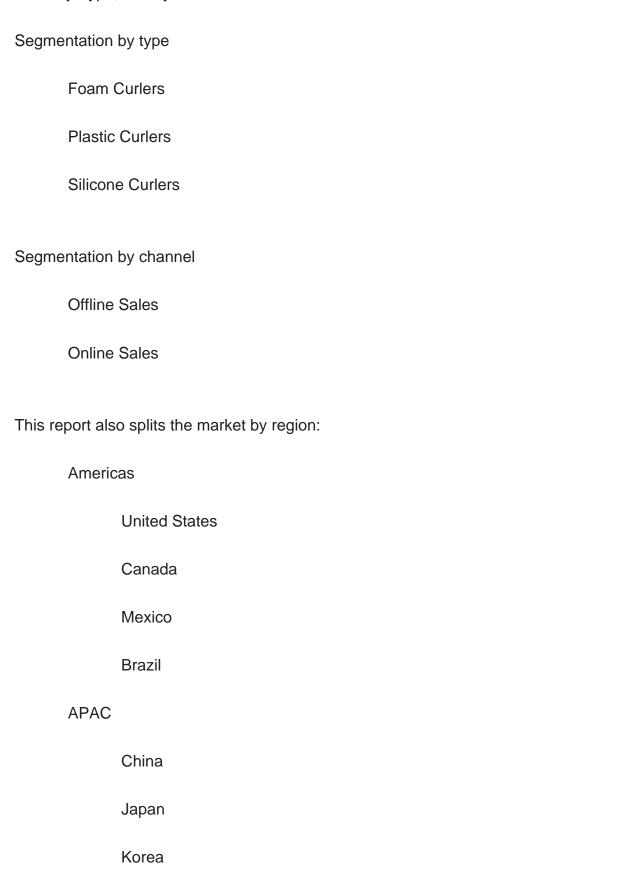
Recommendations and Opportunities: The report conclude with recommendations for industry stakeholders, policymakers, and investors. It highlights potential opportunities for market players to capitalize on emerging trends, overcome challenges, and contribute to the growth and development of the Heatless Curler market.

Market Segmentation:


Heatless Curler market is split by Type and by Channel. For the period 2018-2029, the



growth among segments provides accurate calculations and forecasts for consumption value by Type, and by Channel in terms of volume and value.





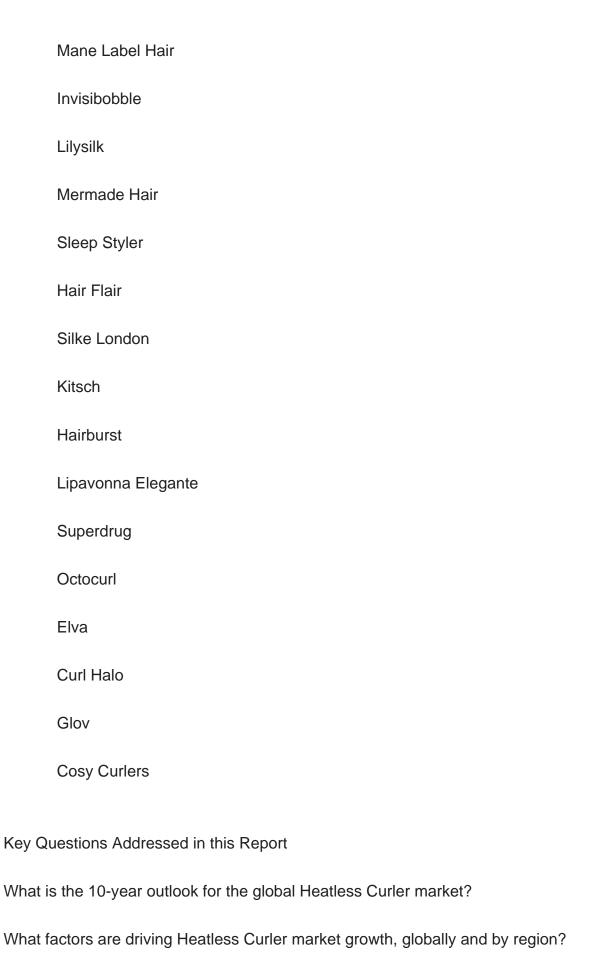


The below companies that are profiled have been selected based on inputs gathered from primary experts and analyzing the company's coverage, product portfolio, its market penetration.

Cordina Hair

REHAB







Which technologies are poised for the fastest growth by market and region?

How do Heatless Curler market opportunities vary by end market size?

How does Heatless Curler break out type, channel?



Contents

1 SCOPE OF THE REPORT

- 1.1 Market Introduction
- 1.2 Years Considered
- 1.3 Research Objectives
- 1.4 Market Research Methodology
- 1.5 Research Process and Data Source
- 1.6 Economic Indicators
- 1.7 Currency Considered
- 1.8 Market Estimation Caveats

2 EXECUTIVE SUMMARY

- 2.1 World Market Overview
 - 2.1.1 Global Heatless Curler Annual Sales 2018-2029
- 2.1.2 World Current & Future Analysis for Heatless Curler by Geographic Region, 2018, 2022 & 2029
- 2.1.3 World Current & Future Analysis for Heatless Curler by Country/Region, 2018, 2022 & 2029
- 2.2 Heatless Curler Segment by Type
 - 2.2.1 Foam Curlers
 - 2.2.2 Plastic Curlers
 - 2.2.3 Silicone Curlers
- 2.3 Heatless Curler Sales by Type
- 2.3.1 Global Heatless Curler Sales Market Share by Type (2018-2023)
- 2.3.2 Global Heatless Curler Revenue and Market Share by Type (2018-2023)
- 2.3.3 Global Heatless Curler Sale Price by Type (2018-2023)
- 2.4 Heatless Curler Segment by Channel
 - 2.4.1 Offline Sales
 - 2.4.2 Online Sales
- 2.5 Heatless Curler Sales by Channel
 - 2.5.1 Global Heatless Curler Sale Market Share by Channel (2018-2023)
 - 2.5.2 Global Heatless Curler Revenue and Market Share by Channel (2018-2023)
 - 2.5.3 Global Heatless Curler Sale Price by Channel (2018-2023)

3 GLOBAL HEATLESS CURLER BY COMPANY



- 3.1 Global Heatless Curler Breakdown Data by Company
 - 3.1.1 Global Heatless Curler Annual Sales by Company (2018-2023)
 - 3.1.2 Global Heatless Curler Sales Market Share by Company (2018-2023)
- 3.2 Global Heatless Curler Annual Revenue by Company (2018-2023)
 - 3.2.1 Global Heatless Curler Revenue by Company (2018-2023)
- 3.2.2 Global Heatless Curler Revenue Market Share by Company (2018-2023)
- 3.3 Global Heatless Curler Sale Price by Company
- 3.4 Key Manufacturers Heatless Curler Producing Area Distribution, Sales Area, Product Type
 - 3.4.1 Key Manufacturers Heatless Curler Product Location Distribution
 - 3.4.2 Players Heatless Curler Products Offered
- 3.5 Market Concentration Rate Analysis
 - 3.5.1 Competition Landscape Analysis
 - 3.5.2 Concentration Ratio (CR3, CR5 and CR10) & (2018-2023)
- 3.6 New Products and Potential Entrants
- 3.7 Mergers & Acquisitions, Expansion

4 WORLD HISTORIC REVIEW FOR HEATLESS CURLER BY GEOGRAPHIC REGION

- 4.1 World Historic Heatless Curler Market Size by Geographic Region (2018-2023)
- 4.1.1 Global Heatless Curler Annual Sales by Geographic Region (2018-2023)
- 4.1.2 Global Heatless Curler Annual Revenue by Geographic Region (2018-2023)
- 4.2 World Historic Heatless Curler Market Size by Country/Region (2018-2023)
 - 4.2.1 Global Heatless Curler Annual Sales by Country/Region (2018-2023)
 - 4.2.2 Global Heatless Curler Annual Revenue by Country/Region (2018-2023)
- 4.3 Americas Heatless Curler Sales Growth
- 4.4 APAC Heatless Curler Sales Growth
- 4.5 Europe Heatless Curler Sales Growth
- 4.6 Middle East & Africa Heatless Curler Sales Growth

5 AMERICAS

- 5.1 Americas Heatless Curler Sales by Country
 - 5.1.1 Americas Heatless Curler Sales by Country (2018-2023)
 - 5.1.2 Americas Heatless Curler Revenue by Country (2018-2023)
- 5.2 Americas Heatless Curler Sales by Type
- 5.3 Americas Heatless Curler Sales by Channel
- 5.4 United States



- 5.5 Canada
- 5.6 Mexico
- 5.7 Brazil

6 APAC

- 6.1 APAC Heatless Curler Sales by Region
 - 6.1.1 APAC Heatless Curler Sales by Region (2018-2023)
 - 6.1.2 APAC Heatless Curler Revenue by Region (2018-2023)
- 6.2 APAC Heatless Curler Sales by Type
- 6.3 APAC Heatless Curler Sales by Channel
- 6.4 China
- 6.5 Japan
- 6.6 South Korea
- 6.7 Southeast Asia
- 6.8 India
- 6.9 Australia
- 6.10 China Taiwan

7 EUROPE

- 7.1 Europe Heatless Curler by Country
 - 7.1.1 Europe Heatless Curler Sales by Country (2018-2023)
 - 7.1.2 Europe Heatless Curler Revenue by Country (2018-2023)
- 7.2 Europe Heatless Curler Sales by Type
- 7.3 Europe Heatless Curler Sales by Channel
- 7.4 Germany
- 7.5 France
- 7.6 UK
- 7.7 Italy
- 7.8 Russia

8 MIDDLE EAST & AFRICA

- 8.1 Middle East & Africa Heatless Curler by Country
 - 8.1.1 Middle East & Africa Heatless Curler Sales by Country (2018-2023)
 - 8.1.2 Middle East & Africa Heatless Curler Revenue by Country (2018-2023)
- 8.2 Middle East & Africa Heatless Curler Sales by Type
- 8.3 Middle East & Africa Heatless Curler Sales by Channel



- 8.4 Egypt
- 8.5 South Africa
- 8.6 Israel
- 8.7 Turkey
- 8.8 GCC Countries

9 MARKET DRIVERS, CHALLENGES AND TRENDS

- 9.1 Market Drivers & Growth Opportunities
- 9.2 Market Challenges & Risks
- 9.3 Industry Trends

10 MANUFACTURING COST STRUCTURE ANALYSIS

- 10.1 Raw Material and Suppliers
- 10.2 Manufacturing Cost Structure Analysis of Heatless Curler
- 10.3 Manufacturing Process Analysis of Heatless Curler
- 10.4 Industry Chain Structure of Heatless Curler

11 MARKETING, DISTRIBUTORS AND CUSTOMER

- 11.1 Sales Channel
 - 11.1.1 Direct Channels
- 11.1.2 Indirect Channels
- 11.2 Heatless Curler Distributors
- 11.3 Heatless Curler Customer

12 WORLD FORECAST REVIEW FOR HEATLESS CURLER BY GEOGRAPHIC REGION

- 12.1 Global Heatless Curler Market Size Forecast by Region
 - 12.1.1 Global Heatless Curler Forecast by Region (2024-2029)
 - 12.1.2 Global Heatless Curler Annual Revenue Forecast by Region (2024-2029)
- 12.2 Americas Forecast by Country
- 12.3 APAC Forecast by Region
- 12.4 Europe Forecast by Country
- 12.5 Middle East & Africa Forecast by Country
- 12.6 Global Heatless Curler Forecast by Type
- 12.7 Global Heatless Curler Forecast by Channel



13 KEY PLAYERS ANALYSIS

- 13.1 Cordina Hair
 - 13.1.1 Cordina Hair Company Information
 - 13.1.2 Cordina Hair Heatless Curler Product Portfolios and Specifications
- 13.1.3 Cordina Hair Heatless Curler Sales, Revenue, Price and Gross Margin (2018-2023)
 - 13.1.4 Cordina Hair Main Business Overview
 - 13.1.5 Cordina Hair Latest Developments
- **13.2 REHAB**
 - 13.2.1 REHAB Company Information
 - 13.2.2 REHAB Heatless Curler Product Portfolios and Specifications
- 13.2.3 REHAB Heatless Curler Sales, Revenue, Price and Gross Margin (2018-2023)
- 13.2.4 REHAB Main Business Overview
- 13.2.5 REHAB Latest Developments
- 13.3 Mane Label Hair
 - 13.3.1 Mane Label Hair Company Information
 - 13.3.2 Mane Label Hair Heatless Curler Product Portfolios and Specifications
- 13.3.3 Mane Label Hair Heatless Curler Sales, Revenue, Price and Gross Margin (2018-2023)
 - 13.3.4 Mane Label Hair Main Business Overview
 - 13.3.5 Mane Label Hair Latest Developments
- 13.4 Invisibobble
 - 13.4.1 Invisibobble Company Information
 - 13.4.2 Invisibobble Heatless Curler Product Portfolios and Specifications
- 13.4.3 Invisibobble Heatless Curler Sales, Revenue, Price and Gross Margin (2018-2023)
 - 13.4.4 Invisibobble Main Business Overview
 - 13.4.5 Invisibobble Latest Developments
- 13.5 Lilysilk
 - 13.5.1 Lilysilk Company Information
 - 13.5.2 Lilysilk Heatless Curler Product Portfolios and Specifications
 - 13.5.3 Lilysilk Heatless Curler Sales, Revenue, Price and Gross Margin (2018-2023)
 - 13.5.4 Lilysilk Main Business Overview
 - 13.5.5 Lilysilk Latest Developments
- 13.6 Mermade Hair
- 13.6.1 Mermade Hair Company Information
- 13.6.2 Mermade Hair Heatless Curler Product Portfolios and Specifications



- 13.6.3 Mermade Hair Heatless Curler Sales, Revenue, Price and Gross Margin (2018-2023)
 - 13.6.4 Mermade Hair Main Business Overview
 - 13.6.5 Mermade Hair Latest Developments
- 13.7 Sleep Styler
- 13.7.1 Sleep Styler Company Information
- 13.7.2 Sleep Styler Heatless Curler Product Portfolios and Specifications
- 13.7.3 Sleep Styler Heatless Curler Sales, Revenue, Price and Gross Margin (2018-2023)
 - 13.7.4 Sleep Styler Main Business Overview
 - 13.7.5 Sleep Styler Latest Developments
- 13.8 Hair Flair
 - 13.8.1 Hair Flair Company Information
 - 13.8.2 Hair Flair Heatless Curler Product Portfolios and Specifications
 - 13.8.3 Hair Flair Heatless Curler Sales, Revenue, Price and Gross Margin (2018-2023)
 - 13.8.4 Hair Flair Main Business Overview
- 13.8.5 Hair Flair Latest Developments
- 13.9 Silke London
 - 13.9.1 Silke London Company Information
 - 13.9.2 Silke London Heatless Curler Product Portfolios and Specifications
- 13.9.3 Silke London Heatless Curler Sales, Revenue, Price and Gross Margin (2018-2023)
 - 13.9.4 Silke London Main Business Overview
 - 13.9.5 Silke London Latest Developments
- 13.10 Kitsch
 - 13.10.1 Kitsch Company Information
 - 13.10.2 Kitsch Heatless Curler Product Portfolios and Specifications
 - 13.10.3 Kitsch Heatless Curler Sales, Revenue, Price and Gross Margin (2018-2023)
 - 13.10.4 Kitsch Main Business Overview
 - 13.10.5 Kitsch Latest Developments
- 13.11 Hairburst
 - 13.11.1 Hairburst Company Information
 - 13.11.2 Hairburst Heatless Curler Product Portfolios and Specifications
- 13.11.3 Hairburst Heatless Curler Sales, Revenue, Price and Gross Margin
- (2018-2023)
 - 13.11.4 Hairburst Main Business Overview
 - 13.11.5 Hairburst Latest Developments
- 13.12 Lipavonna Elegante
 - 13.12.1 Lipavonna Elegante Company Information



- 13.12.2 Lipavonna Elegante Heatless Curler Product Portfolios and Specifications
- 13.12.3 Lipavonna Elegante Heatless Curler Sales, Revenue, Price and Gross Margin (2018-2023)
 - 13.12.4 Lipavonna Elegante Main Business Overview
 - 13.12.5 Lipavonna Elegante Latest Developments
- 13.13 Superdrug
 - 13.13.1 Superdrug Company Information
 - 13.13.2 Superdrug Heatless Curler Product Portfolios and Specifications
- 13.13.3 Superdrug Heatless Curler Sales, Revenue, Price and Gross Margin (2018-2023)
 - 13.13.4 Superdrug Main Business Overview
 - 13.13.5 Superdrug Latest Developments
- 13.14 Octocurl
 - 13.14.1 Octocurl Company Information
 - 13.14.2 Octocurl Heatless Curler Product Portfolios and Specifications
- 13.14.3 Octocurl Heatless Curler Sales, Revenue, Price and Gross Margin (2018-2023)
 - 13.14.4 Octocurl Main Business Overview
 - 13.14.5 Octocurl Latest Developments
- 13.15 Elva
 - 13.15.1 Elva Company Information
 - 13.15.2 Elva Heatless Curler Product Portfolios and Specifications
 - 13.15.3 Elva Heatless Curler Sales, Revenue, Price and Gross Margin (2018-2023)
 - 13.15.4 Elva Main Business Overview
- 13.15.5 Elva Latest Developments
- 13.16 Curl Halo
 - 13.16.1 Curl Halo Company Information
 - 13.16.2 Curl Halo Heatless Curler Product Portfolios and Specifications
- 13.16.3 Curl Halo Heatless Curler Sales, Revenue, Price and Gross Margin (2018-2023)
 - 13.16.4 Curl Halo Main Business Overview
 - 13.16.5 Curl Halo Latest Developments
- 13.17 Glov
 - 13.17.1 Glov Company Information
 - 13.17.2 Glov Heatless Curler Product Portfolios and Specifications
 - 13.17.3 Glov Heatless Curler Sales, Revenue, Price and Gross Margin (2018-2023)
 - 13.17.4 Glov Main Business Overview
 - 13.17.5 Glov Latest Developments
- 13.18 Cosy Curlers



- 13.18.1 Cosy Curlers Company Information
- 13.18.2 Cosy Curlers Heatless Curler Product Portfolios and Specifications
- 13.18.3 Cosy Curlers Heatless Curler Sales, Revenue, Price and Gross Margin (2018-2023)
 - 13.18.4 Cosy Curlers Main Business Overview
 - 13.18.5 Cosy Curlers Latest Developments

14 RESEARCH FINDINGS AND CONCLUSION



List Of Tables

LIST OF TABLES

- Table 1. Heatless Curler Annual Sales CAGR by Geographic Region (2018, 2022 &
- 2029) & (\$ millions)
- Table 2. Heatless Curler Annual Sales CAGR by Country/Region (2018, 2022 & 2029)
- & (\$ millions)
- Table 3. Major Players of Foam Curlers
- Table 4. Major Players of Plastic Curlers
- Table 5. Major Players of Silicone Curlers
- Table 6. Global Heatless Curler Sales by Type (2018-2023) & (K Units)
- Table 7. Global Heatless Curler Sales Market Share by Type (2018-2023)
- Table 8. Global Heatless Curler Revenue by Type (2018-2023) & (\$ million)
- Table 9. Global Heatless Curler Revenue Market Share by Type (2018-2023)
- Table 10. Global Heatless Curler Sale Price by Type (2018-2023) & (US\$/Unit)
- Table 11. Global Heatless Curler Sales by Channel (2018-2023) & (K Units)
- Table 12. Global Heatless Curler Sales Market Share by Channel (2018-2023)
- Table 13. Global Heatless Curler Revenue by Channel (2018-2023)
- Table 14. Global Heatless Curler Revenue Market Share by Channel (2018-2023)
- Table 15. Global Heatless Curler Sale Price by Channel (2018-2023) & (US\$/Unit)
- Table 16. Global Heatless Curler Sales by Company (2018-2023) & (K Units)
- Table 17. Global Heatless Curler Sales Market Share by Company (2018-2023)
- Table 18. Global Heatless Curler Revenue by Company (2018-2023) (\$ Millions)
- Table 19. Global Heatless Curler Revenue Market Share by Company (2018-2023)
- Table 20. Global Heatless Curler Sale Price by Company (2018-2023) & (US\$/Unit)
- Table 21. Key Manufacturers Heatless Curler Producing Area Distribution and Sales Area
- Table 22. Players Heatless Curler Products Offered
- Table 23. Heatless Curler Concentration Ratio (CR3, CR5 and CR10) & (2018-2023)
- Table 24. New Products and Potential Entrants
- Table 25. Mergers & Acquisitions, Expansion
- Table 26. Global Heatless Curler Sales by Geographic Region (2018-2023) & (K Units)
- Table 27. Global Heatless Curler Sales Market Share Geographic Region (2018-2023)
- Table 28. Global Heatless Curler Revenue by Geographic Region (2018-2023) & (\$ millions)
- Table 29. Global Heatless Curler Revenue Market Share by Geographic Region (2018-2023)
- Table 30. Global Heatless Curler Sales by Country/Region (2018-2023) & (K Units)



- Table 31. Global Heatless Curler Sales Market Share by Country/Region (2018-2023)
- Table 32. Global Heatless Curler Revenue by Country/Region (2018-2023) & (\$ millions)
- Table 33. Global Heatless Curler Revenue Market Share by Country/Region (2018-2023)
- Table 34. Americas Heatless Curler Sales by Country (2018-2023) & (K Units)
- Table 35. Americas Heatless Curler Sales Market Share by Country (2018-2023)
- Table 36. Americas Heatless Curler Revenue by Country (2018-2023) & (\$ Millions)
- Table 37. Americas Heatless Curler Revenue Market Share by Country (2018-2023)
- Table 38. Americas Heatless Curler Sales by Type (2018-2023) & (K Units)
- Table 39. Americas Heatless Curler Sales by Channel (2018-2023) & (K Units)
- Table 40. APAC Heatless Curler Sales by Region (2018-2023) & (K Units)
- Table 41. APAC Heatless Curler Sales Market Share by Region (2018-2023)
- Table 42. APAC Heatless Curler Revenue by Region (2018-2023) & (\$ Millions)
- Table 43. APAC Heatless Curler Revenue Market Share by Region (2018-2023)
- Table 44. APAC Heatless Curler Sales by Type (2018-2023) & (K Units)
- Table 45. APAC Heatless Curler Sales by Channel (2018-2023) & (K Units)
- Table 46. Europe Heatless Curler Sales by Country (2018-2023) & (K Units)
- Table 47. Europe Heatless Curler Sales Market Share by Country (2018-2023)
- Table 48. Europe Heatless Curler Revenue by Country (2018-2023) & (\$ Millions)
- Table 49. Europe Heatless Curler Revenue Market Share by Country (2018-2023)
- Table 50. Europe Heatless Curler Sales by Type (2018-2023) & (K Units)
- Table 51. Europe Heatless Curler Sales by Channel (2018-2023) & (K Units)
- Table 52. Middle East & Africa Heatless Curler Sales by Country (2018-2023) & (K Units)
- Table 53. Middle East & Africa Heatless Curler Sales Market Share by Country (2018-2023)
- Table 54. Middle East & Africa Heatless Curler Revenue by Country (2018-2023) & (\$ Millions)
- Table 55. Middle East & Africa Heatless Curler Revenue Market Share by Country (2018-2023)
- Table 56. Middle East & Africa Heatless Curler Sales by Type (2018-2023) & (K Units)
- Table 57. Middle East & Africa Heatless Curler Sales by Channel (2018-2023) & (K Units)
- Table 58. Key Market Drivers & Growth Opportunities of Heatless Curler
- Table 59. Key Market Challenges & Risks of Heatless Curler
- Table 60. Key Industry Trends of Heatless Curler
- Table 61. Heatless Curler Raw Material
- Table 62. Key Suppliers of Raw Materials



- Table 63. Heatless Curler Distributors List
- Table 64. Heatless Curler Customer List
- Table 65. Global Heatless Curler Sales Forecast by Region (2024-2029) & (K Units)
- Table 66. Global Heatless Curler Revenue Forecast by Region (2024-2029) & (\$ millions)
- Table 67. Americas Heatless Curler Sales Forecast by Country (2024-2029) & (K Units)
- Table 68. Americas Heatless Curler Revenue Forecast by Country (2024-2029) & (\$ millions)
- Table 69. APAC Heatless Curler Sales Forecast by Region (2024-2029) & (K Units)
- Table 70. APAC Heatless Curler Revenue Forecast by Region (2024-2029) & (\$ millions)
- Table 71. Europe Heatless Curler Sales Forecast by Country (2024-2029) & (K Units)
- Table 72. Europe Heatless Curler Revenue Forecast by Country (2024-2029) & (\$ millions)
- Table 73. Middle East & Africa Heatless Curler Sales Forecast by Country (2024-2029) & (K Units)
- Table 74. Middle East & Africa Heatless Curler Revenue Forecast by Country (2024-2029) & (\$ millions)
- Table 75. Global Heatless Curler Sales Forecast by Type (2024-2029) & (K Units)
- Table 76. Global Heatless Curler Revenue Forecast by Type (2024-2029) & (\$ Millions)
- Table 77. Global Heatless Curler Sales Forecast by Channel (2024-2029) & (K Units)
- Table 78. Global Heatless Curler Revenue Forecast by Channel (2024-2029) & (\$ Millions)
- Table 79. Cordina Hair Basic Information, Heatless Curler Manufacturing Base, Sales Area and Its Competitors
- Table 80. Cordina Hair Heatless Curler Product Portfolios and Specifications
- Table 81. Cordina Hair Heatless Curler Sales (K Units), Revenue (\$ Million), Price (US\$/Unit) and Gross Margin (2018-2023)
- Table 82. Cordina Hair Main Business
- Table 83. Cordina Hair Latest Developments
- Table 84. REHAB Basic Information, Heatless Curler Manufacturing Base, Sales Area and Its Competitors
- Table 85. REHAB Heatless Curler Product Portfolios and Specifications
- Table 86. REHAB Heatless Curler Sales (K Units), Revenue (\$ Million), Price (US\$/Unit) and Gross Margin (2018-2023)
- Table 87. REHAB Main Business
- Table 88. REHAB Latest Developments
- Table 89. Mane Label Hair Basic Information, Heatless Curler Manufacturing Base,
- Sales Area and Its Competitors



Table 90. Mane Label Hair Heatless Curler Product Portfolios and Specifications

Table 91. Mane Label Hair Heatless Curler Sales (K Units), Revenue (\$ Million), Price (US\$/Unit) and Gross Margin (2018-2023)

Table 92. Mane Label Hair Main Business

Table 93. Mane Label Hair Latest Developments

Table 94. Invisibobble Basic Information, Heatless Curler Manufacturing Base, Sales Area and Its Competitors

Table 95. Invisibobble Heatless Curler Product Portfolios and Specifications

Table 96. Invisibobble Heatless Curler Sales (K Units), Revenue (\$ Million), Price (US\$/Unit) and Gross Margin (2018-2023)

Table 97. Invisibobble Main Business

Table 98. Invisibobble Latest Developments

Table 99. Lilysilk Basic Information, Heatless Curler Manufacturing Base, Sales Area and Its Competitors

Table 100. Lilysilk Heatless Curler Product Portfolios and Specifications

Table 101. Lilysilk Heatless Curler Sales (K Units), Revenue (\$ Million), Price

(US\$/Unit) and Gross Margin (2018-2023)

Table 102. Lilysilk Main Business

Table 103. Lilysilk Latest Developments

Table 104. Mermade Hair Basic Information, Heatless Curler Manufacturing Base,

Sales Area and Its Competitors

Table 105. Mermade Hair Heatless Curler Product Portfolios and Specifications

Table 106. Mermade Hair Heatless Curler Sales (K Units), Revenue (\$ Million), Price (US\$/Unit) and Gross Margin (2018-2023)

Table 107. Mermade Hair Main Business

Table 108. Mermade Hair Latest Developments

Table 109. Sleep Styler Basic Information, Heatless Curler Manufacturing Base, Sales Area and Its Competitors

Table 110. Sleep Styler Heatless Curler Product Portfolios and Specifications

Table 111. Sleep Styler Heatless Curler Sales (K Units), Revenue (\$ Million), Price (US\$/Unit) and Gross Margin (2018-2023)

Table 112. Sleep Styler Main Business

Table 113. Sleep Styler Latest Developments

Table 114. Hair Flair Basic Information, Heatless Curler Manufacturing Base, Sales Area and Its Competitors

Table 115. Hair Flair Heatless Curler Product Portfolios and Specifications

Table 116. Hair Flair Heatless Curler Sales (K Units), Revenue (\$ Million), Price

(US\$/Unit) and Gross Margin (2018-2023)

Table 117. Hair Flair Main Business



Table 118. Hair Flair Latest Developments

Table 119. Silke London Basic Information, Heatless Curler Manufacturing Base, Sales Area and Its Competitors

Table 120. Silke London Heatless Curler Product Portfolios and Specifications

Table 121. Silke London Heatless Curler Sales (K Units), Revenue (\$ Million), Price

(US\$/Unit) and Gross Margin (2018-2023)

Table 122. Silke London Main Business

Table 123. Silke London Latest Developments

Table 124. Kitsch Basic Information, Heatless Curler Manufacturing Base, Sales Area and Its Competitors

Table 125. Kitsch Heatless Curler Product Portfolios and Specifications

Table 126. Kitsch Heatless Curler Sales (K Units), Revenue (\$ Million), Price (US\$/Unit) and Gross Margin (2018-2023)

Table 127. Kitsch Main Business

Table 128. Kitsch Latest Developments

Table 129. Hairburst Basic Information, Heatless Curler Manufacturing Base, Sales Area and Its Competitors

Table 130. Hairburst Heatless Curler Product Portfolios and Specifications

Table 131. Hairburst Heatless Curler Sales (K Units), Revenue (\$ Million), Price

(US\$/Unit) and Gross Margin (2018-2023)

Table 132. Hairburst Main Business

Table 133. Hairburst Latest Developments

Table 134. Lipavonna Elegante Basic Information, Heatless Curler Manufacturing Base,

Sales Area and Its Competitors

Table 135. Lipavonna Elegante Heatless Curler Product Portfolios and Specifications

Table 136. Lipavonna Elegante Heatless Curler Sales (K Units), Revenue (\$ Million),

Price (US\$/Unit) and Gross Margin (2018-2023)

Table 137. Lipavonna Elegante Main Business

Table 138. Lipavonna Elegante Latest Developments

Table 139. Superdrug Basic Information, Heatless Curler Manufacturing Base, Sales

Area and Its Competitors

Table 140. Superdrug Heatless Curler Product Portfolios and Specifications

Table 141. Superdrug Heatless Curler Sales (K Units), Revenue (\$ Million), Price

(US\$/Unit) and Gross Margin (2018-2023)

Table 142. Superdrug Main Business

Table 143. Superdrug Latest Developments

Table 144. Octocurl Basic Information, Heatless Curler Manufacturing Base, Sales Area and Its Competitors

Table 145. Octocurl Heatless Curler Product Portfolios and Specifications



Table 146. Octocurl Heatless Curler Sales (K Units), Revenue (\$ Million), Price

(US\$/Unit) and Gross Margin (2018-2023)

Table 147. Octocurl Main Business

Table 148. Octocurl Latest Developments

Table 149. Elva Basic Information, Heatless Curler Manufacturing Base, Sales Area and Its Competitors

Table 150. Elva Heatless Curler Product Portfolios and Specifications

Table 151. Elva Heatless Curler Sales (K Units), Revenue (\$ Million), Price (US\$/Unit)

and Gross Margin (2018-2023)

Table 152. Elva Main Business

Table 153. Elva Latest Developments

Table 154. Curl Halo Basic Information, Heatless Curler Manufacturing Base, Sales

Area and Its Competitors

Table 155. Curl Halo Heatless Curler Product Portfolios and Specifications

Table 156. Curl Halo Heatless Curler Sales (K Units), Revenue (\$ Million), Price

(US\$/Unit) and Gross Margin (2018-2023)

Table 157. Curl Halo Main Business

Table 158. Curl Halo Latest Developments

Table 159. Glov Basic Information, Heatless Curler Manufacturing Base, Sales Area

and Its Competitors

Table 160. Glov Heatless Curler Product Portfolios and Specifications

Table 161. Glov Heatless Curler Sales (K Units), Revenue (\$ Million), Price (US\$/Unit)

and Gross Margin (2018-2023)

Table 162. Glov Main Business

Table 163. Glov Latest Developments

Table 164. Cosy Curlers Basic Information, Heatless Curler Manufacturing Base, Sales

Area and Its Competitors

Table 165. Cosy Curlers Heatless Curler Product Portfolios and Specifications

Table 166. Cosy Curlers Heatless Curler Sales (K Units), Revenue (\$ Million), Price

(US\$/Unit) and Gross Margin (2018-2023)

Table 167. Cosy Curlers Main Business

Table 168. Cosy Curlers Latest Developments



List Of Figures

LIST OF FIGURES

- Figure 1. Picture of Heatless Curler
- Figure 2. Heatless Curler Report Years Considered
- Figure 3. Research Objectives
- Figure 4. Research Methodology
- Figure 5. Research Process and Data Source
- Figure 6. Global Heatless Curler Sales Growth Rate 2018-2029 (K Units)
- Figure 7. Global Heatless Curler Revenue Growth Rate 2018-2029 (\$ Millions)
- Figure 8. Heatless Curler Sales by Region (2018, 2022 & 2029) & (\$ Millions)
- Figure 9. Product Picture of Foam Curlers
- Figure 10. Product Picture of Plastic Curlers
- Figure 11. Product Picture of Silicone Curlers
- Figure 12. Global Heatless Curler Sales Market Share by Type in 2022
- Figure 13. Global Heatless Curler Revenue Market Share by Type (2018-2023)
- Figure 14. Heatless Curler Consumed in Offline Sales
- Figure 15. Global Heatless Curler Market: Offline Sales (2018-2023) & (K Units)
- Figure 16. Heatless Curler Consumed in Online Sales
- Figure 17. Global Heatless Curler Market: Online Sales (2018-2023) & (K Units)
- Figure 18. Global Heatless Curler Sales Market Share by Channel (2022)
- Figure 19. Global Heatless Curler Revenue Market Share by Channel in 2022
- Figure 20. Heatless Curler Sales Market by Company in 2022 (K Units)
- Figure 21. Global Heatless Curler Sales Market Share by Company in 2022
- Figure 22. Heatless Curler Revenue Market by Company in 2022 (\$ Million)
- Figure 23. Global Heatless Curler Revenue Market Share by Company in 2022
- Figure 24. Global Heatless Curler Sales Market Share by Geographic Region (2018-2023)
- Figure 25. Global Heatless Curler Revenue Market Share by Geographic Region in 2022
- Figure 26. Americas Heatless Curler Sales 2018-2023 (K Units)
- Figure 27. Americas Heatless Curler Revenue 2018-2023 (\$ Millions)
- Figure 28. APAC Heatless Curler Sales 2018-2023 (K Units)
- Figure 29. APAC Heatless Curler Revenue 2018-2023 (\$ Millions)
- Figure 30. Europe Heatless Curler Sales 2018-2023 (K Units)
- Figure 31. Europe Heatless Curler Revenue 2018-2023 (\$ Millions)
- Figure 32. Middle East & Africa Heatless Curler Sales 2018-2023 (K Units)
- Figure 33. Middle East & Africa Heatless Curler Revenue 2018-2023 (\$ Millions)



- Figure 34. Americas Heatless Curler Sales Market Share by Country in 2022
- Figure 35. Americas Heatless Curler Revenue Market Share by Country in 2022
- Figure 36. Americas Heatless Curler Sales Market Share by Type (2018-2023)
- Figure 37. Americas Heatless Curler Sales Market Share by Channel (2018-2023)
- Figure 38. United States Heatless Curler Revenue Growth 2018-2023 (\$ Millions)
- Figure 39. Canada Heatless Curler Revenue Growth 2018-2023 (\$ Millions)
- Figure 40. Mexico Heatless Curler Revenue Growth 2018-2023 (\$ Millions)
- Figure 41. Brazil Heatless Curler Revenue Growth 2018-2023 (\$ Millions)
- Figure 42. APAC Heatless Curler Sales Market Share by Region in 2022
- Figure 43. APAC Heatless Curler Revenue Market Share by Regions in 2022
- Figure 44. APAC Heatless Curler Sales Market Share by Type (2018-2023)
- Figure 45. APAC Heatless Curler Sales Market Share by Channel (2018-2023)
- Figure 46. China Heatless Curler Revenue Growth 2018-2023 (\$ Millions)
- Figure 47. Japan Heatless Curler Revenue Growth 2018-2023 (\$ Millions)
- Figure 48. South Korea Heatless Curler Revenue Growth 2018-2023 (\$ Millions)
- Figure 49. Southeast Asia Heatless Curler Revenue Growth 2018-2023 (\$ Millions)
- Figure 50. India Heatless Curler Revenue Growth 2018-2023 (\$ Millions)
- Figure 51. Australia Heatless Curler Revenue Growth 2018-2023 (\$ Millions)
- Figure 52. China Taiwan Heatless Curler Revenue Growth 2018-2023 (\$ Millions)
- Figure 53. Europe Heatless Curler Sales Market Share by Country in 2022
- Figure 54. Europe Heatless Curler Revenue Market Share by Country in 2022
- Figure 55. Europe Heatless Curler Sales Market Share by Type (2018-2023)
- Figure 56. Europe Heatless Curler Sales Market Share by Channel (2018-2023)
- Figure 57. Germany Heatless Curler Revenue Growth 2018-2023 (\$ Millions)
- Figure 58. France Heatless Curler Revenue Growth 2018-2023 (\$ Millions)
- Figure 59. UK Heatless Curler Revenue Growth 2018-2023 (\$ Millions)
- Figure 60. Italy Heatless Curler Revenue Growth 2018-2023 (\$ Millions)
- Figure 61. Russia Heatless Curler Revenue Growth 2018-2023 (\$ Millions)
- Figure 62. Middle East & Africa Heatless Curler Sales Market Share by Country in 2022
- Figure 63. Middle East & Africa Heatless Curler Revenue Market Share by Country in 2022
- Figure 64. Middle East & Africa Heatless Curler Sales Market Share by Type (2018-2023)
- Figure 65. Middle East & Africa Heatless Curler Sales Market Share by Channel (2018-2023)
- Figure 66. Egypt Heatless Curler Revenue Growth 2018-2023 (\$ Millions)
- Figure 67. South Africa Heatless Curler Revenue Growth 2018-2023 (\$ Millions)
- Figure 68. Israel Heatless Curler Revenue Growth 2018-2023 (\$ Millions)
- Figure 69. Turkey Heatless Curler Revenue Growth 2018-2023 (\$ Millions)



- Figure 70. GCC Country Heatless Curler Revenue Growth 2018-2023 (\$ Millions)
- Figure 71. Manufacturing Cost Structure Analysis of Heatless Curler in 2022
- Figure 72. Manufacturing Process Analysis of Heatless Curler
- Figure 73. Industry Chain Structure of Heatless Curler
- Figure 74. Channels of Distribution
- Figure 75. Global Heatless Curler Sales Market Forecast by Region (2024-2029)
- Figure 76. Global Heatless Curler Revenue Market Share Forecast by Region (2024-2029)
- Figure 77. Global Heatless Curler Sales Market Share Forecast by Type (2024-2029)
- Figure 78. Global Heatless Curler Revenue Market Share Forecast by Type (2024-2029)
- Figure 79. Global Heatless Curler Sales Market Share Forecast by Channel (2024-2029)
- Figure 80. Global Heatless Curler Revenue Market Share Forecast by Channel (2024-2029)



I would like to order

Product name: Global Heatless Curler Market Growth 2023-2029

Product link: https://marketpublishers.com/r/GF148A42397EEN.html

Price: US\$ 3,660.00 (Single User License / Electronic Delivery)

If you want to order Corporate License or Hard Copy, please, contact our Customer

Service:

info@marketpublishers.com

Payment

To pay by Credit Card (Visa, MasterCard, American Express, PayPal), please, click button on product page https://marketpublishers.com/r/GF148A42397EEN.html

To pay by Wire Transfer, please, fill in your contact details in the form below:

First name:	
Last name:	
Email:	
Company:	
Address:	
City:	
Zip code:	
Country:	
Tel:	
Fax:	
Your message:	
	**All fields are required
	Custumer signature

Please, note that by ordering from marketpublishers.com you are agreeing to our Terms & Conditions at https://marketpublishers.com/docs/terms.html

To place an order via fax simply print this form, fill in the information below and fax the completed form to +44 20 7900 3970