

Global Heat Treatment Furnace Tube Equipment Market Growth 2024-2030

https://marketpublishers.com/r/G849B64161E2EN.html

Date: May 2024

Pages: 118

Price: US\$ 3,660.00 (Single User License)

ID: G849B64161E2EN

Abstracts

The report requires updating with new data and is sent in 48 hours after order is placed.

Heat treatment equipment, also known as furnace tube equipment, is used for heat treatment processes in semiconductor front-end processes, including oxidation furnaces, diffusion furnaces, annealing furnaces and rapid annealing furnaces, etc., which are used in oxidation, diffusion and annealing processes respectively. According to the equipment form, it can be divided into three categories: horizontal furnace, vertical furnace and rapid heat treatment furnace. The difference between horizontal furnaces and vertical furnaces lies in the shape of the reaction chamber. Because vertical furnaces have the advantages of small footprint, low cost, batch heat treatment, and high controllability, they are currently the most widely used. However, both horizontal furnaces and vertical furnaces heat up and cool down the cavity together with the silicon wafers placed in it, so the temperature rise and fall rate is slow, but 100 to 200 wafers can be placed at one time, while the Rapid Thermal Processing Furnace (RTP) only Changing the temperature of the wafer inside does not change the cavity temperature, so rapid annealing can be performed, but only a single wafer can be processed.

The global Heat Treatment Furnace Tube Equipment market size is projected to grow from US\$ million in 2024 to US\$ million in 2030; it is expected to grow at a CAGR of %from 2024 to 2030.

LP Information, Inc. (LPI) 'newest research report, the "Heat Treatment Furnace Tube Equipment Industry Forecast" looks at past sales and reviews total world Heat Treatment Furnace Tube Equipment sales in 2023, providing a comprehensive analysis by region and market sector of projected Heat Treatment Furnace Tube Equipment



sales for 2024 through 2030. With Heat Treatment Furnace Tube Equipment sales broken down by region, market sector and sub-sector, this report provides a detailed analysis in US\$ millions of the world Heat Treatment Furnace Tube Equipment industry.

This Insight Report provides a comprehensive analysis of the global Heat Treatment Furnace Tube Equipment landscape and highlights key trends related to product segmentation, company formation, revenue, and market share, latest development, and M&A activity. This report also analyzes the strategies of leading global companies with a focus on Heat Treatment Furnace Tube Equipment portfolios and capabilities, market entry strategies, market positions, and geographic footprints, to better understand these firms' unique position in an accelerating global Heat Treatment Furnace Tube Equipment market.

This Insight Report evaluates the key market trends, drivers, and affecting factors shaping the global outlook for Heat Treatment Furnace Tube Equipment and breaks down the forecast by Type, by Application, geography, and market size to highlight emerging pockets of opportunity. With a transparent methodology based on hundreds of bottom-up qualitative and quantitative market inputs, this study forecast offers a highly nuanced view of the current state and future trajectory in the global Heat Treatment Furnace Tube Equipment.

United States market for Heat Treatment Furnace Tube Equipment is estimated to increase from US\$ million in 2023 to US\$ million by 2030, at a CAGR of % from 2024 through 2030.

China market for Heat Treatment Furnace Tube Equipment is estimated to increase from US\$ million in 2023 to US\$ million by 2030, at a CAGR of % from 2024 through 2030.

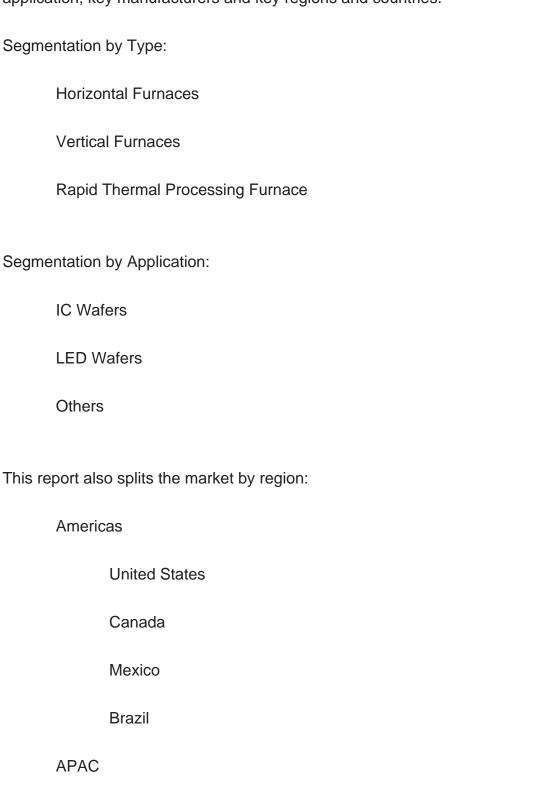
Europe market for Heat Treatment Furnace Tube Equipment is estimated to increase from US\$ million in 2023 to US\$ million by 2030, at a CAGR of % from 2024 through 2030.

Global key Heat Treatment Furnace Tube Equipment players cover Applied Materials, Tokyo Electron, Kokusai Electric, Beijing E-Town Semiconductor Technology, NAURA Technology Group, etc. In terms of revenue, the global two largest companies occupied for a share nearly



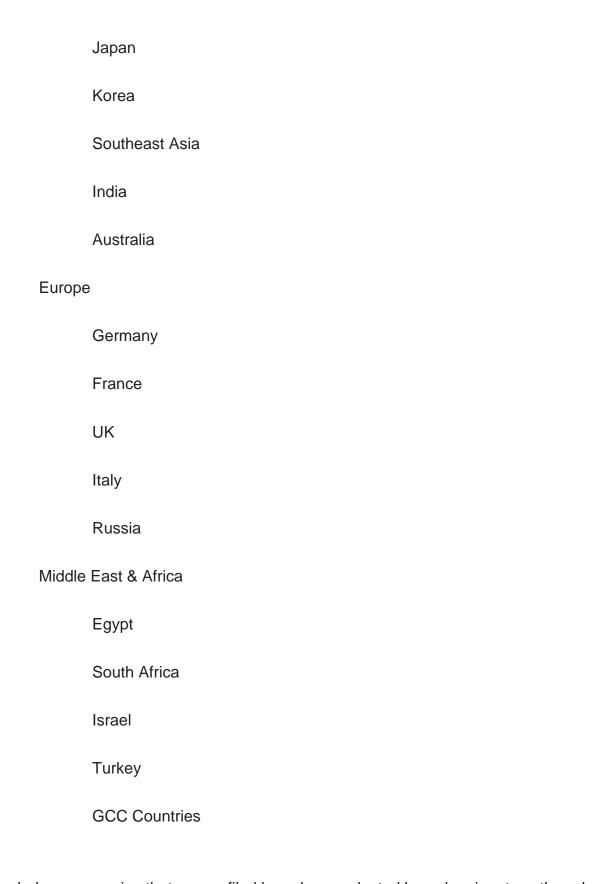
% in 2023.

This report presents a comprehensive overview, market shares, and growth opportunities of Heat Treatment Furnace Tube Equipment market by product type, application, key manufacturers and key regions and countries.



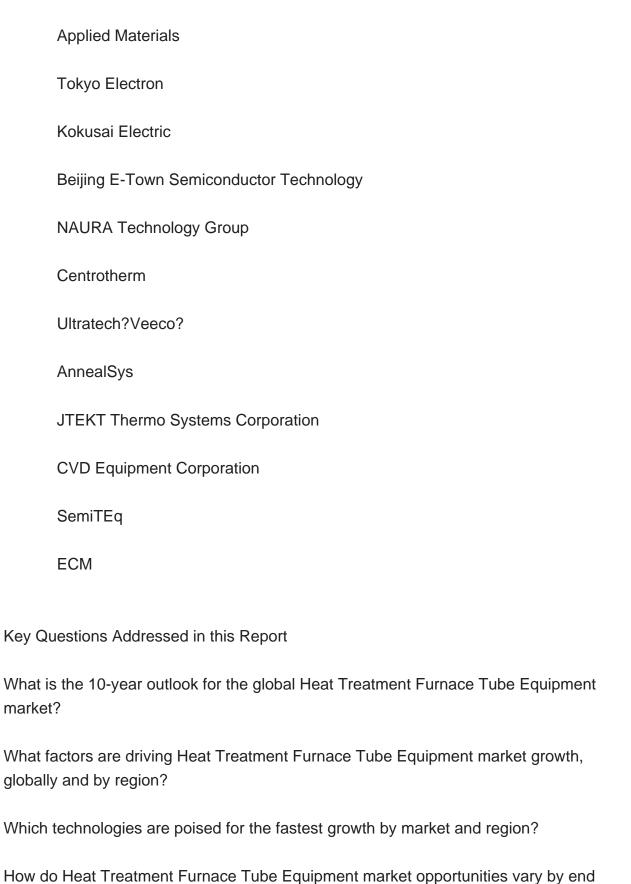
China





The below companies that are profiled have been selected based on inputs gathered from primary experts and analysing the company's coverage, product portfolio, its market penetration.





How does Heat Treatment Furnace Tube Equipment break out by Type, by Application?

market size?



Contents

1 SCOPE OF THE REPORT

- 1.1 Market Introduction
- 1.2 Years Considered
- 1.3 Research Objectives
- 1.4 Market Research Methodology
- 1.5 Research Process and Data Source
- 1.6 Economic Indicators
- 1.7 Currency Considered
- 1.8 Market Estimation Caveats

2 EXECUTIVE SUMMARY

- 2.1 World Market Overview
- 2.1.1 Global Heat Treatment Furnace Tube Equipment Annual Sales 2019-2030
- 2.1.2 World Current & Future Analysis for Heat Treatment Furnace Tube Equipment by Geographic Region, 2019, 2023 & 2030
- 2.1.3 World Current & Future Analysis for Heat Treatment Furnace Tube Equipment by Country/Region, 2019, 2023 & 2030
- 2.2 Heat Treatment Furnace Tube Equipment Segment by Type
 - 2.2.1 Horizontal Furnaces
 - 2.2.2 Vertical Furnaces
 - 2.2.3 Rapid Thermal Processing Furnace
- 2.3 Heat Treatment Furnace Tube Equipment Sales by Type
- 2.3.1 Global Heat Treatment Furnace Tube Equipment Sales Market Share by Type (2019-2024)
- 2.3.2 Global Heat Treatment Furnace Tube Equipment Revenue and Market Share by Type (2019-2024)
- 2.3.3 Global Heat Treatment Furnace Tube Equipment Sale Price by Type (2019-2024)
- 2.4 Heat Treatment Furnace Tube Equipment Segment by Application
 - 2.4.1 IC Wafers
 - 2.4.2 LED Wafers
 - 2.4.3 Others
- 2.5 Heat Treatment Furnace Tube Equipment Sales by Application
- 2.5.1 Global Heat Treatment Furnace Tube Equipment Sale Market Share by Application (2019-2024)



- 2.5.2 Global Heat Treatment Furnace Tube Equipment Revenue and Market Share by Application (2019-2024)
- 2.5.3 Global Heat Treatment Furnace Tube Equipment Sale Price by Application (2019-2024)

3 GLOBAL BY COMPANY

- 3.1 Global Heat Treatment Furnace Tube Equipment Breakdown Data by Company
- 3.1.1 Global Heat Treatment Furnace Tube Equipment Annual Sales by Company (2019-2024)
- 3.1.2 Global Heat Treatment Furnace Tube Equipment Sales Market Share by Company (2019-2024)
- 3.2 Global Heat Treatment Furnace Tube Equipment Annual Revenue by Company (2019-2024)
- 3.2.1 Global Heat Treatment Furnace Tube Equipment Revenue by Company (2019-2024)
- 3.2.2 Global Heat Treatment Furnace Tube Equipment Revenue Market Share by Company (2019-2024)
- 3.3 Global Heat Treatment Furnace Tube Equipment Sale Price by Company
- 3.4 Key Manufacturers Heat Treatment Furnace Tube Equipment Producing Area Distribution, Sales Area, Product Type
- 3.4.1 Key Manufacturers Heat Treatment Furnace Tube Equipment Product Location Distribution
- 3.4.2 Players Heat Treatment Furnace Tube Equipment Products Offered
- 3.5 Market Concentration Rate Analysis
 - 3.5.1 Competition Landscape Analysis
 - 3.5.2 Concentration Ratio (CR3, CR5 and CR10) & (2019-2024)
- 3.6 New Products and Potential Entrants
- 3.7 Market M&A Activity & Strategy

4 WORLD HISTORIC REVIEW FOR HEAT TREATMENT FURNACE TUBE EQUIPMENT BY GEOGRAPHIC REGION

- 4.1 World Historic Heat Treatment Furnace Tube Equipment Market Size by Geographic Region (2019-2024)
- 4.1.1 Global Heat Treatment Furnace Tube Equipment Annual Sales by Geographic Region (2019-2024)
- 4.1.2 Global Heat Treatment Furnace Tube Equipment Annual Revenue by Geographic Region (2019-2024)



- 4.2 World Historic Heat Treatment Furnace Tube Equipment Market Size by Country/Region (2019-2024)
- 4.2.1 Global Heat Treatment Furnace Tube Equipment Annual Sales by Country/Region (2019-2024)
- 4.2.2 Global Heat Treatment Furnace Tube Equipment Annual Revenue by Country/Region (2019-2024)
- 4.3 Americas Heat Treatment Furnace Tube Equipment Sales Growth
- 4.4 APAC Heat Treatment Furnace Tube Equipment Sales Growth
- 4.5 Europe Heat Treatment Furnace Tube Equipment Sales Growth
- 4.6 Middle East & Africa Heat Treatment Furnace Tube Equipment Sales Growth

5 AMERICAS

- 5.1 Americas Heat Treatment Furnace Tube Equipment Sales by Country
- 5.1.1 Americas Heat Treatment Furnace Tube Equipment Sales by Country (2019-2024)
- 5.1.2 Americas Heat Treatment Furnace Tube Equipment Revenue by Country (2019-2024)
- 5.2 Americas Heat Treatment Furnace Tube Equipment Sales by Type (2019-2024)
- 5.3 Americas Heat Treatment Furnace Tube Equipment Sales by Application (2019-2024)
- 5.4 United States
- 5.5 Canada
- 5.6 Mexico
- 5.7 Brazil

6 APAC

- 6.1 APAC Heat Treatment Furnace Tube Equipment Sales by Region
 - 6.1.1 APAC Heat Treatment Furnace Tube Equipment Sales by Region (2019-2024)
- 6.1.2 APAC Heat Treatment Furnace Tube Equipment Revenue by Region (2019-2024)
- 6.2 APAC Heat Treatment Furnace Tube Equipment Sales by Type (2019-2024)
- 6.3 APAC Heat Treatment Furnace Tube Equipment Sales by Application (2019-2024)
- 6.4 China
- 6.5 Japan
- 6.6 South Korea
- 6.7 Southeast Asia
- 6.8 India



- 6.9 Australia
- 6.10 China Taiwan

7 EUROPE

- 7.1 Europe Heat Treatment Furnace Tube Equipment by Country
 - 7.1.1 Europe Heat Treatment Furnace Tube Equipment Sales by Country (2019-2024)
- 7.1.2 Europe Heat Treatment Furnace Tube Equipment Revenue by Country (2019-2024)
- 7.2 Europe Heat Treatment Furnace Tube Equipment Sales by Type (2019-2024)
- 7.3 Europe Heat Treatment Furnace Tube Equipment Sales by Application (2019-2024)
- 7.4 Germany
- 7.5 France
- 7.6 UK
- 7.7 Italy
- 7.8 Russia

8 MIDDLE EAST & AFRICA

- 8.1 Middle East & Africa Heat Treatment Furnace Tube Equipment by Country
- 8.1.1 Middle East & Africa Heat Treatment Furnace Tube Equipment Sales by Country (2019-2024)
- 8.1.2 Middle East & Africa Heat Treatment Furnace Tube Equipment Revenue by Country (2019-2024)
- 8.2 Middle East & Africa Heat Treatment Furnace Tube Equipment Sales by Type (2019-2024)
- 8.3 Middle East & Africa Heat Treatment Furnace Tube Equipment Sales by Application (2019-2024)
- 8.4 Egypt
- 8.5 South Africa
- 8.6 Israel
- 8.7 Turkey
- 8.8 GCC Countries

9 MARKET DRIVERS, CHALLENGES AND TRENDS

- 9.1 Market Drivers & Growth Opportunities
- 9.2 Market Challenges & Risks
- 9.3 Industry Trends



10 MANUFACTURING COST STRUCTURE ANALYSIS

- 10.1 Raw Material and Suppliers
- 10.2 Manufacturing Cost Structure Analysis of Heat Treatment Furnace Tube Equipment
- 10.3 Manufacturing Process Analysis of Heat Treatment Furnace Tube Equipment
- 10.4 Industry Chain Structure of Heat Treatment Furnace Tube Equipment

11 MARKETING, DISTRIBUTORS AND CUSTOMER

- 11.1 Sales Channel
 - 11.1.1 Direct Channels
 - 11.1.2 Indirect Channels
- 11.2 Heat Treatment Furnace Tube Equipment Distributors
- 11.3 Heat Treatment Furnace Tube Equipment Customer

12 WORLD FORECAST REVIEW FOR HEAT TREATMENT FURNACE TUBE EQUIPMENT BY GEOGRAPHIC REGION

- 12.1 Global Heat Treatment Furnace Tube Equipment Market Size Forecast by Region 12.1.1 Global Heat Treatment Furnace Tube Equipment Forecast by Region (2025-2030)
- 12.1.2 Global Heat Treatment Furnace Tube Equipment Annual Revenue Forecast by Region (2025-2030)
- 12.2 Americas Forecast by Country (2025-2030)
- 12.3 APAC Forecast by Region (2025-2030)
- 12.4 Europe Forecast by Country (2025-2030)
- 12.5 Middle East & Africa Forecast by Country (2025-2030)
- 12.6 Global Heat Treatment Furnace Tube Equipment Forecast by Type (2025-2030)
- 12.7 Global Heat Treatment Furnace Tube Equipment Forecast by Application (2025-2030)

13 KEY PLAYERS ANALYSIS

- 13.1 Applied Materials
 - 13.1.1 Applied Materials Company Information
- 13.1.2 Applied Materials Heat Treatment Furnace Tube Equipment Product Portfolios and Specifications



- 13.1.3 Applied Materials Heat Treatment Furnace Tube Equipment Sales, Revenue, Price and Gross Margin (2019-2024)
- 13.1.4 Applied Materials Main Business Overview
- 13.1.5 Applied Materials Latest Developments
- 13.2 Tokyo Electron
- 13.2.1 Tokyo Electron Company Information
- 13.2.2 Tokyo Electron Heat Treatment Furnace Tube Equipment Product Portfolios and Specifications
- 13.2.3 Tokyo Electron Heat Treatment Furnace Tube Equipment Sales, Revenue, Price and Gross Margin (2019-2024)
 - 13.2.4 Tokyo Electron Main Business Overview
 - 13.2.5 Tokyo Electron Latest Developments
- 13.3 Kokusai Electric
 - 13.3.1 Kokusai Electric Company Information
- 13.3.2 Kokusai Electric Heat Treatment Furnace Tube Equipment Product Portfolios and Specifications
- 13.3.3 Kokusai Electric Heat Treatment Furnace Tube Equipment Sales, Revenue, Price and Gross Margin (2019-2024)
 - 13.3.4 Kokusai Electric Main Business Overview
 - 13.3.5 Kokusai Electric Latest Developments
- 13.4 Beijing E-Town Semiconductor Technology
 - 13.4.1 Beijing E-Town Semiconductor Technology Company Information
- 13.4.2 Beijing E-Town Semiconductor Technology Heat Treatment Furnace Tube Equipment Product Portfolios and Specifications
- 13.4.3 Beijing E-Town Semiconductor Technology Heat Treatment Furnace Tube Equipment Sales, Revenue, Price and Gross Margin (2019-2024)
 - 13.4.4 Beijing E-Town Semiconductor Technology Main Business Overview
 - 13.4.5 Beijing E-Town Semiconductor Technology Latest Developments
- 13.5 NAURA Technology Group
 - 13.5.1 NAURA Technology Group Company Information
- 13.5.2 NAURA Technology Group Heat Treatment Furnace Tube Equipment Product Portfolios and Specifications
- 13.5.3 NAURA Technology Group Heat Treatment Furnace Tube Equipment Sales, Revenue, Price and Gross Margin (2019-2024)
 - 13.5.4 NAURA Technology Group Main Business Overview
 - 13.5.5 NAURA Technology Group Latest Developments
- 13.6 Centrotherm
- 13.6.1 Centrotherm Company Information
- 13.6.2 Centrotherm Heat Treatment Furnace Tube Equipment Product Portfolios and



Specifications

- 13.6.3 Centrotherm Heat Treatment Furnace Tube Equipment Sales, Revenue, Price and Gross Margin (2019-2024)
 - 13.6.4 Centrotherm Main Business Overview
 - 13.6.5 Centrotherm Latest Developments
- 13.7 Ultratech? Veeco?
 - 13.7.1 Ultratech? Veeco? Company Information
- 13.7.2 Ultratech? Veeco? Heat Treatment Furnace Tube Equipment Product Portfolios and Specifications
- 13.7.3 Ultratech? Veeco? Heat Treatment Furnace Tube Equipment Sales, Revenue, Price and Gross Margin (2019-2024)
 - 13.7.4 Ultratech? Veeco? Main Business Overview
 - 13.7.5 Ultratech? Veeco? Latest Developments
- 13.8 AnnealSys
 - 13.8.1 AnnealSys Company Information
- 13.8.2 AnnealSys Heat Treatment Furnace Tube Equipment Product Portfolios and Specifications
- 13.8.3 AnnealSys Heat Treatment Furnace Tube Equipment Sales, Revenue, Price and Gross Margin (2019-2024)
 - 13.8.4 AnnealSys Main Business Overview
 - 13.8.5 AnnealSys Latest Developments
- 13.9 JTEKT Thermo Systems Corporation
 - 13.9.1 JTEKT Thermo Systems Corporation Company Information
- 13.9.2 JTEKT Thermo Systems Corporation Heat Treatment Furnace Tube Equipment Product Portfolios and Specifications
- 13.9.3 JTEKT Thermo Systems Corporation Heat Treatment Furnace Tube Equipment Sales, Revenue, Price and Gross Margin (2019-2024)
 - 13.9.4 JTEKT Thermo Systems Corporation Main Business Overview
 - 13.9.5 JTEKT Thermo Systems Corporation Latest Developments
- 13.10 CVD Equipment Corporation
 - 13.10.1 CVD Equipment Corporation Company Information
- 13.10.2 CVD Equipment Corporation Heat Treatment Furnace Tube Equipment Product Portfolios and Specifications
- 13.10.3 CVD Equipment Corporation Heat Treatment Furnace Tube Equipment Sales, Revenue, Price and Gross Margin (2019-2024)
 - 13.10.4 CVD Equipment Corporation Main Business Overview
 - 13.10.5 CVD Equipment Corporation Latest Developments
- 13.11 SemiTEq
- 13.11.1 SemiTEq Company Information



- 13.11.2 SemiTEq Heat Treatment Furnace Tube Equipment Product Portfolios and Specifications
- 13.11.3 SemiTEq Heat Treatment Furnace Tube Equipment Sales, Revenue, Price and Gross Margin (2019-2024)
 - 13.11.4 SemiTEq Main Business Overview
 - 13.11.5 SemiTEq Latest Developments
- 13.12 ECM
 - 13.12.1 ECM Company Information
- 13.12.2 ECM Heat Treatment Furnace Tube Equipment Product Portfolios and Specifications
- 13.12.3 ECM Heat Treatment Furnace Tube Equipment Sales, Revenue, Price and Gross Margin (2019-2024)
 - 13.12.4 ECM Main Business Overview
 - 13.12.5 ECM Latest Developments

14 RESEARCH FINDINGS AND CONCLUSION



List Of Tables

LIST OF TABLES

Table 1. Heat Treatment Furnace Tube Equipment Annual Sales CAGR by Geographic Region (2019, 2023 & 2030) & (\$ millions)

Table 2. Heat Treatment Furnace Tube Equipment Annual Sales CAGR by Country/Region (2019, 2023 & 2030) & (\$ millions)

Table 3. Major Players of Horizontal Furnaces

Table 4. Major Players of Vertical Furnaces

Table 5. Major Players of Rapid Thermal Processing Furnace

Table 6. Global Heat Treatment Furnace Tube Equipment Sales by Type (2019-2024) & (Units)

Table 7. Global Heat Treatment Furnace Tube Equipment Sales Market Share by Type (2019-2024)

Table 8. Global Heat Treatment Furnace Tube Equipment Revenue by Type (2019-2024) & (\$ million)

Table 9. Global Heat Treatment Furnace Tube Equipment Revenue Market Share by Type (2019-2024)

Table 10. Global Heat Treatment Furnace Tube Equipment Sale Price by Type (2019-2024) & (K US\$/Unit)

Table 11. Global Heat Treatment Furnace Tube Equipment Sale by Application (2019-2024) & (Units)

Table 12. Global Heat Treatment Furnace Tube Equipment Sale Market Share by Application (2019-2024)

Table 13. Global Heat Treatment Furnace Tube Equipment Revenue by Application (2019-2024) & (\$ million)

Table 14. Global Heat Treatment Furnace Tube Equipment Revenue Market Share by Application (2019-2024)

Table 15. Global Heat Treatment Furnace Tube Equipment Sale Price by Application (2019-2024) & (K US\$/Unit)

Table 16. Global Heat Treatment Furnace Tube Equipment Sales by Company (2019-2024) & (Units)

Table 17. Global Heat Treatment Furnace Tube Equipment Sales Market Share by Company (2019-2024)

Table 18. Global Heat Treatment Furnace Tube Equipment Revenue by Company (2019-2024) & (\$ millions)

Table 19. Global Heat Treatment Furnace Tube Equipment Revenue Market Share by Company (2019-2024)



Table 20. Global Heat Treatment Furnace Tube Equipment Sale Price by Company (2019-2024) & (K US\$/Unit)

Table 21. Key Manufacturers Heat Treatment Furnace Tube Equipment Producing Area Distribution and Sales Area

Table 22. Players Heat Treatment Furnace Tube Equipment Products Offered

Table 23. Heat Treatment Furnace Tube Equipment Concentration Ratio (CR3, CR5 and CR10) & (2019-2024)

Table 24. New Products and Potential Entrants

Table 25. Market M&A Activity & Strategy

Table 26. Global Heat Treatment Furnace Tube Equipment Sales by Geographic Region (2019-2024) & (Units)

Table 27. Global Heat Treatment Furnace Tube Equipment Sales Market Share Geographic Region (2019-2024)

Table 28. Global Heat Treatment Furnace Tube Equipment Revenue by Geographic Region (2019-2024) & (\$ millions)

Table 29. Global Heat Treatment Furnace Tube Equipment Revenue Market Share by Geographic Region (2019-2024)

Table 30. Global Heat Treatment Furnace Tube Equipment Sales by Country/Region (2019-2024) & (Units)

Table 31. Global Heat Treatment Furnace Tube Equipment Sales Market Share by Country/Region (2019-2024)

Table 32. Global Heat Treatment Furnace Tube Equipment Revenue by Country/Region (2019-2024) & (\$ millions)

Table 33. Global Heat Treatment Furnace Tube Equipment Revenue Market Share by Country/Region (2019-2024)

Table 34. Americas Heat Treatment Furnace Tube Equipment Sales by Country (2019-2024) & (Units)

Table 35. Americas Heat Treatment Furnace Tube Equipment Sales Market Share by Country (2019-2024)

Table 36. Americas Heat Treatment Furnace Tube Equipment Revenue by Country (2019-2024) & (\$ millions)

Table 37. Americas Heat Treatment Furnace Tube Equipment Sales by Type (2019-2024) & (Units)

Table 38. Americas Heat Treatment Furnace Tube Equipment Sales by Application (2019-2024) & (Units)

Table 39. APAC Heat Treatment Furnace Tube Equipment Sales by Region (2019-2024) & (Units)

Table 40. APAC Heat Treatment Furnace Tube Equipment Sales Market Share by Region (2019-2024)



Table 41. APAC Heat Treatment Furnace Tube Equipment Revenue by Region (2019-2024) & (\$ millions)

Table 42. APAC Heat Treatment Furnace Tube Equipment Sales by Type (2019-2024) & (Units)

Table 43. APAC Heat Treatment Furnace Tube Equipment Sales by Application (2019-2024) & (Units)

Table 44. Europe Heat Treatment Furnace Tube Equipment Sales by Country (2019-2024) & (Units)

Table 45. Europe Heat Treatment Furnace Tube Equipment Revenue by Country (2019-2024) & (\$ millions)

Table 46. Europe Heat Treatment Furnace Tube Equipment Sales by Type (2019-2024) & (Units)

Table 47. Europe Heat Treatment Furnace Tube Equipment Sales by Application (2019-2024) & (Units)

Table 48. Middle East & Africa Heat Treatment Furnace Tube Equipment Sales by Country (2019-2024) & (Units)

Table 49. Middle East & Africa Heat Treatment Furnace Tube Equipment Revenue Market Share by Country (2019-2024)

Table 50. Middle East & Africa Heat Treatment Furnace Tube Equipment Sales by Type (2019-2024) & (Units)

Table 51. Middle East & Africa Heat Treatment Furnace Tube Equipment Sales by Application (2019-2024) & (Units)

Table 52. Key Market Drivers & Growth Opportunities of Heat Treatment Furnace Tube Equipment

Table 53. Key Market Challenges & Risks of Heat Treatment Furnace Tube Equipment

Table 54. Key Industry Trends of Heat Treatment Furnace Tube Equipment

Table 55. Heat Treatment Furnace Tube Equipment Raw Material

Table 56. Key Suppliers of Raw Materials

Table 57. Heat Treatment Furnace Tube Equipment Distributors List

Table 58. Heat Treatment Furnace Tube Equipment Customer List

Table 59. Global Heat Treatment Furnace Tube Equipment Sales Forecast by Region (2025-2030) & (Units)

Table 60. Global Heat Treatment Furnace Tube Equipment Revenue Forecast by Region (2025-2030) & (\$ millions)

Table 61. Americas Heat Treatment Furnace Tube Equipment Sales Forecast by Country (2025-2030) & (Units)

Table 62. Americas Heat Treatment Furnace Tube Equipment Annual Revenue Forecast by Country (2025-2030) & (\$ millions)

Table 63. APAC Heat Treatment Furnace Tube Equipment Sales Forecast by Region



(2025-2030) & (Units)

Table 64. APAC Heat Treatment Furnace Tube Equipment Annual Revenue Forecast by Region (2025-2030) & (\$ millions)

Table 65. Europe Heat Treatment Furnace Tube Equipment Sales Forecast by Country (2025-2030) & (Units)

Table 66. Europe Heat Treatment Furnace Tube Equipment Revenue Forecast by Country (2025-2030) & (\$ millions)

Table 67. Middle East & Africa Heat Treatment Furnace Tube Equipment Sales Forecast by Country (2025-2030) & (Units)

Table 68. Middle East & Africa Heat Treatment Furnace Tube Equipment Revenue Forecast by Country (2025-2030) & (\$ millions)

Table 69. Global Heat Treatment Furnace Tube Equipment Sales Forecast by Type (2025-2030) & (Units)

Table 70. Global Heat Treatment Furnace Tube Equipment Revenue Forecast by Type (2025-2030) & (\$ millions)

Table 71. Global Heat Treatment Furnace Tube Equipment Sales Forecast by Application (2025-2030) & (Units)

Table 72. Global Heat Treatment Furnace Tube Equipment Revenue Forecast by Application (2025-2030) & (\$ millions)

Table 73. Applied Materials Basic Information, Heat Treatment Furnace Tube Equipment Manufacturing Base, Sales Area and Its Competitors

Table 74. Applied Materials Heat Treatment Furnace Tube Equipment Product Portfolios and Specifications

Table 75. Applied Materials Heat Treatment Furnace Tube Equipment Sales (Units),

Revenue (\$ Million), Price (K US\$/Unit) and Gross Margin (2019-2024)

Table 76. Applied Materials Main Business

Table 77. Applied Materials Latest Developments

Table 78. Tokyo Electron Basic Information, Heat Treatment Furnace Tube Equipment Manufacturing Base, Sales Area and Its Competitors

Table 79. Tokyo Electron Heat Treatment Furnace Tube Equipment Product Portfolios and Specifications

Table 80. Tokyo Electron Heat Treatment Furnace Tube Equipment Sales (Units),

Revenue (\$ Million), Price (K US\$/Unit) and Gross Margin (2019-2024)

Table 81. Tokyo Electron Main Business

Table 82. Tokyo Electron Latest Developments

Table 83. Kokusai Electric Basic Information, Heat Treatment Furnace Tube Equipment Manufacturing Base, Sales Area and Its Competitors

Table 84. Kokusai Electric Heat Treatment Furnace Tube Equipment Product Portfolios and Specifications



Table 85. Kokusai Electric Heat Treatment Furnace Tube Equipment Sales (Units),

Revenue (\$ Million), Price (K US\$/Unit) and Gross Margin (2019-2024)

Table 86. Kokusai Electric Main Business

Table 87. Kokusai Electric Latest Developments

Table 88. Beijing E-Town Semiconductor Technology Basic Information, Heat

Treatment Furnace Tube Equipment Manufacturing Base, Sales Area and Its Competitors

Table 89. Beijing E-Town Semiconductor Technology Heat Treatment Furnace Tube Equipment Product Portfolios and Specifications

Table 90. Beijing E-Town Semiconductor Technology Heat Treatment Furnace Tube Equipment Sales (Units), Revenue (\$ Million), Price (K US\$/Unit) and Gross Margin (2019-2024)

Table 91. Beijing E-Town Semiconductor Technology Main Business

Table 92. Beijing E-Town Semiconductor Technology Latest Developments

Table 93. NAURA Technology Group Basic Information, Heat Treatment Furnace Tube Equipment Manufacturing Base, Sales Area and Its Competitors

Table 94. NAURA Technology Group Heat Treatment Furnace Tube Equipment Product Portfolios and Specifications

Table 95. NAURA Technology Group Heat Treatment Furnace Tube Equipment Sales (Units), Revenue (\$ Million), Price (K US\$/Unit) and Gross Margin (2019-2024)

Table 96. NAURA Technology Group Main Business

Table 97. NAURA Technology Group Latest Developments

Table 98. Centrotherm Basic Information, Heat Treatment Furnace Tube Equipment Manufacturing Base, Sales Area and Its Competitors

Table 99. Centrotherm Heat Treatment Furnace Tube Equipment Product Portfolios and Specifications

Table 100. Centrotherm Heat Treatment Furnace Tube Equipment Sales (Units),

Revenue (\$ Million), Price (K US\$/Unit) and Gross Margin (2019-2024)

Table 101. Centrotherm Main Business

Table 102. Centrotherm Latest Developments

Table 103. Ultratech? Veeco? Basic Information, Heat Treatment Furnace Tube

Equipment Manufacturing Base, Sales Area and Its Competitors

Table 104. Ultratech? Veeco? Heat Treatment Furnace Tube Equipment Product Portfolios and Specifications

Table 105. Ultratech? Veeco? Heat Treatment Furnace Tube Equipment Sales (Units),

Revenue (\$ Million), Price (K US\$/Unit) and Gross Margin (2019-2024)

Table 106. Ultratech? Veeco? Main Business

Table 107. Ultratech? Veeco? Latest Developments

Table 108. AnnealSys Basic Information, Heat Treatment Furnace Tube Equipment



Manufacturing Base, Sales Area and Its Competitors

Table 109. AnnealSys Heat Treatment Furnace Tube Equipment Product Portfolios and Specifications

Table 110. AnnealSys Heat Treatment Furnace Tube Equipment Sales (Units),

Revenue (\$ Million), Price (K US\$/Unit) and Gross Margin (2019-2024)

Table 111. AnnealSys Main Business

Table 112. AnnealSys Latest Developments

Table 113. JTEKT Thermo Systems Corporation Basic Information, Heat Treatment

Furnace Tube Equipment Manufacturing Base, Sales Area and Its Competitors

Table 114. JTEKT Thermo Systems Corporation Heat Treatment Furnace Tube Equipment Product Portfolios and Specifications

Table 115. JTEKT Thermo Systems Corporation Heat Treatment Furnace Tube Equipment Sales (Units), Revenue (\$ Million), Price (K US\$/Unit) and Gross Margin (2019-2024)

Table 116. JTEKT Thermo Systems Corporation Main Business

Table 117. JTEKT Thermo Systems Corporation Latest Developments

Table 118. CVD Equipment Corporation Basic Information, Heat Treatment Furnace

Tube Equipment Manufacturing Base, Sales Area and Its Competitors

Table 119. CVD Equipment Corporation Heat Treatment Furnace Tube Equipment Product Portfolios and Specifications

Table 120. CVD Equipment Corporation Heat Treatment Furnace Tube Equipment

Sales (Units), Revenue (\$ Million), Price (K US\$/Unit) and Gross Margin (2019-2024)

Table 121. CVD Equipment Corporation Main Business

Table 122. CVD Equipment Corporation Latest Developments

Table 123. SemiTEq Basic Information, Heat Treatment Furnace Tube Equipment Manufacturing Base, Sales Area and Its Competitors

Table 124. SemiTEq Heat Treatment Furnace Tube Equipment Product Portfolios and Specifications

Table 125. SemiTEq Heat Treatment Furnace Tube Equipment Sales (Units), Revenue (\$ Million), Price (K US\$/Unit) and Gross Margin (2019-2024)

Table 126. SemiTEq Main Business

Table 127. SemiTEq Latest Developments

Table 128. ECM Basic Information, Heat Treatment Furnace Tube Equipment Manufacturing Base, Sales Area and Its Competitors

Table 129. ECM Heat Treatment Furnace Tube Equipment Product Portfolios and Specifications

Table 130. ECM Heat Treatment Furnace Tube Equipment Sales (Units), Revenue (\$ Million), Price (K US\$/Unit) and Gross Margin (2019-2024)

Table 131. ECM Main Business



Table 132. ECM Latest Developments



List Of Figures

LIST OF FIGURES

- Figure 1. Picture of Heat Treatment Furnace Tube Equipment
- Figure 2. Heat Treatment Furnace Tube Equipment Report Years Considered
- Figure 3. Research Objectives
- Figure 4. Research Methodology
- Figure 5. Research Process and Data Source
- Figure 6. Global Heat Treatment Furnace Tube Equipment Sales Growth Rate 2019-2030 (Units)
- Figure 7. Global Heat Treatment Furnace Tube Equipment Revenue Growth Rate 2019-2030 (\$ millions)
- Figure 8. Heat Treatment Furnace Tube Equipment Sales by Geographic Region (2019, 2023 & 2030) & (\$ millions)
- Figure 9. Heat Treatment Furnace Tube Equipment Sales Market Share by Country/Region (2023)
- Figure 10. Heat Treatment Furnace Tube Equipment Sales Market Share by Country/Region (2019, 2023 & 2030)
- Figure 11. Product Picture of Horizontal Furnaces
- Figure 12. Product Picture of Vertical Furnaces
- Figure 13. Product Picture of Rapid Thermal Processing Furnace
- Figure 14. Global Heat Treatment Furnace Tube Equipment Sales Market Share by Type in 2023
- Figure 15. Global Heat Treatment Furnace Tube Equipment Revenue Market Share by Type (2019-2024)
- Figure 16. Heat Treatment Furnace Tube Equipment Consumed in IC Wafers
- Figure 17. Global Heat Treatment Furnace Tube Equipment Market: IC Wafers (2019-2024) & (Units)
- Figure 18. Heat Treatment Furnace Tube Equipment Consumed in LED Wafers
- Figure 19. Global Heat Treatment Furnace Tube Equipment Market: LED Wafers (2019-2024) & (Units)
- Figure 20. Heat Treatment Furnace Tube Equipment Consumed in Others
- Figure 21. Global Heat Treatment Furnace Tube Equipment Market: Others (2019-2024) & (Units)
- Figure 22. Global Heat Treatment Furnace Tube Equipment Sale Market Share by Application (2023)
- Figure 23. Global Heat Treatment Furnace Tube Equipment Revenue Market Share by Application in 2023



- Figure 24. Heat Treatment Furnace Tube Equipment Sales by Company in 2023 (Units)
- Figure 25. Global Heat Treatment Furnace Tube Equipment Sales Market Share by Company in 2023
- Figure 26. Heat Treatment Furnace Tube Equipment Revenue by Company in 2023 (\$ millions)
- Figure 27. Global Heat Treatment Furnace Tube Equipment Revenue Market Share by Company in 2023
- Figure 28. Global Heat Treatment Furnace Tube Equipment Sales Market Share by Geographic Region (2019-2024)
- Figure 29. Global Heat Treatment Furnace Tube Equipment Revenue Market Share by Geographic Region in 2023
- Figure 30. Americas Heat Treatment Furnace Tube Equipment Sales 2019-2024 (Units)
- Figure 31. Americas Heat Treatment Furnace Tube Equipment Revenue 2019-2024 (\$ millions)
- Figure 32. APAC Heat Treatment Furnace Tube Equipment Sales 2019-2024 (Units)
- Figure 33. APAC Heat Treatment Furnace Tube Equipment Revenue 2019-2024 (\$ millions)
- Figure 34. Europe Heat Treatment Furnace Tube Equipment Sales 2019-2024 (Units)
- Figure 35. Europe Heat Treatment Furnace Tube Equipment Revenue 2019-2024 (\$ millions)
- Figure 36. Middle East & Africa Heat Treatment Furnace Tube Equipment Sales 2019-2024 (Units)
- Figure 37. Middle East & Africa Heat Treatment Furnace Tube Equipment Revenue 2019-2024 (\$ millions)
- Figure 38. Americas Heat Treatment Furnace Tube Equipment Sales Market Share by Country in 2023
- Figure 39. Americas Heat Treatment Furnace Tube Equipment Revenue Market Share by Country (2019-2024)
- Figure 40. Americas Heat Treatment Furnace Tube Equipment Sales Market Share by Type (2019-2024)
- Figure 41. Americas Heat Treatment Furnace Tube Equipment Sales Market Share by Application (2019-2024)
- Figure 42. United States Heat Treatment Furnace Tube Equipment Revenue Growth 2019-2024 (\$ millions)
- Figure 43. Canada Heat Treatment Furnace Tube Equipment Revenue Growth 2019-2024 (\$ millions)
- Figure 44. Mexico Heat Treatment Furnace Tube Equipment Revenue Growth 2019-2024 (\$ millions)
- Figure 45. Brazil Heat Treatment Furnace Tube Equipment Revenue Growth 2019-2024



(\$ millions)

Figure 46. APAC Heat Treatment Furnace Tube Equipment Sales Market Share by Region in 2023

Figure 47. APAC Heat Treatment Furnace Tube Equipment Revenue Market Share by Region (2019-2024)

Figure 48. APAC Heat Treatment Furnace Tube Equipment Sales Market Share by Type (2019-2024)

Figure 49. APAC Heat Treatment Furnace Tube Equipment Sales Market Share by Application (2019-2024)

Figure 50. China Heat Treatment Furnace Tube Equipment Revenue Growth 2019-2024 (\$ millions)

Figure 51. Japan Heat Treatment Furnace Tube Equipment Revenue Growth 2019-2024 (\$ millions)

Figure 52. South Korea Heat Treatment Furnace Tube Equipment Revenue Growth 2019-2024 (\$ millions)

Figure 53. Southeast Asia Heat Treatment Furnace Tube Equipment Revenue Growth 2019-2024 (\$ millions)

Figure 54. India Heat Treatment Furnace Tube Equipment Revenue Growth 2019-2024 (\$ millions)

Figure 55. Australia Heat Treatment Furnace Tube Equipment Revenue Growth 2019-2024 (\$ millions)

Figure 56. China Taiwan Heat Treatment Furnace Tube Equipment Revenue Growth 2019-2024 (\$ millions)

Figure 57. Europe Heat Treatment Furnace Tube Equipment Sales Market Share by Country in 2023

Figure 58. Europe Heat Treatment Furnace Tube Equipment Revenue Market Share by Country (2019-2024)

Figure 59. Europe Heat Treatment Furnace Tube Equipment Sales Market Share by Type (2019-2024)

Figure 60. Europe Heat Treatment Furnace Tube Equipment Sales Market Share by Application (2019-2024)

Figure 61. Germany Heat Treatment Furnace Tube Equipment Revenue Growth 2019-2024 (\$ millions)

Figure 62. France Heat Treatment Furnace Tube Equipment Revenue Growth 2019-2024 (\$ millions)

Figure 63. UK Heat Treatment Furnace Tube Equipment Revenue Growth 2019-2024 (\$ millions)

Figure 64. Italy Heat Treatment Furnace Tube Equipment Revenue Growth 2019-2024 (\$ millions)



Figure 65. Russia Heat Treatment Furnace Tube Equipment Revenue Growth 2019-2024 (\$ millions)

Figure 66. Middle East & Africa Heat Treatment Furnace Tube Equipment Sales Market Share by Country (2019-2024)

Figure 67. Middle East & Africa Heat Treatment Furnace Tube Equipment Sales Market Share by Type (2019-2024)

Figure 68. Middle East & Africa Heat Treatment Furnace Tube Equipment Sales Market Share by Application (2019-2024)

Figure 69. Egypt Heat Treatment Furnace Tube Equipment Revenue Growth 2019-2024 (\$ millions)

Figure 70. South Africa Heat Treatment Furnace Tube Equipment Revenue Growth 2019-2024 (\$ millions)

Figure 71. Israel Heat Treatment Furnace Tube Equipment Revenue Growth 2019-2024 (\$ millions)

Figure 72. Turkey Heat Treatment Furnace Tube Equipment Revenue Growth 2019-2024 (\$ millions)

Figure 73. GCC Countries Heat Treatment Furnace Tube Equipment Revenue Growth 2019-2024 (\$ millions)

Figure 74. Manufacturing Cost Structure Analysis of Heat Treatment Furnace Tube Equipment in 2023

Figure 75. Manufacturing Process Analysis of Heat Treatment Furnace Tube Equipment

Figure 76. Industry Chain Structure of Heat Treatment Furnace Tube Equipment

Figure 77. Channels of Distribution

Figure 78. Global Heat Treatment Furnace Tube Equipment Sales Market Forecast by Region (2025-2030)

Figure 79. Global Heat Treatment Furnace Tube Equipment Revenue Market Share Forecast by Region (2025-2030)

Figure 80. Global Heat Treatment Furnace Tube Equipment Sales Market Share Forecast by Type (2025-2030)

Figure 81. Global Heat Treatment Furnace Tube Equipment Revenue Market Share Forecast by Type (2025-2030)

Figure 82. Global Heat Treatment Furnace Tube Equipment Sales Market Share Forecast by Application (2025-2030)

Figure 83. Global Heat Treatment Furnace Tube Equipment Revenue Market Share Forecast by Application (2025-2030)



I would like to order

Product name: Global Heat Treatment Furnace Tube Equipment Market Growth 2024-2030

Product link: https://marketpublishers.com/r/G849B64161E2EN.html

Price: US\$ 3,660.00 (Single User License / Electronic Delivery)

If you want to order Corporate License or Hard Copy, please, contact our Customer

Service:

info@marketpublishers.com

Payment

To pay by Credit Card (Visa, MasterCard, American Express, PayPal), please, click button on product page https://marketpublishers.com/r/G849B64161E2EN.html

To pay by Wire Transfer, please, fill in your contact details in the form below:

First name:	
Last name:	
Email:	
Company:	
Address:	
City:	
Zip code:	
Country:	
Tel:	
Fax:	
Your message:	
	**All fields are required
	Custumer signature

Please, note that by ordering from marketpublishers.com you are agreeing to our Terms & Conditions at https://marketpublishers.com/docs/terms.html

To place an order via fax simply print this form, fill in the information below and fax the completed form to +44 20 7900 3970