

Global HD Endoscopic Camera Market Growth 2019-2024

https://marketpublishers.com/r/GF63DB4B676EN.html

Date: May 2019

Pages: 164

Price: US\$ 3,660.00 (Single User License)

ID: GF63DB4B676EN

Abstracts

The report requires updating with new data and is sent in 48 hours after order is placed.

An endoscopy (looking inside) is used in medicine to look inside the body.

According to this study, over the next five years the HD Endoscopic Camera market will register a xx% CAGR in terms of revenue, the global market size will reach US\$ xx million by 2024, from US\$ xx million in 2019. In particular, this report presents the global market share (sales and revenue) of key companies in HD Endoscopic Camera business, shared in Chapter 3.

This report presents a comprehensive overview, market shares, and growth opportunities of HD Endoscopic Camera market by product type, application, key manufacturers and key regions and countries.

This study considers the HD Endoscopic Camera value and volume generated from the sales of the following segments:

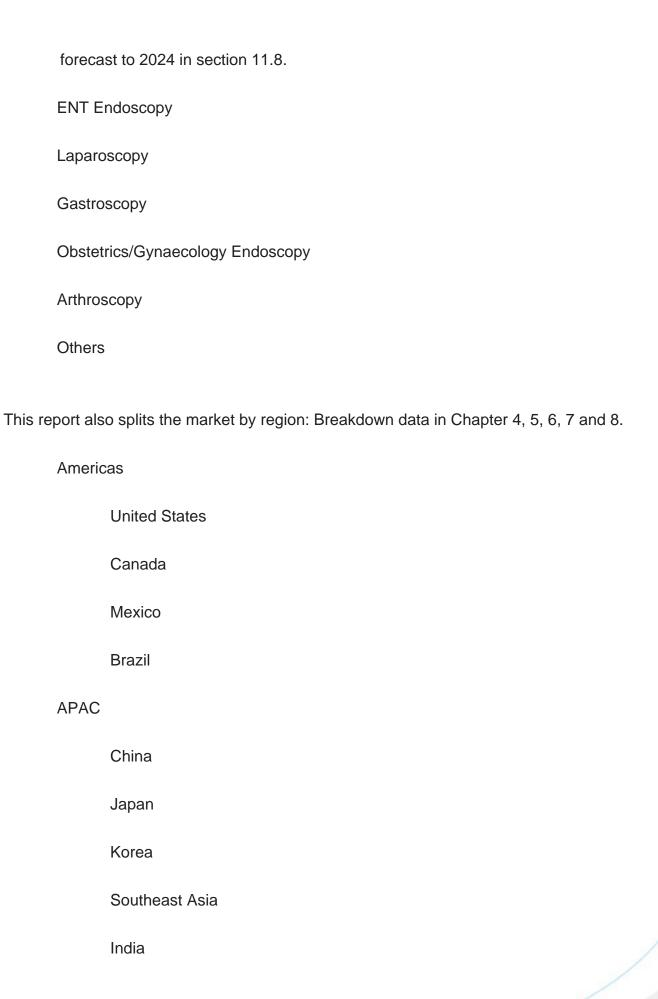
Segmentation by product type: breakdown data from 2014 to 2019, in Section 2.3; and forecast to 2024 in section 11.7.

HD Camera

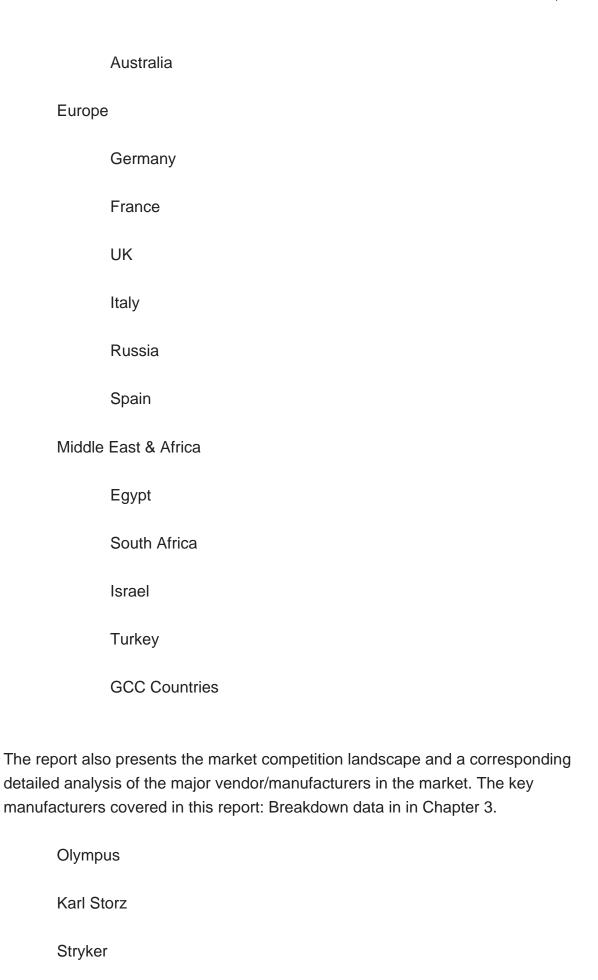
4K Camera

Segmentation by application: breakdown data from 2014 to 2019, in Section 2.4; and

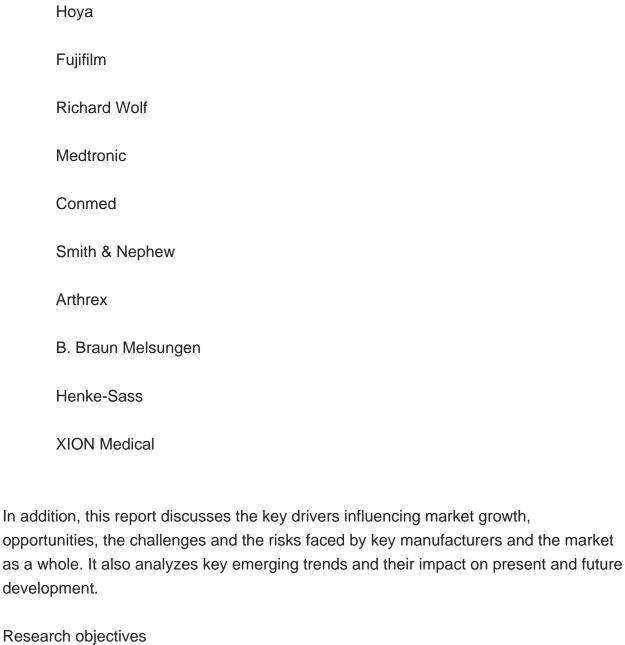












Research objectives

To study and analyze the global HD Endoscopic Camera consumption (value & volume) by key regions/countries, product type and application, history data from 2014 to 2018, and forecast to 2024.

To understand the structure of HD Endoscopic Camera market by identifying its various subsegments.

Focuses on the key global HD Endoscopic Camera manufacturers, to define, describe and analyze the sales volume, value, market share, market competition landscape, SWOT analysis and development plans in next few years.



To analyze the HD Endoscopic Camera with respect to individual growth trends, future prospects, and their contribution to the total market.

To share detailed information about the key factors influencing the growth of the market (growth potential, opportunities, drivers, industry-specific challenges and risks).

To project the consumption of HD Endoscopic Camera submarkets, with respect to key regions (along with their respective key countries).

To analyze competitive developments such as expansions, agreements, new product launches, and acquisitions in the market.

To strategically profile the key players and comprehensively analyze their growth strategies.



Contents

2019-2024 GLOBAL HD ENDOSCOPIC CAMERA CONSUMPTION MARKET REPORT

1 SCOPE OF THE REPORT

- 1.1 Market Introduction
- 1.2 Research Objectives
- 1.3 Years Considered
- 1.4 Market Research Methodology
- 1.5 Economic Indicators
- 1.6 Currency Considered

2 EXECUTIVE SUMMARY

- 2.1 World Market Overview
 - 2.1.1 Global HD Endoscopic Camera Consumption 2014-2024
 - 2.1.2 HD Endoscopic Camera Consumption CAGR by Region
- 2.2 HD Endoscopic Camera Segment by Type
 - 2.2.1 HD Camera
 - 2.2.2 4K Camera
- 2.3 HD Endoscopic Camera Consumption by Type
 - 2.3.1 Global HD Endoscopic Camera Consumption Market Share by Type (2014-2019)
- 2.3.2 Global HD Endoscopic Camera Revenue and Market Share by Type (2014-2019)
- 2.3.3 Global HD Endoscopic Camera Sale Price by Type (2014-2019)
- 2.4 HD Endoscopic Camera Segment by Application
 - 2.4.1 ENT Endoscopy
 - 2.4.2 Laparoscopy
 - 2.4.3 Gastroscopy
 - 2.4.4 Obstetrics/Gynaecology Endoscopy
 - 2.4.5 Arthroscopy
 - 2.4.6 Others
- 2.5 HD Endoscopic Camera Consumption by Application
- 2.5.1 Global HD Endoscopic Camera Consumption Market Share by Application (2014-2019)
- 2.5.2 Global HD Endoscopic Camera Value and Market Share by Application (2014-2019)



2.5.3 Global HD Endoscopic Camera Sale Price by Application (2014-2019)

3 GLOBAL HD ENDOSCOPIC CAMERA BY MANUFACTURERS

- 3.1 Global HD Endoscopic Camera Sales Market Share by Manufacturers
 - 3.1.1 Global HD Endoscopic Camera Sales by Manufacturers (2017-2019)
- 3.1.2 Global HD Endoscopic Camera Sales Market Share by Manufacturers (2017-2019)
- 3.2 Global HD Endoscopic Camera Revenue Market Share by Manufacturers
 - 3.2.1 Global HD Endoscopic Camera Revenue by Manufacturers (2017-2019)
- 3.2.2 Global HD Endoscopic Camera Revenue Market Share by Manufacturers (2017-2019)
- 3.3 Global HD Endoscopic Camera Sale Price by Manufacturers
- 3.4 Global HD Endoscopic Camera Manufacturing Base Distribution, Sales Area, Product Types by Manufacturers
- 3.4.1 Global HD Endoscopic Camera Manufacturing Base Distribution and Sales Area by Manufacturers
 - 3.4.2 Players HD Endoscopic Camera Products Offered
- 3.5 Market Concentration Rate Analysis
 - 3.5.1 Competition Landscape Analysis
 - 3.5.2 Concentration Ratio (CR3, CR5 and CR10) (2017-2019)
- 3.6 New Products and Potential Entrants
- 3.7 Mergers & Acquisitions, Expansion

4 HD ENDOSCOPIC CAMERA BY REGIONS

- 4.1 HD Endoscopic Camera by Regions
 - 4.1.1 Global HD Endoscopic Camera Consumption by Regions
- 4.1.2 Global HD Endoscopic Camera Value by Regions
- 4.2 Americas HD Endoscopic Camera Consumption Growth
- 4.3 APAC HD Endoscopic Camera Consumption Growth
- 4.4 Europe HD Endoscopic Camera Consumption Growth
- 4.5 Middle East & Africa HD Endoscopic Camera Consumption Growth

5 AMERICAS

- 5.1 Americas HD Endoscopic Camera Consumption by Countries
 - 5.1.1 Americas HD Endoscopic Camera Consumption by Countries (2014-2019)
 - 5.1.2 Americas HD Endoscopic Camera Value by Countries (2014-2019)



- 5.2 Americas HD Endoscopic Camera Consumption by Type
- 5.3 Americas HD Endoscopic Camera Consumption by Application
- 5.4 United States
- 5.5 Canada
- 5.6 Mexico
- 5.7 Key Economic Indicators of Few Americas Countries

6 APAC

- 6.1 APAC HD Endoscopic Camera Consumption by Countries
 - 6.1.1 APAC HD Endoscopic Camera Consumption by Countries (2014-2019)
 - 6.1.2 APAC HD Endoscopic Camera Value by Countries (2014-2019)
- 6.2 APAC HD Endoscopic Camera Consumption by Type
- 6.3 APAC HD Endoscopic Camera Consumption by Application
- 6.4 China
- 6.5 Japan
- 6.6 Korea
- 6.7 Southeast Asia
- 6.8 India
- 6.9 Australia
- 6.10 Key Economic Indicators of Few APAC Countries

7 EUROPE

- 7.1 Europe HD Endoscopic Camera by Countries
 - 7.1.1 Europe HD Endoscopic Camera Consumption by Countries (2014-2019)
 - 7.1.2 Europe HD Endoscopic Camera Value by Countries (2014-2019)
- 7.2 Europe HD Endoscopic Camera Consumption by Type
- 7.3 Europe HD Endoscopic Camera Consumption by Application
- 7.4 Germany
- 7.5 France
- 7.6 UK
- 7.7 Italy
- 7.8 Russia
- 7.9 Spain
- 7.10 Key Economic Indicators of Few Europe Countries

8 MIDDLE EAST & AFRICA



- 8.1 Middle East & Africa HD Endoscopic Camera by Countries
- 8.1.1 Middle East & Africa HD Endoscopic Camera Consumption by Countries (2014-2019)
 - 8.1.2 Middle East & Africa HD Endoscopic Camera Value by Countries (2014-2019)
- 8.2 Middle East & Africa HD Endoscopic Camera Consumption by Type
- 8.3 Middle East & Africa HD Endoscopic Camera Consumption by Application
- 8.4 Egypt
- 8.5 South Africa
- 8.6 Israel
- 8.7 Turkey
- 8.8 GCC Countries

9 MARKET DRIVERS, CHALLENGES AND TRENDS

- 9.1 Market Drivers and Impact
 - 9.1.1 Growing Demand from Key Regions
 - 9.1.2 Growing Demand from Key Applications and Potential Industries
- 9.2 Market Challenges and Impact
- 9.3 Market Trends

10 MARKETING, DISTRIBUTORS AND CUSTOMER

- 10.1 Sales Channel
 - 10.1.1 Direct Channels
 - 10.1.2 Indirect Channels
- 10.2 HD Endoscopic Camera Distributors
- 10.3 HD Endoscopic Camera Customer

11 GLOBAL HD ENDOSCOPIC CAMERA MARKET FORECAST

- 11.1 Global HD Endoscopic Camera Consumption Forecast (2019-2024)
- 11.2 Global HD Endoscopic Camera Forecast by Regions
 - 11.2.1 Global HD Endoscopic Camera Forecast by Regions (2019-2024)
 - 11.2.2 Global HD Endoscopic Camera Value Forecast by Regions (2019-2024)
 - 11.2.3 Americas Consumption Forecast
 - 11.2.4 APAC Consumption Forecast
 - 11.2.5 Europe Consumption Forecast
- 11.2.6 Middle East & Africa Consumption Forecast
- 11.3 Americas Forecast by Countries



- 11.3.1 United States Market Forecast
- 11.3.2 Canada Market Forecast
- 11.3.3 Mexico Market Forecast
- 11.3.4 Brazil Market Forecast
- 11.4 APAC Forecast by Countries
 - 11.4.1 China Market Forecast
 - 11.4.2 Japan Market Forecast
 - 11.4.3 Korea Market Forecast
 - 11.4.4 Southeast Asia Market Forecast
 - 11.4.5 India Market Forecast
- 11.4.6 Australia Market Forecast
- 11.5 Europe Forecast by Countries
- 11.5.1 Germany Market Forecast
- 11.5.2 France Market Forecast
- 11.5.3 UK Market Forecast
- 11.5.4 Italy Market Forecast
- 11.5.5 Russia Market Forecast
- 11.5.6 Spain Market Forecast
- 11.6 Middle East & Africa Forecast by Countries
 - 11.6.1 Egypt Market Forecast
 - 11.6.2 South Africa Market Forecast
 - 11.6.3 Israel Market Forecast
 - 11.6.4 Turkey Market Forecast
 - 11.6.5 GCC Countries Market Forecast
- 11.7 Global HD Endoscopic Camera Forecast by Type
- 11.8 Global HD Endoscopic Camera Forecast by Application

12 KEY PLAYERS ANALYSIS

- 12.1 Olympus
 - 12.1.1 Company Details
 - 12.1.2 HD Endoscopic Camera Product Offered
- 12.1.3 Olympus HD Endoscopic Camera Sales, Revenue, Price and Gross Margin (2017-2019)
 - 12.1.4 Main Business Overview
 - 12.1.5 Olympus News
- 12.2 Karl Storz
 - 12.2.1 Company Details
- 12.2.2 HD Endoscopic Camera Product Offered



- 12.2.3 Karl Storz HD Endoscopic Camera Sales, Revenue, Price and Gross Margin (2017-2019)
 - 12.2.4 Main Business Overview
 - 12.2.5 Karl Storz News
- 12.3 Stryker
 - 12.3.1 Company Details
 - 12.3.2 HD Endoscopic Camera Product Offered
- 12.3.3 Stryker HD Endoscopic Camera Sales, Revenue, Price and Gross Margin (2017-2019)
 - 12.3.4 Main Business Overview
 - 12.3.5 Stryker News
- 12.4 Hoya
 - 12.4.1 Company Details
- 12.4.2 HD Endoscopic Camera Product Offered
- 12.4.3 Hoya HD Endoscopic Camera Sales, Revenue, Price and Gross Margin (2017-2019)
- 12.4.4 Main Business Overview
- 12.4.5 Hoya News
- 12.5 Fujifilm
 - 12.5.1 Company Details
 - 12.5.2 HD Endoscopic Camera Product Offered
- 12.5.3 Fujifilm HD Endoscopic Camera Sales, Revenue, Price and Gross Margin (2017-2019)
 - 12.5.4 Main Business Overview
 - 12.5.5 Fujifilm News
- 12.6 Richard Wolf
 - 12.6.1 Company Details
 - 12.6.2 HD Endoscopic Camera Product Offered
- 12.6.3 Richard Wolf HD Endoscopic Camera Sales, Revenue, Price and Gross Margin (2017-2019)
 - 12.6.4 Main Business Overview
 - 12.6.5 Richard Wolf News
- 12.7 Medtronic
 - 12.7.1 Company Details
 - 12.7.2 HD Endoscopic Camera Product Offered
- 12.7.3 Medtronic HD Endoscopic Camera Sales, Revenue, Price and Gross Margin (2017-2019)
 - 12.7.4 Main Business Overview
 - 12.7.5 Medtronic News



- 12.8 Conmed
 - 12.8.1 Company Details
 - 12.8.2 HD Endoscopic Camera Product Offered
- 12.8.3 Conmed HD Endoscopic Camera Sales, Revenue, Price and Gross Margin (2017-2019)
 - 12.8.4 Main Business Overview
 - 12.8.5 Conmed News
- 12.9 Smith & Nephew
 - 12.9.1 Company Details
 - 12.9.2 HD Endoscopic Camera Product Offered
- 12.9.3 Smith & Nephew HD Endoscopic Camera Sales, Revenue, Price and Gross Margin (2017-2019)
 - 12.9.4 Main Business Overview
 - 12.9.5 Smith & Nephew News
- 12.10 Arthrex
 - 12.10.1 Company Details
 - 12.10.2 HD Endoscopic Camera Product Offered
- 12.10.3 Arthrex HD Endoscopic Camera Sales, Revenue, Price and Gross Margin (2017-2019)
 - 12.10.4 Main Business Overview
 - 12.10.5 Arthrex News
- 12.11 B. Braun Melsungen
- 12.12 Henke-Sass
- 12.13 XION Medical

13 RESEARCH FINDINGS AND CONCLUSION



List Of Tables

LIST OF TABLES AND FIGURES

Figure Picture of HD Endoscopic Camera

Table Product Specifications of HD Endoscopic Camera

Figure HD Endoscopic Camera Report Years Considered

Figure Market Research Methodology

Figure Global HD Endoscopic Camera Consumption Growth Rate 2014-2024 (K Units)

Figure Global HD Endoscopic Camera Value Growth Rate 2014-2024 (\$ Millions)

Table HD Endoscopic Camera Consumption CAGR by Region 2014-2024 (\$ Millions)

Figure Product Picture of HD Camera

Table Major Players of HD Camera

Figure Product Picture of 4K Camera

Table Major Players of 4K Camera

Table Global Consumption Sales by Type (2014-2019)

Table Global HD Endoscopic Camera Consumption Market Share by Type (2014-2019)

Figure Global HD Endoscopic Camera Consumption Market Share by Type (2014-2019)

Table Global HD Endoscopic Camera Revenue by Type (2014-2019) (\$ million)

Table Global HD Endoscopic Camera Value Market Share by Type (2014-2019) (\$ Millions)

Figure Global HD Endoscopic Camera Value Market Share by Type (2014-2019)

Table Global HD Endoscopic Camera Sale Price by Type (2014-2019)

Figure HD Endoscopic Camera Consumed in ENT Endoscopy

Figure Global HD Endoscopic Camera Market: ENT Endoscopy (2014-2019) (K Units)

Figure Global HD Endoscopic Camera Market: ENT Endoscopy (2014-2019) (\$ Millions)

Figure HD Endoscopic Camera Consumed in Laparoscopy

Figure Global HD Endoscopic Camera Market: Laparoscopy (2014-2019) (K Units)

Figure Global HD Endoscopic Camera Market: Laparoscopy (2014-2019) (\$ Millions)

Figure HD Endoscopic Camera Consumed in Gastroscopy

Figure Global HD Endoscopic Camera Market: Gastroscopy (2014-2019) (K Units)

Figure Global HD Endoscopic Camera Market: Gastroscopy (2014-2019) (\$ Millions)

Figure HD Endoscopic Camera Consumed in Obstetrics/Gynaecology Endoscopy

Figure Global HD Endoscopic Camera Market: Obstetrics/Gynaecology Endoscopy (2014-2019) (K Units)

Figure Global HD Endoscopic Camera Market: Obstetrics/Gynaecology Endoscopy (2014-2019) (\$ Millions)

Figure HD Endoscopic Camera Consumed in Arthroscopy



Figure Global HD Endoscopic Camera Market: Arthroscopy (2014-2019) (K Units)

Figure Global HD Endoscopic Camera Market: Arthroscopy (2014-2019) (\$ Millions)

Figure HD Endoscopic Camera Consumed in Others

Table Global Consumption Sales by Application (2014-2019)

Table Global HD Endoscopic Camera Consumption Market Share by Application (2014-2019)

Figure Global HD Endoscopic Camera Consumption Market Share by Application (2014-2019)

Table Global HD Endoscopic Camera Value by Application (2014-2019)

Table Global HD Endoscopic Camera Value Market Share by Application (2014-2019)

Figure Global HD Endoscopic Camera Value Market Share by Application (2014-2019)

Table Global HD Endoscopic Camera Sale Price by Application (2014-2019)

Table Global HD Endoscopic Camera Sales by Manufacturers (2017-2019) (K Units)

Table Global HD Endoscopic Camera Sales Market Share by Manufacturers (2017-2019)

Figure Global HD Endoscopic Camera Sales Market Share by Manufacturers in 2017 Figure Global HD Endoscopic Camera Sales Market Share by Manufacturers in 2018 Table Global HD Endoscopic Camera Revenue by Manufacturers (2017-2019) (\$ Millions)

Table Global HD Endoscopic Camera Revenue Market Share by Manufacturers (2017-2019)

Figure Global HD Endoscopic Camera Revenue Market Share by Manufacturers in 2017

Figure Global HD Endoscopic Camera Revenue Market Share by Manufacturers in 2018

Table Global HD Endoscopic Camera Sale Price by Manufacturers (2017-2019)

Figure Global HD Endoscopic Camera Sale Price by Manufacturers in 2018

Table Global HD Endoscopic Camera Manufacturing Base Distribution and Sales Area by Manufacturers

Table Players HD Endoscopic Camera Products Offered

Table HD Endoscopic Camera Concentration Ratio (CR3, CR5 and CR10) (2017-2019)

Table Global HD Endoscopic Camera Consumption by Regions 2014-2019 (K Units)

Table Global HD Endoscopic Camera Consumption Market Share by Regions 2014-2019

Figure Global HD Endoscopic Camera Consumption Market Share by Regions 2014-2019

Table Global HD Endoscopic Camera Value by Regions 2014-2019 (\$ Millions)

Table Global HD Endoscopic Camera Value Market Share by Regions 2014-2019

Figure Global HD Endoscopic Camera Value Market Share by Regions 2014-2019



Figure Americas HD Endoscopic Camera Consumption 2014-2019 (K Units)

Figure Americas HD Endoscopic Camera Value 2014-2019 (\$ Millions)

Figure APAC HD Endoscopic Camera Consumption 2014-2019 (K Units)

Figure APAC HD Endoscopic Camera Value 2014-2019 (\$ Millions)

Figure Europe HD Endoscopic Camera Consumption 2014-2019 (K Units)

Figure Europe HD Endoscopic Camera Value 2014-2019 (\$ Millions)

Figure Middle East & Africa HD Endoscopic Camera Consumption 2014-2019 (K Units)

Figure Middle East & Africa HD Endoscopic Camera Value 2014-2019 (\$ Millions)

Table Americas HD Endoscopic Camera Consumption by Countries (2014-2019) (K Units)

Table Americas HD Endoscopic Camera Consumption Market Share by Countries (2014-2019)

Figure Americas HD Endoscopic Camera Consumption Market Share by Countries in 2018

Table Americas HD Endoscopic Camera Value by Countries (2014-2019) (\$ Millions)

Table Americas HD Endoscopic Camera Value Market Share by Countries (2014-2019)

Figure Americas HD Endoscopic Camera Value Market Share by Countries in 2018

Table Americas HD Endoscopic Camera Consumption by Type (2014-2019) (K Units)

Table Americas HD Endoscopic Camera Consumption Market Share by Type (2014-2019)

Figure Americas HD Endoscopic Camera Consumption Market Share by Type in 2018 Table Americas HD Endoscopic Camera Consumption by Application (2014-2019) (K Units)

Table Americas HD Endoscopic Camera Consumption Market Share by Application (2014-2019)

Figure Americas HD Endoscopic Camera Consumption Market Share by Application in 2018

Figure United States HD Endoscopic Camera Consumption Growth 2014-2019 (K Units)

Figure United States HD Endoscopic Camera Value Growth 2014-2019 (\$ Millions)

Figure Canada HD Endoscopic Camera Consumption Growth 2014-2019 (K Units)

Figure Canada HD Endoscopic Camera Value Growth 2014-2019 (\$ Millions)

Figure Mexico HD Endoscopic Camera Consumption Growth 2014-2019 (K Units)

Figure Mexico HD Endoscopic Camera Value Growth 2014-2019 (\$ Millions)

Table APAC HD Endoscopic Camera Consumption by Countries (2014-2019) (K Units)

Table APAC HD Endoscopic Camera Consumption Market Share by Countries (2014-2019)

Figure APAC HD Endoscopic Camera Consumption Market Share by Countries in 2018 Table APAC HD Endoscopic Camera Value by Countries (2014-2019) (\$ Millions)



Table APAC HD Endoscopic Camera Value Market Share by Countries (2014-2019) Figure APAC HD Endoscopic Camera Value Market Share by Countries in 2018 Table APAC HD Endoscopic Camera Consumption by Type (2014-2019) (K Units) Table APAC HD Endoscopic Camera Consumption Market Share by Type (2014-2019) Figure APAC HD Endoscopic Camera Consumption Market Share by Type in 2018 Table APAC HD Endoscopic Camera Consumption by Application (2014-2019) (K Units)

Table APAC HD Endoscopic Camera Consumption Market Share by Application (2014-2019)

Figure APAC HD Endoscopic Camera Consumption Market Share by Application in 2018

Figure China HD Endoscopic Camera Consumption Growth 2014-2019 (K Units)

Figure China HD Endoscopic Camera Value Growth 2014-2019 (\$ Millions)

Figure Japan HD Endoscopic Camera Consumption Growth 2014-2019 (K Units)

Figure Japan HD Endoscopic Camera Value Growth 2014-2019 (\$ Millions)

Figure Korea HD Endoscopic Camera Consumption Growth 2014-2019 (K Units)

Figure Korea HD Endoscopic Camera Value Growth 2014-2019 (\$ Millions)

Figure Southeast Asia HD Endoscopic Camera Consumption Growth 2014-2019 (K Units)

Figure Southeast Asia HD Endoscopic Camera Value Growth 2014-2019 (\$ Millions)

Figure India HD Endoscopic Camera Consumption Growth 2014-2019 (K Units)

Figure India HD Endoscopic Camera Value Growth 2014-2019 (\$ Millions)

Figure Australia HD Endoscopic Camera Consumption Growth 2014-2019 (K Units)

Figure Australia HD Endoscopic Camera Value Growth 2014-2019 (\$ Millions)

Table Europe HD Endoscopic Camera Consumption by Countries (2014-2019) (K Units)

Table Europe HD Endoscopic Camera Consumption Market Share by Countries (2014-2019)

Figure Europe HD Endoscopic Camera Consumption Market Share by Countries in 2018

Table Europe HD Endoscopic Camera Value by Countries (2014-2019) (\$ Millions)

Table Europe HD Endoscopic Camera Value Market Share by Countries (2014-2019)

Figure Europe HD Endoscopic Camera Value Market Share by Countries in 2018

Table Europe HD Endoscopic Camera Consumption by Type (2014-2019) (K Units)

Table Europe HD Endoscopic Camera Consumption Market Share by Type (2014-2019)

Figure Europe HD Endoscopic Camera Consumption Market Share by Type in 2018 Table Europe HD Endoscopic Camera Consumption by Application (2014-2019) (K Units)

Table Europe HD Endoscopic Camera Consumption Market Share by Application



(2014-2019)

Figure Europe HD Endoscopic Camera Consumption Market Share by Application in 2018

Figure Germany HD Endoscopic Camera Consumption Growth 2014-2019 (K Units)

Figure Germany HD Endoscopic Camera Value Growth 2014-2019 (\$ Millions)

Figure France HD Endoscopic Camera Consumption Growth 2014-2019 (K Units)

Figure France HD Endoscopic Camera Value Growth 2014-2019 (\$ Millions)

Figure UK HD Endoscopic Camera Consumption Growth 2014-2019 (K Units)

Figure UK HD Endoscopic Camera Value Growth 2014-2019 (\$ Millions)

Figure Italy HD Endoscopic Camera Consumption Growth 2014-2019 (K Units)

Figure Italy HD Endoscopic Camera Value Growth 2014-2019 (\$ Millions)

Figure Russia HD Endoscopic Camera Consumption Growth 2014-2019 (K Units)

Figure Russia HD Endoscopic Camera Value Growth 2014-2019 (\$ Millions)

Figure Spain HD Endoscopic Camera Consumption Growth 2014-2019 (K Units)

Figure Spain HD Endoscopic Camera Value Growth 2014-2019 (\$ Millions)

Table Middle East & Africa HD Endoscopic Camera Consumption by Countries (2014-2019) (K Units)

Table Middle East & Africa HD Endoscopic Camera Consumption Market Share by Countries (2014-2019)

Figure Middle East & Africa HD Endoscopic Camera Consumption Market Share by Countries in 2018

Table Middle East & Africa HD Endoscopic Camera Value by Countries (2014-2019) (\$ Millions)

Table Middle East & Africa HD Endoscopic Camera Value Market Share by Countries (2014-2019)

Figure Middle East & Africa HD Endoscopic Camera Value Market Share by Countries in 2018

Table Middle East & Africa HD Endoscopic Camera Consumption by Type (2014-2019) (K Units)

Table Middle East & Africa HD Endoscopic Camera Consumption Market Share by Type (2014-2019)

Figure Middle East & Africa HD Endoscopic Camera Consumption Market Share by Type in 2018

Table Middle East & Africa HD Endoscopic Camera Consumption by Application (2014-2019) (K Units)

Table Middle East & Africa HD Endoscopic Camera Consumption Market Share by Application (2014-2019)

Figure Middle East & Africa HD Endoscopic Camera Consumption Market Share by Application in 2018



Figure Egypt HD Endoscopic Camera Consumption Growth 2014-2019 (K Units)

Figure Egypt HD Endoscopic Camera Value Growth 2014-2019 (\$ Millions)

Figure South Africa HD Endoscopic Camera Consumption Growth 2014-2019 (K Units)

Figure South Africa HD Endoscopic Camera Value Growth 2014-2019 (\$ Millions)

Figure Israel HD Endoscopic Camera Consumption Growth 2014-2019 (K Units)

Figure Israel HD Endoscopic Camera Value Growth 2014-2019 (\$ Millions)

Figure Turkey HD Endoscopic Camera Consumption Growth 2014-2019 (K Units)

Figure Turkey HD Endoscopic Camera Value Growth 2014-2019 (\$ Millions)

Figure GCC Countries HD Endoscopic Camera Consumption Growth 2014-2019 (K Units)

Figure GCC Countries HD Endoscopic Camera Value Growth 2014-2019 (\$ Millions)

Table HD Endoscopic Camera Distributors List

Table HD Endoscopic Camera Customer List

Figure Global HD Endoscopic Camera Consumption Growth Rate Forecast (2019-2024) (K Units)

Figure Global HD Endoscopic Camera Value Growth Rate Forecast (2019-2024) (\$ Millions)

Table Global HD Endoscopic Camera Consumption Forecast by Countries (2019-2024) (K Units)

Table Global HD Endoscopic Camera Consumption Market Forecast by Regions Table Global HD Endoscopic Camera Value Forecast by Countries (2019-2024) (\$ Millions)

Table Global HD Endoscopic Camera Value Market Share Forecast by Regions

Figure Americas HD Endoscopic Camera Consumption 2019-2024 (K Units)

Figure Americas HD Endoscopic Camera Value 2019-2024 (\$ Millions)

Figure APAC HD Endoscopic Camera Consumption 2019-2024 (K Units)

Figure APAC HD Endoscopic Camera Value 2019-2024 (\$ Millions)

Figure Europe HD Endoscopic Camera Consumption 2019-2024 (K Units)

Figure Europe HD Endoscopic Camera Value 2019-2024 (\$ Millions)

Figure Middle East & Africa HD Endoscopic Camera Consumption 2019-2024 (K Units)

Figure Middle East & Africa HD Endoscopic Camera Value 2019-2024 (\$ Millions)

Figure United States HD Endoscopic Camera Consumption 2019-2024 (K Units)

Figure United States HD Endoscopic Camera Value 2019-2024 (\$ Millions)

Figure Canada HD Endoscopic Camera Consumption 2019-2024 (K Units)

Figure Canada HD Endoscopic Camera Value 2019-2024 (\$ Millions)

Figure Mexico HD Endoscopic Camera Consumption 2019-2024 (K Units)

Figure Mexico HD Endoscopic Camera Value 2019-2024 (\$ Millions)

Figure Brazil HD Endoscopic Camera Consumption 2019-2024 (K Units)

Figure Brazil HD Endoscopic Camera Value 2019-2024 (\$ Millions)



Figure China HD Endoscopic Camera Consumption 2019-2024 (K Units)

Figure China HD Endoscopic Camera Value 2019-2024 (\$ Millions)

Figure Japan HD Endoscopic Camera Consumption 2019-2024 (K Units)

Figure Japan HD Endoscopic Camera Value 2019-2024 (\$ Millions)

Figure Korea HD Endoscopic Camera Consumption 2019-2024 (K Units)

Figure Korea HD Endoscopic Camera Value 2019-2024 (\$ Millions)

Figure Southeast Asia HD Endoscopic Camera Consumption 2019-2024 (K Units)

Figure Southeast Asia HD Endoscopic Camera Value 2019-2024 (\$ Millions)

Figure India HD Endoscopic Camera Consumption 2019-2024 (K Units)

Figure India HD Endoscopic Camera Value 2019-2024 (\$ Millions)

Figure Australia HD Endoscopic Camera Consumption 2019-2024 (K Units)

Figure Australia HD Endoscopic Camera Value 2019-2024 (\$ Millions)

Figure Germany HD Endoscopic Camera Consumption 2019-2024 (K Units)

Figure Germany HD Endoscopic Camera Value 2019-2024 (\$ Millions)

Figure France HD Endoscopic Camera Consumption 2019-2024 (K Units)

Figure France HD Endoscopic Camera Value 2019-2024 (\$ Millions)

Figure UK HD Endoscopic Camera Consumption 2019-2024 (K Units)

Figure UK HD Endoscopic Camera Value 2019-2024 (\$ Millions)

Figure Italy HD Endoscopic Camera Consumption 2019-2024 (K Units)

Figure Italy HD Endoscopic Camera Value 2019-2024 (\$ Millions)

Figure Russia HD Endoscopic Camera Consumption 2019-2024 (K Units)

Figure Russia HD Endoscopic Camera Value 2019-2024 (\$ Millions)

Figure Spain HD Endoscopic Camera Consumption 2019-2024 (K Units)

Figure Spain HD Endoscopic Camera Value 2019-2024 (\$ Millions)

Figure Egypt HD Endoscopic Camera Consumption 2019-2024 (K Units)

Figure Egypt HD Endoscopic Camera Value 2019-2024 (\$ Millions)

Figure South Africa HD Endoscopic Camera Consumption 2019-2024 (K Units)

Figure South Africa HD Endoscopic Camera Value 2019-2024 (\$ Millions)

Figure Israel HD Endoscopic Camera Consumption 2019-2024 (K Units)

Figure Israel HD Endoscopic Camera Value 2019-2024 (\$ Millions)

Figure Turkey HD Endoscopic Camera Consumption 2019-2024 (K Units)

Figure Turkey HD Endoscopic Camera Value 2019-2024 (\$ Millions)

Figure GCC Countries HD Endoscopic Camera Consumption 2019-2024 (K Units)

Figure GCC Countries HD Endoscopic Camera Value 2019-2024 (\$ Millions)

Table Global HD Endoscopic Camera Consumption Forecast by Type (2019-2024) (K Units)

Table Global HD Endoscopic Camera Consumption Market Share Forecast by Type (2019-2024)

Table Global HD Endoscopic Camera Value Forecast by Type (2019-2024) (\$ Millions)



Table Global HD Endoscopic Camera Value Market Share Forecast by Type (2019-2024)

Table Global HD Endoscopic Camera Consumption Forecast by Application (2019-2024) (K Units)

Table Global HD Endoscopic Camera Consumption Market Share Forecast by Application (2019-2024)

Table Global HD Endoscopic Camera Value Forecast by Application (2019-2024) (\$ Millions)

Table Global HD Endoscopic Camera Value Market Share Forecast by Application (2019-2024)

Table Olympus Basic Information, Manufacturing Base, Sales Area and Its Competitors Table Olympus HD Endoscopic Camera Sales, Revenue, Price and Gross Margin (2017-2019)

Figure Olympus HD Endoscopic Camera Market Share (2017-2019)

Table Karl Storz Basic Information, Manufacturing Base, Sales Area and Its Competitors

Table Karl Storz HD Endoscopic Camera Sales, Revenue, Price and Gross Margin (2017-2019)

Figure Karl Storz HD Endoscopic Camera Market Share (2017-2019)

Table Stryker Basic Information, Manufacturing Base, Sales Area and Its Competitors Table Stryker HD Endoscopic Camera Sales, Revenue, Price and Gross Margin (2017-2019)

Figure Stryker HD Endoscopic Camera Market Share (2017-2019)

Table Hoya Basic Information, Manufacturing Base, Sales Area and Its Competitors Table Hoya HD Endoscopic Camera Sales, Revenue, Price and Gross Margin (2017-2019)

Figure Hoya HD Endoscopic Camera Market Share (2017-2019)

Table Fujifilm Basic Information, Manufacturing Base, Sales Area and Its Competitors Table Fujifilm HD Endoscopic Camera Sales, Revenue, Price and Gross Margin (2017-2019)

Figure Fujifilm HD Endoscopic Camera Market Share (2017-2019)

Table Richard Wolf Basic Information, Manufacturing Base, Sales Area and Its Competitors

Table Richard Wolf HD Endoscopic Camera Sales, Revenue, Price and Gross Margin (2017-2019)

Figure Richard Wolf HD Endoscopic Camera Market Share (2017-2019)

Table Medtronic Basic Information, Manufacturing Base, Sales Area and Its Competitors

Table Medtronic HD Endoscopic Camera Sales, Revenue, Price and Gross Margin



(2017-2019)

Figure Medtronic HD Endoscopic Camera Market Share (2017-2019)

Table Conmed Basic Information, Manufacturing Base, Sales Area and Its Competitors Table Conmed HD Endoscopic Camera Sales, Revenue, Price and Gross Margin (2017-2019)

Figure Conmed HD Endoscopic Camera Market Share (2017-2019)

Table Smith & Nephew Basic Information, Manufacturing Base, Sales Area and Its Competitors

Table Smith & Nephew HD Endoscopic Camera Sales, Revenue, Price and Gross Margin (2017-2019)

Figure Smith & Nephew HD Endoscopic Camera Market Share (2017-2019)

Table Arthrex Basic Information, Manufacturing Base, Sales Area and Its Competitors Table Arthrex HD Endoscopic Camera Sales, Revenue, Price and Gross Margin (2017-2019)

Figure Arthrex HD Endoscopic Camera Market Share (2017-2019)

Table B. Braun Melsungen Basic Information, Manufacturing Base, Sales Area and Its Competitors

Table Henke-Sass Basic Information, Manufacturing Base, Sales Area and Its Competitors

Table XION Medical Basic Information, Manufacturing Base, Sales Area and Its Competitors



I would like to order

Product name: Global HD Endoscopic Camera Market Growth 2019-2024

Product link: https://marketpublishers.com/r/GF63DB4B676EN.html

Price: US\$ 3,660.00 (Single User License / Electronic Delivery)

If you want to order Corporate License or Hard Copy, please, contact our Customer

Service:

info@marketpublishers.com

Payment

To pay by Credit Card (Visa, MasterCard, American Express, PayPal), please, click button on product page https://marketpublishers.com/r/GF63DB4B676EN.html

To pay by Wire Transfer, please, fill in your contact details in the form below:

First name:	
Last name:	
Email:	
Company:	
Address:	
City:	
Zip code:	
Country:	
Tel:	
Fax:	
Your message:	
	**All fields are required
	Custumer signature

Please, note that by ordering from marketpublishers.com you are agreeing to our Terms & Conditions at https://marketpublishers.com/docs/terms.html

To place an order via fax simply print this form, fill in the information below and fax the completed form to +44 20 7900 3970