

Global Hard Water Stain Remover Market Growth 2023-2029

https://marketpublishers.com/r/GC5D8A64983DEN.html

Date: November 2023

Pages: 120

Price: US\$ 3,660.00 (Single User License)

ID: GC5D8A64983DEN

Abstracts

The report requires updating with new data and is sent in 48 hours after order is placed.

According to our LPI (LP Information) latest study, the global Hard Water Stain Remover market size was valued at US\$ million in 2022. With growing demand in downstream market, the Hard Water Stain Remover is forecast to a readjusted size of US\$ million by 2029 with a CAGR of % during review period.

The research report highlights the growth potential of the global Hard Water Stain Remover market. Hard Water Stain Remover are expected to show stable growth in the future market. However, product differentiation, reducing costs, and supply chain optimization remain crucial for the widespread adoption of Hard Water Stain Remover. Market players need to invest in research and development, forge strategic partnerships, and align their offerings with evolving consumer preferences to capitalize on the immense opportunities presented by the Hard Water Stain Remover market.

Key Features:

The report on Hard Water Stain Remover market reflects various aspects and provide valuable insights into the industry.

Market Size and Growth: The research report provide an overview of the current size and growth of the Hard Water Stain Remover market. It may include historical data, market segmentation by Type (e.g., Spray Type, Non-spray Type), and regional breakdowns.

Market Drivers and Challenges: The report can identify and analyse the factors driving



the growth of the Hard Water Stain Remover market, such as government regulations, environmental concerns, technological advancements, and changing consumer preferences. It can also highlight the challenges faced by the industry, including infrastructure limitations, range anxiety, and high upfront costs.

Competitive Landscape: The research report provides analysis of the competitive landscape within the Hard Water Stain Remover market. It includes profiles of key players, their market share, strategies, and product offerings. The report can also highlight emerging players and their potential impact on the market.

Technological Developments: The research report can delve into the latest technological developments in the Hard Water Stain Remover industry. This include advancements in Hard Water Stain Remover technology, Hard Water Stain Remover new entrants, Hard Water Stain Remover new investment, and other innovations that are shaping the future of Hard Water Stain Remover.

Downstream Procumbent Preference: The report can shed light on customer procumbent behaviour and adoption trends in the Hard Water Stain Remover market. It includes factors influencing customer 'purchasing decisions, preferences for Hard Water Stain Remover product.

Government Policies and Incentives: The research report analyse the impact of government policies and incentives on the Hard Water Stain Remover market. This may include an assessment of regulatory frameworks, subsidies, tax incentives, and other measures aimed at promoting Hard Water Stain Remover market. The report also evaluates the effectiveness of these policies in driving market growth.

Environmental Impact and Sustainability: The research report assess the environmental impact and sustainability aspects of the Hard Water Stain Remover market.

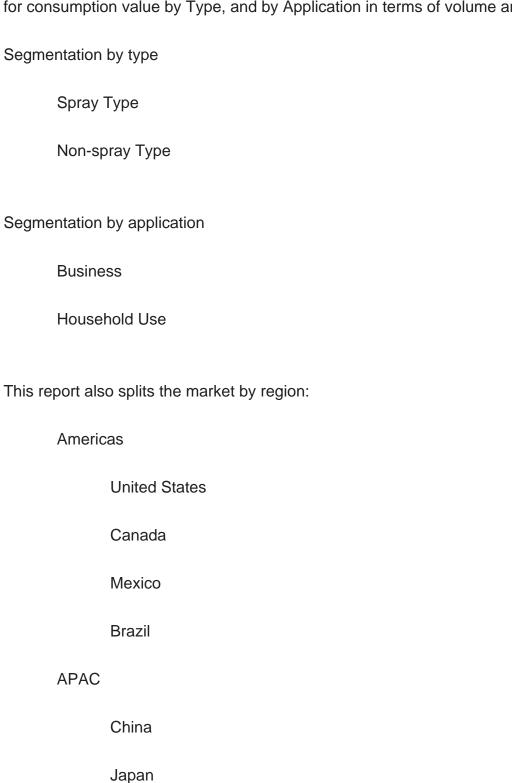
Market Forecasts and Future Outlook: Based on the analysis conducted, the research report provide market forecasts and outlook for the Hard Water Stain Remover industry. This includes projections of market size, growth rates, regional trends, and predictions on technological advancements and policy developments.

Recommendations and Opportunities: The report conclude with recommendations for industry stakeholders, policymakers, and investors. It highlights potential opportunities for market players to capitalize on emerging trends, overcome challenges, and contribute to the growth and development of the Hard Water Stain Remover market.

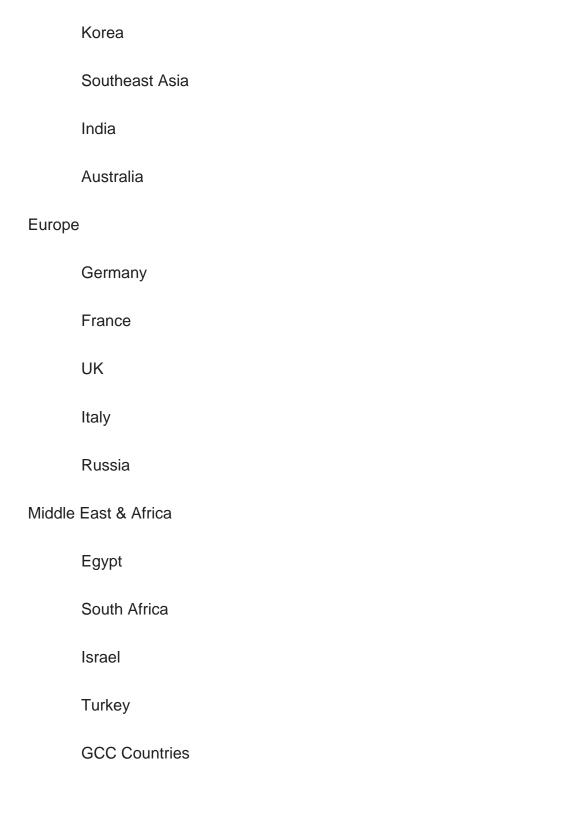


Market Segmentation:

Hard Water Stain Remover market is split by Type and by Application. For the period 2018-2029, the growth among segments provides accurate calculations and forecasts for consumption value by Type, and by Application in terms of volume and value.



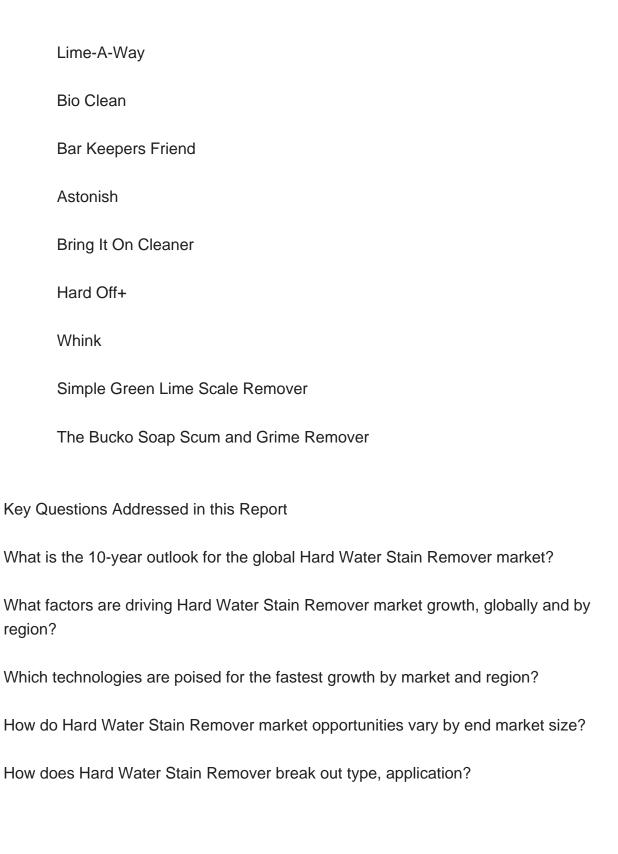




The below companies that are profiled have been selected based on inputs gathered from primary experts and analyzing the company's coverage, product portfolio, its market penetration.

CLR (Calcium Lime Rust)







Contents

1 SCOPE OF THE REPORT

- 1.1 Market Introduction
- 1.2 Years Considered
- 1.3 Research Objectives
- 1.4 Market Research Methodology
- 1.5 Research Process and Data Source
- 1.6 Economic Indicators
- 1.7 Currency Considered
- 1.8 Market Estimation Caveats

2 EXECUTIVE SUMMARY

- 2.1 World Market Overview
 - 2.1.1 Global Hard Water Stain Remover Annual Sales 2018-2029
- 2.1.2 World Current & Future Analysis for Hard Water Stain Remover by Geographic Region, 2018, 2022 & 2029
- 2.1.3 World Current & Future Analysis for Hard Water Stain Remover by Country/Region, 2018, 2022 & 2029
- 2.2 Hard Water Stain Remover Segment by Type
 - 2.2.1 Spray Type
 - 2.2.2 Non-spray Type
- 2.3 Hard Water Stain Remover Sales by Type
 - 2.3.1 Global Hard Water Stain Remover Sales Market Share by Type (2018-2023)
- 2.3.2 Global Hard Water Stain Remover Revenue and Market Share by Type (2018-2023)
 - 2.3.3 Global Hard Water Stain Remover Sale Price by Type (2018-2023)
- 2.4 Hard Water Stain Remover Segment by Application
 - 2.4.1 Business
 - 2.4.2 Household Use
- 2.5 Hard Water Stain Remover Sales by Application
- 2.5.1 Global Hard Water Stain Remover Sale Market Share by Application (2018-2023)
- 2.5.2 Global Hard Water Stain Remover Revenue and Market Share by Application (2018-2023)
- 2.5.3 Global Hard Water Stain Remover Sale Price by Application (2018-2023)



3 GLOBAL HARD WATER STAIN REMOVER BY COMPANY

- 3.1 Global Hard Water Stain Remover Breakdown Data by Company
 - 3.1.1 Global Hard Water Stain Remover Annual Sales by Company (2018-2023)
 - 3.1.2 Global Hard Water Stain Remover Sales Market Share by Company (2018-2023)
- 3.2 Global Hard Water Stain Remover Annual Revenue by Company (2018-2023)
 - 3.2.1 Global Hard Water Stain Remover Revenue by Company (2018-2023)
- 3.2.2 Global Hard Water Stain Remover Revenue Market Share by Company (2018-2023)
- 3.3 Global Hard Water Stain Remover Sale Price by Company
- 3.4 Key Manufacturers Hard Water Stain Remover Producing Area Distribution, Sales Area, Product Type
 - 3.4.1 Key Manufacturers Hard Water Stain Remover Product Location Distribution
- 3.4.2 Players Hard Water Stain Remover Products Offered
- 3.5 Market Concentration Rate Analysis
 - 3.5.1 Competition Landscape Analysis
 - 3.5.2 Concentration Ratio (CR3, CR5 and CR10) & (2018-2023)
- 3.6 New Products and Potential Entrants
- 3.7 Mergers & Acquisitions, Expansion

4 WORLD HISTORIC REVIEW FOR HARD WATER STAIN REMOVER BY GEOGRAPHIC REGION

- 4.1 World Historic Hard Water Stain Remover Market Size by Geographic Region (2018-2023)
- 4.1.1 Global Hard Water Stain Remover Annual Sales by Geographic Region (2018-2023)
- 4.1.2 Global Hard Water Stain Remover Annual Revenue by Geographic Region (2018-2023)
- 4.2 World Historic Hard Water Stain Remover Market Size by Country/Region (2018-2023)
 - 4.2.1 Global Hard Water Stain Remover Annual Sales by Country/Region (2018-2023)
- 4.2.2 Global Hard Water Stain Remover Annual Revenue by Country/Region (2018-2023)
- 4.3 Americas Hard Water Stain Remover Sales Growth
- 4.4 APAC Hard Water Stain Remover Sales Growth
- 4.5 Europe Hard Water Stain Remover Sales Growth
- 4.6 Middle East & Africa Hard Water Stain Remover Sales Growth



5 AMERICAS

- 5.1 Americas Hard Water Stain Remover Sales by Country
 - 5.1.1 Americas Hard Water Stain Remover Sales by Country (2018-2023)
 - 5.1.2 Americas Hard Water Stain Remover Revenue by Country (2018-2023)
- 5.2 Americas Hard Water Stain Remover Sales by Type
- 5.3 Americas Hard Water Stain Remover Sales by Application
- 5.4 United States
- 5.5 Canada
- 5.6 Mexico
- 5.7 Brazil

6 APAC

- 6.1 APAC Hard Water Stain Remover Sales by Region
 - 6.1.1 APAC Hard Water Stain Remover Sales by Region (2018-2023)
 - 6.1.2 APAC Hard Water Stain Remover Revenue by Region (2018-2023)
- 6.2 APAC Hard Water Stain Remover Sales by Type
- 6.3 APAC Hard Water Stain Remover Sales by Application
- 6.4 China
- 6.5 Japan
- 6.6 South Korea
- 6.7 Southeast Asia
- 6.8 India
- 6.9 Australia
- 6.10 China Taiwan

7 EUROPE

- 7.1 Europe Hard Water Stain Remover by Country
 - 7.1.1 Europe Hard Water Stain Remover Sales by Country (2018-2023)
 - 7.1.2 Europe Hard Water Stain Remover Revenue by Country (2018-2023)
- 7.2 Europe Hard Water Stain Remover Sales by Type
- 7.3 Europe Hard Water Stain Remover Sales by Application
- 7.4 Germany
- 7.5 France
- 7.6 UK
- 7.7 Italy
- 7.8 Russia



8 MIDDLE EAST & AFRICA

- 8.1 Middle East & Africa Hard Water Stain Remover by Country
 - 8.1.1 Middle East & Africa Hard Water Stain Remover Sales by Country (2018-2023)
- 8.1.2 Middle East & Africa Hard Water Stain Remover Revenue by Country (2018-2023)
- 8.2 Middle East & Africa Hard Water Stain Remover Sales by Type
- 8.3 Middle East & Africa Hard Water Stain Remover Sales by Application
- 8.4 Egypt
- 8.5 South Africa
- 8.6 Israel
- 8.7 Turkey
- 8.8 GCC Countries

9 MARKET DRIVERS, CHALLENGES AND TRENDS

- 9.1 Market Drivers & Growth Opportunities
- 9.2 Market Challenges & Risks
- 9.3 Industry Trends

10 MANUFACTURING COST STRUCTURE ANALYSIS

- 10.1 Raw Material and Suppliers
- 10.2 Manufacturing Cost Structure Analysis of Hard Water Stain Remover
- 10.3 Manufacturing Process Analysis of Hard Water Stain Remover
- 10.4 Industry Chain Structure of Hard Water Stain Remover

11 MARKETING, DISTRIBUTORS AND CUSTOMER

- 11.1 Sales Channel
 - 11.1.1 Direct Channels
 - 11.1.2 Indirect Channels
- 11.2 Hard Water Stain Remover Distributors
- 11.3 Hard Water Stain Remover Customer

12 WORLD FORECAST REVIEW FOR HARD WATER STAIN REMOVER BY GEOGRAPHIC REGION



- 12.1 Global Hard Water Stain Remover Market Size Forecast by Region
 - 12.1.1 Global Hard Water Stain Remover Forecast by Region (2024-2029)
- 12.1.2 Global Hard Water Stain Remover Annual Revenue Forecast by Region (2024-2029)
- 12.2 Americas Forecast by Country
- 12.3 APAC Forecast by Region
- 12.4 Europe Forecast by Country
- 12.5 Middle East & Africa Forecast by Country
- 12.6 Global Hard Water Stain Remover Forecast by Type
- 12.7 Global Hard Water Stain Remover Forecast by Application

13 KEY PLAYERS ANALYSIS

- 13.1 CLR (Calcium Lime Rust)
 - 13.1.1 CLR (Calcium Lime Rust) Company Information
- 13.1.2 CLR (Calcium Lime Rust) Hard Water Stain Remover Product Portfolios and Specifications
- 13.1.3 CLR (Calcium Lime Rust) Hard Water Stain Remover Sales, Revenue, Price and Gross Margin (2018-2023)
 - 13.1.4 CLR (Calcium Lime Rust) Main Business Overview
 - 13.1.5 CLR (Calcium Lime Rust) Latest Developments
- 13.2 Lime-A-Way
 - 13.2.1 Lime-A-Way Company Information
 - 13.2.2 Lime-A-Way Hard Water Stain Remover Product Portfolios and Specifications
- 13.2.3 Lime-A-Way Hard Water Stain Remover Sales, Revenue, Price and Gross Margin (2018-2023)
 - 13.2.4 Lime-A-Way Main Business Overview
 - 13.2.5 Lime-A-Way Latest Developments
- 13.3 Bio Clean
 - 13.3.1 Bio Clean Company Information
- 13.3.2 Bio Clean Hard Water Stain Remover Product Portfolios and Specifications
- 13.3.3 Bio Clean Hard Water Stain Remover Sales, Revenue, Price and Gross Margin (2018-2023)
 - 13.3.4 Bio Clean Main Business Overview
 - 13.3.5 Bio Clean Latest Developments
- 13.4 Bar Keepers Friend
 - 13.4.1 Bar Keepers Friend Company Information
- 13.4.2 Bar Keepers Friend Hard Water Stain Remover Product Portfolios and Specifications



- 13.4.3 Bar Keepers Friend Hard Water Stain Remover Sales, Revenue, Price and Gross Margin (2018-2023)
 - 13.4.4 Bar Keepers Friend Main Business Overview
 - 13.4.5 Bar Keepers Friend Latest Developments
- 13.5 Astonish
 - 13.5.1 Astonish Company Information
 - 13.5.2 Astonish Hard Water Stain Remover Product Portfolios and Specifications
- 13.5.3 Astonish Hard Water Stain Remover Sales, Revenue, Price and Gross Margin (2018-2023)
 - 13.5.4 Astonish Main Business Overview
 - 13.5.5 Astonish Latest Developments
- 13.6 Bring It On Cleaner
 - 13.6.1 Bring It On Cleaner Company Information
- 13.6.2 Bring It On Cleaner Hard Water Stain Remover Product Portfolios and Specifications
- 13.6.3 Bring It On Cleaner Hard Water Stain Remover Sales, Revenue, Price and Gross Margin (2018-2023)
 - 13.6.4 Bring It On Cleaner Main Business Overview
 - 13.6.5 Bring It On Cleaner Latest Developments
- 13.7 Hard Off+
 - 13.7.1 Hard Off+ Company Information
 - 13.7.2 Hard Off+ Hard Water Stain Remover Product Portfolios and Specifications
- 13.7.3 Hard Off+ Hard Water Stain Remover Sales, Revenue, Price and Gross Margin (2018-2023)
 - 13.7.4 Hard Off+ Main Business Overview
 - 13.7.5 Hard Off+ Latest Developments
- 13.8 Whink
 - 13.8.1 Whink Company Information
 - 13.8.2 Whink Hard Water Stain Remover Product Portfolios and Specifications
- 13.8.3 Whink Hard Water Stain Remover Sales, Revenue, Price and Gross Margin (2018-2023)
 - 13.8.4 Whink Main Business Overview
 - 13.8.5 Whink Latest Developments
- 13.9 Simple Green Lime Scale Remover
 - 13.9.1 Simple Green Lime Scale Remover Company Information
- 13.9.2 Simple Green Lime Scale Remover Hard Water Stain Remover Product Portfolios and Specifications
- 13.9.3 Simple Green Lime Scale Remover Hard Water Stain Remover Sales, Revenue, Price and Gross Margin (2018-2023)



- 13.9.4 Simple Green Lime Scale Remover Main Business Overview
- 13.9.5 Simple Green Lime Scale Remover Latest Developments
- 13.10 The Bucko Soap Scum and Grime Remover
 - 13.10.1 The Bucko Soap Scum and Grime Remover Company Information
- 13.10.2 The Bucko Soap Scum and Grime Remover Hard Water Stain Remover Product Portfolios and Specifications
- 13.10.3 The Bucko Soap Scum and Grime Remover Hard Water Stain Remover Sales, Revenue, Price and Gross Margin (2018-2023)
 - 13.10.4 The Bucko Soap Scum and Grime Remover Main Business Overview
 - 13.10.5 The Bucko Soap Scum and Grime Remover Latest Developments

14 RESEARCH FINDINGS AND CONCLUSION



List Of Tables

LIST OF TABLES

- Table 1. Hard Water Stain Remover Annual Sales CAGR by Geographic Region (2018, 2022 & 2029) & (\$ millions)
- Table 2. Hard Water Stain Remover Annual Sales CAGR by Country/Region (2018, 2022 & 2029) & (\$ millions)
- Table 3. Major Players of Spray Type
- Table 4. Major Players of Non-spray Type
- Table 5. Global Hard Water Stain Remover Sales by Type (2018-2023) & (K Units)
- Table 6. Global Hard Water Stain Remover Sales Market Share by Type (2018-2023)
- Table 7. Global Hard Water Stain Remover Revenue by Type (2018-2023) & (\$ million)
- Table 8. Global Hard Water Stain Remover Revenue Market Share by Type (2018-2023)
- Table 9. Global Hard Water Stain Remover Sale Price by Type (2018-2023) & (US\$/Unit)
- Table 10. Global Hard Water Stain Remover Sales by Application (2018-2023) & (K Units)
- Table 11. Global Hard Water Stain Remover Sales Market Share by Application (2018-2023)
- Table 12. Global Hard Water Stain Remover Revenue by Application (2018-2023)
- Table 13. Global Hard Water Stain Remover Revenue Market Share by Application (2018-2023)
- Table 14. Global Hard Water Stain Remover Sale Price by Application (2018-2023) & (US\$/Unit)
- Table 15. Global Hard Water Stain Remover Sales by Company (2018-2023) & (K Units)
- Table 16. Global Hard Water Stain Remover Sales Market Share by Company (2018-2023)
- Table 17. Global Hard Water Stain Remover Revenue by Company (2018-2023) (\$ Millions)
- Table 18. Global Hard Water Stain Remover Revenue Market Share by Company (2018-2023)
- Table 19. Global Hard Water Stain Remover Sale Price by Company (2018-2023) & (US\$/Unit)
- Table 20. Key Manufacturers Hard Water Stain Remover Producing Area Distribution and Sales Area
- Table 21. Players Hard Water Stain Remover Products Offered



- Table 22. Hard Water Stain Remover Concentration Ratio (CR3, CR5 and CR10) & (2018-2023)
- Table 23. New Products and Potential Entrants
- Table 24. Mergers & Acquisitions, Expansion
- Table 25. Global Hard Water Stain Remover Sales by Geographic Region (2018-2023) & (K Units)
- Table 26. Global Hard Water Stain Remover Sales Market Share Geographic Region (2018-2023)
- Table 27. Global Hard Water Stain Remover Revenue by Geographic Region (2018-2023) & (\$ millions)
- Table 28. Global Hard Water Stain Remover Revenue Market Share by Geographic Region (2018-2023)
- Table 29. Global Hard Water Stain Remover Sales by Country/Region (2018-2023) & (K Units)
- Table 30. Global Hard Water Stain Remover Sales Market Share by Country/Region (2018-2023)
- Table 31. Global Hard Water Stain Remover Revenue by Country/Region (2018-2023) & (\$ millions)
- Table 32. Global Hard Water Stain Remover Revenue Market Share by Country/Region (2018-2023)
- Table 33. Americas Hard Water Stain Remover Sales by Country (2018-2023) & (K Units)
- Table 34. Americas Hard Water Stain Remover Sales Market Share by Country (2018-2023)
- Table 35. Americas Hard Water Stain Remover Revenue by Country (2018-2023) & (\$ Millions)
- Table 36. Americas Hard Water Stain Remover Revenue Market Share by Country (2018-2023)
- Table 37. Americas Hard Water Stain Remover Sales by Type (2018-2023) & (K Units)
- Table 38. Americas Hard Water Stain Remover Sales by Application (2018-2023) & (K Units)
- Table 39. APAC Hard Water Stain Remover Sales by Region (2018-2023) & (K Units)
- Table 40. APAC Hard Water Stain Remover Sales Market Share by Region (2018-2023)
- Table 41. APAC Hard Water Stain Remover Revenue by Region (2018-2023) & (\$ Millions)
- Table 42. APAC Hard Water Stain Remover Revenue Market Share by Region (2018-2023)
- Table 43. APAC Hard Water Stain Remover Sales by Type (2018-2023) & (K Units)



- Table 44. APAC Hard Water Stain Remover Sales by Application (2018-2023) & (K Units)
- Table 45. Europe Hard Water Stain Remover Sales by Country (2018-2023) & (K Units)
- Table 46. Europe Hard Water Stain Remover Sales Market Share by Country (2018-2023)
- Table 47. Europe Hard Water Stain Remover Revenue by Country (2018-2023) & (\$ Millions)
- Table 48. Europe Hard Water Stain Remover Revenue Market Share by Country (2018-2023)
- Table 49. Europe Hard Water Stain Remover Sales by Type (2018-2023) & (K Units)
- Table 50. Europe Hard Water Stain Remover Sales by Application (2018-2023) & (K Units)
- Table 51. Middle East & Africa Hard Water Stain Remover Sales by Country (2018-2023) & (K Units)
- Table 52. Middle East & Africa Hard Water Stain Remover Sales Market Share by Country (2018-2023)
- Table 53. Middle East & Africa Hard Water Stain Remover Revenue by Country (2018-2023) & (\$ Millions)
- Table 54. Middle East & Africa Hard Water Stain Remover Revenue Market Share by Country (2018-2023)
- Table 55. Middle East & Africa Hard Water Stain Remover Sales by Type (2018-2023) & (K Units)
- Table 56. Middle East & Africa Hard Water Stain Remover Sales by Application (2018-2023) & (K Units)
- Table 57. Key Market Drivers & Growth Opportunities of Hard Water Stain Remover
- Table 58. Key Market Challenges & Risks of Hard Water Stain Remover
- Table 59. Key Industry Trends of Hard Water Stain Remover
- Table 60. Hard Water Stain Remover Raw Material
- Table 61. Key Suppliers of Raw Materials
- Table 62. Hard Water Stain Remover Distributors List
- Table 63. Hard Water Stain Remover Customer List
- Table 64. Global Hard Water Stain Remover Sales Forecast by Region (2024-2029) & (K Units)
- Table 65. Global Hard Water Stain Remover Revenue Forecast by Region (2024-2029) & (\$ millions)
- Table 66. Americas Hard Water Stain Remover Sales Forecast by Country (2024-2029) & (K Units)
- Table 67. Americas Hard Water Stain Remover Revenue Forecast by Country (2024-2029) & (\$ millions)



Table 68. APAC Hard Water Stain Remover Sales Forecast by Region (2024-2029) & (K Units)

Table 69. APAC Hard Water Stain Remover Revenue Forecast by Region (2024-2029) & (\$ millions)

Table 70. Europe Hard Water Stain Remover Sales Forecast by Country (2024-2029) & (K Units)

Table 71. Europe Hard Water Stain Remover Revenue Forecast by Country (2024-2029) & (\$ millions)

Table 72. Middle East & Africa Hard Water Stain Remover Sales Forecast by Country (2024-2029) & (K Units)

Table 73. Middle East & Africa Hard Water Stain Remover Revenue Forecast by Country (2024-2029) & (\$ millions)

Table 74. Global Hard Water Stain Remover Sales Forecast by Type (2024-2029) & (K Units)

Table 75. Global Hard Water Stain Remover Revenue Forecast by Type (2024-2029) & (\$ Millions)

Table 76. Global Hard Water Stain Remover Sales Forecast by Application (2024-2029) & (K Units)

Table 77. Global Hard Water Stain Remover Revenue Forecast by Application (2024-2029) & (\$ Millions)

Table 78. CLR (Calcium Lime Rust) Basic Information, Hard Water Stain Remover Manufacturing Base, Sales Area and Its Competitors

Table 79. CLR (Calcium Lime Rust) Hard Water Stain Remover Product Portfolios and Specifications

Table 80. CLR (Calcium Lime Rust) Hard Water Stain Remover Sales (K Units),

Revenue (\$ Million), Price (US\$/Unit) and Gross Margin (2018-2023)

Table 81. CLR (Calcium Lime Rust) Main Business

Table 82. CLR (Calcium Lime Rust) Latest Developments

Table 83. Lime-A-Way Basic Information, Hard Water Stain Remover Manufacturing Base, Sales Area and Its Competitors

Table 84. Lime-A-Way Hard Water Stain Remover Product Portfolios and Specifications

Table 85. Lime-A-Way Hard Water Stain Remover Sales (K Units), Revenue (\$ Million),

Price (US\$/Unit) and Gross Margin (2018-2023)

Table 86. Lime-A-Way Main Business

Table 87. Lime-A-Way Latest Developments

Table 88. Bio Clean Basic Information, Hard Water Stain Remover Manufacturing Base, Sales Area and Its Competitors

Table 89. Bio Clean Hard Water Stain Remover Product Portfolios and Specifications

Table 90. Bio Clean Hard Water Stain Remover Sales (K Units), Revenue (\$ Million),



Price (US\$/Unit) and Gross Margin (2018-2023)

Table 91. Bio Clean Main Business

Table 92. Bio Clean Latest Developments

Table 93. Bar Keepers Friend Basic Information, Hard Water Stain Remover

Manufacturing Base, Sales Area and Its Competitors

Table 94. Bar Keepers Friend Hard Water Stain Remover Product Portfolios and Specifications

Table 95. Bar Keepers Friend Hard Water Stain Remover Sales (K Units), Revenue (\$ Million), Price (US\$/Unit) and Gross Margin (2018-2023)

Table 96. Bar Keepers Friend Main Business

Table 97. Bar Keepers Friend Latest Developments

Table 98. Astonish Basic Information, Hard Water Stain Remover Manufacturing Base,

Sales Area and Its Competitors

Table 99. Astonish Hard Water Stain Remover Product Portfolios and Specifications

Table 100. Astonish Hard Water Stain Remover Sales (K Units), Revenue (\$ Million),

Price (US\$/Unit) and Gross Margin (2018-2023)

Table 101. Astonish Main Business

Table 102. Astonish Latest Developments

Table 103. Bring It On Cleaner Basic Information, Hard Water Stain Remover

Manufacturing Base, Sales Area and Its Competitors

Table 104. Bring It On Cleaner Hard Water Stain Remover Product Portfolios and Specifications

Table 105. Bring It On Cleaner Hard Water Stain Remover Sales (K Units), Revenue (\$

Million), Price (US\$/Unit) and Gross Margin (2018-2023)

Table 106. Bring It On Cleaner Main Business

Table 107. Bring It On Cleaner Latest Developments

Table 108. Hard Off+ Basic Information, Hard Water Stain Remover Manufacturing

Base, Sales Area and Its Competitors

Table 109. Hard Off+ Hard Water Stain Remover Product Portfolios and Specifications

Table 110. Hard Off+ Hard Water Stain Remover Sales (K Units), Revenue (\$ Million),

Price (US\$/Unit) and Gross Margin (2018-2023)

Table 111. Hard Off+ Main Business

Table 112. Hard Off+ Latest Developments

Table 113. Whink Basic Information, Hard Water Stain Remover Manufacturing Base,

Sales Area and Its Competitors

Table 114. Whink Hard Water Stain Remover Product Portfolios and Specifications

Table 115. Whink Hard Water Stain Remover Sales (K Units), Revenue (\$ Million),

Price (US\$/Unit) and Gross Margin (2018-2023)

Table 116. Whink Main Business



Table 117. Whink Latest Developments

Table 118. Simple Green Lime Scale Remover Basic Information, Hard Water Stain Remover Manufacturing Base, Sales Area and Its Competitors

Table 119. Simple Green Lime Scale Remover Hard Water Stain Remover Product Portfolios and Specifications

Table 120. Simple Green Lime Scale Remover Hard Water Stain Remover Sales (K Units), Revenue (\$ Million), Price (US\$/Unit) and Gross Margin (2018-2023)

Table 121. Simple Green Lime Scale Remover Main Business

Table 122. Simple Green Lime Scale Remover Latest Developments

Table 123. The Bucko Soap Scum and Grime Remover Basic Information, Hard Water Stain Remover Manufacturing Base, Sales Area and Its Competitors

Table 124. The Bucko Soap Scum and Grime Remover Hard Water Stain Remover Product Portfolios and Specifications

Table 125. The Bucko Soap Scum and Grime Remover Hard Water Stain Remover Sales (K Units), Revenue (\$ Million), Price (US\$/Unit) and Gross Margin (2018-2023)

Table 126. The Bucko Soap Scum and Grime Remover Main Business

Table 127. The Bucko Soap Scum and Grime Remover Latest Developments



List Of Figures

LIST OF FIGURES

- Figure 1. Picture of Hard Water Stain Remover
- Figure 2. Hard Water Stain Remover Report Years Considered
- Figure 3. Research Objectives
- Figure 4. Research Methodology
- Figure 5. Research Process and Data Source
- Figure 6. Global Hard Water Stain Remover Sales Growth Rate 2018-2029 (K Units)
- Figure 7. Global Hard Water Stain Remover Revenue Growth Rate 2018-2029 (\$ Millions)
- Figure 8. Hard Water Stain Remover Sales by Region (2018, 2022 & 2029) & (\$ Millions)
- Figure 9. Product Picture of Spray Type
- Figure 10. Product Picture of Non-spray Type
- Figure 11. Global Hard Water Stain Remover Sales Market Share by Type in 2022
- Figure 12. Global Hard Water Stain Remover Revenue Market Share by Type (2018-2023)
- Figure 13. Hard Water Stain Remover Consumed in Business
- Figure 14. Global Hard Water Stain Remover Market: Business (2018-2023) & (K Units)
- Figure 15. Hard Water Stain Remover Consumed in Household Use
- Figure 16. Global Hard Water Stain Remover Market: Household Use (2018-2023) & (K Units)
- Figure 17. Global Hard Water Stain Remover Sales Market Share by Application (2022)
- Figure 18. Global Hard Water Stain Remover Revenue Market Share by Application in 2022
- Figure 19. Hard Water Stain Remover Sales Market by Company in 2022 (K Units)
- Figure 20. Global Hard Water Stain Remover Sales Market Share by Company in 2022
- Figure 21. Hard Water Stain Remover Revenue Market by Company in 2022 (\$ Million)
- Figure 22. Global Hard Water Stain Remover Revenue Market Share by Company in 2022
- Figure 23. Global Hard Water Stain Remover Sales Market Share by Geographic Region (2018-2023)
- Figure 24. Global Hard Water Stain Remover Revenue Market Share by Geographic Region in 2022
- Figure 25. Americas Hard Water Stain Remover Sales 2018-2023 (K Units)
- Figure 26. Americas Hard Water Stain Remover Revenue 2018-2023 (\$ Millions)
- Figure 27. APAC Hard Water Stain Remover Sales 2018-2023 (K Units)



- Figure 28. APAC Hard Water Stain Remover Revenue 2018-2023 (\$ Millions)
- Figure 29. Europe Hard Water Stain Remover Sales 2018-2023 (K Units)
- Figure 30. Europe Hard Water Stain Remover Revenue 2018-2023 (\$ Millions)
- Figure 31. Middle East & Africa Hard Water Stain Remover Sales 2018-2023 (K Units)
- Figure 32. Middle East & Africa Hard Water Stain Remover Revenue 2018-2023 (\$ Millions)
- Figure 33. Americas Hard Water Stain Remover Sales Market Share by Country in 2022
- Figure 34. Americas Hard Water Stain Remover Revenue Market Share by Country in 2022
- Figure 35. Americas Hard Water Stain Remover Sales Market Share by Type (2018-2023)
- Figure 36. Americas Hard Water Stain Remover Sales Market Share by Application (2018-2023)
- Figure 37. United States Hard Water Stain Remover Revenue Growth 2018-2023 (\$ Millions)
- Figure 38. Canada Hard Water Stain Remover Revenue Growth 2018-2023 (\$ Millions)
- Figure 39. Mexico Hard Water Stain Remover Revenue Growth 2018-2023 (\$ Millions)
- Figure 40. Brazil Hard Water Stain Remover Revenue Growth 2018-2023 (\$ Millions)
- Figure 41. APAC Hard Water Stain Remover Sales Market Share by Region in 2022
- Figure 42. APAC Hard Water Stain Remover Revenue Market Share by Regions in 2022
- Figure 43. APAC Hard Water Stain Remover Sales Market Share by Type (2018-2023)
- Figure 44. APAC Hard Water Stain Remover Sales Market Share by Application (2018-2023)
- Figure 45. China Hard Water Stain Remover Revenue Growth 2018-2023 (\$ Millions)
- Figure 46. Japan Hard Water Stain Remover Revenue Growth 2018-2023 (\$ Millions)
- Figure 47. South Korea Hard Water Stain Remover Revenue Growth 2018-2023 (\$ Millions)
- Figure 48. Southeast Asia Hard Water Stain Remover Revenue Growth 2018-2023 (\$ Millions)
- Figure 49. India Hard Water Stain Remover Revenue Growth 2018-2023 (\$ Millions)
- Figure 50. Australia Hard Water Stain Remover Revenue Growth 2018-2023 (\$ Millions)
- Figure 51. China Taiwan Hard Water Stain Remover Revenue Growth 2018-2023 (\$ Millions)
- Figure 52. Europe Hard Water Stain Remover Sales Market Share by Country in 2022
- Figure 53. Europe Hard Water Stain Remover Revenue Market Share by Country in 2022
- Figure 54. Europe Hard Water Stain Remover Sales Market Share by Type (2018-2023)
- Figure 55. Europe Hard Water Stain Remover Sales Market Share by Application



(2018-2023)

Figure 56. Germany Hard Water Stain Remover Revenue Growth 2018-2023 (\$ Millions)

Figure 57. France Hard Water Stain Remover Revenue Growth 2018-2023 (\$ Millions)

Figure 58. UK Hard Water Stain Remover Revenue Growth 2018-2023 (\$ Millions)

Figure 59. Italy Hard Water Stain Remover Revenue Growth 2018-2023 (\$ Millions)

Figure 60. Russia Hard Water Stain Remover Revenue Growth 2018-2023 (\$ Millions)

Figure 61. Middle East & Africa Hard Water Stain Remover Sales Market Share by Country in 2022

Figure 62. Middle East & Africa Hard Water Stain Remover Revenue Market Share by Country in 2022

Figure 63. Middle East & Africa Hard Water Stain Remover Sales Market Share by Type (2018-2023)

Figure 64. Middle East & Africa Hard Water Stain Remover Sales Market Share by Application (2018-2023)

Figure 65. Egypt Hard Water Stain Remover Revenue Growth 2018-2023 (\$ Millions)

Figure 66. South Africa Hard Water Stain Remover Revenue Growth 2018-2023 (\$ Millions)

Figure 67. Israel Hard Water Stain Remover Revenue Growth 2018-2023 (\$ Millions)

Figure 68. Turkey Hard Water Stain Remover Revenue Growth 2018-2023 (\$ Millions)

Figure 69. GCC Country Hard Water Stain Remover Revenue Growth 2018-2023 (\$ Millions)

Figure 70. Manufacturing Cost Structure Analysis of Hard Water Stain Remover in 2022

Figure 71. Manufacturing Process Analysis of Hard Water Stain Remover

Figure 72. Industry Chain Structure of Hard Water Stain Remover

Figure 73. Channels of Distribution

Figure 74. Global Hard Water Stain Remover Sales Market Forecast by Region (2024-2029)

Figure 75. Global Hard Water Stain Remover Revenue Market Share Forecast by Region (2024-2029)

Figure 76. Global Hard Water Stain Remover Sales Market Share Forecast by Type (2024-2029)

Figure 77. Global Hard Water Stain Remover Revenue Market Share Forecast by Type (2024-2029)

Figure 78. Global Hard Water Stain Remover Sales Market Share Forecast by Application (2024-2029)

Figure 79. Global Hard Water Stain Remover Revenue Market Share Forecast by Application (2024-2029)



I would like to order

Product name: Global Hard Water Stain Remover Market Growth 2023-2029

Product link: https://marketpublishers.com/r/GC5D8A64983DEN.html

Price: US\$ 3,660.00 (Single User License / Electronic Delivery)

If you want to order Corporate License or Hard Copy, please, contact our Customer

Service:

info@marketpublishers.com

Payment

To pay by Credit Card (Visa, MasterCard, American Express, PayPal), please, click button on product page https://marketpublishers.com/r/GC5D8A64983DEN.html

To pay by Wire Transfer, please, fill in your contact details in the form below:

| First name: | |
|---------------|---------------------------|
| Last name: | |
| Email: | |
| Company: | |
| Address: | |
| City: | |
| Zip code: | |
| Country: | |
| Tel: | |
| Fax: | |
| Your message: | |
| | |
| | |
| | |
| | **All fields are required |
| | Custumer signature |
| | |
| | |

Please, note that by ordering from marketpublishers.com you are agreeing to our Terms & Conditions at https://marketpublishers.com/docs/terms.html

To place an order via fax simply print this form, fill in the information below and fax the completed form to +44 20 7900 3970