

Global Hard Shell Car Tents Market Growth 2024-2030

https://marketpublishers.com/r/GC2C3F7D584AEN.html

Date: February 2024

Pages: 136

Price: US\$ 3,660.00 (Single User License)

ID: GC2C3F7D584AEN

Abstracts

The report requires updating with new data and is sent in 48 hours after order is placed.

According to our LPI (LP Information) latest study, the global Hard Shell Car Tents market size was valued at US\$ million in 2023. With growing demand in downstream market, the Hard Shell Car Tents is forecast to a readjusted size of US\$ million by 2030 with a CAGR of % during review period.

The research report highlights the growth potential of the global Hard Shell Car Tents market. Hard Shell Car Tents are expected to show stable growth in the future market. However, product differentiation, reducing costs, and supply chain optimization remain crucial for the widespread adoption of Hard Shell Car Tents. Market players need to invest in research and development, forge strategic partnerships, and align their offerings with evolving consumer preferences to capitalize on the immense opportunities presented by the Hard Shell Car Tents market.

Key Features:

The report on Hard Shell Car Tents market reflects various aspects and provide valuable insights into the industry.

Market Size and Growth: The research report provide an overview of the current size and growth of the Hard Shell Car Tents market. It may include historical data, market segmentation by Type (e.g., Individual People, Multiple People), and regional breakdowns.

Market Drivers and Challenges: The report can identify and analyse the factors driving the growth of the Hard Shell Car Tents market, such as government regulations, environmental concerns, technological advancements, and changing consumer



preferences. It can also highlight the challenges faced by the industry, including infrastructure limitations, range anxiety, and high upfront costs.

Competitive Landscape: The research report provides analysis of the competitive landscape within the Hard Shell Car Tents market. It includes profiles of key players, their market share, strategies, and product offerings. The report can also highlight emerging players and their potential impact on the market.

Technological Developments: The research report can delve into the latest technological developments in the Hard Shell Car Tents industry. This include advancements in Hard Shell Car Tents technology, Hard Shell Car Tents new entrants, Hard Shell Car Tents new investment, and other innovations that are shaping the future of Hard Shell Car Tents.

Downstream Procumbent Preference: The report can shed light on customer procumbent behaviour and adoption trends in the Hard Shell Car Tents market. It includes factors influencing customer 'purchasing decisions, preferences for Hard Shell Car Tents product.

Government Policies and Incentives: The research report analyse the impact of government policies and incentives on the Hard Shell Car Tents market. This may include an assessment of regulatory frameworks, subsidies, tax incentives, and other measures aimed at promoting Hard Shell Car Tents market. The report also evaluates the effectiveness of these policies in driving market growth.

Environmental Impact and Sustainability: The research report assess the environmental impact and sustainability aspects of the Hard Shell Car Tents market.

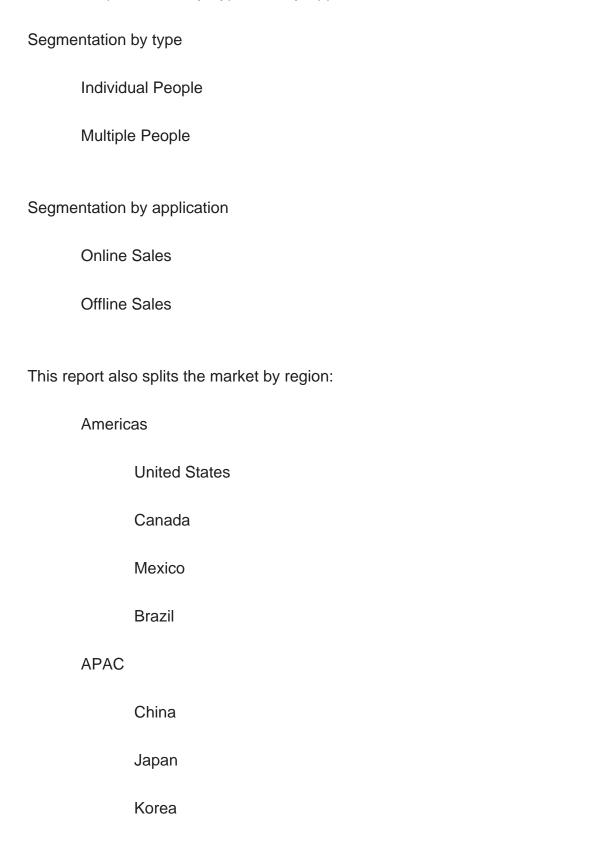
Market Forecasts and Future Outlook: Based on the analysis conducted, the research report provide market forecasts and outlook for the Hard Shell Car Tents industry. This includes projections of market size, growth rates, regional trends, and predictions on technological advancements and policy developments.

Recommendations and Opportunities: The report conclude with recommendations for industry stakeholders, policymakers, and investors. It highlights potential opportunities for market players to capitalize on emerging trends, overcome challenges, and contribute to the growth and development of the Hard Shell Car Tents market.

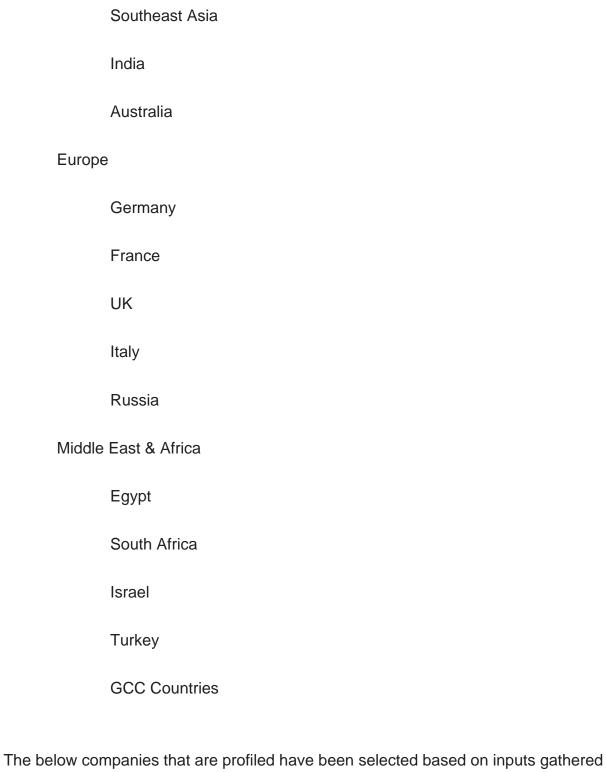
Market Segmentation:



Hard Shell Car Tents market is split by Type and by Application. For the period 2019-2030, the growth among segments provides accurate calculations and forecasts for consumption value by Type, and by Application in terms of volume and value.








The below companies that are profiled have been selected based on inputs gathered from primary experts and analyzing the company's coverage, product portfolio, its market penetration.

Thule

Dometic





Key Questions Addressed in this Report

What is the 10-year outlook for the global Hard Shell Car Tents market?

What factors are driving Hard Shell Car Tents market growth, globally and by region?



Which technologies are poised for the fastest growth by market and region?

How do Hard Shell Car Tents market opportunities vary by end market size?

How does Hard Shell Car Tents break out type, application?



Contents

1 SCOPE OF THE REPORT

- 1.1 Market Introduction
- 1.2 Years Considered
- 1.3 Research Objectives
- 1.4 Market Research Methodology
- 1.5 Research Process and Data Source
- 1.6 Economic Indicators
- 1.7 Currency Considered
- 1.8 Market Estimation Caveats

2 EXECUTIVE SUMMARY

- 2.1 World Market Overview
 - 2.1.1 Global Hard Shell Car Tents Annual Sales 2019-2030
- 2.1.2 World Current & Future Analysis for Hard Shell Car Tents by Geographic Region, 2019, 2023 & 2030
- 2.1.3 World Current & Future Analysis for Hard Shell Car Tents by Country/Region, 2019, 2023 & 2030
- 2.2 Hard Shell Car Tents Segment by Type
 - 2.2.1 Individual People
 - 2.2.2 Multiple People
- 2.3 Hard Shell Car Tents Sales by Type
 - 2.3.1 Global Hard Shell Car Tents Sales Market Share by Type (2019-2024)
 - 2.3.2 Global Hard Shell Car Tents Revenue and Market Share by Type (2019-2024)
 - 2.3.3 Global Hard Shell Car Tents Sale Price by Type (2019-2024)
- 2.4 Hard Shell Car Tents Segment by Application
 - 2.4.1 Online Sales
 - 2.4.2 Offline Sales
- 2.5 Hard Shell Car Tents Sales by Application
 - 2.5.1 Global Hard Shell Car Tents Sale Market Share by Application (2019-2024)
- 2.5.2 Global Hard Shell Car Tents Revenue and Market Share by Application (2019-2024)
 - 2.5.3 Global Hard Shell Car Tents Sale Price by Application (2019-2024)

3 GLOBAL HARD SHELL CAR TENTS BY COMPANY



- 3.1 Global Hard Shell Car Tents Breakdown Data by Company
 - 3.1.1 Global Hard Shell Car Tents Annual Sales by Company (2019-2024)
 - 3.1.2 Global Hard Shell Car Tents Sales Market Share by Company (2019-2024)
- 3.2 Global Hard Shell Car Tents Annual Revenue by Company (2019-2024)
 - 3.2.1 Global Hard Shell Car Tents Revenue by Company (2019-2024)
 - 3.2.2 Global Hard Shell Car Tents Revenue Market Share by Company (2019-2024)
- 3.3 Global Hard Shell Car Tents Sale Price by Company
- 3.4 Key Manufacturers Hard Shell Car Tents Producing Area Distribution, Sales Area, Product Type
 - 3.4.1 Key Manufacturers Hard Shell Car Tents Product Location Distribution
 - 3.4.2 Players Hard Shell Car Tents Products Offered
- 3.5 Market Concentration Rate Analysis
 - 3.5.1 Competition Landscape Analysis
- 3.5.2 Concentration Ratio (CR3, CR5 and CR10) & (2019-2024)
- 3.6 New Products and Potential Entrants
- 3.7 Mergers & Acquisitions, Expansion

4 WORLD HISTORIC REVIEW FOR HARD SHELL CAR TENTS BY GEOGRAPHIC REGION

- 4.1 World Historic Hard Shell Car Tents Market Size by Geographic Region (2019-2024)
 - 4.1.1 Global Hard Shell Car Tents Annual Sales by Geographic Region (2019-2024)
- 4.1.2 Global Hard Shell Car Tents Annual Revenue by Geographic Region (2019-2024)
- 4.2 World Historic Hard Shell Car Tents Market Size by Country/Region (2019-2024)
 - 4.2.1 Global Hard Shell Car Tents Annual Sales by Country/Region (2019-2024)
 - 4.2.2 Global Hard Shell Car Tents Annual Revenue by Country/Region (2019-2024)
- 4.3 Americas Hard Shell Car Tents Sales Growth
- 4.4 APAC Hard Shell Car Tents Sales Growth
- 4.5 Europe Hard Shell Car Tents Sales Growth
- 4.6 Middle East & Africa Hard Shell Car Tents Sales Growth

5 AMERICAS

- 5.1 Americas Hard Shell Car Tents Sales by Country
 - 5.1.1 Americas Hard Shell Car Tents Sales by Country (2019-2024)
 - 5.1.2 Americas Hard Shell Car Tents Revenue by Country (2019-2024)
- 5.2 Americas Hard Shell Car Tents Sales by Type



- 5.3 Americas Hard Shell Car Tents Sales by Application
- 5.4 United States
- 5.5 Canada
- 5.6 Mexico
- 5.7 Brazil

6 APAC

- 6.1 APAC Hard Shell Car Tents Sales by Region
 - 6.1.1 APAC Hard Shell Car Tents Sales by Region (2019-2024)
 - 6.1.2 APAC Hard Shell Car Tents Revenue by Region (2019-2024)
- 6.2 APAC Hard Shell Car Tents Sales by Type
- 6.3 APAC Hard Shell Car Tents Sales by Application
- 6.4 China
- 6.5 Japan
- 6.6 South Korea
- 6.7 Southeast Asia
- 6.8 India
- 6.9 Australia
- 6.10 China Taiwan

7 EUROPE

- 7.1 Europe Hard Shell Car Tents by Country
 - 7.1.1 Europe Hard Shell Car Tents Sales by Country (2019-2024)
 - 7.1.2 Europe Hard Shell Car Tents Revenue by Country (2019-2024)
- 7.2 Europe Hard Shell Car Tents Sales by Type
- 7.3 Europe Hard Shell Car Tents Sales by Application
- 7.4 Germany
- 7.5 France
- 7.6 UK
- 7.7 Italy
- 7.8 Russia

8 MIDDLE EAST & AFRICA

- 8.1 Middle East & Africa Hard Shell Car Tents by Country
- 8.1.1 Middle East & Africa Hard Shell Car Tents Sales by Country (2019-2024)
- 8.1.2 Middle East & Africa Hard Shell Car Tents Revenue by Country (2019-2024)



- 8.2 Middle East & Africa Hard Shell Car Tents Sales by Type
- 8.3 Middle East & Africa Hard Shell Car Tents Sales by Application
- 8.4 Egypt
- 8.5 South Africa
- 8.6 Israel
- 8.7 Turkey
- 8.8 GCC Countries

9 MARKET DRIVERS, CHALLENGES AND TRENDS

- 9.1 Market Drivers & Growth Opportunities
- 9.2 Market Challenges & Risks
- 9.3 Industry Trends

10 MANUFACTURING COST STRUCTURE ANALYSIS

- 10.1 Raw Material and Suppliers
- 10.2 Manufacturing Cost Structure Analysis of Hard Shell Car Tents
- 10.3 Manufacturing Process Analysis of Hard Shell Car Tents
- 10.4 Industry Chain Structure of Hard Shell Car Tents

11 MARKETING, DISTRIBUTORS AND CUSTOMER

- 11.1 Sales Channel
 - 11.1.1 Direct Channels
 - 11.1.2 Indirect Channels
- 11.2 Hard Shell Car Tents Distributors
- 11.3 Hard Shell Car Tents Customer

12 WORLD FORECAST REVIEW FOR HARD SHELL CAR TENTS BY GEOGRAPHIC REGION

- 12.1 Global Hard Shell Car Tents Market Size Forecast by Region
- 12.1.1 Global Hard Shell Car Tents Forecast by Region (2025-2030)
- 12.1.2 Global Hard Shell Car Tents Annual Revenue Forecast by Region (2025-2030)
- 12.2 Americas Forecast by Country
- 12.3 APAC Forecast by Region
- 12.4 Europe Forecast by Country
- 12.5 Middle East & Africa Forecast by Country



- 12.6 Global Hard Shell Car Tents Forecast by Type
- 12.7 Global Hard Shell Car Tents Forecast by Application

13 KEY PLAYERS ANALYSIS

- 13.1 Thule
 - 13.1.1 Thule Company Information
 - 13.1.2 Thule Hard Shell Car Tents Product Portfolios and Specifications
- 13.1.3 Thule Hard Shell Car Tents Sales, Revenue, Price and Gross Margin (2019-2024)
 - 13.1.4 Thule Main Business Overview
 - 13.1.5 Thule Latest Developments
- 13.2 Dometic
 - 13.2.1 Dometic Company Information
 - 13.2.2 Dometic Hard Shell Car Tents Product Portfolios and Specifications
- 13.2.3 Dometic Hard Shell Car Tents Sales, Revenue, Price and Gross Margin (2019-2024)
 - 13.2.4 Dometic Main Business Overview
 - 13.2.5 Dometic Latest Developments
- 13.3 iKamper
 - 13.3.1 iKamper Company Information
 - 13.3.2 iKamper Hard Shell Car Tents Product Portfolios and Specifications
- 13.3.3 iKamper Hard Shell Car Tents Sales, Revenue, Price and Gross Margin (2019-2024)
 - 13.3.4 iKamper Main Business Overview
 - 13.3.5 iKamper Latest Developments
- 13.4 Alu-Cab
 - 13.4.1 Alu-Cab Company Information
 - 13.4.2 Alu-Cab Hard Shell Car Tents Product Portfolios and Specifications
- 13.4.3 Alu-Cab Hard Shell Car Tents Sales, Revenue, Price and Gross Margin (2019-2024)
 - 13.4.4 Alu-Cab Main Business Overview
 - 13.4.5 Alu-Cab Latest Developments
- 13.5 James Baroud
 - 13.5.1 James Baroud Company Information
 - 13.5.2 James Baroud Hard Shell Car Tents Product Portfolios and Specifications
- 13.5.3 James Baroud Hard Shell Car Tents Sales, Revenue, Price and Gross Margin (2019-2024)
 - 13.5.4 James Baroud Main Business Overview



- 13.5.5 James Baroud Latest Developments
- 13.6 Naitup
- 13.6.1 Naitup Company Information
- 13.6.2 Naitup Hard Shell Car Tents Product Portfolios and Specifications
- 13.6.3 Naitup Hard Shell Car Tents Sales, Revenue, Price and Gross Margin (2019-2024)
 - 13.6.4 Naitup Main Business Overview
 - 13.6.5 Naitup Latest Developments
- 13.7 Femkes
 - 13.7.1 Femkes Company Information
 - 13.7.2 Femkes Hard Shell Car Tents Product Portfolios and Specifications
- 13.7.3 Femkes Hard Shell Car Tents Sales, Revenue, Price and Gross Margin (2019-2024)
 - 13.7.4 Femkes Main Business Overview
 - 13.7.5 Femkes Latest Developments
- 13.8 TentBox
 - 13.8.1 TentBox Company Information
 - 13.8.2 TentBox Hard Shell Car Tents Product Portfolios and Specifications
- 13.8.3 TentBox Hard Shell Car Tents Sales, Revenue, Price and Gross Margin (2019-2024)
 - 13.8.4 TentBox Main Business Overview
 - 13.8.5 TentBox Latest Developments
- 13.9 Decathlon
 - 13.9.1 Decathlon Company Information
 - 13.9.2 Decathlon Hard Shell Car Tents Product Portfolios and Specifications
- 13.9.3 Decathlon Hard Shell Car Tents Sales, Revenue, Price and Gross Margin (2019-2024)
 - 13.9.4 Decathlon Main Business Overview
 - 13.9.5 Decathlon Latest Developments
- 13.10 Autohome
 - 13.10.1 Autohome Company Information
 - 13.10.2 Autohome Hard Shell Car Tents Product Portfolios and Specifications
- 13.10.3 Autohome Hard Shell Car Tents Sales, Revenue, Price and Gross Margin (2019-2024)
 - 13.10.4 Autohome Main Business Overview
 - 13.10.5 Autohome Latest Developments
- 13.11 Yakima
- 13.11.1 Yakima Company Information
- 13.11.2 Yakima Hard Shell Car Tents Product Portfolios and Specifications



- 13.11.3 Yakima Hard Shell Car Tents Sales, Revenue, Price and Gross Margin (2019-2024)
 - 13.11.4 Yakima Main Business Overview
 - 13.11.5 Yakima Latest Developments
- 13.12 23ZERO
- 13.12.1 23ZERO Company Information
- 13.12.2 23ZERO Hard Shell Car Tents Product Portfolios and Specifications
- 13.12.3 23ZERO Hard Shell Car Tents Sales, Revenue, Price and Gross Margin (2019-2024)
 - 13.12.4 23ZERO Main Business Overview
 - 13.12.5 23ZERO Latest Developments
- 13.13 ARB
 - 13.13.1 ARB Company Information
- 13.13.2 ARB Hard Shell Car Tents Product Portfolios and Specifications
- 13.13.3 ARB Hard Shell Car Tents Sales, Revenue, Price and Gross Margin (2019-2024)
 - 13.13.4 ARB Main Business Overview
 - 13.13.5 ARB Latest Developments
- 13.14 Cascadia Vehicle Tents
 - 13.14.1 Cascadia Vehicle Tents Company Information
- 13.14.2 Cascadia Vehicle Tents Hard Shell Car Tents Product Portfolios and Specifications
- 13.14.3 Cascadia Vehicle Tents Hard Shell Car Tents Sales, Revenue, Price and Gross Margin (2019-2024)
 - 13.14.4 Cascadia Vehicle Tents Main Business Overview
 - 13.14.5 Cascadia Vehicle Tents Latest Developments
- 13.15 Adventure Kings
 - 13.15.1 Adventure Kings Company Information
 - 13.15.2 Adventure Kings Hard Shell Car Tents Product Portfolios and Specifications
- 13.15.3 Adventure Kings Hard Shell Car Tents Sales, Revenue, Price and Gross Margin (2019-2024)
 - 13.15.4 Adventure Kings Main Business Overview
 - 13.15.5 Adventure Kings Latest Developments
- 13.16 Darche
 - 13.16.1 Darche Company Information
 - 13.16.2 Darche Hard Shell Car Tents Product Portfolios and Specifications
- 13.16.3 Darche Hard Shell Car Tents Sales, Revenue, Price and Gross Margin (2019-2024)
 - 13.16.4 Darche Main Business Overview



- 13.16.5 Darche Latest Developments
- 13.17 Smittybilt
 - 13.17.1 Smittybilt Company Information
 - 13.17.2 Smittybilt Hard Shell Car Tents Product Portfolios and Specifications
- 13.17.3 Smittybilt Hard Shell Car Tents Sales, Revenue, Price and Gross Margin (2019-2024)
 - 13.17.4 Smittybilt Main Business Overview
 - 13.17.5 Smittybilt Latest Developments
- 13.18 Roam Adventure
 - 13.18.1 Roam Adventure Company Information
- 13.18.2 Roam Adventure Hard Shell Car Tents Product Portfolios and Specifications
- 13.18.3 Roam Adventure Hard Shell Car Tents Sales, Revenue, Price and Gross Margin (2019-2024)
 - 13.18.4 Roam Adventure Main Business Overview
 - 13.18.5 Roam Adventure Latest Developments

14 RESEARCH FINDINGS AND CONCLUSION



List Of Tables

LIST OF TABLES

- Table 1. Hard Shell Car Tents Annual Sales CAGR by Geographic Region (2019, 2023 & 2030) & (\$ millions)
- Table 2. Hard Shell Car Tents Annual Sales CAGR by Country/Region (2019, 2023 & 2030) & (\$ millions)
- Table 3. Major Players of Individual People
- Table 4. Major Players of Multiple People
- Table 5. Global Hard Shell Car Tents Sales by Type (2019-2024) & (K Units)
- Table 6. Global Hard Shell Car Tents Sales Market Share by Type (2019-2024)
- Table 7. Global Hard Shell Car Tents Revenue by Type (2019-2024) & (\$ million)
- Table 8. Global Hard Shell Car Tents Revenue Market Share by Type (2019-2024)
- Table 9. Global Hard Shell Car Tents Sale Price by Type (2019-2024) & (US\$/Unit)
- Table 10. Global Hard Shell Car Tents Sales by Application (2019-2024) & (K Units)
- Table 11. Global Hard Shell Car Tents Sales Market Share by Application (2019-2024)
- Table 12. Global Hard Shell Car Tents Revenue by Application (2019-2024)
- Table 13. Global Hard Shell Car Tents Revenue Market Share by Application (2019-2024)
- Table 14. Global Hard Shell Car Tents Sale Price by Application (2019-2024) & (US\$/Unit)
- Table 15. Global Hard Shell Car Tents Sales by Company (2019-2024) & (K Units)
- Table 16. Global Hard Shell Car Tents Sales Market Share by Company (2019-2024)
- Table 17. Global Hard Shell Car Tents Revenue by Company (2019-2024) (\$ Millions)
- Table 18. Global Hard Shell Car Tents Revenue Market Share by Company (2019-2024)
- Table 19. Global Hard Shell Car Tents Sale Price by Company (2019-2024) & (US\$/Unit)
- Table 20. Key Manufacturers Hard Shell Car Tents Producing Area Distribution and Sales Area
- Table 21. Players Hard Shell Car Tents Products Offered
- Table 22. Hard Shell Car Tents Concentration Ratio (CR3, CR5 and CR10) & (2019-2024)
- Table 23. New Products and Potential Entrants
- Table 24. Mergers & Acquisitions, Expansion
- Table 25. Global Hard Shell Car Tents Sales by Geographic Region (2019-2024) & (K Units)
- Table 26. Global Hard Shell Car Tents Sales Market Share Geographic Region



(2019-2024)

Table 27. Global Hard Shell Car Tents Revenue by Geographic Region (2019-2024) & (\$ millions)

Table 28. Global Hard Shell Car Tents Revenue Market Share by Geographic Region (2019-2024)

Table 29. Global Hard Shell Car Tents Sales by Country/Region (2019-2024) & (K Units)

Table 30. Global Hard Shell Car Tents Sales Market Share by Country/Region (2019-2024)

Table 31. Global Hard Shell Car Tents Revenue by Country/Region (2019-2024) & (\$ millions)

Table 32. Global Hard Shell Car Tents Revenue Market Share by Country/Region (2019-2024)

Table 33. Americas Hard Shell Car Tents Sales by Country (2019-2024) & (K Units)

Table 34. Americas Hard Shell Car Tents Sales Market Share by Country (2019-2024)

Table 35. Americas Hard Shell Car Tents Revenue by Country (2019-2024) & (\$ Millions)

Table 36. Americas Hard Shell Car Tents Revenue Market Share by Country (2019-2024)

Table 37. Americas Hard Shell Car Tents Sales by Type (2019-2024) & (K Units)

Table 38. Americas Hard Shell Car Tents Sales by Application (2019-2024) & (K Units)

Table 39. APAC Hard Shell Car Tents Sales by Region (2019-2024) & (K Units)

Table 40. APAC Hard Shell Car Tents Sales Market Share by Region (2019-2024)

Table 41. APAC Hard Shell Car Tents Revenue by Region (2019-2024) & (\$ Millions)

Table 42. APAC Hard Shell Car Tents Revenue Market Share by Region (2019-2024)

Table 43. APAC Hard Shell Car Tents Sales by Type (2019-2024) & (K Units)

Table 44. APAC Hard Shell Car Tents Sales by Application (2019-2024) & (K Units)

Table 45. Europe Hard Shell Car Tents Sales by Country (2019-2024) & (K Units)

Table 46. Europe Hard Shell Car Tents Sales Market Share by Country (2019-2024)

Table 47. Europe Hard Shell Car Tents Revenue by Country (2019-2024) & (\$ Millions)

Table 48. Europe Hard Shell Car Tents Revenue Market Share by Country (2019-2024)

Table 49. Europe Hard Shell Car Tents Sales by Type (2019-2024) & (K Units)

Table 50. Europe Hard Shell Car Tents Sales by Application (2019-2024) & (K Units)

Table 51. Middle East & Africa Hard Shell Car Tents Sales by Country (2019-2024) & (K Units)

Table 52. Middle East & Africa Hard Shell Car Tents Sales Market Share by Country (2019-2024)

Table 53. Middle East & Africa Hard Shell Car Tents Revenue by Country (2019-2024) & (\$ Millions)



- Table 54. Middle East & Africa Hard Shell Car Tents Revenue Market Share by Country (2019-2024)
- Table 55. Middle East & Africa Hard Shell Car Tents Sales by Type (2019-2024) & (K Units)
- Table 56. Middle East & Africa Hard Shell Car Tents Sales by Application (2019-2024) & (K Units)
- Table 57. Key Market Drivers & Growth Opportunities of Hard Shell Car Tents
- Table 58. Key Market Challenges & Risks of Hard Shell Car Tents
- Table 59. Key Industry Trends of Hard Shell Car Tents
- Table 60. Hard Shell Car Tents Raw Material
- Table 61. Key Suppliers of Raw Materials
- Table 62. Hard Shell Car Tents Distributors List
- Table 63. Hard Shell Car Tents Customer List
- Table 64. Global Hard Shell Car Tents Sales Forecast by Region (2025-2030) & (K Units)
- Table 65. Global Hard Shell Car Tents Revenue Forecast by Region (2025-2030) & (\$ millions)
- Table 66. Americas Hard Shell Car Tents Sales Forecast by Country (2025-2030) & (K Units)
- Table 67. Americas Hard Shell Car Tents Revenue Forecast by Country (2025-2030) & (\$ millions)
- Table 68. APAC Hard Shell Car Tents Sales Forecast by Region (2025-2030) & (K Units)
- Table 69. APAC Hard Shell Car Tents Revenue Forecast by Region (2025-2030) & (\$ millions)
- Table 70. Europe Hard Shell Car Tents Sales Forecast by Country (2025-2030) & (K Units)
- Table 71. Europe Hard Shell Car Tents Revenue Forecast by Country (2025-2030) & (\$ millions)
- Table 72. Middle East & Africa Hard Shell Car Tents Sales Forecast by Country (2025-2030) & (K Units)
- Table 73. Middle East & Africa Hard Shell Car Tents Revenue Forecast by Country (2025-2030) & (\$ millions)
- Table 74. Global Hard Shell Car Tents Sales Forecast by Type (2025-2030) & (K Units)
- Table 75. Global Hard Shell Car Tents Revenue Forecast by Type (2025-2030) & (\$ Millions)
- Table 76. Global Hard Shell Car Tents Sales Forecast by Application (2025-2030) & (K Units)
- Table 77. Global Hard Shell Car Tents Revenue Forecast by Application (2025-2030) &



(\$ Millions)

Table 78. Thule Basic Information, Hard Shell Car Tents Manufacturing Base, Sales Area and Its Competitors

Table 79. Thule Hard Shell Car Tents Product Portfolios and Specifications

Table 80. Thule Hard Shell Car Tents Sales (K Units), Revenue (\$ Million), Price (US\$/Unit) and Gross Margin (2019-2024)

Table 81. Thule Main Business

Table 82. Thule Latest Developments

Table 83. Dometic Basic Information, Hard Shell Car Tents Manufacturing Base, Sales Area and Its Competitors

Table 84. Dometic Hard Shell Car Tents Product Portfolios and Specifications

Table 85. Dometic Hard Shell Car Tents Sales (K Units), Revenue (\$ Million), Price (US\$/Unit) and Gross Margin (2019-2024)

Table 86. Dometic Main Business

Table 87. Dometic Latest Developments

Table 88. iKamper Basic Information, Hard Shell Car Tents Manufacturing Base, Sales Area and Its Competitors

Table 89. iKamper Hard Shell Car Tents Product Portfolios and Specifications

Table 90. iKamper Hard Shell Car Tents Sales (K Units), Revenue (\$ Million), Price (US\$/Unit) and Gross Margin (2019-2024)

Table 91. iKamper Main Business

Table 92. iKamper Latest Developments

Table 93. Alu-Cab Basic Information, Hard Shell Car Tents Manufacturing Base, Sales Area and Its Competitors

Table 94. Alu-Cab Hard Shell Car Tents Product Portfolios and Specifications

Table 95. Alu-Cab Hard Shell Car Tents Sales (K Units), Revenue (\$ Million), Price (US\$/Unit) and Gross Margin (2019-2024)

Table 96. Alu-Cab Main Business

Table 97. Alu-Cab Latest Developments

Table 98. James Baroud Basic Information, Hard Shell Car Tents Manufacturing Base, Sales Area and Its Competitors

Table 99. James Baroud Hard Shell Car Tents Product Portfolios and Specifications

Table 100. James Baroud Hard Shell Car Tents Sales (K Units), Revenue (\$ Million),

Price (US\$/Unit) and Gross Margin (2019-2024)

Table 101. James Baroud Main Business

Table 102. James Baroud Latest Developments

Table 103. Naitup Basic Information, Hard Shell Car Tents Manufacturing Base, Sales Area and Its Competitors

Table 104. Naitup Hard Shell Car Tents Product Portfolios and Specifications



Table 105. Naitup Hard Shell Car Tents Sales (K Units), Revenue (\$ Million), Price (US\$/Unit) and Gross Margin (2019-2024)

Table 106. Naitup Main Business

Table 107. Naitup Latest Developments

Table 108. Femkes Basic Information, Hard Shell Car Tents Manufacturing Base, Sales Area and Its Competitors

Table 109. Femkes Hard Shell Car Tents Product Portfolios and Specifications

Table 110. Femkes Hard Shell Car Tents Sales (K Units), Revenue (\$ Million), Price (US\$/Unit) and Gross Margin (2019-2024)

Table 111. Femkes Main Business

Table 112. Femkes Latest Developments

Table 113. TentBox Basic Information, Hard Shell Car Tents Manufacturing Base, Sales Area and Its Competitors

Table 114. TentBox Hard Shell Car Tents Product Portfolios and Specifications

Table 115. TentBox Hard Shell Car Tents Sales (K Units), Revenue (\$ Million), Price (US\$/Unit) and Gross Margin (2019-2024)

Table 116. TentBox Main Business

Table 117. TentBox Latest Developments

Table 118. Decathlon Basic Information, Hard Shell Car Tents Manufacturing Base,

Sales Area and Its Competitors

Table 119. Decathlon Hard Shell Car Tents Product Portfolios and Specifications

Table 120. Decathlon Hard Shell Car Tents Sales (K Units), Revenue (\$ Million), Price (US\$/Unit) and Gross Margin (2019-2024)

Table 121. Decathlon Main Business

Table 122. Decathlon Latest Developments

Table 123. Autohome Basic Information, Hard Shell Car Tents Manufacturing Base,

Sales Area and Its Competitors

Table 124. Autohome Hard Shell Car Tents Product Portfolios and Specifications

Table 125. Autohome Hard Shell Car Tents Sales (K Units), Revenue (\$ Million), Price (US\$/Unit) and Gross Margin (2019-2024)

Table 126. Autohome Main Business

Table 127. Autohome Latest Developments

Table 128. Yakima Basic Information, Hard Shell Car Tents Manufacturing Base, Sales Area and Its Competitors

Table 129. Yakima Hard Shell Car Tents Product Portfolios and Specifications

Table 130. Yakima Hard Shell Car Tents Sales (K Units), Revenue (\$ Million), Price

(US\$/Unit) and Gross Margin (2019-2024)

Table 131. Yakima Main Business

Table 132. Yakima Latest Developments



Table 133. 23ZERO Basic Information, Hard Shell Car Tents Manufacturing Base,

Sales Area and Its Competitors

Table 134. 23ZERO Hard Shell Car Tents Product Portfolios and Specifications

Table 135. 23ZERO Hard Shell Car Tents Sales (K Units), Revenue (\$ Million), Price

(US\$/Unit) and Gross Margin (2019-2024)

Table 136. 23ZERO Main Business

Table 137. 23ZERO Latest Developments

Table 138. ARB Basic Information, Hard Shell Car Tents Manufacturing Base, Sales Area and Its Competitors

Table 139. ARB Hard Shell Car Tents Product Portfolios and Specifications

Table 140. ARB Hard Shell Car Tents Sales (K Units), Revenue (\$ Million), Price

(US\$/Unit) and Gross Margin (2019-2024)

Table 141. ARB Main Business

Table 142. ARB Latest Developments

Table 143. Cascadia Vehicle Tents Basic Information, Hard Shell Car Tents

Manufacturing Base, Sales Area and Its Competitors

Table 144. Cascadia Vehicle Tents Hard Shell Car Tents Product Portfolios and Specifications

Table 145. Cascadia Vehicle Tents Hard Shell Car Tents Sales (K Units), Revenue (\$

Million), Price (US\$/Unit) and Gross Margin (2019-2024)

Table 146. Cascadia Vehicle Tents Main Business

Table 147. Cascadia Vehicle Tents Latest Developments

Table 148. Adventure Kings Basic Information, Hard Shell Car Tents Manufacturing

Base, Sales Area and Its Competitors

Table 149. Adventure Kings Hard Shell Car Tents Product Portfolios and Specifications

Table 150. Adventure Kings Hard Shell Car Tents Sales (K Units), Revenue (\$ Million),

Price (US\$/Unit) and Gross Margin (2019-2024)

Table 151. Adventure Kings Main Business

Table 152. Adventure Kings Latest Developments

Table 153. Darche Basic Information, Hard Shell Car Tents Manufacturing Base, Sales

Area and Its Competitors

Table 154. Darche Hard Shell Car Tents Product Portfolios and Specifications

Table 155. Darche Hard Shell Car Tents Sales (K Units), Revenue (\$ Million), Price

(US\$/Unit) and Gross Margin (2019-2024)

Table 156. Darche Main Business

Table 157. Darche Latest Developments

Table 158. Smittybilt Basic Information, Hard Shell Car Tents Manufacturing Base,

Sales Area and Its Competitors

Table 159. Smittybilt Hard Shell Car Tents Product Portfolios and Specifications



Table 160. Smittybilt Hard Shell Car Tents Sales (K Units), Revenue (\$ Million), Price (US\$/Unit) and Gross Margin (2019-2024)

Table 161. Smittybilt Main Business

Table 162. Smittybilt Latest Developments

Table 163. Roam Adventure Basic Information, Hard Shell Car Tents Manufacturing

Base, Sales Area and Its Competitors

Table 164. Roam Adventure Hard Shell Car Tents Product Portfolios and Specifications

Table 165. Roam Adventure Hard Shell Car Tents Sales (K Units), Revenue (\$ Million),

Price (US\$/Unit) and Gross Margin (2019-2024)

Table 166. Roam Adventure Main Business

Table 167. Roam Adventure Latest Developments



List Of Figures

LIST OF FIGURES

- Figure 1. Picture of Hard Shell Car Tents
- Figure 2. Hard Shell Car Tents Report Years Considered
- Figure 3. Research Objectives
- Figure 4. Research Methodology
- Figure 5. Research Process and Data Source
- Figure 6. Global Hard Shell Car Tents Sales Growth Rate 2019-2030 (K Units)
- Figure 7. Global Hard Shell Car Tents Revenue Growth Rate 2019-2030 (\$ Millions)
- Figure 8. Hard Shell Car Tents Sales by Region (2019, 2023 & 2030) & (\$ Millions)
- Figure 9. Product Picture of Individual People
- Figure 10. Product Picture of Multiple People
- Figure 11. Global Hard Shell Car Tents Sales Market Share by Type in 2023
- Figure 12. Global Hard Shell Car Tents Revenue Market Share by Type (2019-2024)
- Figure 13. Hard Shell Car Tents Consumed in Online Sales
- Figure 14. Global Hard Shell Car Tents Market: Online Sales (2019-2024) & (K Units)
- Figure 15. Hard Shell Car Tents Consumed in Offline Sales
- Figure 16. Global Hard Shell Car Tents Market: Offline Sales (2019-2024) & (K Units)
- Figure 17. Global Hard Shell Car Tents Sales Market Share by Application (2023)
- Figure 18. Global Hard Shell Car Tents Revenue Market Share by Application in 2023
- Figure 19. Hard Shell Car Tents Sales Market by Company in 2023 (K Units)
- Figure 20. Global Hard Shell Car Tents Sales Market Share by Company in 2023
- Figure 21. Hard Shell Car Tents Revenue Market by Company in 2023 (\$ Million)
- Figure 22. Global Hard Shell Car Tents Revenue Market Share by Company in 2023
- Figure 23. Global Hard Shell Car Tents Sales Market Share by Geographic Region (2019-2024)
- Figure 24. Global Hard Shell Car Tents Revenue Market Share by Geographic Region in 2023
- Figure 25. Americas Hard Shell Car Tents Sales 2019-2024 (K Units)
- Figure 26. Americas Hard Shell Car Tents Revenue 2019-2024 (\$ Millions)
- Figure 27. APAC Hard Shell Car Tents Sales 2019-2024 (K Units)
- Figure 28. APAC Hard Shell Car Tents Revenue 2019-2024 (\$ Millions)
- Figure 29. Europe Hard Shell Car Tents Sales 2019-2024 (K Units)
- Figure 30. Europe Hard Shell Car Tents Revenue 2019-2024 (\$ Millions)
- Figure 31. Middle East & Africa Hard Shell Car Tents Sales 2019-2024 (K Units)
- Figure 32. Middle East & Africa Hard Shell Car Tents Revenue 2019-2024 (\$ Millions)
- Figure 33. Americas Hard Shell Car Tents Sales Market Share by Country in 2023



- Figure 34. Americas Hard Shell Car Tents Revenue Market Share by Country in 2023
- Figure 35. Americas Hard Shell Car Tents Sales Market Share by Type (2019-2024)
- Figure 36. Americas Hard Shell Car Tents Sales Market Share by Application (2019-2024)
- Figure 37. United States Hard Shell Car Tents Revenue Growth 2019-2024 (\$ Millions)
- Figure 38. Canada Hard Shell Car Tents Revenue Growth 2019-2024 (\$ Millions)
- Figure 39. Mexico Hard Shell Car Tents Revenue Growth 2019-2024 (\$ Millions)
- Figure 40. Brazil Hard Shell Car Tents Revenue Growth 2019-2024 (\$ Millions)
- Figure 41. APAC Hard Shell Car Tents Sales Market Share by Region in 2023
- Figure 42. APAC Hard Shell Car Tents Revenue Market Share by Regions in 2023
- Figure 43. APAC Hard Shell Car Tents Sales Market Share by Type (2019-2024)
- Figure 44. APAC Hard Shell Car Tents Sales Market Share by Application (2019-2024)
- Figure 45. China Hard Shell Car Tents Revenue Growth 2019-2024 (\$ Millions)
- Figure 46. Japan Hard Shell Car Tents Revenue Growth 2019-2024 (\$ Millions)
- Figure 47. South Korea Hard Shell Car Tents Revenue Growth 2019-2024 (\$ Millions)
- Figure 48. Southeast Asia Hard Shell Car Tents Revenue Growth 2019-2024 (\$ Millions)
- Figure 49. India Hard Shell Car Tents Revenue Growth 2019-2024 (\$ Millions)
- Figure 50. Australia Hard Shell Car Tents Revenue Growth 2019-2024 (\$ Millions)
- Figure 51. China Taiwan Hard Shell Car Tents Revenue Growth 2019-2024 (\$ Millions)
- Figure 52. Europe Hard Shell Car Tents Sales Market Share by Country in 2023
- Figure 53. Europe Hard Shell Car Tents Revenue Market Share by Country in 2023
- Figure 54. Europe Hard Shell Car Tents Sales Market Share by Type (2019-2024)
- Figure 55. Europe Hard Shell Car Tents Sales Market Share by Application (2019-2024)
- Figure 56. Germany Hard Shell Car Tents Revenue Growth 2019-2024 (\$ Millions)
- Figure 57. France Hard Shell Car Tents Revenue Growth 2019-2024 (\$ Millions)
- Figure 58. UK Hard Shell Car Tents Revenue Growth 2019-2024 (\$ Millions)
- Figure 59. Italy Hard Shell Car Tents Revenue Growth 2019-2024 (\$ Millions)
- Figure 60. Russia Hard Shell Car Tents Revenue Growth 2019-2024 (\$ Millions)
- Figure 61. Middle East & Africa Hard Shell Car Tents Sales Market Share by Country in 2023
- Figure 62. Middle East & Africa Hard Shell Car Tents Revenue Market Share by Country in 2023
- Figure 63. Middle East & Africa Hard Shell Car Tents Sales Market Share by Type (2019-2024)
- Figure 64. Middle East & Africa Hard Shell Car Tents Sales Market Share by Application (2019-2024)
- Figure 65. Egypt Hard Shell Car Tents Revenue Growth 2019-2024 (\$ Millions)
- Figure 66. South Africa Hard Shell Car Tents Revenue Growth 2019-2024 (\$ Millions)



- Figure 67. Israel Hard Shell Car Tents Revenue Growth 2019-2024 (\$ Millions)
- Figure 68. Turkey Hard Shell Car Tents Revenue Growth 2019-2024 (\$ Millions)
- Figure 69. GCC Country Hard Shell Car Tents Revenue Growth 2019-2024 (\$ Millions)
- Figure 70. Manufacturing Cost Structure Analysis of Hard Shell Car Tents in 2023
- Figure 71. Manufacturing Process Analysis of Hard Shell Car Tents
- Figure 72. Industry Chain Structure of Hard Shell Car Tents
- Figure 73. Channels of Distribution
- Figure 74. Global Hard Shell Car Tents Sales Market Forecast by Region (2025-2030)
- Figure 75. Global Hard Shell Car Tents Revenue Market Share Forecast by Region (2025-2030)
- Figure 76. Global Hard Shell Car Tents Sales Market Share Forecast by Type (2025-2030)
- Figure 77. Global Hard Shell Car Tents Revenue Market Share Forecast by Type (2025-2030)
- Figure 78. Global Hard Shell Car Tents Sales Market Share Forecast by Application (2025-2030)
- Figure 79. Global Hard Shell Car Tents Revenue Market Share Forecast by Application (2025-2030)



I would like to order

Product name: Global Hard Shell Car Tents Market Growth 2024-2030
Product link: https://marketpublishers.com/r/GC2C3F7D584AEN.html

Price: US\$ 3,660.00 (Single User License / Electronic Delivery)

If you want to order Corporate License or Hard Copy, please, contact our Customer

Service:

info@marketpublishers.com

Payment

To pay by Credit Card (Visa, MasterCard, American Express, PayPal), please, click button on product page https://marketpublishers.com/r/GC2C3F7D584AEN.html

To pay by Wire Transfer, please, fill in your contact details in the form below:

First name:	
Last name:	
Email:	
Company:	
Address:	
City:	
Zip code:	
Country:	
Tel:	
Fax:	
Your message:	
	**All fields are required
	Custumer signature

Please, note that by ordering from marketpublishers.com you are agreeing to our Terms & Conditions at https://marketpublishers.com/docs/terms.html

To place an order via fax simply print this form, fill in the information below and fax the completed form to +44 20 7900 3970