

# Global Hard Folding Tonneau Cover Market Growth 2023-2029

https://marketpublishers.com/r/G96819342418EN.html

Date: November 2023

Pages: 107

Price: US\$ 3,660.00 (Single User License)

ID: G96819342418EN

# **Abstracts**

The report requires updating with new data and is sent in 48 hours after order is placed.

According to our LPI (LP Information) latest study, the global Hard Folding Tonneau Cover market size was valued at US\$ million in 2022. With growing demand in downstream market, the Hard Folding Tonneau Cover is forecast to a readjusted size of US\$ million by 2029 with a CAGR of % during review period.

The research report highlights the growth potential of the global Hard Folding Tonneau Cover market. Hard Folding Tonneau Cover are expected to show stable growth in the future market. However, product differentiation, reducing costs, and supply chain optimization remain crucial for the widespread adoption of Hard Folding Tonneau Cover. Market players need to invest in research and development, forge strategic partnerships, and align their offerings with evolving consumer preferences to capitalize on the immense opportunities presented by the Hard Folding Tonneau Cover market.

#### Key Features:

The report on Hard Folding Tonneau Cover market reflects various aspects and provide valuable insights into the industry.

Market Size and Growth: The research report provide an overview of the current size and growth of the Hard Folding Tonneau Cover market. It may include historical data, market segmentation by Type (e.g., Retractable Tonneau Cover, One-piece Tonneau Cover), and regional breakdowns.

Market Drivers and Challenges: The report can identify and analyse the factors driving



the growth of the Hard Folding Tonneau Cover market, such as government regulations, environmental concerns, technological advancements, and changing consumer preferences. It can also highlight the challenges faced by the industry, including infrastructure limitations, range anxiety, and high upfront costs.

Competitive Landscape: The research report provides analysis of the competitive landscape within the Hard Folding Tonneau Cover market. It includes profiles of key players, their market share, strategies, and product offerings. The report can also highlight emerging players and their potential impact on the market.

Technological Developments: The research report can delve into the latest technological developments in the Hard Folding Tonneau Cover industry. This include advancements in Hard Folding Tonneau Cover technology, Hard Folding Tonneau Cover new entrants, Hard Folding Tonneau Cover new investment, and other innovations that are shaping the future of Hard Folding Tonneau Cover.

Downstream Procumbent Preference: The report can shed light on customer procumbent behaviour and adoption trends in the Hard Folding Tonneau Cover market. It includes factors influencing customer 'purchasing decisions, preferences for Hard Folding Tonneau Cover product.

Government Policies and Incentives: The research report analyse the impact of government policies and incentives on the Hard Folding Tonneau Cover market. This may include an assessment of regulatory frameworks, subsidies, tax incentives, and other measures aimed at promoting Hard Folding Tonneau Cover market. The report also evaluates the effectiveness of these policies in driving market growth.

Environmental Impact and Sustainability: The research report assess the environmental impact and sustainability aspects of the Hard Folding Tonneau Cover market.

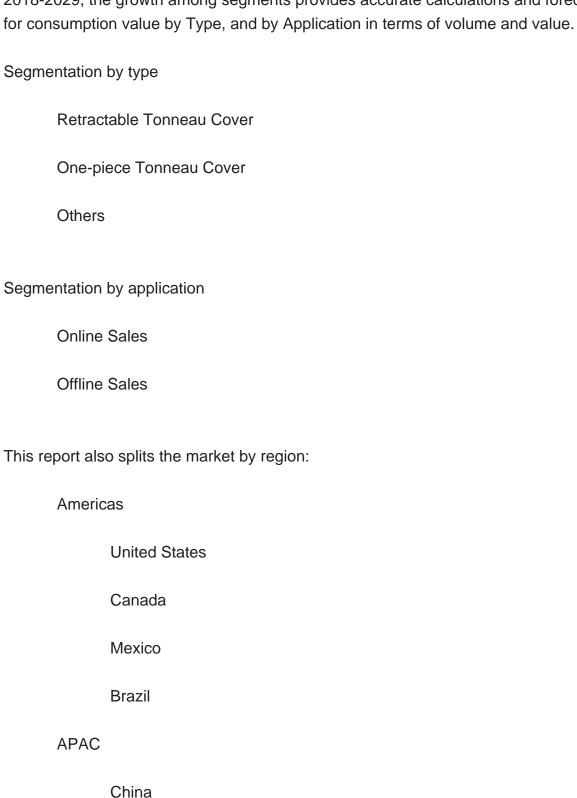
Market Forecasts and Future Outlook: Based on the analysis conducted, the research report provide market forecasts and outlook for the Hard Folding Tonneau Cover industry. This includes projections of market size, growth rates, regional trends, and predictions on technological advancements and policy developments.

Recommendations and Opportunities: The report conclude with recommendations for industry stakeholders, policymakers, and investors. It highlights potential opportunities for market players to capitalize on emerging trends, overcome challenges, and contribute to the growth and development of the Hard Folding Tonneau Cover market.

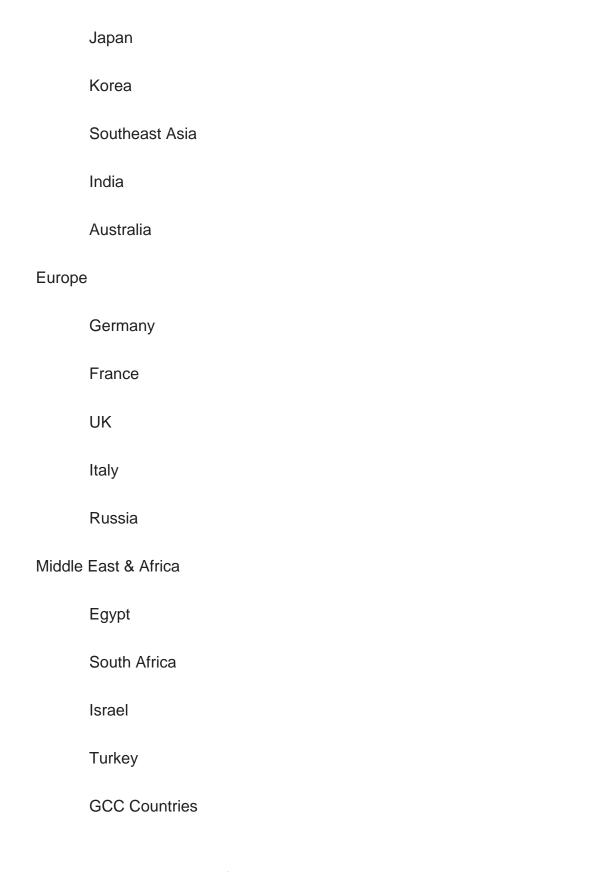


## Market Segmentation:

Hard Folding Tonneau Cover market is split by Type and by Application. For the period 2018-2029, the growth among segments provides accurate calculations and forecasts for consumption value by Type, and by Application in terms of volume and value.

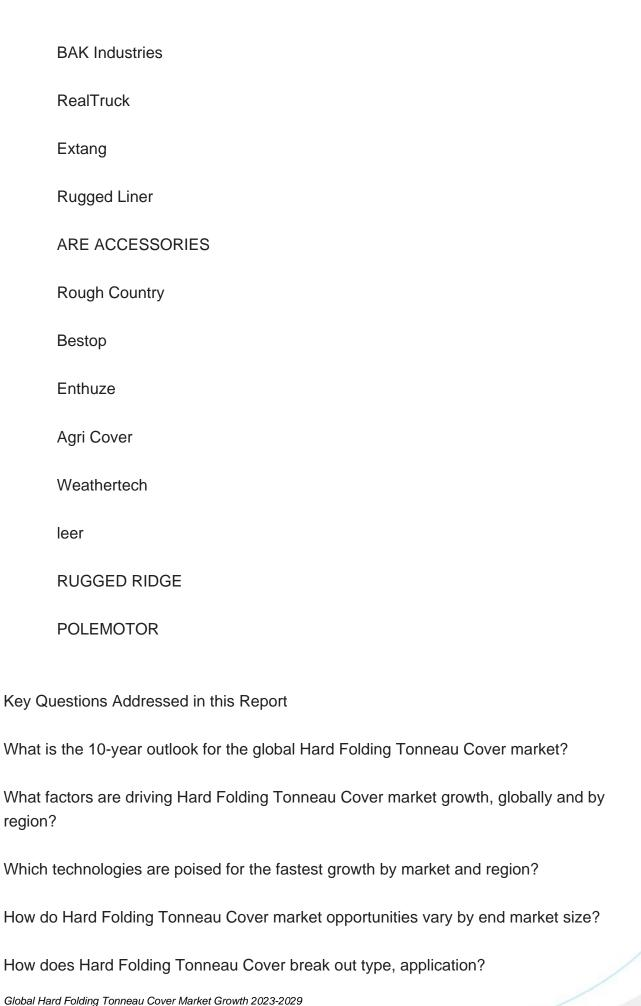






The below companies that are profiled have been selected based on inputs gathered from primary experts and analyzing the company's coverage, product portfolio, its market penetration.







### **Contents**

#### 1 SCOPE OF THE REPORT

- 1.1 Market Introduction
- 1.2 Years Considered
- 1.3 Research Objectives
- 1.4 Market Research Methodology
- 1.5 Research Process and Data Source
- 1.6 Economic Indicators
- 1.7 Currency Considered
- 1.8 Market Estimation Caveats

#### **2 EXECUTIVE SUMMARY**

- 2.1 World Market Overview
  - 2.1.1 Global Hard Folding Tonneau Cover Annual Sales 2018-2029
- 2.1.2 World Current & Future Analysis for Hard Folding Tonneau Cover by Geographic Region, 2018, 2022 & 2029
- 2.1.3 World Current & Future Analysis for Hard Folding Tonneau Cover by Country/Region, 2018, 2022 & 2029
- 2.2 Hard Folding Tonneau Cover Segment by Type
  - 2.2.1 Retractable Tonneau Cover
  - 2.2.2 One-piece Tonneau Cover
  - 2.2.3 Others
- 2.3 Hard Folding Tonneau Cover Sales by Type
  - 2.3.1 Global Hard Folding Tonneau Cover Sales Market Share by Type (2018-2023)
- 2.3.2 Global Hard Folding Tonneau Cover Revenue and Market Share by Type (2018-2023)
  - 2.3.3 Global Hard Folding Tonneau Cover Sale Price by Type (2018-2023)
- 2.4 Hard Folding Tonneau Cover Segment by Application
  - 2.4.1 Online Sales
  - 2.4.2 Offline Sales
- 2.5 Hard Folding Tonneau Cover Sales by Application
- 2.5.1 Global Hard Folding Tonneau Cover Sale Market Share by Application (2018-2023)
- 2.5.2 Global Hard Folding Tonneau Cover Revenue and Market Share by Application (2018-2023)
- 2.5.3 Global Hard Folding Tonneau Cover Sale Price by Application (2018-2023)



#### 3 GLOBAL HARD FOLDING TONNEAU COVER BY COMPANY

- 3.1 Global Hard Folding Tonneau Cover Breakdown Data by Company
  - 3.1.1 Global Hard Folding Tonneau Cover Annual Sales by Company (2018-2023)
- 3.1.2 Global Hard Folding Tonneau Cover Sales Market Share by Company (2018-2023)
- 3.2 Global Hard Folding Tonneau Cover Annual Revenue by Company (2018-2023)
  - 3.2.1 Global Hard Folding Tonneau Cover Revenue by Company (2018-2023)
- 3.2.2 Global Hard Folding Tonneau Cover Revenue Market Share by Company (2018-2023)
- 3.3 Global Hard Folding Tonneau Cover Sale Price by Company
- 3.4 Key Manufacturers Hard Folding Tonneau Cover Producing Area Distribution, Sales Area, Product Type
  - 3.4.1 Key Manufacturers Hard Folding Tonneau Cover Product Location Distribution
  - 3.4.2 Players Hard Folding Tonneau Cover Products Offered
- 3.5 Market Concentration Rate Analysis
  - 3.5.1 Competition Landscape Analysis
  - 3.5.2 Concentration Ratio (CR3, CR5 and CR10) & (2018-2023)
- 3.6 New Products and Potential Entrants
- 3.7 Mergers & Acquisitions, Expansion

# 4 WORLD HISTORIC REVIEW FOR HARD FOLDING TONNEAU COVER BY GEOGRAPHIC REGION

- 4.1 World Historic Hard Folding Tonneau Cover Market Size by Geographic Region (2018-2023)
- 4.1.1 Global Hard Folding Tonneau Cover Annual Sales by Geographic Region (2018-2023)
- 4.1.2 Global Hard Folding Tonneau Cover Annual Revenue by Geographic Region (2018-2023)
- 4.2 World Historic Hard Folding Tonneau Cover Market Size by Country/Region (2018-2023)
- 4.2.1 Global Hard Folding Tonneau Cover Annual Sales by Country/Region (2018-2023)
- 4.2.2 Global Hard Folding Tonneau Cover Annual Revenue by Country/Region (2018-2023)
- 4.3 Americas Hard Folding Tonneau Cover Sales Growth
- 4.4 APAC Hard Folding Tonneau Cover Sales Growth



- 4.5 Europe Hard Folding Tonneau Cover Sales Growth
- 4.6 Middle East & Africa Hard Folding Tonneau Cover Sales Growth

#### **5 AMERICAS**

- 5.1 Americas Hard Folding Tonneau Cover Sales by Country
  - 5.1.1 Americas Hard Folding Tonneau Cover Sales by Country (2018-2023)
- 5.1.2 Americas Hard Folding Tonneau Cover Revenue by Country (2018-2023)
- 5.2 Americas Hard Folding Tonneau Cover Sales by Type
- 5.3 Americas Hard Folding Tonneau Cover Sales by Application
- 5.4 United States
- 5.5 Canada
- 5.6 Mexico
- 5.7 Brazil

#### 6 APAC

- 6.1 APAC Hard Folding Tonneau Cover Sales by Region
  - 6.1.1 APAC Hard Folding Tonneau Cover Sales by Region (2018-2023)
  - 6.1.2 APAC Hard Folding Tonneau Cover Revenue by Region (2018-2023)
- 6.2 APAC Hard Folding Tonneau Cover Sales by Type
- 6.3 APAC Hard Folding Tonneau Cover Sales by Application
- 6.4 China
- 6.5 Japan
- 6.6 South Korea
- 6.7 Southeast Asia
- 6.8 India
- 6.9 Australia
- 6.10 China Taiwan

#### **7 EUROPE**

- 7.1 Europe Hard Folding Tonneau Cover by Country
- 7.1.1 Europe Hard Folding Tonneau Cover Sales by Country (2018-2023)
- 7.1.2 Europe Hard Folding Tonneau Cover Revenue by Country (2018-2023)
- 7.2 Europe Hard Folding Tonneau Cover Sales by Type
- 7.3 Europe Hard Folding Tonneau Cover Sales by Application
- 7.4 Germany
- 7.5 France



- 7.6 UK
- 7.7 Italy
- 7.8 Russia

#### **8 MIDDLE EAST & AFRICA**

- 8.1 Middle East & Africa Hard Folding Tonneau Cover by Country
  - 8.1.1 Middle East & Africa Hard Folding Tonneau Cover Sales by Country (2018-2023)
- 8.1.2 Middle East & Africa Hard Folding Tonneau Cover Revenue by Country (2018-2023)
- 8.2 Middle East & Africa Hard Folding Tonneau Cover Sales by Type
- 8.3 Middle East & Africa Hard Folding Tonneau Cover Sales by Application
- 8.4 Egypt
- 8.5 South Africa
- 8.6 Israel
- 8.7 Turkey
- 8.8 GCC Countries

#### 9 MARKET DRIVERS, CHALLENGES AND TRENDS

- 9.1 Market Drivers & Growth Opportunities
- 9.2 Market Challenges & Risks
- 9.3 Industry Trends

#### 10 MANUFACTURING COST STRUCTURE ANALYSIS

- 10.1 Raw Material and Suppliers
- 10.2 Manufacturing Cost Structure Analysis of Hard Folding Tonneau Cover
- 10.3 Manufacturing Process Analysis of Hard Folding Tonneau Cover
- 10.4 Industry Chain Structure of Hard Folding Tonneau Cover

#### 11 MARKETING, DISTRIBUTORS AND CUSTOMER

- 11.1 Sales Channel
  - 11.1.1 Direct Channels
  - 11.1.2 Indirect Channels
- 11.2 Hard Folding Tonneau Cover Distributors
- 11.3 Hard Folding Tonneau Cover Customer



# 12 WORLD FORECAST REVIEW FOR HARD FOLDING TONNEAU COVER BY GEOGRAPHIC REGION

- 12.1 Global Hard Folding Tonneau Cover Market Size Forecast by Region
  - 12.1.1 Global Hard Folding Tonneau Cover Forecast by Region (2024-2029)
- 12.1.2 Global Hard Folding Tonneau Cover Annual Revenue Forecast by Region (2024-2029)
- 12.2 Americas Forecast by Country
- 12.3 APAC Forecast by Region
- 12.4 Europe Forecast by Country
- 12.5 Middle East & Africa Forecast by Country
- 12.6 Global Hard Folding Tonneau Cover Forecast by Type
- 12.7 Global Hard Folding Tonneau Cover Forecast by Application

#### 13 KEY PLAYERS ANALYSIS

- 13.1 BAK Industries
  - 13.1.1 BAK Industries Company Information
- 13.1.2 BAK Industries Hard Folding Tonneau Cover Product Portfolios and Specifications
- 13.1.3 BAK Industries Hard Folding Tonneau Cover Sales, Revenue, Price and Gross Margin (2018-2023)
  - 13.1.4 BAK Industries Main Business Overview
  - 13.1.5 BAK Industries Latest Developments
- 13.2 RealTruck
  - 13.2.1 RealTruck Company Information
  - 13.2.2 RealTruck Hard Folding Tonneau Cover Product Portfolios and Specifications
- 13.2.3 RealTruck Hard Folding Tonneau Cover Sales, Revenue, Price and Gross Margin (2018-2023)
  - 13.2.4 RealTruck Main Business Overview
  - 13.2.5 RealTruck Latest Developments
- 13.3 Extang
  - 13.3.1 Extang Company Information
  - 13.3.2 Extang Hard Folding Tonneau Cover Product Portfolios and Specifications
- 13.3.3 Extang Hard Folding Tonneau Cover Sales, Revenue, Price and Gross Margin (2018-2023)
  - 13.3.4 Extang Main Business Overview
  - 13.3.5 Extang Latest Developments
- 13.4 Rugged Liner



- 13.4.1 Rugged Liner Company Information
- 13.4.2 Rugged Liner Hard Folding Tonneau Cover Product Portfolios and Specifications
- 13.4.3 Rugged Liner Hard Folding Tonneau Cover Sales, Revenue, Price and Gross Margin (2018-2023)
  - 13.4.4 Rugged Liner Main Business Overview
  - 13.4.5 Rugged Liner Latest Developments
- 13.5 ARE ACCESSORIES
  - 13.5.1 ARE ACCESSORIES Company Information
- 13.5.2 ARE ACCESSORIES Hard Folding Tonneau Cover Product Portfolios and Specifications
- 13.5.3 ARE ACCESSORIES Hard Folding Tonneau Cover Sales, Revenue, Price and Gross Margin (2018-2023)
  - 13.5.4 ARE ACCESSORIES Main Business Overview
  - 13.5.5 ARE ACCESSORIES Latest Developments
- 13.6 Rough Country
  - 13.6.1 Rough Country Company Information
- 13.6.2 Rough Country Hard Folding Tonneau Cover Product Portfolios and Specifications
- 13.6.3 Rough Country Hard Folding Tonneau Cover Sales, Revenue, Price and Gross Margin (2018-2023)
  - 13.6.4 Rough Country Main Business Overview
  - 13.6.5 Rough Country Latest Developments
- 13.7 Bestop
  - 13.7.1 Bestop Company Information
  - 13.7.2 Bestop Hard Folding Tonneau Cover Product Portfolios and Specifications
- 13.7.3 Bestop Hard Folding Tonneau Cover Sales, Revenue, Price and Gross Margin (2018-2023)
  - 13.7.4 Bestop Main Business Overview
  - 13.7.5 Bestop Latest Developments
- 13.8 Enthuze
  - 13.8.1 Enthuze Company Information
  - 13.8.2 Enthuze Hard Folding Tonneau Cover Product Portfolios and Specifications
- 13.8.3 Enthuze Hard Folding Tonneau Cover Sales, Revenue, Price and Gross Margin (2018-2023)
  - 13.8.4 Enthuze Main Business Overview
  - 13.8.5 Enthuze Latest Developments
- 13.9 Agri Cover
- 13.9.1 Agri Cover Company Information



- 13.9.2 Agri Cover Hard Folding Tonneau Cover Product Portfolios and Specifications
- 13.9.3 Agri Cover Hard Folding Tonneau Cover Sales, Revenue, Price and Gross Margin (2018-2023)
  - 13.9.4 Agri Cover Main Business Overview
  - 13.9.5 Agri Cover Latest Developments
- 13.10 Weathertech
  - 13.10.1 Weathertech Company Information
- 13.10.2 Weathertech Hard Folding Tonneau Cover Product Portfolios and Specifications
- 13.10.3 Weathertech Hard Folding Tonneau Cover Sales, Revenue, Price and Gross Margin (2018-2023)
  - 13.10.4 Weathertech Main Business Overview
  - 13.10.5 Weathertech Latest Developments
- 13.11 leer
  - 13.11.1 leer Company Information
- 13.11.2 leer Hard Folding Tonneau Cover Product Portfolios and Specifications
- 13.11.3 leer Hard Folding Tonneau Cover Sales, Revenue, Price and Gross Margin (2018-2023)
  - 13.11.4 leer Main Business Overview
  - 13.11.5 leer Latest Developments
- 13.12 RUGGED RIDGE
  - 13.12.1 RUGGED RIDGE Company Information
- 13.12.2 RUGGED RIDGE Hard Folding Tonneau Cover Product Portfolios and Specifications
- 13.12.3 RUGGED RIDGE Hard Folding Tonneau Cover Sales, Revenue, Price and Gross Margin (2018-2023)
  - 13.12.4 RUGGED RIDGE Main Business Overview
  - 13.12.5 RUGGED RIDGE Latest Developments
- 13.13 POLEMOTOR
  - 13.13.1 POLEMOTOR Company Information
- 13.13.2 POLEMOTOR Hard Folding Tonneau Cover Product Portfolios and Specifications
- 13.13.3 POLEMOTOR Hard Folding Tonneau Cover Sales, Revenue, Price and Gross Margin (2018-2023)
  - 13.13.4 POLEMOTOR Main Business Overview
  - 13.13.5 POLEMOTOR Latest Developments

#### 14 RESEARCH FINDINGS AND CONCLUSION







## **List Of Tables**

#### LIST OF TABLES

- Table 1. Hard Folding Tonneau Cover Annual Sales CAGR by Geographic Region (2018, 2022 & 2029) & (\$ millions)
- Table 2. Hard Folding Tonneau Cover Annual Sales CAGR by Country/Region (2018, 2022 & 2029) & (\$ millions)
- Table 3. Major Players of Retractable Tonneau Cover
- Table 4. Major Players of One-piece Tonneau Cover
- Table 5. Major Players of Others
- Table 6. Global Hard Folding Tonneau Cover Sales by Type (2018-2023) & (K Units)
- Table 7. Global Hard Folding Tonneau Cover Sales Market Share by Type (2018-2023)
- Table 8. Global Hard Folding Tonneau Cover Revenue by Type (2018-2023) & (\$ million)
- Table 9. Global Hard Folding Tonneau Cover Revenue Market Share by Type (2018-2023)
- Table 10. Global Hard Folding Tonneau Cover Sale Price by Type (2018-2023) & (US\$/Unit)
- Table 11. Global Hard Folding Tonneau Cover Sales by Application (2018-2023) & (K Units)
- Table 12. Global Hard Folding Tonneau Cover Sales Market Share by Application (2018-2023)
- Table 13. Global Hard Folding Tonneau Cover Revenue by Application (2018-2023)
- Table 14. Global Hard Folding Tonneau Cover Revenue Market Share by Application (2018-2023)
- Table 15. Global Hard Folding Tonneau Cover Sale Price by Application (2018-2023) & (US\$/Unit)
- Table 16. Global Hard Folding Tonneau Cover Sales by Company (2018-2023) & (K Units)
- Table 17. Global Hard Folding Tonneau Cover Sales Market Share by Company (2018-2023)
- Table 18. Global Hard Folding Tonneau Cover Revenue by Company (2018-2023) (\$ Millions)
- Table 19. Global Hard Folding Tonneau Cover Revenue Market Share by Company (2018-2023)
- Table 20. Global Hard Folding Tonneau Cover Sale Price by Company (2018-2023) & (US\$/Unit)
- Table 21. Key Manufacturers Hard Folding Tonneau Cover Producing Area Distribution



- and Sales Area
- Table 22. Players Hard Folding Tonneau Cover Products Offered
- Table 23. Hard Folding Tonneau Cover Concentration Ratio (CR3, CR5 and CR10) & (2018-2023)
- Table 24. New Products and Potential Entrants
- Table 25. Mergers & Acquisitions, Expansion
- Table 26. Global Hard Folding Tonneau Cover Sales by Geographic Region (2018-2023) & (K Units)
- Table 27. Global Hard Folding Tonneau Cover Sales Market Share Geographic Region (2018-2023)
- Table 28. Global Hard Folding Tonneau Cover Revenue by Geographic Region (2018-2023) & (\$ millions)
- Table 29. Global Hard Folding Tonneau Cover Revenue Market Share by Geographic Region (2018-2023)
- Table 30. Global Hard Folding Tonneau Cover Sales by Country/Region (2018-2023) & (K Units)
- Table 31. Global Hard Folding Tonneau Cover Sales Market Share by Country/Region (2018-2023)
- Table 32. Global Hard Folding Tonneau Cover Revenue by Country/Region (2018-2023) & (\$ millions)
- Table 33. Global Hard Folding Tonneau Cover Revenue Market Share by Country/Region (2018-2023)
- Table 34. Americas Hard Folding Tonneau Cover Sales by Country (2018-2023) & (K Units)
- Table 35. Americas Hard Folding Tonneau Cover Sales Market Share by Country (2018-2023)
- Table 36. Americas Hard Folding Tonneau Cover Revenue by Country (2018-2023) & (\$ Millions)
- Table 37. Americas Hard Folding Tonneau Cover Revenue Market Share by Country (2018-2023)
- Table 38. Americas Hard Folding Tonneau Cover Sales by Type (2018-2023) & (K Units)
- Table 39. Americas Hard Folding Tonneau Cover Sales by Application (2018-2023) & (K Units)
- Table 40. APAC Hard Folding Tonneau Cover Sales by Region (2018-2023) & (K Units)
- Table 41. APAC Hard Folding Tonneau Cover Sales Market Share by Region (2018-2023)
- Table 42. APAC Hard Folding Tonneau Cover Revenue by Region (2018-2023) & (\$ Millions)



- Table 43. APAC Hard Folding Tonneau Cover Revenue Market Share by Region (2018-2023)
- Table 44. APAC Hard Folding Tonneau Cover Sales by Type (2018-2023) & (K Units)
- Table 45. APAC Hard Folding Tonneau Cover Sales by Application (2018-2023) & (K Units)
- Table 46. Europe Hard Folding Tonneau Cover Sales by Country (2018-2023) & (K Units)
- Table 47. Europe Hard Folding Tonneau Cover Sales Market Share by Country (2018-2023)
- Table 48. Europe Hard Folding Tonneau Cover Revenue by Country (2018-2023) & (\$ Millions)
- Table 49. Europe Hard Folding Tonneau Cover Revenue Market Share by Country (2018-2023)
- Table 50. Europe Hard Folding Tonneau Cover Sales by Type (2018-2023) & (K Units)
- Table 51. Europe Hard Folding Tonneau Cover Sales by Application (2018-2023) & (K Units)
- Table 52. Middle East & Africa Hard Folding Tonneau Cover Sales by Country (2018-2023) & (K Units)
- Table 53. Middle East & Africa Hard Folding Tonneau Cover Sales Market Share by Country (2018-2023)
- Table 54. Middle East & Africa Hard Folding Tonneau Cover Revenue by Country (2018-2023) & (\$ Millions)
- Table 55. Middle East & Africa Hard Folding Tonneau Cover Revenue Market Share by Country (2018-2023)
- Table 56. Middle East & Africa Hard Folding Tonneau Cover Sales by Type (2018-2023) & (K Units)
- Table 57. Middle East & Africa Hard Folding Tonneau Cover Sales by Application (2018-2023) & (K Units)
- Table 58. Key Market Drivers & Growth Opportunities of Hard Folding Tonneau Cover
- Table 59. Key Market Challenges & Risks of Hard Folding Tonneau Cover
- Table 60. Key Industry Trends of Hard Folding Tonneau Cover
- Table 61. Hard Folding Tonneau Cover Raw Material
- Table 62. Key Suppliers of Raw Materials
- Table 63. Hard Folding Tonneau Cover Distributors List
- Table 64. Hard Folding Tonneau Cover Customer List
- Table 65. Global Hard Folding Tonneau Cover Sales Forecast by Region (2024-2029) & (K Units)
- Table 66. Global Hard Folding Tonneau Cover Revenue Forecast by Region (2024-2029) & (\$ millions)



Table 67. Americas Hard Folding Tonneau Cover Sales Forecast by Country (2024-2029) & (K Units)

Table 68. Americas Hard Folding Tonneau Cover Revenue Forecast by Country (2024-2029) & (\$ millions)

Table 69. APAC Hard Folding Tonneau Cover Sales Forecast by Region (2024-2029) & (K Units)

Table 70. APAC Hard Folding Tonneau Cover Revenue Forecast by Region (2024-2029) & (\$ millions)

Table 71. Europe Hard Folding Tonneau Cover Sales Forecast by Country (2024-2029) & (K Units)

Table 72. Europe Hard Folding Tonneau Cover Revenue Forecast by Country (2024-2029) & (\$ millions)

Table 73. Middle East & Africa Hard Folding Tonneau Cover Sales Forecast by Country (2024-2029) & (K Units)

Table 74. Middle East & Africa Hard Folding Tonneau Cover Revenue Forecast by Country (2024-2029) & (\$ millions)

Table 75. Global Hard Folding Tonneau Cover Sales Forecast by Type (2024-2029) & (K Units)

Table 76. Global Hard Folding Tonneau Cover Revenue Forecast by Type (2024-2029) & (\$ Millions)

Table 77. Global Hard Folding Tonneau Cover Sales Forecast by Application (2024-2029) & (K Units)

Table 78. Global Hard Folding Tonneau Cover Revenue Forecast by Application (2024-2029) & (\$ Millions)

Table 79. BAK Industries Basic Information, Hard Folding Tonneau Cover Manufacturing Base, Sales Area and Its Competitors

Table 80. BAK Industries Hard Folding Tonneau Cover Product Portfolios and Specifications

Table 81. BAK Industries Hard Folding Tonneau Cover Sales (K Units), Revenue (\$ Million), Price (US\$/Unit) and Gross Margin (2018-2023)

Table 82. BAK Industries Main Business

Table 83. BAK Industries Latest Developments

Table 84. RealTruck Basic Information, Hard Folding Tonneau Cover Manufacturing Base, Sales Area and Its Competitors

Table 85. RealTruck Hard Folding Tonneau Cover Product Portfolios and Specifications

Table 86. RealTruck Hard Folding Tonneau Cover Sales (K Units), Revenue (\$ Million),

Price (US\$/Unit) and Gross Margin (2018-2023)

Table 87. RealTruck Main Business

Table 88. RealTruck Latest Developments



Table 89. Extang Basic Information, Hard Folding Tonneau Cover Manufacturing Base, Sales Area and Its Competitors

Table 90. Extang Hard Folding Tonneau Cover Product Portfolios and Specifications

Table 91. Extang Hard Folding Tonneau Cover Sales (K Units), Revenue (\$ Million),

Price (US\$/Unit) and Gross Margin (2018-2023)

Table 92. Extang Main Business

Table 93. Extang Latest Developments

Table 94. Rugged Liner Basic Information, Hard Folding Tonneau Cover Manufacturing

Base, Sales Area and Its Competitors

Table 95. Rugged Liner Hard Folding Tonneau Cover Product Portfolios and Specifications

Table 96. Rugged Liner Hard Folding Tonneau Cover Sales (K Units), Revenue (\$ Million), Price (US\$/Unit) and Gross Margin (2018-2023)

Table 97. Rugged Liner Main Business

Table 98. Rugged Liner Latest Developments

Table 99. ARE ACCESSORIES Basic Information, Hard Folding Tonneau Cover

Manufacturing Base, Sales Area and Its Competitors

Table 100. ARE ACCESSORIES Hard Folding Tonneau Cover Product Portfolios and Specifications

Table 101. ARE ACCESSORIES Hard Folding Tonneau Cover Sales (K Units),

Revenue (\$ Million), Price (US\$/Unit) and Gross Margin (2018-2023)

Table 102. ARE ACCESSORIES Main Business

Table 103. ARE ACCESSORIES Latest Developments

Table 104. Rough Country Basic Information, Hard Folding Tonneau Cover

Manufacturing Base, Sales Area and Its Competitors

Table 105. Rough Country Hard Folding Tonneau Cover Product Portfolios and Specifications

Table 106. Rough Country Hard Folding Tonneau Cover Sales (K Units), Revenue (\$

Million), Price (US\$/Unit) and Gross Margin (2018-2023)

Table 107. Rough Country Main Business

Table 108. Rough Country Latest Developments

Table 109. Bestop Basic Information, Hard Folding Tonneau Cover Manufacturing

Base, Sales Area and Its Competitors

Table 110. Bestop Hard Folding Tonneau Cover Product Portfolios and Specifications

Table 111. Bestop Hard Folding Tonneau Cover Sales (K Units), Revenue (\$ Million),

Price (US\$/Unit) and Gross Margin (2018-2023)

Table 112. Bestop Main Business

Table 113. Bestop Latest Developments

Table 114. Enthuze Basic Information, Hard Folding Tonneau Cover Manufacturing



Base, Sales Area and Its Competitors

Table 115. Enthuze Hard Folding Tonneau Cover Product Portfolios and Specifications

Table 116. Enthuze Hard Folding Tonneau Cover Sales (K Units), Revenue (\$ Million),

Price (US\$/Unit) and Gross Margin (2018-2023)

Table 117. Enthuze Main Business

Table 118. Enthuze Latest Developments

Table 119. Agri Cover Basic Information, Hard Folding Tonneau Cover Manufacturing

Base, Sales Area and Its Competitors

Table 120. Agri Cover Hard Folding Tonneau Cover Product Portfolios and

Specifications

Table 121. Agri Cover Hard Folding Tonneau Cover Sales (K Units), Revenue (\$

Million), Price (US\$/Unit) and Gross Margin (2018-2023)

Table 122. Agri Cover Main Business

Table 123. Agri Cover Latest Developments

Table 124. Weathertech Basic Information, Hard Folding Tonneau Cover Manufacturing

Base, Sales Area and Its Competitors

Table 125. Weathertech Hard Folding Tonneau Cover Product Portfolios and

Specifications

Table 126. Weathertech Hard Folding Tonneau Cover Sales (K Units), Revenue (\$

Million), Price (US\$/Unit) and Gross Margin (2018-2023)

Table 127. Weathertech Main Business

Table 128. Weathertech Latest Developments

Table 129. leer Basic Information, Hard Folding Tonneau Cover Manufacturing Base,

Sales Area and Its Competitors

Table 130. leer Hard Folding Tonneau Cover Product Portfolios and Specifications

Table 131. leer Hard Folding Tonneau Cover Sales (K Units), Revenue (\$ Million), Price

(US\$/Unit) and Gross Margin (2018-2023)

Table 132. leer Main Business

Table 133. leer Latest Developments

Table 134. RUGGED RIDGE Basic Information, Hard Folding Tonneau Cover

Manufacturing Base, Sales Area and Its Competitors

Table 135. RUGGED RIDGE Hard Folding Tonneau Cover Product Portfolios and

Specifications

Table 136. RUGGED RIDGE Hard Folding Tonneau Cover Sales (K Units), Revenue (\$

Million), Price (US\$/Unit) and Gross Margin (2018-2023)

Table 137. RUGGED RIDGE Main Business

Table 138. RUGGED RIDGE Latest Developments

Table 139. POLEMOTOR Basic Information, Hard Folding Tonneau Cover

Manufacturing Base, Sales Area and Its Competitors



Table 140. POLEMOTOR Hard Folding Tonneau Cover Product Portfolios and Specifications

Table 141. POLEMOTOR Hard Folding Tonneau Cover Sales (K Units), Revenue (\$ Million), Price (US\$/Unit) and Gross Margin (2018-2023)

Table 142. POLEMOTOR Main Business

Table 143. POLEMOTOR Latest Developments



# **List Of Figures**

#### **LIST OF FIGURES**

- Figure 1. Picture of Hard Folding Tonneau Cover
- Figure 2. Hard Folding Tonneau Cover Report Years Considered
- Figure 3. Research Objectives
- Figure 4. Research Methodology
- Figure 5. Research Process and Data Source
- Figure 6. Global Hard Folding Tonneau Cover Sales Growth Rate 2018-2029 (K Units)
- Figure 7. Global Hard Folding Tonneau Cover Revenue Growth Rate 2018-2029 (\$ Millions)
- Figure 8. Hard Folding Tonneau Cover Sales by Region (2018, 2022 & 2029) & (\$ Millions)
- Figure 9. Product Picture of Retractable Tonneau Cover
- Figure 10. Product Picture of One-piece Tonneau Cover
- Figure 11. Product Picture of Others
- Figure 12. Global Hard Folding Tonneau Cover Sales Market Share by Type in 2022
- Figure 13. Global Hard Folding Tonneau Cover Revenue Market Share by Type (2018-2023)
- Figure 14. Hard Folding Tonneau Cover Consumed in Online Sales
- Figure 15. Global Hard Folding Tonneau Cover Market: Online Sales (2018-2023) & (K Units)
- Figure 16. Hard Folding Tonneau Cover Consumed in Offline Sales
- Figure 17. Global Hard Folding Tonneau Cover Market: Offline Sales (2018-2023) & (K Units)
- Figure 18. Global Hard Folding Tonneau Cover Sales Market Share by Application (2022)
- Figure 19. Global Hard Folding Tonneau Cover Revenue Market Share by Application in 2022
- Figure 20. Hard Folding Tonneau Cover Sales Market by Company in 2022 (K Units)
- Figure 21. Global Hard Folding Tonneau Cover Sales Market Share by Company in 2022
- Figure 22. Hard Folding Tonneau Cover Revenue Market by Company in 2022 (\$ Million)
- Figure 23. Global Hard Folding Tonneau Cover Revenue Market Share by Company in 2022
- Figure 24. Global Hard Folding Tonneau Cover Sales Market Share by Geographic Region (2018-2023)



- Figure 25. Global Hard Folding Tonneau Cover Revenue Market Share by Geographic Region in 2022
- Figure 26. Americas Hard Folding Tonneau Cover Sales 2018-2023 (K Units)
- Figure 27. Americas Hard Folding Tonneau Cover Revenue 2018-2023 (\$ Millions)
- Figure 28. APAC Hard Folding Tonneau Cover Sales 2018-2023 (K Units)
- Figure 29. APAC Hard Folding Tonneau Cover Revenue 2018-2023 (\$ Millions)
- Figure 30. Europe Hard Folding Tonneau Cover Sales 2018-2023 (K Units)
- Figure 31. Europe Hard Folding Tonneau Cover Revenue 2018-2023 (\$ Millions)
- Figure 32. Middle East & Africa Hard Folding Tonneau Cover Sales 2018-2023 (K Units)
- Figure 33. Middle East & Africa Hard Folding Tonneau Cover Revenue 2018-2023 (\$ Millions)
- Figure 34. Americas Hard Folding Tonneau Cover Sales Market Share by Country in 2022
- Figure 35. Americas Hard Folding Tonneau Cover Revenue Market Share by Country in 2022
- Figure 36. Americas Hard Folding Tonneau Cover Sales Market Share by Type (2018-2023)
- Figure 37. Americas Hard Folding Tonneau Cover Sales Market Share by Application (2018-2023)
- Figure 38. United States Hard Folding Tonneau Cover Revenue Growth 2018-2023 (\$ Millions)
- Figure 39. Canada Hard Folding Tonneau Cover Revenue Growth 2018-2023 (\$ Millions)
- Figure 40. Mexico Hard Folding Tonneau Cover Revenue Growth 2018-2023 (\$ Millions)
- Figure 41. Brazil Hard Folding Tonneau Cover Revenue Growth 2018-2023 (\$ Millions)
- Figure 42. APAC Hard Folding Tonneau Cover Sales Market Share by Region in 2022
- Figure 43. APAC Hard Folding Tonneau Cover Revenue Market Share by Regions in 2022
- Figure 44. APAC Hard Folding Tonneau Cover Sales Market Share by Type (2018-2023)
- Figure 45. APAC Hard Folding Tonneau Cover Sales Market Share by Application (2018-2023)
- Figure 46. China Hard Folding Tonneau Cover Revenue Growth 2018-2023 (\$ Millions)
- Figure 47. Japan Hard Folding Tonneau Cover Revenue Growth 2018-2023 (\$ Millions)
- Figure 48. South Korea Hard Folding Tonneau Cover Revenue Growth 2018-2023 (\$ Millions)
- Figure 49. Southeast Asia Hard Folding Tonneau Cover Revenue Growth 2018-2023 (\$ Millions)



- Figure 50. India Hard Folding Tonneau Cover Revenue Growth 2018-2023 (\$ Millions)
- Figure 51. Australia Hard Folding Tonneau Cover Revenue Growth 2018-2023 (\$ Millions)
- Figure 52. China Taiwan Hard Folding Tonneau Cover Revenue Growth 2018-2023 (\$ Millions)
- Figure 53. Europe Hard Folding Tonneau Cover Sales Market Share by Country in 2022
- Figure 54. Europe Hard Folding Tonneau Cover Revenue Market Share by Country in 2022
- Figure 55. Europe Hard Folding Tonneau Cover Sales Market Share by Type (2018-2023)
- Figure 56. Europe Hard Folding Tonneau Cover Sales Market Share by Application (2018-2023)
- Figure 57. Germany Hard Folding Tonneau Cover Revenue Growth 2018-2023 (\$ Millions)
- Figure 58. France Hard Folding Tonneau Cover Revenue Growth 2018-2023 (\$ Millions)
- Figure 59. UK Hard Folding Tonneau Cover Revenue Growth 2018-2023 (\$ Millions)
- Figure 60. Italy Hard Folding Tonneau Cover Revenue Growth 2018-2023 (\$ Millions)
- Figure 61. Russia Hard Folding Tonneau Cover Revenue Growth 2018-2023 (\$ Millions)
- Figure 62. Middle East & Africa Hard Folding Tonneau Cover Sales Market Share by Country in 2022
- Figure 63. Middle East & Africa Hard Folding Tonneau Cover Revenue Market Share by Country in 2022
- Figure 64. Middle East & Africa Hard Folding Tonneau Cover Sales Market Share by Type (2018-2023)
- Figure 65. Middle East & Africa Hard Folding Tonneau Cover Sales Market Share by Application (2018-2023)
- Figure 66. Egypt Hard Folding Tonneau Cover Revenue Growth 2018-2023 (\$ Millions)
- Figure 67. South Africa Hard Folding Tonneau Cover Revenue Growth 2018-2023 (\$ Millions)
- Figure 68. Israel Hard Folding Tonneau Cover Revenue Growth 2018-2023 (\$ Millions)
- Figure 69. Turkey Hard Folding Tonneau Cover Revenue Growth 2018-2023 (\$ Millions)
- Figure 70. GCC Country Hard Folding Tonneau Cover Revenue Growth 2018-2023 (\$ Millions)
- Figure 71. Manufacturing Cost Structure Analysis of Hard Folding Tonneau Cover in 2022
- Figure 72. Manufacturing Process Analysis of Hard Folding Tonneau Cover
- Figure 73. Industry Chain Structure of Hard Folding Tonneau Cover
- Figure 74. Channels of Distribution



Figure 75. Global Hard Folding Tonneau Cover Sales Market Forecast by Region (2024-2029)

Figure 76. Global Hard Folding Tonneau Cover Revenue Market Share Forecast by Region (2024-2029)

Figure 77. Global Hard Folding Tonneau Cover Sales Market Share Forecast by Type (2024-2029)

Figure 78. Global Hard Folding Tonneau Cover Revenue Market Share Forecast by Type (2024-2029)

Figure 79. Global Hard Folding Tonneau Cover Sales Market Share Forecast by Application (2024-2029)

Figure 80. Global Hard Folding Tonneau Cover Revenue Market Share Forecast by Application (2024-2029)



#### I would like to order

Product name: Global Hard Folding Tonneau Cover Market Growth 2023-2029

Product link: https://marketpublishers.com/r/G96819342418EN.html

Price: US\$ 3,660.00 (Single User License / Electronic Delivery)

If you want to order Corporate License or Hard Copy, please, contact our Customer

Service:

info@marketpublishers.com

# **Payment**

First name: Last name:

To pay by Credit Card (Visa, MasterCard, American Express, PayPal), please, click button on product page <a href="https://marketpublishers.com/r/G96819342418EN.html">https://marketpublishers.com/r/G96819342418EN.html</a>

To pay by Wire Transfer, please, fill in your contact details in the form below:

Email:	
Company:	
Address:	
City:	
Zip code:	
Country:	
Tel:	
Fax:	
Your message:	
	**All fields are required
	Custumer signature

Please, note that by ordering from marketpublishers.com you are agreeing to our Terms & Conditions at <a href="https://marketpublishers.com/docs/terms.html">https://marketpublishers.com/docs/terms.html</a>

To place an order via fax simply print this form, fill in the information below and fax the completed form to +44 20 7900 3970