

Global Handheld PTZ Market Growth 2024-2030

https://marketpublishers.com/r/G74917DB384CEN.html

Date: June 2024

Pages: 123

Price: US\$ 3,660.00 (Single User License)

ID: G74917DB384CEN

Abstracts

The report requires updating with new data and is sent in 48 hours after order is placed.

According to our LPI (LP Information) latest study, the global Handheld PTZ market size was valued at US\$ million in 2023. With growing demand in downstream market, the Handheld PTZ is forecast to a readjusted size of US\$ million by 2030 with a CAGR of % during review period.

The research report highlights the growth potential of the global Handheld PTZ market. Handheld PTZ are expected to show stable growth in the future market. However, product differentiation, reducing costs, and supply chain optimization remain crucial for the widespread adoption of Handheld PTZ. Market players need to invest in research and development, forge strategic partnerships, and align their offerings with evolving consumer preferences to capitalize on the immense opportunities presented by the Handheld PTZ market.

A handheld Pan Tilt Zoom (PTZ) camera refers to a type of video surveillance device designed primarily for security purposes utilizing high-resolution imagery to capture distant targets through precise mechanical movements providing adjustable views based on user preferences ensuring comprehensive monitoring coverage within specific environments.

Key Features:

The report on Handheld PTZ market reflects various aspects and provide valuable insights into the industry.

Market Size and Growth: The research report provide an overview of the current size and growth of the Handheld PTZ market. It may include historical data, market



segmentation by Type (e.g., Fixed Handheld PTZ, Electric Handheld PTZ), and regional breakdowns.

Market Drivers and Challenges: The report can identify and analyse the factors driving the growth of the Handheld PTZ market, such as government regulations, environmental concerns, technological advancements, and changing consumer preferences. It can also highlight the challenges faced by the industry, including infrastructure limitations, range anxiety, and high upfront costs.

Competitive Landscape: The research report provides analysis of the competitive landscape within the Handheld PTZ market. It includes profiles of key players, their market share, strategies, and product offerings. The report can also highlight emerging players and their potential impact on the market.

Technological Developments: The research report can delve into the latest technological developments in the Handheld PTZ industry. This include advancements in Handheld PTZ technology, Handheld PTZ new entrants, Handheld PTZ new investment, and other innovations that are shaping the future of Handheld PTZ.

Downstream Procumbent Preference: The report can shed light on customer procumbent behaviour and adoption trends in the Handheld PTZ market. It includes factors influencing customer ' purchasing decisions, preferences for Handheld PTZ product.

Government Policies and Incentives: The research report analyse the impact of government policies and incentives on the Handheld PTZ market. This may include an assessment of regulatory frameworks, subsidies, tax incentives, and other measures aimed at promoting Handheld PTZ market. The report also evaluates the effectiveness of these policies in driving market growth.

Environmental Impact and Sustainability: The research report assess the environmental impact and sustainability aspects of the Handheld PTZ market.

Market Forecasts and Future Outlook: Based on the analysis conducted, the research report provide market forecasts and outlook for the Handheld PTZ industry. This includes projections of market size, growth rates, regional trends, and predictions on technological advancements and policy developments.

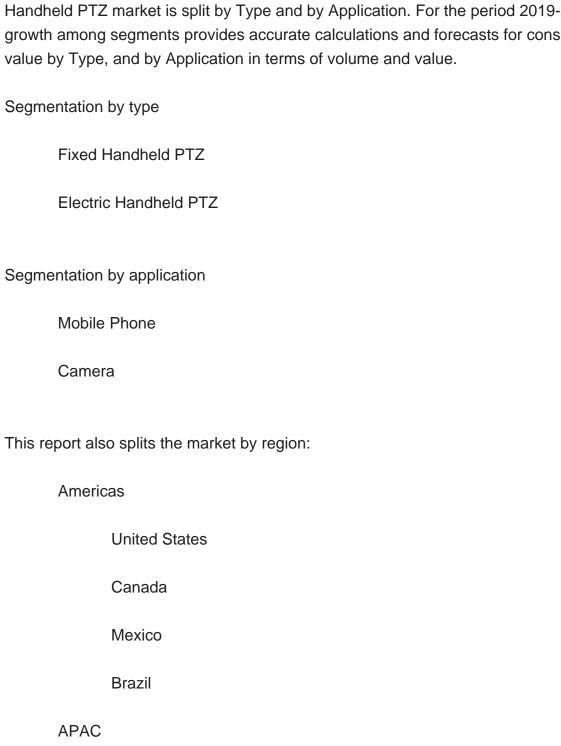
Recommendations and Opportunities: The report conclude with recommendations for



industry stakeholders, policymakers, and investors. It highlights potential opportunities for market players to capitalize on emerging trends, overcome challenges, and contribute to the growth and development of the Handheld PTZ market.

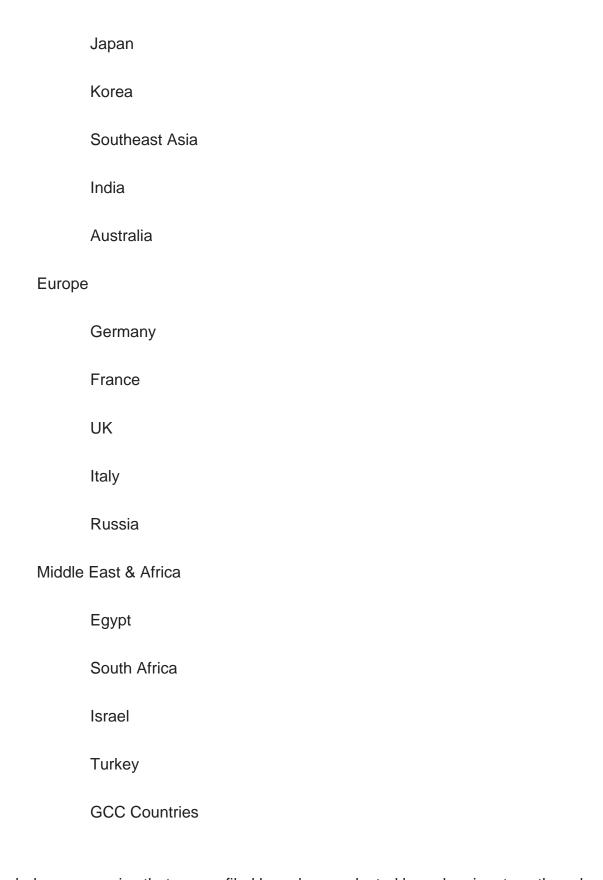
Market Segmentation:

Handheld PTZ market is split by Type and by Application. For the period 2019-2030, the growth among segments provides accurate calculations and forecasts for consumption



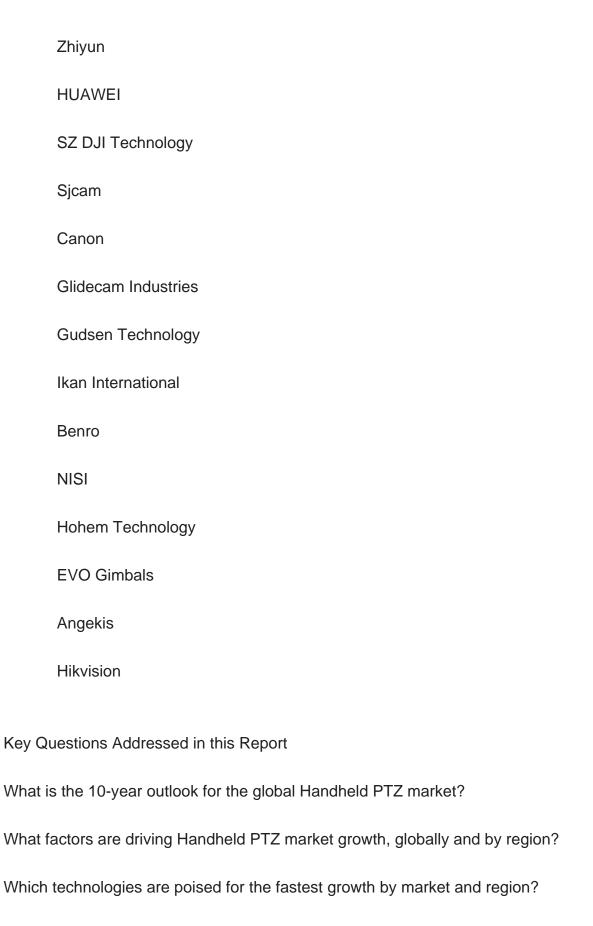
China





The below companies that are profiled have been selected based on inputs gathered from primary experts and analyzing the company's coverage, product portfolio, its market penetration.





How do Handheld PTZ market opportunities vary by end market size?



How does Handheld PTZ break out type, application?



Contents

1 SCOPE OF THE REPORT

- 1.1 Market Introduction
- 1.2 Years Considered
- 1.3 Research Objectives
- 1.4 Market Research Methodology
- 1.5 Research Process and Data Source
- 1.6 Economic Indicators
- 1.7 Currency Considered
- 1.8 Market Estimation Caveats

2 EXECUTIVE SUMMARY

- 2.1 World Market Overview
 - 2.1.1 Global Handheld PTZ Annual Sales 2019-2030
- 2.1.2 World Current & Future Analysis for Handheld PTZ by Geographic Region, 2019, 2023 & 2030
- 2.1.3 World Current & Future Analysis for Handheld PTZ by Country/Region, 2019, 2023 & 2030
- 2.2 Handheld PTZ Segment by Type
 - 2.2.1 Fixed Handheld PTZ
- 2.2.2 Electric Handheld PTZ
- 2.3 Handheld PTZ Sales by Type
- 2.3.1 Global Handheld PTZ Sales Market Share by Type (2019-2024)
- 2.3.2 Global Handheld PTZ Revenue and Market Share by Type (2019-2024)
- 2.3.3 Global Handheld PTZ Sale Price by Type (2019-2024)
- 2.4 Handheld PTZ Segment by Application
 - 2.4.1 Mobile Phone
 - 2.4.2 Camera
- 2.5 Handheld PTZ Sales by Application
 - 2.5.1 Global Handheld PTZ Sale Market Share by Application (2019-2024)
 - 2.5.2 Global Handheld PTZ Revenue and Market Share by Application (2019-2024)
 - 2.5.3 Global Handheld PTZ Sale Price by Application (2019-2024)

3 GLOBAL HANDHELD PTZ BY COMPANY

3.1 Global Handheld PTZ Breakdown Data by Company



- 3.1.1 Global Handheld PTZ Annual Sales by Company (2019-2024)
- 3.1.2 Global Handheld PTZ Sales Market Share by Company (2019-2024)
- 3.2 Global Handheld PTZ Annual Revenue by Company (2019-2024)
 - 3.2.1 Global Handheld PTZ Revenue by Company (2019-2024)
 - 3.2.2 Global Handheld PTZ Revenue Market Share by Company (2019-2024)
- 3.3 Global Handheld PTZ Sale Price by Company
- 3.4 Key Manufacturers Handheld PTZ Producing Area Distribution, Sales Area, Product Type
 - 3.4.1 Key Manufacturers Handheld PTZ Product Location Distribution
 - 3.4.2 Players Handheld PTZ Products Offered
- 3.5 Market Concentration Rate Analysis
 - 3.5.1 Competition Landscape Analysis
 - 3.5.2 Concentration Ratio (CR3, CR5 and CR10) & (2019-2024)
- 3.6 New Products and Potential Entrants
- 3.7 Mergers & Acquisitions, Expansion

4 WORLD HISTORIC REVIEW FOR HANDHELD PTZ BY GEOGRAPHIC REGION

- 4.1 World Historic Handheld PTZ Market Size by Geographic Region (2019-2024)
 - 4.1.1 Global Handheld PTZ Annual Sales by Geographic Region (2019-2024)
- 4.1.2 Global Handheld PTZ Annual Revenue by Geographic Region (2019-2024)
- 4.2 World Historic Handheld PTZ Market Size by Country/Region (2019-2024)
 - 4.2.1 Global Handheld PTZ Annual Sales by Country/Region (2019-2024)
- 4.2.2 Global Handheld PTZ Annual Revenue by Country/Region (2019-2024)
- 4.3 Americas Handheld PTZ Sales Growth
- 4.4 APAC Handheld PTZ Sales Growth
- 4.5 Europe Handheld PTZ Sales Growth
- 4.6 Middle East & Africa Handheld PTZ Sales Growth

5 AMERICAS

- 5.1 Americas Handheld PTZ Sales by Country
 - 5.1.1 Americas Handheld PTZ Sales by Country (2019-2024)
 - 5.1.2 Americas Handheld PTZ Revenue by Country (2019-2024)
- 5.2 Americas Handheld PTZ Sales by Type
- 5.3 Americas Handheld PTZ Sales by Application
- 5.4 United States
- 5.5 Canada
- 5.6 Mexico



5.7 Brazil

6 APAC

- 6.1 APAC Handheld PTZ Sales by Region
 - 6.1.1 APAC Handheld PTZ Sales by Region (2019-2024)
 - 6.1.2 APAC Handheld PTZ Revenue by Region (2019-2024)
- 6.2 APAC Handheld PTZ Sales by Type
- 6.3 APAC Handheld PTZ Sales by Application
- 6.4 China
- 6.5 Japan
- 6.6 South Korea
- 6.7 Southeast Asia
- 6.8 India
- 6.9 Australia
- 6.10 China Taiwan

7 EUROPE

- 7.1 Europe Handheld PTZ by Country
 - 7.1.1 Europe Handheld PTZ Sales by Country (2019-2024)
 - 7.1.2 Europe Handheld PTZ Revenue by Country (2019-2024)
- 7.2 Europe Handheld PTZ Sales by Type
- 7.3 Europe Handheld PTZ Sales by Application
- 7.4 Germany
- 7.5 France
- 7.6 UK
- 7.7 Italy
- 7.8 Russia

8 MIDDLE EAST & AFRICA

- 8.1 Middle East & Africa Handheld PTZ by Country
 - 8.1.1 Middle East & Africa Handheld PTZ Sales by Country (2019-2024)
 - 8.1.2 Middle East & Africa Handheld PTZ Revenue by Country (2019-2024)
- 8.2 Middle East & Africa Handheld PTZ Sales by Type
- 8.3 Middle East & Africa Handheld PTZ Sales by Application
- 8.4 Egypt
- 8.5 South Africa



- 8.6 Israel
- 8.7 Turkey
- 8.8 GCC Countries

9 MARKET DRIVERS, CHALLENGES AND TRENDS

- 9.1 Market Drivers & Growth Opportunities
- 9.2 Market Challenges & Risks
- 9.3 Industry Trends

10 MANUFACTURING COST STRUCTURE ANALYSIS

- 10.1 Raw Material and Suppliers
- 10.2 Manufacturing Cost Structure Analysis of Handheld PTZ
- 10.3 Manufacturing Process Analysis of Handheld PTZ
- 10.4 Industry Chain Structure of Handheld PTZ

11 MARKETING, DISTRIBUTORS AND CUSTOMER

- 11.1 Sales Channel
 - 11.1.1 Direct Channels
 - 11.1.2 Indirect Channels
- 11.2 Handheld PTZ Distributors
- 11.3 Handheld PTZ Customer

12 WORLD FORECAST REVIEW FOR HANDHELD PTZ BY GEOGRAPHIC REGION

- 12.1 Global Handheld PTZ Market Size Forecast by Region
 - 12.1.1 Global Handheld PTZ Forecast by Region (2025-2030)
- 12.1.2 Global Handheld PTZ Annual Revenue Forecast by Region (2025-2030)
- 12.2 Americas Forecast by Country
- 12.3 APAC Forecast by Region
- 12.4 Europe Forecast by Country
- 12.5 Middle East & Africa Forecast by Country
- 12.6 Global Handheld PTZ Forecast by Type
- 12.7 Global Handheld PTZ Forecast by Application

13 KEY PLAYERS ANALYSIS



- 13.1 Zhiyun
 - 13.1.1 Zhiyun Company Information
 - 13.1.2 Zhiyun Handheld PTZ Product Portfolios and Specifications
 - 13.1.3 Zhiyun Handheld PTZ Sales, Revenue, Price and Gross Margin (2019-2024)
 - 13.1.4 Zhiyun Main Business Overview
 - 13.1.5 Zhiyun Latest Developments
- **13.2 HUAWEI**
 - 13.2.1 HUAWEI Company Information
 - 13.2.2 HUAWEI Handheld PTZ Product Portfolios and Specifications
 - 13.2.3 HUAWEI Handheld PTZ Sales, Revenue, Price and Gross Margin (2019-2024)
 - 13.2.4 HUAWEI Main Business Overview
 - 13.2.5 HUAWEI Latest Developments
- 13.3 SZ DJI Technology
 - 13.3.1 SZ DJI Technology Company Information
 - 13.3.2 SZ DJI Technology Handheld PTZ Product Portfolios and Specifications
- 13.3.3 SZ DJI Technology Handheld PTZ Sales, Revenue, Price and Gross Margin (2019-2024)
 - 13.3.4 SZ DJI Technology Main Business Overview
 - 13.3.5 SZ DJI Technology Latest Developments
- 13.4 Sjcam
 - 13.4.1 Sjcam Company Information
 - 13.4.2 Sjcam Handheld PTZ Product Portfolios and Specifications
 - 13.4.3 Sjcam Handheld PTZ Sales, Revenue, Price and Gross Margin (2019-2024)
 - 13.4.4 Sjcam Main Business Overview
 - 13.4.5 Sjcam Latest Developments
- 13.5 Canon
 - 13.5.1 Canon Company Information
 - 13.5.2 Canon Handheld PTZ Product Portfolios and Specifications
 - 13.5.3 Canon Handheld PTZ Sales, Revenue, Price and Gross Margin (2019-2024)
 - 13.5.4 Canon Main Business Overview
 - 13.5.5 Canon Latest Developments
- 13.6 Glidecam Industries
 - 13.6.1 Glidecam Industries Company Information
 - 13.6.2 Glidecam Industries Handheld PTZ Product Portfolios and Specifications
- 13.6.3 Glidecam Industries Handheld PTZ Sales, Revenue, Price and Gross Margin (2019-2024)
 - 13.6.4 Glidecam Industries Main Business Overview
 - 13.6.5 Glidecam Industries Latest Developments
- 13.7 Gudsen Technology



- 13.7.1 Gudsen Technology Company Information
- 13.7.2 Gudsen Technology Handheld PTZ Product Portfolios and Specifications
- 13.7.3 Gudsen Technology Handheld PTZ Sales, Revenue, Price and Gross Margin (2019-2024)
 - 13.7.4 Gudsen Technology Main Business Overview
 - 13.7.5 Gudsen Technology Latest Developments
- 13.8 Ikan International
 - 13.8.1 Ikan International Company Information
 - 13.8.2 Ikan International Handheld PTZ Product Portfolios and Specifications
- 13.8.3 Ikan International Handheld PTZ Sales, Revenue, Price and Gross Margin (2019-2024)
 - 13.8.4 Ikan International Main Business Overview
 - 13.8.5 Ikan International Latest Developments
- 13.9 Benro
 - 13.9.1 Benro Company Information
 - 13.9.2 Benro Handheld PTZ Product Portfolios and Specifications
 - 13.9.3 Benro Handheld PTZ Sales, Revenue, Price and Gross Margin (2019-2024)
 - 13.9.4 Benro Main Business Overview
- 13.9.5 Benro Latest Developments
- 13.10 NISI
 - 13.10.1 NISI Company Information
 - 13.10.2 NISI Handheld PTZ Product Portfolios and Specifications
 - 13.10.3 NISI Handheld PTZ Sales, Revenue, Price and Gross Margin (2019-2024)
 - 13.10.4 NISI Main Business Overview
 - 13.10.5 NISI Latest Developments
- 13.11 Hohem Technology
 - 13.11.1 Hohem Technology Company Information
 - 13.11.2 Hohem Technology Handheld PTZ Product Portfolios and Specifications
- 13.11.3 Hohem Technology Handheld PTZ Sales, Revenue, Price and Gross Margin (2019-2024)
 - 13.11.4 Hohem Technology Main Business Overview
 - 13.11.5 Hohem Technology Latest Developments
- 13.12 EVO Gimbals
- 13.12.1 EVO Gimbals Company Information
- 13.12.2 EVO Gimbals Handheld PTZ Product Portfolios and Specifications
- 13.12.3 EVO Gimbals Handheld PTZ Sales, Revenue, Price and Gross Margin (2019-2024)
 - 13.12.4 EVO Gimbals Main Business Overview
- 13.12.5 EVO Gimbals Latest Developments



- 13.13 Angekis
 - 13.13.1 Angekis Company Information
 - 13.13.2 Angekis Handheld PTZ Product Portfolios and Specifications
 - 13.13.3 Angekis Handheld PTZ Sales, Revenue, Price and Gross Margin (2019-2024)
 - 13.13.4 Angekis Main Business Overview
 - 13.13.5 Angekis Latest Developments
- 13.14 Hikvision
 - 13.14.1 Hikvision Company Information
 - 13.14.2 Hikvision Handheld PTZ Product Portfolios and Specifications
- 13.14.3 Hikvision Handheld PTZ Sales, Revenue, Price and Gross Margin (2019-2024)
 - 13.14.4 Hikvision Main Business Overview
 - 13.14.5 Hikvision Latest Developments

14 RESEARCH FINDINGS AND CONCLUSION



List Of Tables

LIST OF TABLES

- Table 1. Handheld PTZ Annual Sales CAGR by Geographic Region (2019, 2023 &
- 2030) & (\$ millions)
- Table 2. Handheld PTZ Annual Sales CAGR by Country/Region (2019, 2023 & 2030) & (\$ millions)
- Table 3. Major Players of Fixed Handheld PTZ
- Table 4. Major Players of Electric Handheld PTZ
- Table 5. Global Handheld PTZ Sales by Type (2019-2024) & (K Units)
- Table 6. Global Handheld PTZ Sales Market Share by Type (2019-2024)
- Table 7. Global Handheld PTZ Revenue by Type (2019-2024) & (\$ million)
- Table 8. Global Handheld PTZ Revenue Market Share by Type (2019-2024)
- Table 9. Global Handheld PTZ Sale Price by Type (2019-2024) & (USD/Unit)
- Table 10. Global Handheld PTZ Sales by Application (2019-2024) & (K Units)
- Table 11. Global Handheld PTZ Sales Market Share by Application (2019-2024)
- Table 12. Global Handheld PTZ Revenue by Application (2019-2024)
- Table 13. Global Handheld PTZ Revenue Market Share by Application (2019-2024)
- Table 14. Global Handheld PTZ Sale Price by Application (2019-2024) & (USD/Unit)
- Table 15. Global Handheld PTZ Sales by Company (2019-2024) & (K Units)
- Table 16. Global Handheld PTZ Sales Market Share by Company (2019-2024)
- Table 17. Global Handheld PTZ Revenue by Company (2019-2024) (\$ Millions)
- Table 18. Global Handheld PTZ Revenue Market Share by Company (2019-2024)
- Table 19. Global Handheld PTZ Sale Price by Company (2019-2024) & (USD/Unit)
- Table 20. Key Manufacturers Handheld PTZ Producing Area Distribution and Sales Area
- Table 21. Players Handheld PTZ Products Offered
- Table 22. Handheld PTZ Concentration Ratio (CR3, CR5 and CR10) & (2019-2024)
- Table 23. New Products and Potential Entrants
- Table 24. Mergers & Acquisitions, Expansion
- Table 25. Global Handheld PTZ Sales by Geographic Region (2019-2024) & (K Units)
- Table 26. Global Handheld PTZ Sales Market Share Geographic Region (2019-2024)
- Table 27. Global Handheld PTZ Revenue by Geographic Region (2019-2024) & (\$ millions)
- Table 28. Global Handheld PTZ Revenue Market Share by Geographic Region (2019-2024)
- Table 29. Global Handheld PTZ Sales by Country/Region (2019-2024) & (K Units)
- Table 30. Global Handheld PTZ Sales Market Share by Country/Region (2019-2024)



- Table 31. Global Handheld PTZ Revenue by Country/Region (2019-2024) & (\$ millions)
- Table 32. Global Handheld PTZ Revenue Market Share by Country/Region (2019-2024)
- Table 33. Americas Handheld PTZ Sales by Country (2019-2024) & (K Units)
- Table 34. Americas Handheld PTZ Sales Market Share by Country (2019-2024)
- Table 35. Americas Handheld PTZ Revenue by Country (2019-2024) & (\$ Millions)
- Table 36. Americas Handheld PTZ Revenue Market Share by Country (2019-2024)
- Table 37. Americas Handheld PTZ Sales by Type (2019-2024) & (K Units)
- Table 38. Americas Handheld PTZ Sales by Application (2019-2024) & (K Units)
- Table 39. APAC Handheld PTZ Sales by Region (2019-2024) & (K Units)
- Table 40. APAC Handheld PTZ Sales Market Share by Region (2019-2024)
- Table 41. APAC Handheld PTZ Revenue by Region (2019-2024) & (\$ Millions)
- Table 42. APAC Handheld PTZ Revenue Market Share by Region (2019-2024)
- Table 43. APAC Handheld PTZ Sales by Type (2019-2024) & (K Units)
- Table 44. APAC Handheld PTZ Sales by Application (2019-2024) & (K Units)
- Table 45. Europe Handheld PTZ Sales by Country (2019-2024) & (K Units)
- Table 46. Europe Handheld PTZ Sales Market Share by Country (2019-2024)
- Table 47. Europe Handheld PTZ Revenue by Country (2019-2024) & (\$ Millions)
- Table 48. Europe Handheld PTZ Revenue Market Share by Country (2019-2024)
- Table 49. Europe Handheld PTZ Sales by Type (2019-2024) & (K Units)
- Table 50. Europe Handheld PTZ Sales by Application (2019-2024) & (K Units)
- Table 51. Middle East & Africa Handheld PTZ Sales by Country (2019-2024) & (K Units)
- Table 52. Middle East & Africa Handheld PTZ Sales Market Share by Country (2019-2024)
- Table 53. Middle East & Africa Handheld PTZ Revenue by Country (2019-2024) & (\$ Millions)
- Table 54. Middle East & Africa Handheld PTZ Revenue Market Share by Country (2019-2024)
- Table 55. Middle East & Africa Handheld PTZ Sales by Type (2019-2024) & (K Units)
- Table 56. Middle East & Africa Handheld PTZ Sales by Application (2019-2024) & (K Units)
- Table 57. Key Market Drivers & Growth Opportunities of Handheld PTZ
- Table 58. Key Market Challenges & Risks of Handheld PTZ
- Table 59. Key Industry Trends of Handheld PTZ
- Table 60. Handheld PTZ Raw Material
- Table 61. Key Suppliers of Raw Materials
- Table 62. Handheld PTZ Distributors List
- Table 63. Handheld PTZ Customer List
- Table 64. Global Handheld PTZ Sales Forecast by Region (2025-2030) & (K Units)
- Table 65. Global Handheld PTZ Revenue Forecast by Region (2025-2030) & (\$



millions)

- Table 66. Americas Handheld PTZ Sales Forecast by Country (2025-2030) & (K Units)
- Table 67. Americas Handheld PTZ Revenue Forecast by Country (2025-2030) & (\$ millions)
- Table 68. APAC Handheld PTZ Sales Forecast by Region (2025-2030) & (K Units)
- Table 69. APAC Handheld PTZ Revenue Forecast by Region (2025-2030) & (\$ millions)
- Table 70. Europe Handheld PTZ Sales Forecast by Country (2025-2030) & (K Units)
- Table 71. Europe Handheld PTZ Revenue Forecast by Country (2025-2030) & (\$ millions)
- Table 72. Middle East & Africa Handheld PTZ Sales Forecast by Country (2025-2030) & (K Units)
- Table 73. Middle East & Africa Handheld PTZ Revenue Forecast by Country (2025-2030) & (\$ millions)
- Table 74. Global Handheld PTZ Sales Forecast by Type (2025-2030) & (K Units)
- Table 75. Global Handheld PTZ Revenue Forecast by Type (2025-2030) & (\$ Millions)
- Table 76. Global Handheld PTZ Sales Forecast by Application (2025-2030) & (K Units)
- Table 77. Global Handheld PTZ Revenue Forecast by Application (2025-2030) & (\$ Millions)
- Table 78. Zhiyun Basic Information, Handheld PTZ Manufacturing Base, Sales Area and Its Competitors
- Table 79. Zhiyun Handheld PTZ Product Portfolios and Specifications
- Table 80. Zhiyun Handheld PTZ Sales (K Units), Revenue (\$ Million), Price (USD/Unit) and Gross Margin (2019-2024)
- Table 81. Zhiyun Main Business
- Table 82. Zhiyun Latest Developments
- Table 83. HUAWEI Basic Information, Handheld PTZ Manufacturing Base, Sales Area and Its Competitors
- Table 84. HUAWEI Handheld PTZ Product Portfolios and Specifications
- Table 85. HUAWEI Handheld PTZ Sales (K Units), Revenue (\$ Million), Price (USD/Unit) and Gross Margin (2019-2024)
- Table 86. HUAWEI Main Business
- Table 87. HUAWEI Latest Developments
- Table 88. SZ DJI Technology Basic Information, Handheld PTZ Manufacturing Base, Sales Area and Its Competitors
- Table 89. SZ DJI Technology Handheld PTZ Product Portfolios and Specifications
- Table 90. SZ DJI Technology Handheld PTZ Sales (K Units), Revenue (\$ Million), Price (USD/Unit) and Gross Margin (2019-2024)
- Table 91. SZ DJI Technology Main Business
- Table 92. SZ DJI Technology Latest Developments



Table 93. Sjcam Basic Information, Handheld PTZ Manufacturing Base, Sales Area and Its Competitors

Table 94. Sjcam Handheld PTZ Product Portfolios and Specifications

Table 95. Sjcam Handheld PTZ Sales (K Units), Revenue (\$ Million), Price (USD/Unit) and Gross Margin (2019-2024)

Table 96. Sjcam Main Business

Table 97. Sjcam Latest Developments

Table 98. Canon Basic Information, Handheld PTZ Manufacturing Base, Sales Area and Its Competitors

Table 99. Canon Handheld PTZ Product Portfolios and Specifications

Table 100. Canon Handheld PTZ Sales (K Units), Revenue (\$ Million), Price (USD/Unit) and Gross Margin (2019-2024)

Table 101. Canon Main Business

Table 102. Canon Latest Developments

Table 103. Glidecam Industries Basic Information, Handheld PTZ Manufacturing Base,

Sales Area and Its Competitors

Table 104. Glidecam Industries Handheld PTZ Product Portfolios and Specifications

Table 105. Glidecam Industries Handheld PTZ Sales (K Units), Revenue (\$ Million),

Price (USD/Unit) and Gross Margin (2019-2024)

Table 106. Glidecam Industries Main Business

Table 107. Glidecam Industries Latest Developments

Table 108. Gudsen Technology Basic Information, Handheld PTZ Manufacturing Base,

Sales Area and Its Competitors

Table 109. Gudsen Technology Handheld PTZ Product Portfolios and Specifications

Table 110. Gudsen Technology Handheld PTZ Sales (K Units), Revenue (\$ Million),

Price (USD/Unit) and Gross Margin (2019-2024)

Table 111. Gudsen Technology Main Business

Table 112. Gudsen Technology Latest Developments

Table 113. Ikan International Basic Information, Handheld PTZ Manufacturing Base,

Sales Area and Its Competitors

Table 114. Ikan International Handheld PTZ Product Portfolios and Specifications

Table 115. Ikan International Handheld PTZ Sales (K Units), Revenue (\$ Million), Price (USD/Unit) and Gross Margin (2019-2024)

Table 116. Ikan International Main Business

Table 117. Ikan International Latest Developments

Table 118. Benro Basic Information, Handheld PTZ Manufacturing Base, Sales Area and Its Competitors

Table 119. Benro Handheld PTZ Product Portfolios and Specifications

Table 120. Benro Handheld PTZ Sales (K Units), Revenue (\$ Million), Price (USD/Unit)



and Gross Margin (2019-2024)

Table 121. Benro Main Business

Table 122. Benro Latest Developments

Table 123. NISI Basic Information, Handheld PTZ Manufacturing Base, Sales Area and Its Competitors

Table 124. NISI Handheld PTZ Product Portfolios and Specifications

Table 125. NISI Handheld PTZ Sales (K Units), Revenue (\$ Million), Price (USD/Unit)

and Gross Margin (2019-2024)

Table 126. NISI Main Business

Table 127. NISI Latest Developments

Table 128. Hohem Technology Basic Information, Handheld PTZ Manufacturing Base,

Sales Area and Its Competitors

Table 129. Hohem Technology Handheld PTZ Product Portfolios and Specifications

Table 130. Hohem Technology Handheld PTZ Sales (K Units), Revenue (\$ Million),

Price (USD/Unit) and Gross Margin (2019-2024)

Table 131. Hohem Technology Main Business

Table 132. Hohem Technology Latest Developments

Table 133. EVO Gimbals Basic Information, Handheld PTZ Manufacturing Base, Sales Area and Its Competitors

Table 134. EVO Gimbals Handheld PTZ Product Portfolios and Specifications

Table 135. EVO Gimbals Handheld PTZ Sales (K Units), Revenue (\$ Million), Price

(USD/Unit) and Gross Margin (2019-2024)

Table 136. EVO Gimbals Main Business

Table 137. EVO Gimbals Latest Developments

Table 138. Angekis Basic Information, Handheld PTZ Manufacturing Base, Sales Area and Its Competitors

Table 139. Angekis Handheld PTZ Product Portfolios and Specifications

Table 140. Angekis Handheld PTZ Sales (K Units), Revenue (\$ Million), Price

(USD/Unit) and Gross Margin (2019-2024)

Table 141. Angekis Main Business

Table 142. Angekis Latest Developments

Table 143. Hikvision Basic Information, Handheld PTZ Manufacturing Base, Sales Area and Its Competitors

Table 144. Hikvision Handheld PTZ Product Portfolios and Specifications

Table 145. Hikvision Handheld PTZ Sales (K Units), Revenue (\$ Million), Price

(USD/Unit) and Gross Margin (2019-2024)

Table 146. Hikvision Main Business

Table 147. Hikvision Latest Developments



List Of Figures

LIST OF FIGURES

- Figure 1. Picture of Handheld PTZ
- Figure 2. Handheld PTZ Report Years Considered
- Figure 3. Research Objectives
- Figure 4. Research Methodology
- Figure 5. Research Process and Data Source
- Figure 6. Global Handheld PTZ Sales Growth Rate 2019-2030 (K Units)
- Figure 7. Global Handheld PTZ Revenue Growth Rate 2019-2030 (\$ Millions)
- Figure 8. Handheld PTZ Sales by Region (2019, 2023 & 2030) & (\$ Millions)
- Figure 9. Product Picture of Fixed Handheld PTZ
- Figure 10. Product Picture of Electric Handheld PTZ
- Figure 11. Global Handheld PTZ Sales Market Share by Type in 2023
- Figure 12. Global Handheld PTZ Revenue Market Share by Type (2019-2024)
- Figure 13. Handheld PTZ Consumed in Mobile Phone
- Figure 14. Global Handheld PTZ Market: Mobile Phone (2019-2024) & (K Units)
- Figure 15. Handheld PTZ Consumed in Camera
- Figure 16. Global Handheld PTZ Market: Camera (2019-2024) & (K Units)
- Figure 17. Global Handheld PTZ Sales Market Share by Application (2023)
- Figure 18. Global Handheld PTZ Revenue Market Share by Application in 2023
- Figure 19. Handheld PTZ Sales Market by Company in 2023 (K Units)
- Figure 20. Global Handheld PTZ Sales Market Share by Company in 2023
- Figure 21. Handheld PTZ Revenue Market by Company in 2023 (\$ Million)
- Figure 22. Global Handheld PTZ Revenue Market Share by Company in 2023
- Figure 23. Global Handheld PTZ Sales Market Share by Geographic Region (2019-2024)
- Figure 24. Global Handheld PTZ Revenue Market Share by Geographic Region in 2023
- Figure 25. Americas Handheld PTZ Sales 2019-2024 (K Units)
- Figure 26. Americas Handheld PTZ Revenue 2019-2024 (\$ Millions)
- Figure 27. APAC Handheld PTZ Sales 2019-2024 (K Units)
- Figure 28. APAC Handheld PTZ Revenue 2019-2024 (\$ Millions)
- Figure 29. Europe Handheld PTZ Sales 2019-2024 (K Units)
- Figure 30. Europe Handheld PTZ Revenue 2019-2024 (\$ Millions)
- Figure 31. Middle East & Africa Handheld PTZ Sales 2019-2024 (K Units)
- Figure 32. Middle East & Africa Handheld PTZ Revenue 2019-2024 (\$ Millions)
- Figure 33. Americas Handheld PTZ Sales Market Share by Country in 2023
- Figure 34. Americas Handheld PTZ Revenue Market Share by Country in 2023



- Figure 35. Americas Handheld PTZ Sales Market Share by Type (2019-2024)
- Figure 36. Americas Handheld PTZ Sales Market Share by Application (2019-2024)
- Figure 37. United States Handheld PTZ Revenue Growth 2019-2024 (\$ Millions)
- Figure 38. Canada Handheld PTZ Revenue Growth 2019-2024 (\$ Millions)
- Figure 39. Mexico Handheld PTZ Revenue Growth 2019-2024 (\$ Millions)
- Figure 40. Brazil Handheld PTZ Revenue Growth 2019-2024 (\$ Millions)
- Figure 41. APAC Handheld PTZ Sales Market Share by Region in 2023
- Figure 42. APAC Handheld PTZ Revenue Market Share by Regions in 2023
- Figure 43. APAC Handheld PTZ Sales Market Share by Type (2019-2024)
- Figure 44. APAC Handheld PTZ Sales Market Share by Application (2019-2024)
- Figure 45. China Handheld PTZ Revenue Growth 2019-2024 (\$ Millions)
- Figure 46. Japan Handheld PTZ Revenue Growth 2019-2024 (\$ Millions)
- Figure 47. South Korea Handheld PTZ Revenue Growth 2019-2024 (\$ Millions)
- Figure 48. Southeast Asia Handheld PTZ Revenue Growth 2019-2024 (\$ Millions)
- Figure 49. India Handheld PTZ Revenue Growth 2019-2024 (\$ Millions)
- Figure 50. Australia Handheld PTZ Revenue Growth 2019-2024 (\$ Millions)
- Figure 51. China Taiwan Handheld PTZ Revenue Growth 2019-2024 (\$ Millions)
- Figure 52. Europe Handheld PTZ Sales Market Share by Country in 2023
- Figure 53. Europe Handheld PTZ Revenue Market Share by Country in 2023
- Figure 54. Europe Handheld PTZ Sales Market Share by Type (2019-2024)
- Figure 55. Europe Handheld PTZ Sales Market Share by Application (2019-2024)
- Figure 56. Germany Handheld PTZ Revenue Growth 2019-2024 (\$ Millions)
- Figure 57. France Handheld PTZ Revenue Growth 2019-2024 (\$ Millions)
- Figure 58. UK Handheld PTZ Revenue Growth 2019-2024 (\$ Millions)
- Figure 59. Italy Handheld PTZ Revenue Growth 2019-2024 (\$ Millions)
- Figure 60. Russia Handheld PTZ Revenue Growth 2019-2024 (\$ Millions)
- Figure 61. Middle East & Africa Handheld PTZ Sales Market Share by Country in 2023
- Figure 62. Middle East & Africa Handheld PTZ Revenue Market Share by Country in 2023
- Figure 63. Middle East & Africa Handheld PTZ Sales Market Share by Type (2019-2024)
- Figure 64. Middle East & Africa Handheld PTZ Sales Market Share by Application (2019-2024)
- Figure 65. Egypt Handheld PTZ Revenue Growth 2019-2024 (\$ Millions)
- Figure 66. South Africa Handheld PTZ Revenue Growth 2019-2024 (\$ Millions)
- Figure 67. Israel Handheld PTZ Revenue Growth 2019-2024 (\$ Millions)
- Figure 68. Turkey Handheld PTZ Revenue Growth 2019-2024 (\$ Millions)
- Figure 69. GCC Country Handheld PTZ Revenue Growth 2019-2024 (\$ Millions)
- Figure 70. Manufacturing Cost Structure Analysis of Handheld PTZ in 2023



- Figure 71. Manufacturing Process Analysis of Handheld PTZ
- Figure 72. Industry Chain Structure of Handheld PTZ
- Figure 73. Channels of Distribution
- Figure 74. Global Handheld PTZ Sales Market Forecast by Region (2025-2030)
- Figure 75. Global Handheld PTZ Revenue Market Share Forecast by Region (2025-2030)
- Figure 76. Global Handheld PTZ Sales Market Share Forecast by Type (2025-2030)
- Figure 77. Global Handheld PTZ Revenue Market Share Forecast by Type (2025-2030)
- Figure 78. Global Handheld PTZ Sales Market Share Forecast by Application (2025-2030)
- Figure 79. Global Handheld PTZ Revenue Market Share Forecast by Application (2025-2030)



I would like to order

Product name: Global Handheld PTZ Market Growth 2024-2030

Product link: https://marketpublishers.com/r/G74917DB384CEN.html

Price: US\$ 3,660.00 (Single User License / Electronic Delivery)

If you want to order Corporate License or Hard Copy, please, contact our Customer

Service:

info@marketpublishers.com

Payment

First name:

To pay by Credit Card (Visa, MasterCard, American Express, PayPal), please, click button on product page https://marketpublishers.com/r/G74917DB384CEN.html

To pay by Wire Transfer, please, fill in your contact details in the form below:

Last name:	
Email:	
Company:	
Address:	
City:	
Zip code:	
Country:	
Tel:	
Fax:	
Your message:	
	**All fields are required
	Custumer signature

Please, note that by ordering from marketpublishers.com you are agreeing to our Terms & Conditions at https://marketpublishers.com/docs/terms.html

To place an order via fax simply print this form, fill in the information below and fax the completed form to +44 20 7900 3970