

Global Hand Sanitizers Market Growth 2024-2030

https://marketpublishers.com/r/G9399FE97E15EN.html

Date: January 2024

Pages: 156

Price: US\$ 3,660.00 (Single User License)

ID: G9399FE97E15EN

Abstracts

The report requires updating with new data and is sent in 48 hours after order is placed.

According to our LPI (LP Information) latest study, the global Hand Sanitizers market size was valued at US\$ 2077.8 million in 2023. With growing demand in downstream market, the Hand Sanitizers is forecast to a readjusted size of US\$ 2899.5 million by 2030 with a CAGR of 4.9% during review period.

The research report highlights the growth potential of the global Hand Sanitizers market. Hand Sanitizers are expected to show stable growth in the future market. However, product differentiation, reducing costs, and supply chain optimization remain crucial for the widespread adoption of Hand Sanitizers. Market players need to invest in research and development, forge strategic partnerships, and align their offerings with evolving consumer preferences to capitalize on the immense opportunities presented by the Hand Sanitizers market.

Hand sanitizer is an antiseptic liquid, foam, or gel used to inhibit the spread of infectious microorganisms and other harmful bacteria on the hands. Alcohol-based hand sanitizers are generally more effective in eliminating microorganisms. The hand sanitizer is used to address microorganisms immune to soap and water. Alcohol-free hand sanitizers constitute another type of sanitizer. These do not strip away oils from the skin and retain moisture.

Reckitt Benckiser (UK), Procter & Gamble (US), Unilever (UK), GOJO Industries (US), Walch (China), Lion Corporation (Japan), Kao Corporation (Japan), 3M (US), Bluemoon (China), Ecolab (US), etc. are the key suppliers in the global hand sanitizers market. Top 5 took up more than 48% of the global market in 2019.

Key Features:



The report on Hand Sanitizers market reflects various aspects and provide valuable insights into the industry.

Market Size and Growth: The research report provide an overview of the current size and growth of the Hand Sanitizers market. It may include historical data, market segmentation by Type (e.g., Foam, Soap), and regional breakdowns.

Market Drivers and Challenges: The report can identify and analyse the factors driving the growth of the Hand Sanitizers market, such as government regulations, environmental concerns, technological advancements, and changing consumer preferences. It can also highlight the challenges faced by the industry, including infrastructure limitations, range anxiety, and high upfront costs.

Competitive Landscape: The research report provides analysis of the competitive landscape within the Hand Sanitizers market. It includes profiles of key players, their market share, strategies, and product offerings. The report can also highlight emerging players and their potential impact on the market.

Technological Developments: The research report can delve into the latest technological developments in the Hand Sanitizers industry. This include advancements in Hand Sanitizers technology, Hand Sanitizers new entrants, Hand Sanitizers new investment, and other innovations that are shaping the future of Hand Sanitizers.

Downstream Procumbent Preference: The report can shed light on customer procumbent behaviour and adoption trends in the Hand Sanitizers market. It includes factors influencing customer ' purchasing decisions, preferences for Hand Sanitizers product.

Government Policies and Incentives: The research report analyse the impact of government policies and incentives on the Hand Sanitizers market. This may include an assessment of regulatory frameworks, subsidies, tax incentives, and other measures aimed at promoting Hand Sanitizers market. The report also evaluates the effectiveness of these policies in driving market growth.

Environmental Impact and Sustainability: The research report assess the environmental impact and sustainability aspects of the Hand Sanitizers market.

Market Forecasts and Future Outlook: Based on the analysis conducted, the research

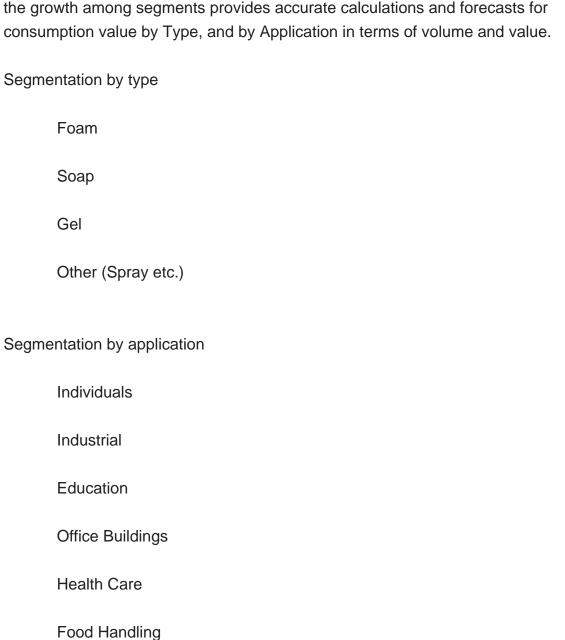


report provide market forecasts and outlook for the Hand Sanitizers industry. This includes projections of market size, growth rates, regional trends, and predictions on technological advancements and policy developments.

Recommendations and Opportunities: The report conclude with recommendations for industry stakeholders, policymakers, and investors. It highlights potential opportunities for market players to capitalize on emerging trends, overcome challenges, and contribute to the growth and development of the Hand Sanitizers market.

Market Segmentation:

Hand Sanitizers market is split by Type and by Application. For the period 2019-2030,

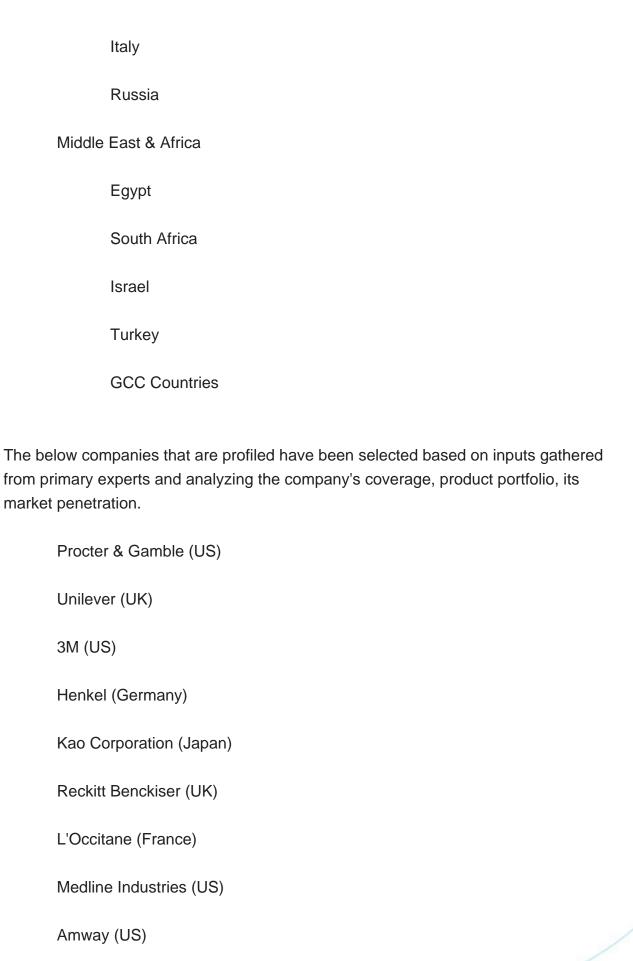




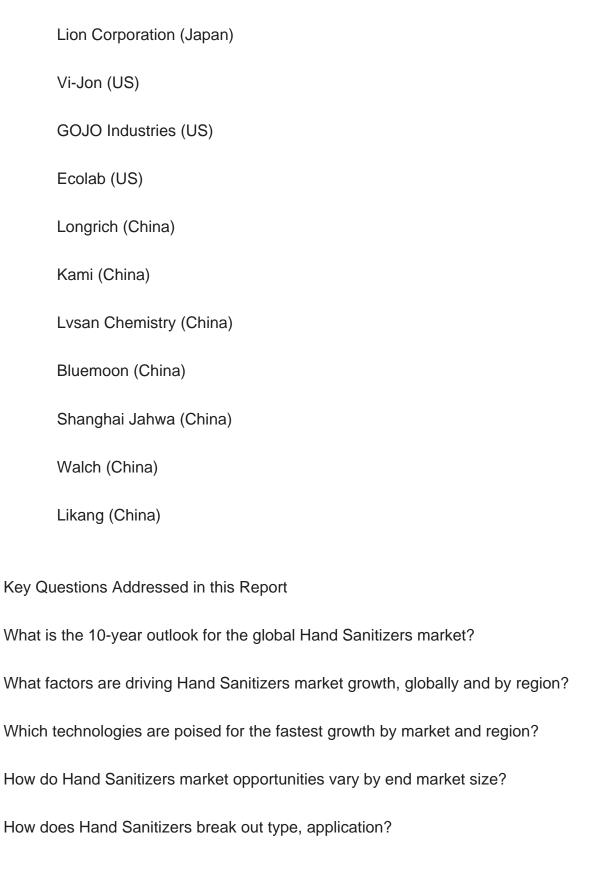
Hotel	
Other	
This report also splits the market by region:	
Americas	
	United States
	Canada
	Mexico
	Brazil
APAC	
	China
	Japan
	Korea
	Southeast Asia
	India
	Australia
Europe	
	Germany
	France

UK











Contents

1 SCOPE OF THE REPORT

- 1.1 Market Introduction
- 1.2 Years Considered
- 1.3 Research Objectives
- 1.4 Market Research Methodology
- 1.5 Research Process and Data Source
- 1.6 Economic Indicators
- 1.7 Currency Considered
- 1.8 Market Estimation Caveats

2 EXECUTIVE SUMMARY

- 2.1 World Market Overview
 - 2.1.1 Global Hand Sanitizers Annual Sales 2019-2030
- 2.1.2 World Current & Future Analysis for Hand Sanitizers by Geographic Region, 2019, 2023 & 2030
- 2.1.3 World Current & Future Analysis for Hand Sanitizers by Country/Region, 2019, 2023 & 2030
- 2.2 Hand Sanitizers Segment by Type
 - 2.2.1 Foam
 - 2.2.2 Soap
 - 2.2.3 Gel
 - 2.2.4 Other (Spray etc.)
- 2.3 Hand Sanitizers Sales by Type
 - 2.3.1 Global Hand Sanitizers Sales Market Share by Type (2019-2024)
 - 2.3.2 Global Hand Sanitizers Revenue and Market Share by Type (2019-2024)
 - 2.3.3 Global Hand Sanitizers Sale Price by Type (2019-2024)
- 2.4 Hand Sanitizers Segment by Application
 - 2.4.1 Individuals
 - 2.4.2 Industrial
 - 2.4.3 Education
 - 2.4.4 Office Buildings
 - 2.4.5 Health Care
 - 2.4.6 Food Handling
 - 2.4.7 Hotel
 - 2.4.8 Other



- 2.5 Hand Sanitizers Sales by Application
 - 2.5.1 Global Hand Sanitizers Sale Market Share by Application (2019-2024)
 - 2.5.2 Global Hand Sanitizers Revenue and Market Share by Application (2019-2024)
 - 2.5.3 Global Hand Sanitizers Sale Price by Application (2019-2024)

3 GLOBAL HAND SANITIZERS BY COMPANY

- 3.1 Global Hand Sanitizers Breakdown Data by Company
 - 3.1.1 Global Hand Sanitizers Annual Sales by Company (2019-2024)
 - 3.1.2 Global Hand Sanitizers Sales Market Share by Company (2019-2024)
- 3.2 Global Hand Sanitizers Annual Revenue by Company (2019-2024)
 - 3.2.1 Global Hand Sanitizers Revenue by Company (2019-2024)
- 3.2.2 Global Hand Sanitizers Revenue Market Share by Company (2019-2024)
- 3.3 Global Hand Sanitizers Sale Price by Company
- 3.4 Key Manufacturers Hand Sanitizers Producing Area Distribution, Sales Area, Product Type
- 3.4.1 Key Manufacturers Hand Sanitizers Product Location Distribution
- 3.4.2 Players Hand Sanitizers Products Offered
- 3.5 Market Concentration Rate Analysis
 - 3.5.1 Competition Landscape Analysis
 - 3.5.2 Concentration Ratio (CR3, CR5 and CR10) & (2019-2024)
- 3.6 New Products and Potential Entrants
- 3.7 Mergers & Acquisitions, Expansion

4 WORLD HISTORIC REVIEW FOR HAND SANITIZERS BY GEOGRAPHIC REGION

- 4.1 World Historic Hand Sanitizers Market Size by Geographic Region (2019-2024)
 - 4.1.1 Global Hand Sanitizers Annual Sales by Geographic Region (2019-2024)
 - 4.1.2 Global Hand Sanitizers Annual Revenue by Geographic Region (2019-2024)
- 4.2 World Historic Hand Sanitizers Market Size by Country/Region (2019-2024)
- 4.2.1 Global Hand Sanitizers Annual Sales by Country/Region (2019-2024)
- 4.2.2 Global Hand Sanitizers Annual Revenue by Country/Region (2019-2024)
- 4.3 Americas Hand Sanitizers Sales Growth
- 4.4 APAC Hand Sanitizers Sales Growth
- 4.5 Europe Hand Sanitizers Sales Growth
- 4.6 Middle East & Africa Hand Sanitizers Sales Growth

5 AMERICAS



- 5.1 Americas Hand Sanitizers Sales by Country
 - 5.1.1 Americas Hand Sanitizers Sales by Country (2019-2024)
 - 5.1.2 Americas Hand Sanitizers Revenue by Country (2019-2024)
- 5.2 Americas Hand Sanitizers Sales by Type
- 5.3 Americas Hand Sanitizers Sales by Application
- 5.4 United States
- 5.5 Canada
- 5.6 Mexico
- 5.7 Brazil

6 APAC

- 6.1 APAC Hand Sanitizers Sales by Region
 - 6.1.1 APAC Hand Sanitizers Sales by Region (2019-2024)
- 6.1.2 APAC Hand Sanitizers Revenue by Region (2019-2024)
- 6.2 APAC Hand Sanitizers Sales by Type
- 6.3 APAC Hand Sanitizers Sales by Application
- 6.4 China
- 6.5 Japan
- 6.6 South Korea
- 6.7 Southeast Asia
- 6.8 India
- 6.9 Australia
- 6.10 China Taiwan

7 EUROPE

- 7.1 Europe Hand Sanitizers by Country
 - 7.1.1 Europe Hand Sanitizers Sales by Country (2019-2024)
 - 7.1.2 Europe Hand Sanitizers Revenue by Country (2019-2024)
- 7.2 Europe Hand Sanitizers Sales by Type
- 7.3 Europe Hand Sanitizers Sales by Application
- 7.4 Germany
- 7.5 France
- 7.6 UK
- 7.7 Italy
- 7.8 Russia

8 MIDDLE EAST & AFRICA



- 8.1 Middle East & Africa Hand Sanitizers by Country
 - 8.1.1 Middle East & Africa Hand Sanitizers Sales by Country (2019-2024)
 - 8.1.2 Middle East & Africa Hand Sanitizers Revenue by Country (2019-2024)
- 8.2 Middle East & Africa Hand Sanitizers Sales by Type
- 8.3 Middle East & Africa Hand Sanitizers Sales by Application
- 8.4 Egypt
- 8.5 South Africa
- 8.6 Israel
- 8.7 Turkey
- 8.8 GCC Countries

9 MARKET DRIVERS, CHALLENGES AND TRENDS

- 9.1 Market Drivers & Growth Opportunities
- 9.2 Market Challenges & Risks
- 9.3 Industry Trends

10 MANUFACTURING COST STRUCTURE ANALYSIS

- 10.1 Raw Material and Suppliers
- 10.2 Manufacturing Cost Structure Analysis of Hand Sanitizers
- 10.3 Manufacturing Process Analysis of Hand Sanitizers
- 10.4 Industry Chain Structure of Hand Sanitizers

11 MARKETING, DISTRIBUTORS AND CUSTOMER

- 11.1 Sales Channel
 - 11.1.1 Direct Channels
 - 11.1.2 Indirect Channels
- 11.2 Hand Sanitizers Distributors
- 11.3 Hand Sanitizers Customer

12 WORLD FORECAST REVIEW FOR HAND SANITIZERS BY GEOGRAPHIC REGION

- 12.1 Global Hand Sanitizers Market Size Forecast by Region
 - 12.1.1 Global Hand Sanitizers Forecast by Region (2025-2030)
 - 12.1.2 Global Hand Sanitizers Annual Revenue Forecast by Region (2025-2030)



- 12.2 Americas Forecast by Country
- 12.3 APAC Forecast by Region
- 12.4 Europe Forecast by Country
- 12.5 Middle East & Africa Forecast by Country
- 12.6 Global Hand Sanitizers Forecast by Type
- 12.7 Global Hand Sanitizers Forecast by Application

13 KEY PLAYERS ANALYSIS

- 13.1 Procter & Gamble (US)
 - 13.1.1 Procter & Gamble (US) Company Information
 - 13.1.2 Procter & Gamble (US) Hand Sanitizers Product Portfolios and Specifications
- 13.1.3 Procter & Gamble (US) Hand Sanitizers Sales, Revenue, Price and Gross Margin (2019-2024)
 - 13.1.4 Procter & Gamble (US) Main Business Overview
 - 13.1.5 Procter & Gamble (US) Latest Developments
- 13.2 Unilever (UK)
 - 13.2.1 Unilever (UK) Company Information
 - 13.2.2 Unilever (UK) Hand Sanitizers Product Portfolios and Specifications
- 13.2.3 Unilever (UK) Hand Sanitizers Sales, Revenue, Price and Gross Margin (2019-2024)
 - 13.2.4 Unilever (UK) Main Business Overview
 - 13.2.5 Unilever (UK) Latest Developments
- 13.3 3M (US)
 - 13.3.1 3M (US) Company Information
 - 13.3.2 3M (US) Hand Sanitizers Product Portfolios and Specifications
 - 13.3.3 3M (US) Hand Sanitizers Sales, Revenue, Price and Gross Margin (2019-2024)
 - 13.3.4 3M (US) Main Business Overview
 - 13.3.5 3M (US) Latest Developments
- 13.4 Henkel (Germany)
 - 13.4.1 Henkel (Germany) Company Information
 - 13.4.2 Henkel (Germany) Hand Sanitizers Product Portfolios and Specifications
- 13.4.3 Henkel (Germany) Hand Sanitizers Sales, Revenue, Price and Gross Margin (2019-2024)
 - 13.4.4 Henkel (Germany) Main Business Overview
 - 13.4.5 Henkel (Germany) Latest Developments
- 13.5 Kao Corporation (Japan)
 - 13.5.1 Kao Corporation (Japan) Company Information
 - 13.5.2 Kao Corporation (Japan) Hand Sanitizers Product Portfolios and Specifications



- 13.5.3 Kao Corporation (Japan) Hand Sanitizers Sales, Revenue, Price and Gross Margin (2019-2024)
 - 13.5.4 Kao Corporation (Japan) Main Business Overview
 - 13.5.5 Kao Corporation (Japan) Latest Developments
- 13.6 Reckitt Benckiser (UK)
- 13.6.1 Reckitt Benckiser (UK) Company Information
- 13.6.2 Reckitt Benckiser (UK) Hand Sanitizers Product Portfolios and Specifications
- 13.6.3 Reckitt Benckiser (UK) Hand Sanitizers Sales, Revenue, Price and Gross Margin (2019-2024)
 - 13.6.4 Reckitt Benckiser (UK) Main Business Overview
 - 13.6.5 Reckitt Benckiser (UK) Latest Developments
- 13.7 L'Occitane (France)
 - 13.7.1 L'Occitane (France) Company Information
- 13.7.2 L'Occitane (France) Hand Sanitizers Product Portfolios and Specifications
- 13.7.3 L'Occitane (France) Hand Sanitizers Sales, Revenue, Price and Gross Margin (2019-2024)
 - 13.7.4 L'Occitane (France) Main Business Overview
 - 13.7.5 L'Occitane (France) Latest Developments
- 13.8 Medline Industries (US)
- 13.8.1 Medline Industries (US) Company Information
- 13.8.2 Medline Industries (US) Hand Sanitizers Product Portfolios and Specifications
- 13.8.3 Medline Industries (US) Hand Sanitizers Sales, Revenue, Price and Gross Margin (2019-2024)
 - 13.8.4 Medline Industries (US) Main Business Overview
 - 13.8.5 Medline Industries (US) Latest Developments
- 13.9 Amway (US)
 - 13.9.1 Amway (US) Company Information
 - 13.9.2 Amway (US) Hand Sanitizers Product Portfolios and Specifications
- 13.9.3 Amway (US) Hand Sanitizers Sales, Revenue, Price and Gross Margin (2019-2024)
 - 13.9.4 Amway (US) Main Business Overview
 - 13.9.5 Amway (US) Latest Developments
- 13.10 Lion Corporation (Japan)
 - 13.10.1 Lion Corporation (Japan) Company Information
- 13.10.2 Lion Corporation (Japan) Hand Sanitizers Product Portfolios and Specifications
- 13.10.3 Lion Corporation (Japan) Hand Sanitizers Sales, Revenue, Price and Gross Margin (2019-2024)
 - 13.10.4 Lion Corporation (Japan) Main Business Overview



- 13.10.5 Lion Corporation (Japan) Latest Developments
- 13.11 Vi-Jon (US)
 - 13.11.1 Vi-Jon (US) Company Information
 - 13.11.2 Vi-Jon (US) Hand Sanitizers Product Portfolios and Specifications
- 13.11.3 Vi-Jon (US) Hand Sanitizers Sales, Revenue, Price and Gross Margin (2019-2024)
 - 13.11.4 Vi-Jon (US) Main Business Overview
 - 13.11.5 Vi-Jon (US) Latest Developments
- 13.12 GOJO Industries (US)
 - 13.12.1 GOJO Industries (US) Company Information
 - 13.12.2 GOJO Industries (US) Hand Sanitizers Product Portfolios and Specifications
- 13.12.3 GOJO Industries (US) Hand Sanitizers Sales, Revenue, Price and Gross Margin (2019-2024)
 - 13.12.4 GOJO Industries (US) Main Business Overview
 - 13.12.5 GOJO Industries (US) Latest Developments
- 13.13 Ecolab (US)
 - 13.13.1 Ecolab (US) Company Information
 - 13.13.2 Ecolab (US) Hand Sanitizers Product Portfolios and Specifications
- 13.13.3 Ecolab (US) Hand Sanitizers Sales, Revenue, Price and Gross Margin (2019-2024)
- 13.13.4 Ecolab (US) Main Business Overview
- 13.13.5 Ecolab (US) Latest Developments
- 13.14 Longrich (China)
 - 13.14.1 Longrich (China) Company Information
 - 13.14.2 Longrich (China) Hand Sanitizers Product Portfolios and Specifications
- 13.14.3 Longrich (China) Hand Sanitizers Sales, Revenue, Price and Gross Margin (2019-2024)
 - 13.14.4 Longrich (China) Main Business Overview
 - 13.14.5 Longrich (China) Latest Developments
- 13.15 Kami (China)
 - 13.15.1 Kami (China) Company Information
 - 13.15.2 Kami (China) Hand Sanitizers Product Portfolios and Specifications
- 13.15.3 Kami (China) Hand Sanitizers Sales, Revenue, Price and Gross Margin (2019-2024)
 - 13.15.4 Kami (China) Main Business Overview
 - 13.15.5 Kami (China) Latest Developments
- 13.16 Lysan Chemistry (China)
 - 13.16.1 Lysan Chemistry (China) Company Information
- 13.16.2 Lvsan Chemistry (China) Hand Sanitizers Product Portfolios and



Specifications

- 13.16.3 Lvsan Chemistry (China) Hand Sanitizers Sales, Revenue, Price and Gross Margin (2019-2024)
 - 13.16.4 Lvsan Chemistry (China) Main Business Overview
 - 13.16.5 Lvsan Chemistry (China) Latest Developments
- 13.17 Bluemoon (China)
 - 13.17.1 Bluemoon (China) Company Information
- 13.17.2 Bluemoon (China) Hand Sanitizers Product Portfolios and Specifications
- 13.17.3 Bluemoon (China) Hand Sanitizers Sales, Revenue, Price and Gross Margin (2019-2024)
 - 13.17.4 Bluemoon (China) Main Business Overview
 - 13.17.5 Bluemoon (China) Latest Developments
- 13.18 Shanghai Jahwa (China)
- 13.18.1 Shanghai Jahwa (China) Company Information
- 13.18.2 Shanghai Jahwa (China) Hand Sanitizers Product Portfolios and

Specifications

- 13.18.3 Shanghai Jahwa (China) Hand Sanitizers Sales, Revenue, Price and Gross Margin (2019-2024)
 - 13.18.4 Shanghai Jahwa (China) Main Business Overview
 - 13.18.5 Shanghai Jahwa (China) Latest Developments
- 13.19 Walch (China)
 - 13.19.1 Walch (China) Company Information
 - 13.19.2 Walch (China) Hand Sanitizers Product Portfolios and Specifications
- 13.19.3 Walch (China) Hand Sanitizers Sales, Revenue, Price and Gross Margin (2019-2024)
 - 13.19.4 Walch (China) Main Business Overview
 - 13.19.5 Walch (China) Latest Developments
- 13.20 Likang (China)
 - 13.20.1 Likang (China) Company Information
 - 13.20.2 Likang (China) Hand Sanitizers Product Portfolios and Specifications
- 13.20.3 Likang (China) Hand Sanitizers Sales, Revenue, Price and Gross Margin (2019-2024)
 - 13.20.4 Likang (China) Main Business Overview
 - 13.20.5 Likang (China) Latest Developments

14 RESEARCH FINDINGS AND CONCLUSION



List Of Tables

LIST OF TABLES

- Table 1. Hand Sanitizers Annual Sales CAGR by Geographic Region (2019, 2023 &
- 2030) & (\$ millions)
- Table 2. Hand Sanitizers Annual Sales CAGR by Country/Region (2019, 2023 & 2030)
- & (\$ millions)
- Table 3. Major Players of Foam
- Table 4. Major Players of Soap
- Table 5. Major Players of Gel
- Table 6. Major Players of Other (Spray etc.)
- Table 7. Global Hand Sanitizers Sales by Type (2019-2024) & (Kilo MT)
- Table 8. Global Hand Sanitizers Sales Market Share by Type (2019-2024)
- Table 9. Global Hand Sanitizers Revenue by Type (2019-2024) & (\$ million)
- Table 10. Global Hand Sanitizers Revenue Market Share by Type (2019-2024)
- Table 11. Global Hand Sanitizers Sale Price by Type (2019-2024) & (USD/MT)
- Table 12. Global Hand Sanitizers Sales by Application (2019-2024) & (Kilo MT)
- Table 13. Global Hand Sanitizers Sales Market Share by Application (2019-2024)
- Table 14. Global Hand Sanitizers Revenue by Application (2019-2024)
- Table 15. Global Hand Sanitizers Revenue Market Share by Application (2019-2024)
- Table 16. Global Hand Sanitizers Sale Price by Application (2019-2024) & (USD/MT)
- Table 17. Global Hand Sanitizers Sales by Company (2019-2024) & (Kilo MT)
- Table 18. Global Hand Sanitizers Sales Market Share by Company (2019-2024)
- Table 19. Global Hand Sanitizers Revenue by Company (2019-2024) (\$ Millions)
- Table 20. Global Hand Sanitizers Revenue Market Share by Company (2019-2024)
- Table 21. Global Hand Sanitizers Sale Price by Company (2019-2024) & (USD/MT)
- Table 22. Key Manufacturers Hand Sanitizers Producing Area Distribution and Sales Area
- Table 23. Players Hand Sanitizers Products Offered
- Table 24. Hand Sanitizers Concentration Ratio (CR3, CR5 and CR10) & (2019-2024)
- Table 25. New Products and Potential Entrants
- Table 26. Mergers & Acquisitions, Expansion
- Table 27. Global Hand Sanitizers Sales by Geographic Region (2019-2024) & (Kilo MT)
- Table 28. Global Hand Sanitizers Sales Market Share Geographic Region (2019-2024)
- Table 29. Global Hand Sanitizers Revenue by Geographic Region (2019-2024) & (\$ millions)
- Table 30. Global Hand Sanitizers Revenue Market Share by Geographic Region (2019-2024)



- Table 31. Global Hand Sanitizers Sales by Country/Region (2019-2024) & (Kilo MT)
- Table 32. Global Hand Sanitizers Sales Market Share by Country/Region (2019-2024)
- Table 33. Global Hand Sanitizers Revenue by Country/Region (2019-2024) & (\$ millions)
- Table 34. Global Hand Sanitizers Revenue Market Share by Country/Region (2019-2024)
- Table 35. Americas Hand Sanitizers Sales by Country (2019-2024) & (Kilo MT)
- Table 36. Americas Hand Sanitizers Sales Market Share by Country (2019-2024)
- Table 37. Americas Hand Sanitizers Revenue by Country (2019-2024) & (\$ Millions)
- Table 38. Americas Hand Sanitizers Revenue Market Share by Country (2019-2024)
- Table 39. Americas Hand Sanitizers Sales by Type (2019-2024) & (Kilo MT)
- Table 40. Americas Hand Sanitizers Sales by Application (2019-2024) & (Kilo MT)
- Table 41. APAC Hand Sanitizers Sales by Region (2019-2024) & (Kilo MT)
- Table 42. APAC Hand Sanitizers Sales Market Share by Region (2019-2024)
- Table 43. APAC Hand Sanitizers Revenue by Region (2019-2024) & (\$ Millions)
- Table 44. APAC Hand Sanitizers Revenue Market Share by Region (2019-2024)
- Table 45. APAC Hand Sanitizers Sales by Type (2019-2024) & (Kilo MT)
- Table 46. APAC Hand Sanitizers Sales by Application (2019-2024) & (Kilo MT)
- Table 47. Europe Hand Sanitizers Sales by Country (2019-2024) & (Kilo MT)
- Table 48. Europe Hand Sanitizers Sales Market Share by Country (2019-2024)
- Table 49. Europe Hand Sanitizers Revenue by Country (2019-2024) & (\$ Millions)
- Table 50. Europe Hand Sanitizers Revenue Market Share by Country (2019-2024)
- Table 51. Europe Hand Sanitizers Sales by Type (2019-2024) & (Kilo MT)
- Table 52. Europe Hand Sanitizers Sales by Application (2019-2024) & (Kilo MT)
- Table 53. Middle East & Africa Hand Sanitizers Sales by Country (2019-2024) & (Kilo MT)
- Table 54. Middle East & Africa Hand Sanitizers Sales Market Share by Country (2019-2024)
- Table 55. Middle East & Africa Hand Sanitizers Revenue by Country (2019-2024) & (\$ Millions)
- Table 56. Middle East & Africa Hand Sanitizers Revenue Market Share by Country (2019-2024)
- Table 57. Middle East & Africa Hand Sanitizers Sales by Type (2019-2024) & (Kilo MT)
- Table 58. Middle East & Africa Hand Sanitizers Sales by Application (2019-2024) & (Kilo MT)
- Table 59. Key Market Drivers & Growth Opportunities of Hand Sanitizers
- Table 60. Key Market Challenges & Risks of Hand Sanitizers
- Table 61. Key Industry Trends of Hand Sanitizers
- Table 62. Hand Sanitizers Raw Material



- Table 63. Key Suppliers of Raw Materials
- Table 64. Hand Sanitizers Distributors List
- Table 65. Hand Sanitizers Customer List
- Table 66. Global Hand Sanitizers Sales Forecast by Region (2025-2030) & (Kilo MT)
- Table 67. Global Hand Sanitizers Revenue Forecast by Region (2025-2030) & (\$ millions)
- Table 68. Americas Hand Sanitizers Sales Forecast by Country (2025-2030) & (Kilo MT)
- Table 69. Americas Hand Sanitizers Revenue Forecast by Country (2025-2030) & (\$ millions)
- Table 70. APAC Hand Sanitizers Sales Forecast by Region (2025-2030) & (Kilo MT)
- Table 71. APAC Hand Sanitizers Revenue Forecast by Region (2025-2030) & (\$ millions)
- Table 72. Europe Hand Sanitizers Sales Forecast by Country (2025-2030) & (Kilo MT)
- Table 73. Europe Hand Sanitizers Revenue Forecast by Country (2025-2030) & (\$ millions)
- Table 74. Middle East & Africa Hand Sanitizers Sales Forecast by Country (2025-2030) & (Kilo MT)
- Table 75. Middle East & Africa Hand Sanitizers Revenue Forecast by Country (2025-2030) & (\$ millions)
- Table 76. Global Hand Sanitizers Sales Forecast by Type (2025-2030) & (Kilo MT)
- Table 77. Global Hand Sanitizers Revenue Forecast by Type (2025-2030) & (\$ Millions)
- Table 78. Global Hand Sanitizers Sales Forecast by Application (2025-2030) & (Kilo MT)
- Table 79. Global Hand Sanitizers Revenue Forecast by Application (2025-2030) & (\$ Millions)
- Table 80. Procter & Gamble (US) Basic Information, Hand Sanitizers Manufacturing Base, Sales Area and Its Competitors
- Table 81. Procter & Gamble (US) Hand Sanitizers Product Portfolios and Specifications
- Table 82. Procter & Gamble (US) Hand Sanitizers Sales (Kilo MT), Revenue (\$ Million),
- Price (USD/MT) and Gross Margin (2019-2024)
- Table 83. Procter & Gamble (US) Main Business
- Table 84. Procter & Gamble (US) Latest Developments
- Table 85. Unilever (UK) Basic Information, Hand Sanitizers Manufacturing Base, Sales Area and Its Competitors
- Table 86. Unilever (UK) Hand Sanitizers Product Portfolios and Specifications
- Table 87. Unilever (UK) Hand Sanitizers Sales (Kilo MT), Revenue (\$ Million), Price
- (USD/MT) and Gross Margin (2019-2024)
- Table 88. Unilever (UK) Main Business



Table 89. Unilever (UK) Latest Developments

Table 90. 3M (US) Basic Information, Hand Sanitizers Manufacturing Base, Sales Area and Its Competitors

Table 91. 3M (US) Hand Sanitizers Product Portfolios and Specifications

Table 92. 3M (US) Hand Sanitizers Sales (Kilo MT), Revenue (\$ Million), Price

(USD/MT) and Gross Margin (2019-2024)

Table 93. 3M (US) Main Business

Table 94. 3M (US) Latest Developments

Table 95. Henkel (Germany) Basic Information, Hand Sanitizers Manufacturing Base,

Sales Area and Its Competitors

Table 96. Henkel (Germany) Hand Sanitizers Product Portfolios and Specifications

Table 97. Henkel (Germany) Hand Sanitizers Sales (Kilo MT), Revenue (\$ Million),

Price (USD/MT) and Gross Margin (2019-2024)

Table 98. Henkel (Germany) Main Business

Table 99. Henkel (Germany) Latest Developments

Table 100. Kao Corporation (Japan) Basic Information, Hand Sanitizers Manufacturing

Base, Sales Area and Its Competitors

Table 101. Kao Corporation (Japan) Hand Sanitizers Product Portfolios and

Specifications

Table 102. Kao Corporation (Japan) Hand Sanitizers Sales (Kilo MT), Revenue (\$

Million), Price (USD/MT) and Gross Margin (2019-2024)

Table 103. Kao Corporation (Japan) Main Business

Table 104. Kao Corporation (Japan) Latest Developments

Table 105. Reckitt Benckiser (UK) Basic Information, Hand Sanitizers Manufacturing

Base, Sales Area and Its Competitors

Table 106. Reckitt Benckiser (UK) Hand Sanitizers Product Portfolios and Specifications

Table 107. Reckitt Benckiser (UK) Hand Sanitizers Sales (Kilo MT), Revenue (\$ Million),

Price (USD/MT) and Gross Margin (2019-2024)

Table 108. Reckitt Benckiser (UK) Main Business

Table 109. Reckitt Benckiser (UK) Latest Developments

Table 110. L'Occitane (France) Basic Information, Hand Sanitizers Manufacturing Base,

Sales Area and Its Competitors

Table 111. L'Occitane (France) Hand Sanitizers Product Portfolios and Specifications

Table 112. L'Occitane (France) Hand Sanitizers Sales (Kilo MT), Revenue (\$ Million),

Price (USD/MT) and Gross Margin (2019-2024)

Table 113. L'Occitane (France) Main Business

Table 114. L'Occitane (France) Latest Developments

Table 115. Medline Industries (US) Basic Information, Hand Sanitizers Manufacturing

Base, Sales Area and Its Competitors



Table 116. Medline Industries (US) Hand Sanitizers Product Portfolios and Specifications

Table 117. Medline Industries (US) Hand Sanitizers Sales (Kilo MT), Revenue (\$

Million), Price (USD/MT) and Gross Margin (2019-2024)

Table 118. Medline Industries (US) Main Business

Table 119. Medline Industries (US) Latest Developments

Table 120. Amway (US) Basic Information, Hand Sanitizers Manufacturing Base, Sales Area and Its Competitors

Table 121. Amway (US) Hand Sanitizers Product Portfolios and Specifications

Table 122. Amway (US) Hand Sanitizers Sales (Kilo MT), Revenue (\$ Million), Price

(USD/MT) and Gross Margin (2019-2024)

Table 123. Amway (US) Main Business

Table 124. Amway (US) Latest Developments

Table 125. Lion Corporation (Japan) Basic Information, Hand Sanitizers Manufacturing

Base, Sales Area and Its Competitors

Table 126. Lion Corporation (Japan) Hand Sanitizers Product Portfolios and Specifications

Table 127. Lion Corporation (Japan) Hand Sanitizers Sales (Kilo MT), Revenue (\$

Million), Price (USD/MT) and Gross Margin (2019-2024)

Table 128. Lion Corporation (Japan) Main Business

Table 129. Lion Corporation (Japan) Latest Developments

Table 130. Vi-Jon (US) Basic Information, Hand Sanitizers Manufacturing Base, Sales Area and Its Competitors

Table 131. Vi-Jon (US) Hand Sanitizers Product Portfolios and Specifications

Table 132. Vi-Jon (US) Hand Sanitizers Sales (Kilo MT), Revenue (\$ Million), Price

(USD/MT) and Gross Margin (2019-2024)

Table 133. Vi-Jon (US) Main Business

Table 134. Vi-Jon (US) Latest Developments

Table 135. GOJO Industries (US) Basic Information, Hand Sanitizers Manufacturing

Base, Sales Area and Its Competitors

Table 136. GOJO Industries (US) Hand Sanitizers Product Portfolios and Specifications

Table 137. GOJO Industries (US) Hand Sanitizers Sales (Kilo MT), Revenue (\$ Million),

Price (USD/MT) and Gross Margin (2019-2024)

Table 138. GOJO Industries (US) Main Business

Table 139. GOJO Industries (US) Latest Developments

Table 140. Ecolab (US) Basic Information, Hand Sanitizers Manufacturing Base, Sales

Area and Its Competitors

Table 141. Ecolab (US) Hand Sanitizers Product Portfolios and Specifications

Table 142. Ecolab (US) Hand Sanitizers Sales (Kilo MT), Revenue (\$ Million), Price



(USD/MT) and Gross Margin (2019-2024)

Table 143. Ecolab (US) Main Business

Table 144. Ecolab (US) Latest Developments

Table 145. Longrich (China) Basic Information, Hand Sanitizers Manufacturing Base,

Sales Area and Its Competitors

Table 146. Longrich (China) Hand Sanitizers Product Portfolios and Specifications

Table 147. Longrich (China) Hand Sanitizers Sales (Kilo MT), Revenue (\$ Million), Price (USD/MT) and Gross Margin (2019-2024)

Table 148. Longrich (China) Main Business

Table 149. Longrich (China) Latest Developments

Table 150. Kami (China) Basic Information, Hand Sanitizers Manufacturing Base, Sales Area and Its Competitors

Table 151. Kami (China) Hand Sanitizers Product Portfolios and Specifications

Table 152. Kami (China) Hand Sanitizers Sales (Kilo MT), Revenue (\$ Million), Price

(USD/MT) and Gross Margin (2019-2024)

Table 153. Kami (China) Main Business

Table 154. Kami (China) Latest Developments

Table 155. Lvsan Chemistry (China) Basic Information, Hand Sanitizers Manufacturing

Base, Sales Area and Its Competitors

Table 156. Lvsan Chemistry (China) Hand Sanitizers Product Portfolios and

Specifications

Table 157. Lvsan Chemistry (China) Hand Sanitizers Sales (Kilo MT), Revenue (\$

Million), Price (USD/MT) and Gross Margin (2019-2024)

Table 158. Lvsan Chemistry (China) Main Business

Table 159. Lysan Chemistry (China) Latest Developments

Table 160. Bluemoon (China) Basic Information, Hand Sanitizers Manufacturing Base,

Sales Area and Its Competitors

Table 161. Bluemoon (China) Hand Sanitizers Product Portfolios and Specifications

Table 162. Bluemoon (China) Hand Sanitizers Sales (Kilo MT), Revenue (\$ Million),

Price (USD/MT) and Gross Margin (2019-2024)

Table 163. Bluemoon (China) Main Business

Table 164. Bluemoon (China) Latest Developments

Table 165. Shanghai Jahwa (China) Basic Information, Hand Sanitizers Manufacturing

Base, Sales Area and Its Competitors

Table 166. Shanghai Jahwa (China) Hand Sanitizers Product Portfolios and

Specifications

Table 167. Shanghai Jahwa (China) Hand Sanitizers Sales (Kilo MT), Revenue (\$

Million), Price (USD/MT) and Gross Margin (2019-2024)

Table 168. Shanghai Jahwa (China) Main Business



Table 169. Shanghai Jahwa (China) Latest Developments

Table 170. Walch (China) Basic Information, Hand Sanitizers Manufacturing Base,

Sales Area and Its Competitors

Table 171. Walch (China) Hand Sanitizers Product Portfolios and Specifications

Table 172. Walch (China) Hand Sanitizers Sales (Kilo MT), Revenue (\$ Million), Price

(USD/MT) and Gross Margin (2019-2024)

Table 173. Walch (China) Main Business

Table 174. Walch (China) Latest Developments

Table 175. Likang (China) Basic Information, Hand Sanitizers Manufacturing Base,

Sales Area and Its Competitors

Table 176. Likang (China) Hand Sanitizers Product Portfolios and Specifications

Table 177. Likang (China) Hand Sanitizers Sales (Kilo MT), Revenue (\$ Million), Price

(USD/MT) and Gross Margin (2019-2024)

Table 178. Likang (China) Main Business

Table 179. Likang (China) Latest Developments



List Of Figures

LIST OF FIGURES

- Figure 1. Picture of Hand Sanitizers
- Figure 2. Hand Sanitizers Report Years Considered
- Figure 3. Research Objectives
- Figure 4. Research Methodology
- Figure 5. Research Process and Data Source
- Figure 6. Global Hand Sanitizers Sales Growth Rate 2019-2030 (Kilo MT)
- Figure 7. Global Hand Sanitizers Revenue Growth Rate 2019-2030 (\$ Millions)
- Figure 8. Hand Sanitizers Sales by Region (2019, 2023 & 2030) & (\$ Millions)
- Figure 9. Product Picture of Foam
- Figure 10. Product Picture of Soap
- Figure 11. Product Picture of Gel
- Figure 12. Product Picture of Other (Spray etc.)
- Figure 13. Global Hand Sanitizers Sales Market Share by Type in 2023
- Figure 14. Global Hand Sanitizers Revenue Market Share by Type (2019-2024)
- Figure 15. Hand Sanitizers Consumed in Individuals
- Figure 16. Global Hand Sanitizers Market: Individuals (2019-2024) & (Kilo MT)
- Figure 17. Hand Sanitizers Consumed in Industrial
- Figure 18. Global Hand Sanitizers Market: Industrial (2019-2024) & (Kilo MT)
- Figure 19. Hand Sanitizers Consumed in Education
- Figure 20. Global Hand Sanitizers Market: Education (2019-2024) & (Kilo MT)
- Figure 21. Hand Sanitizers Consumed in Office Buildings
- Figure 22. Global Hand Sanitizers Market: Office Buildings (2019-2024) & (Kilo MT)
- Figure 23. Hand Sanitizers Consumed in Health Care
- Figure 24. Global Hand Sanitizers Market: Health Care (2019-2024) & (Kilo MT)
- Figure 25. Hand Sanitizers Consumed in Food Handling
- Figure 26. Global Hand Sanitizers Market: Food Handling (2019-2024) & (Kilo MT)
- Figure 27. Hand Sanitizers Consumed in Hotel
- Figure 28. Global Hand Sanitizers Market: Hotel (2019-2024) & (Kilo MT)
- Figure 29. Hand Sanitizers Consumed in Other
- Figure 30. Global Hand Sanitizers Market: Other (2019-2024) & (Kilo MT)
- Figure 31. Global Hand Sanitizers Sales Market Share by Application (2023)
- Figure 32. Global Hand Sanitizers Revenue Market Share by Application in 2023
- Figure 33. Hand Sanitizers Sales Market by Company in 2023 (Kilo MT)
- Figure 34. Global Hand Sanitizers Sales Market Share by Company in 2023
- Figure 35. Hand Sanitizers Revenue Market by Company in 2023 (\$ Million)



Figure 36. Global Hand Sanitizers Revenue Market Share by Company in 2023

Figure 37. Global Hand Sanitizers Sales Market Share by Geographic Region (2019-2024)

Figure 38. Global Hand Sanitizers Revenue Market Share by Geographic Region in 2023

Figure 39. Americas Hand Sanitizers Sales 2019-2024 (Kilo MT)

Figure 40. Americas Hand Sanitizers Revenue 2019-2024 (\$ Millions)

Figure 41. APAC Hand Sanitizers Sales 2019-2024 (Kilo MT)

Figure 42. APAC Hand Sanitizers Revenue 2019-2024 (\$ Millions)

Figure 43. Europe Hand Sanitizers Sales 2019-2024 (Kilo MT)

Figure 44. Europe Hand Sanitizers Revenue 2019-2024 (\$ Millions)

Figure 45. Middle East & Africa Hand Sanitizers Sales 2019-2024 (Kilo MT)

Figure 46. Middle East & Africa Hand Sanitizers Revenue 2019-2024 (\$ Millions)

Figure 47. Americas Hand Sanitizers Sales Market Share by Country in 2023

Figure 48. Americas Hand Sanitizers Revenue Market Share by Country in 2023

Figure 49. Americas Hand Sanitizers Sales Market Share by Type (2019-2024)

Figure 50. Americas Hand Sanitizers Sales Market Share by Application (2019-2024)

Figure 51. United States Hand Sanitizers Revenue Growth 2019-2024 (\$ Millions)

Figure 52. Canada Hand Sanitizers Revenue Growth 2019-2024 (\$ Millions)

Figure 53. Mexico Hand Sanitizers Revenue Growth 2019-2024 (\$ Millions)

Figure 54. Brazil Hand Sanitizers Revenue Growth 2019-2024 (\$ Millions)

Figure 55. APAC Hand Sanitizers Sales Market Share by Region in 2023

Figure 56. APAC Hand Sanitizers Revenue Market Share by Regions in 2023

Figure 57. APAC Hand Sanitizers Sales Market Share by Type (2019-2024)

Figure 58. APAC Hand Sanitizers Sales Market Share by Application (2019-2024)

Figure 59. China Hand Sanitizers Revenue Growth 2019-2024 (\$ Millions)

Figure 60. Japan Hand Sanitizers Revenue Growth 2019-2024 (\$ Millions)

Figure 61. South Korea Hand Sanitizers Revenue Growth 2019-2024 (\$ Millions)

Figure 62. Southeast Asia Hand Sanitizers Revenue Growth 2019-2024 (\$ Millions)

Figure 63. India Hand Sanitizers Revenue Growth 2019-2024 (\$ Millions)

Figure 64. Australia Hand Sanitizers Revenue Growth 2019-2024 (\$ Millions)

Figure 65. China Taiwan Hand Sanitizers Revenue Growth 2019-2024 (\$ Millions)

Figure 66. Europe Hand Sanitizers Sales Market Share by Country in 2023

Figure 67. Europe Hand Sanitizers Revenue Market Share by Country in 2023

Figure 68. Europe Hand Sanitizers Sales Market Share by Type (2019-2024)

Figure 69. Europe Hand Sanitizers Sales Market Share by Application (2019-2024)

Figure 70. Germany Hand Sanitizers Revenue Growth 2019-2024 (\$ Millions)

Figure 71. France Hand Sanitizers Revenue Growth 2019-2024 (\$ Millions)

Figure 72. UK Hand Sanitizers Revenue Growth 2019-2024 (\$ Millions)



- Figure 73. Italy Hand Sanitizers Revenue Growth 2019-2024 (\$ Millions)
- Figure 74. Russia Hand Sanitizers Revenue Growth 2019-2024 (\$ Millions)
- Figure 75. Middle East & Africa Hand Sanitizers Sales Market Share by Country in 2023
- Figure 76. Middle East & Africa Hand Sanitizers Revenue Market Share by Country in 2023
- Figure 77. Middle East & Africa Hand Sanitizers Sales Market Share by Type (2019-2024)
- Figure 78. Middle East & Africa Hand Sanitizers Sales Market Share by Application (2019-2024)
- Figure 79. Egypt Hand Sanitizers Revenue Growth 2019-2024 (\$ Millions)
- Figure 80. South Africa Hand Sanitizers Revenue Growth 2019-2024 (\$ Millions)
- Figure 81. Israel Hand Sanitizers Revenue Growth 2019-2024 (\$ Millions)
- Figure 82. Turkey Hand Sanitizers Revenue Growth 2019-2024 (\$ Millions)
- Figure 83. GCC Country Hand Sanitizers Revenue Growth 2019-2024 (\$ Millions)
- Figure 84. Manufacturing Cost Structure Analysis of Hand Sanitizers in 2023
- Figure 85. Manufacturing Process Analysis of Hand Sanitizers
- Figure 86. Industry Chain Structure of Hand Sanitizers
- Figure 87. Channels of Distribution
- Figure 88. Global Hand Sanitizers Sales Market Forecast by Region (2025-2030)
- Figure 89. Global Hand Sanitizers Revenue Market Share Forecast by Region (2025-2030)
- Figure 90. Global Hand Sanitizers Sales Market Share Forecast by Type (2025-2030)
- Figure 91. Global Hand Sanitizers Revenue Market Share Forecast by Type (2025-2030)
- Figure 92. Global Hand Sanitizers Sales Market Share Forecast by Application (2025-2030)
- Figure 93. Global Hand Sanitizers Revenue Market Share Forecast by Application (2025-2030)



I would like to order

Product name: Global Hand Sanitizers Market Growth 2024-2030

Product link: https://marketpublishers.com/r/G9399FE97E15EN.html

Price: US\$ 3,660.00 (Single User License / Electronic Delivery)

If you want to order Corporate License or Hard Copy, please, contact our Customer

Service:

info@marketpublishers.com

Payment

To pay by Credit Card (Visa, MasterCard, American Express, PayPal), please, click button on product page https://marketpublishers.com/r/G9399FE97E15EN.html

To pay by Wire Transfer, please, fill in your contact details in the form below:

First name:	
Last name:	
Email:	
Company:	
Address:	
City:	
Zip code:	
Country:	
Tel:	
Fax:	
Your message:	
	**All fields are required
	Custumer signature

Please, note that by ordering from marketpublishers.com you are agreeing to our Terms & Conditions at https://marketpublishers.com/docs/terms.html

To place an order via fax simply print this form, fill in the information below and fax the completed form to +44 20 7900 3970