

# Global Hand-Held Video Inspection Market Growth 2024-2030

https://marketpublishers.com/r/G514FF807631EN.html

Date: June 2024

Pages: 118

Price: US\$ 3,660.00 (Single User License)

ID: G514FF807631EN

#### **Abstracts**

The report requires updating with new data and is sent in 48 hours after order is placed.

According to our LPI (LP Information) latest study, the global Hand-Held Video Inspection market size was valued at US\$ million in 2023. With growing demand in downstream market, the Hand-Held Video Inspection is forecast to a readjusted size of US\$ million by 2030 with a CAGR of % during review period.

The research report highlights the growth potential of the global Hand-Held Video Inspection market. Hand-Held Video Inspection are expected to show stable growth in the future market. However, product differentiation, reducing costs, and supply chain optimization remain crucial for the widespread adoption of Hand-Held Video Inspection. Market players need to invest in research and development, forge strategic partnerships, and align their offerings with evolving consumer preferences to capitalize on the immense opportunities presented by the Hand-Held Video Inspection market.

#### Key Features:

The report on Hand-Held Video Inspection market reflects various aspects and provide valuable insights into the industry.

Market Size and Growth: The research report provide an overview of the current size and growth of the Hand-Held Video Inspection market. It may include historical data, market segmentation by Type (e.g., With Cord, Cordless), and regional breakdowns.

Market Drivers and Challenges: The report can identify and analyse the factors driving the growth of the Hand-Held Video Inspection market, such as government regulations,



environmental concerns, technological advancements, and changing consumer preferences. It can also highlight the challenges faced by the industry, including infrastructure limitations, range anxiety, and high upfront costs.

Competitive Landscape: The research report provides analysis of the competitive landscape within the Hand-Held Video Inspection market. It includes profiles of key players, their market share, strategies, and product offerings. The report can also highlight emerging players and their potential impact on the market.

Technological Developments: The research report can delve into the latest technological developments in the Hand-Held Video Inspection industry. This include advancements in Hand-Held Video Inspection technology, Hand-Held Video Inspection new entrants, Hand-Held Video Inspection new investment, and other innovations that are shaping the future of Hand-Held Video Inspection.

Downstream Procumbent Preference: The report can shed light on customer procumbent behaviour and adoption trends in the Hand-Held Video Inspection market. It includes factors influencing customer 'purchasing decisions, preferences for Hand-Held Video Inspection product.

Government Policies and Incentives: The research report analyse the impact of government policies and incentives on the Hand-Held Video Inspection market. This may include an assessment of regulatory frameworks, subsidies, tax incentives, and other measures aimed at promoting Hand-Held Video Inspection market. The report also evaluates the effectiveness of these policies in driving market growth.

Environmental Impact and Sustainability: The research report assess the environmental impact and sustainability aspects of the Hand-Held Video Inspection market.

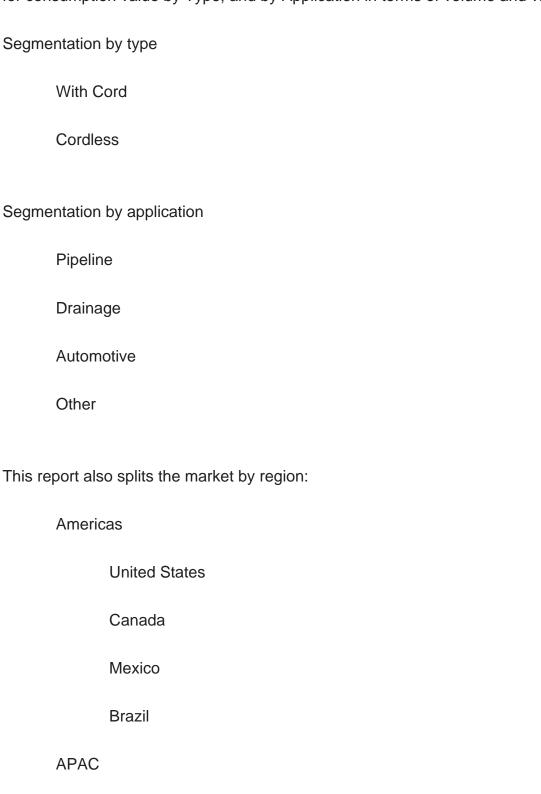
Market Forecasts and Future Outlook: Based on the analysis conducted, the research report provide market forecasts and outlook for the Hand-Held Video Inspection industry. This includes projections of market size, growth rates, regional trends, and predictions on technological advancements and policy developments.

Recommendations and Opportunities: The report conclude with recommendations for industry stakeholders, policymakers, and investors. It highlights potential opportunities for market players to capitalize on emerging trends, overcome challenges, and contribute to the growth and development of the Hand-Held Video Inspection market.



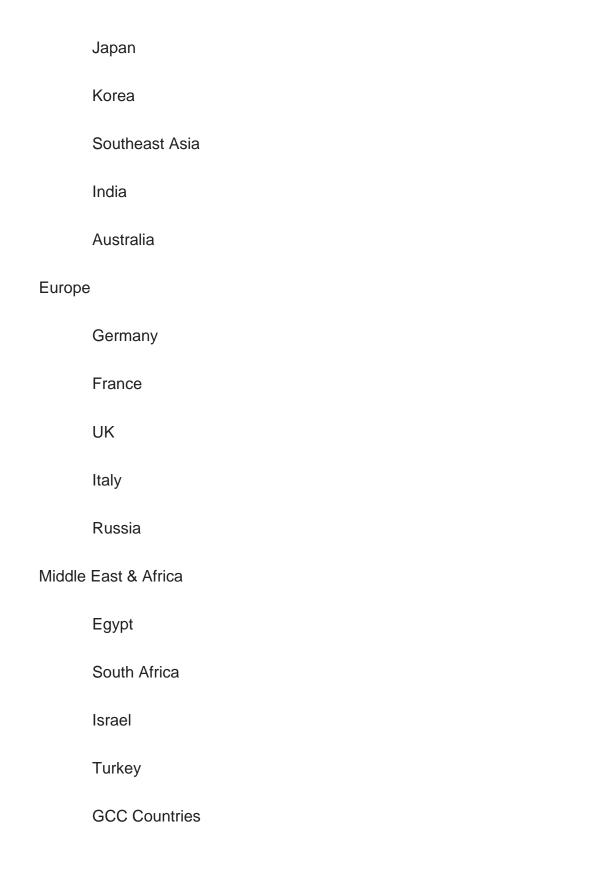
### Market Segmentation:

Hand-Held Video Inspection market is split by Type and by Application. For the period 2019-2030, the growth among segments provides accurate calculations and forecasts for consumption value by Type, and by Application in terms of volume and value.



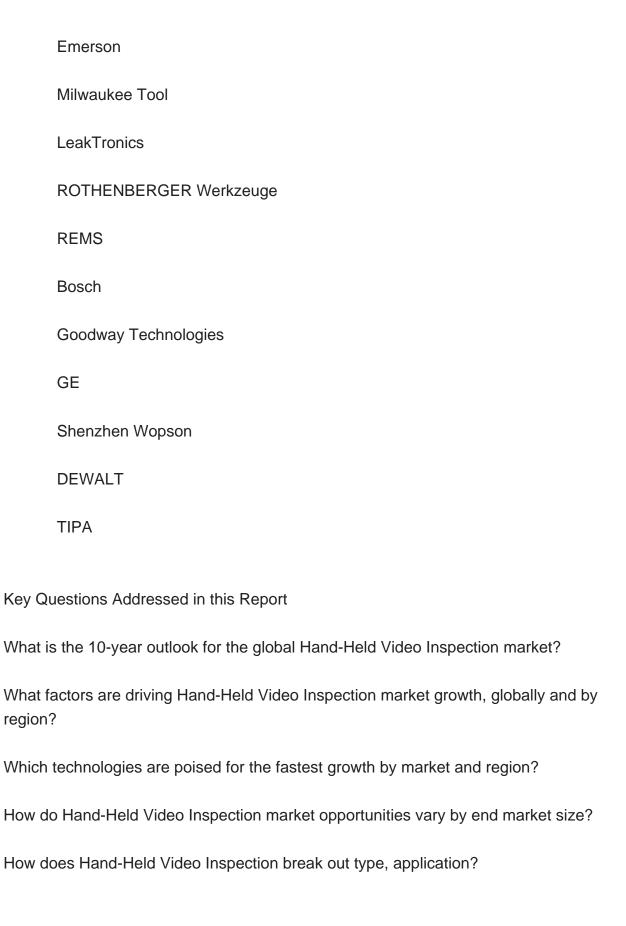
China





The below companies that are profiled have been selected based on inputs gathered from primary experts and analyzing the company's coverage, product portfolio, its market penetration.







#### **Contents**

#### 1 SCOPE OF THE REPORT

- 1.1 Market Introduction
- 1.2 Years Considered
- 1.3 Research Objectives
- 1.4 Market Research Methodology
- 1.5 Research Process and Data Source
- 1.6 Economic Indicators
- 1.7 Currency Considered
- 1.8 Market Estimation Caveats

#### **2 EXECUTIVE SUMMARY**

- 2.1 World Market Overview
  - 2.1.1 Global Hand-Held Video Inspection Annual Sales 2019-2030
- 2.1.2 World Current & Future Analysis for Hand-Held Video Inspection by Geographic Region, 2019, 2023 & 2030
- 2.1.3 World Current & Future Analysis for Hand-Held Video Inspection by Country/Region, 2019, 2023 & 2030
- 2.2 Hand-Held Video Inspection Segment by Type
  - 2.2.1 With Cord
  - 2.2.2 Cordless
- 2.3 Hand-Held Video Inspection Sales by Type
  - 2.3.1 Global Hand-Held Video Inspection Sales Market Share by Type (2019-2024)
- 2.3.2 Global Hand-Held Video Inspection Revenue and Market Share by Type (2019-2024)
- 2.3.3 Global Hand-Held Video Inspection Sale Price by Type (2019-2024)
- 2.4 Hand-Held Video Inspection Segment by Application
  - 2.4.1 Pipeline
  - 2.4.2 Drainage
  - 2.4.3 Automotive
  - 2.4.4 Other
- 2.5 Hand-Held Video Inspection Sales by Application
- 2.5.1 Global Hand-Held Video Inspection Sale Market Share by Application (2019-2024)
- 2.5.2 Global Hand-Held Video Inspection Revenue and Market Share by Application (2019-2024)



2.5.3 Global Hand-Held Video Inspection Sale Price by Application (2019-2024)

#### 3 GLOBAL HAND-HELD VIDEO INSPECTION BY COMPANY

- 3.1 Global Hand-Held Video Inspection Breakdown Data by Company
  - 3.1.1 Global Hand-Held Video Inspection Annual Sales by Company (2019-2024)
- 3.1.2 Global Hand-Held Video Inspection Sales Market Share by Company (2019-2024)
- 3.2 Global Hand-Held Video Inspection Annual Revenue by Company (2019-2024)
  - 3.2.1 Global Hand-Held Video Inspection Revenue by Company (2019-2024)
- 3.2.2 Global Hand-Held Video Inspection Revenue Market Share by Company (2019-2024)
- 3.3 Global Hand-Held Video Inspection Sale Price by Company
- 3.4 Key Manufacturers Hand-Held Video Inspection Producing Area Distribution, Sales Area, Product Type
  - 3.4.1 Key Manufacturers Hand-Held Video Inspection Product Location Distribution
  - 3.4.2 Players Hand-Held Video Inspection Products Offered
- 3.5 Market Concentration Rate Analysis
  - 3.5.1 Competition Landscape Analysis
  - 3.5.2 Concentration Ratio (CR3, CR5 and CR10) & (2019-2024)
- 3.6 New Products and Potential Entrants
- 3.7 Mergers & Acquisitions, Expansion

# 4 WORLD HISTORIC REVIEW FOR HAND-HELD VIDEO INSPECTION BY GEOGRAPHIC REGION

- 4.1 World Historic Hand-Held Video Inspection Market Size by Geographic Region (2019-2024)
- 4.1.1 Global Hand-Held Video Inspection Annual Sales by Geographic Region (2019-2024)
- 4.1.2 Global Hand-Held Video Inspection Annual Revenue by Geographic Region (2019-2024)
- 4.2 World Historic Hand-Held Video Inspection Market Size by Country/Region (2019-2024)
- 4.2.1 Global Hand-Held Video Inspection Annual Sales by Country/Region (2019-2024)
- 4.2.2 Global Hand-Held Video Inspection Annual Revenue by Country/Region (2019-2024)
- 4.3 Americas Hand-Held Video Inspection Sales Growth



- 4.4 APAC Hand-Held Video Inspection Sales Growth
- 4.5 Europe Hand-Held Video Inspection Sales Growth
- 4.6 Middle East & Africa Hand-Held Video Inspection Sales Growth

#### **5 AMERICAS**

- 5.1 Americas Hand-Held Video Inspection Sales by Country
  - 5.1.1 Americas Hand-Held Video Inspection Sales by Country (2019-2024)
  - 5.1.2 Americas Hand-Held Video Inspection Revenue by Country (2019-2024)
- 5.2 Americas Hand-Held Video Inspection Sales by Type
- 5.3 Americas Hand-Held Video Inspection Sales by Application
- 5.4 United States
- 5.5 Canada
- 5.6 Mexico
- 5.7 Brazil

#### 6 APAC

- 6.1 APAC Hand-Held Video Inspection Sales by Region
  - 6.1.1 APAC Hand-Held Video Inspection Sales by Region (2019-2024)
  - 6.1.2 APAC Hand-Held Video Inspection Revenue by Region (2019-2024)
- 6.2 APAC Hand-Held Video Inspection Sales by Type
- 6.3 APAC Hand-Held Video Inspection Sales by Application
- 6.4 China
- 6.5 Japan
- 6.6 South Korea
- 6.7 Southeast Asia
- 6.8 India
- 6.9 Australia
- 6.10 China Taiwan

#### **7 EUROPE**

- 7.1 Europe Hand-Held Video Inspection by Country
  - 7.1.1 Europe Hand-Held Video Inspection Sales by Country (2019-2024)
- 7.1.2 Europe Hand-Held Video Inspection Revenue by Country (2019-2024)
- 7.2 Europe Hand-Held Video Inspection Sales by Type
- 7.3 Europe Hand-Held Video Inspection Sales by Application
- 7.4 Germany



- 7.5 France
- 7.6 UK
- 7.7 Italy
- 7.8 Russia

#### **8 MIDDLE EAST & AFRICA**

- 8.1 Middle East & Africa Hand-Held Video Inspection by Country
  - 8.1.1 Middle East & Africa Hand-Held Video Inspection Sales by Country (2019-2024)
- 8.1.2 Middle East & Africa Hand-Held Video Inspection Revenue by Country (2019-2024)
- 8.2 Middle East & Africa Hand-Held Video Inspection Sales by Type
- 8.3 Middle East & Africa Hand-Held Video Inspection Sales by Application
- 8.4 Egypt
- 8.5 South Africa
- 8.6 Israel
- 8.7 Turkey
- 8.8 GCC Countries

#### 9 MARKET DRIVERS, CHALLENGES AND TRENDS

- 9.1 Market Drivers & Growth Opportunities
- 9.2 Market Challenges & Risks
- 9.3 Industry Trends

#### 10 MANUFACTURING COST STRUCTURE ANALYSIS

- 10.1 Raw Material and Suppliers
- 10.2 Manufacturing Cost Structure Analysis of Hand-Held Video Inspection
- 10.3 Manufacturing Process Analysis of Hand-Held Video Inspection
- 10.4 Industry Chain Structure of Hand-Held Video Inspection

#### 11 MARKETING, DISTRIBUTORS AND CUSTOMER

- 11.1 Sales Channel
  - 11.1.1 Direct Channels
  - 11.1.2 Indirect Channels
- 11.2 Hand-Held Video Inspection Distributors
- 11.3 Hand-Held Video Inspection Customer



# 12 WORLD FORECAST REVIEW FOR HAND-HELD VIDEO INSPECTION BY GEOGRAPHIC REGION

- 12.1 Global Hand-Held Video Inspection Market Size Forecast by Region
  - 12.1.1 Global Hand-Held Video Inspection Forecast by Region (2025-2030)
- 12.1.2 Global Hand-Held Video Inspection Annual Revenue Forecast by Region (2025-2030)
- 12.2 Americas Forecast by Country
- 12.3 APAC Forecast by Region
- 12.4 Europe Forecast by Country
- 12.5 Middle East & Africa Forecast by Country
- 12.6 Global Hand-Held Video Inspection Forecast by Type
- 12.7 Global Hand-Held Video Inspection Forecast by Application

#### 13 KEY PLAYERS ANALYSIS

- 13.1 Emerson
  - 13.1.1 Emerson Company Information
  - 13.1.2 Emerson Hand-Held Video Inspection Product Portfolios and Specifications
- 13.1.3 Emerson Hand-Held Video Inspection Sales, Revenue, Price and Gross Margin (2019-2024)
  - 13.1.4 Emerson Main Business Overview
  - 13.1.5 Emerson Latest Developments
- 13.2 Milwaukee Tool
  - 13.2.1 Milwaukee Tool Company Information
- 13.2.2 Milwaukee Tool Hand-Held Video Inspection Product Portfolios and Specifications
- 13.2.3 Milwaukee Tool Hand-Held Video Inspection Sales, Revenue, Price and Gross Margin (2019-2024)
  - 13.2.4 Milwaukee Tool Main Business Overview
  - 13.2.5 Milwaukee Tool Latest Developments
- 13.3 LeakTronics
  - 13.3.1 LeakTronics Company Information
  - 13.3.2 LeakTronics Hand-Held Video Inspection Product Portfolios and Specifications
- 13.3.3 LeakTronics Hand-Held Video Inspection Sales, Revenue, Price and Gross Margin (2019-2024)
  - 13.3.4 LeakTronics Main Business Overview
  - 13.3.5 LeakTronics Latest Developments



- 13.4 ROTHENBERGER Werkzeuge
  - 13.4.1 ROTHENBERGER Werkzeuge Company Information
- 13.4.2 ROTHENBERGER Werkzeuge Hand-Held Video Inspection Product Portfolios and Specifications
- 13.4.3 ROTHENBERGER Werkzeuge Hand-Held Video Inspection Sales, Revenue, Price and Gross Margin (2019-2024)
  - 13.4.4 ROTHENBERGER Werkzeuge Main Business Overview
  - 13.4.5 ROTHENBERGER Werkzeuge Latest Developments
- 13.5 **REMS** 
  - 13.5.1 REMS Company Information
  - 13.5.2 REMS Hand-Held Video Inspection Product Portfolios and Specifications
- 13.5.3 REMS Hand-Held Video Inspection Sales, Revenue, Price and Gross Margin (2019-2024)
  - 13.5.4 REMS Main Business Overview
  - 13.5.5 REMS Latest Developments
- 13.6 Bosch
  - 13.6.1 Bosch Company Information
  - 13.6.2 Bosch Hand-Held Video Inspection Product Portfolios and Specifications
- 13.6.3 Bosch Hand-Held Video Inspection Sales, Revenue, Price and Gross Margin (2019-2024)
  - 13.6.4 Bosch Main Business Overview
  - 13.6.5 Bosch Latest Developments
- 13.7 Goodway Technologies
  - 13.7.1 Goodway Technologies Company Information
- 13.7.2 Goodway Technologies Hand-Held Video Inspection Product Portfolios and Specifications
- 13.7.3 Goodway Technologies Hand-Held Video Inspection Sales, Revenue, Price and Gross Margin (2019-2024)
  - 13.7.4 Goodway Technologies Main Business Overview
  - 13.7.5 Goodway Technologies Latest Developments
- 13.8 GE
  - 13.8.1 GE Company Information
  - 13.8.2 GE Hand-Held Video Inspection Product Portfolios and Specifications
- 13.8.3 GE Hand-Held Video Inspection Sales, Revenue, Price and Gross Margin (2019-2024)
  - 13.8.4 GE Main Business Overview
  - 13.8.5 GE Latest Developments
- 13.9 Shenzhen Wopson
  - 13.9.1 Shenzhen Wopson Company Information



- 13.9.2 Shenzhen Wopson Hand-Held Video Inspection Product Portfolios and Specifications
- 13.9.3 Shenzhen Wopson Hand-Held Video Inspection Sales, Revenue, Price and Gross Margin (2019-2024)
  - 13.9.4 Shenzhen Wopson Main Business Overview
  - 13.9.5 Shenzhen Wopson Latest Developments
- 13.10 **DEWALT** 
  - 13.10.1 DEWALT Company Information
  - 13.10.2 DEWALT Hand-Held Video Inspection Product Portfolios and Specifications
- 13.10.3 DEWALT Hand-Held Video Inspection Sales, Revenue, Price and Gross Margin (2019-2024)
  - 13.10.4 DEWALT Main Business Overview
  - 13.10.5 DEWALT Latest Developments
- 13.11 TIPA
  - 13.11.1 TIPA Company Information
- 13.11.2 TIPA Hand-Held Video Inspection Product Portfolios and Specifications
- 13.11.3 TIPA Hand-Held Video Inspection Sales, Revenue, Price and Gross Margin (2019-2024)
  - 13.11.4 TIPA Main Business Overview
  - 13.11.5 TIPA Latest Developments

#### 14 RESEARCH FINDINGS AND CONCLUSION



#### **List Of Tables**

#### LIST OF TABLES

- Table 1. Hand-Held Video Inspection Annual Sales CAGR by Geographic Region (2019, 2023 & 2030) & (\$ millions)
- Table 2. Hand-Held Video Inspection Annual Sales CAGR by Country/Region (2019, 2023 & 2030) & (\$ millions)
- Table 3. Major Players of With Cord
- Table 4. Major Players of Cordless
- Table 5. Global Hand-Held Video Inspection Sales by Type (2019-2024) & (K Units)
- Table 6. Global Hand-Held Video Inspection Sales Market Share by Type (2019-2024)
- Table 7. Global Hand-Held Video Inspection Revenue by Type (2019-2024) & (\$ million)
- Table 8. Global Hand-Held Video Inspection Revenue Market Share by Type (2019-2024)
- Table 9. Global Hand-Held Video Inspection Sale Price by Type (2019-2024) & (US\$/Unit)
- Table 10. Global Hand-Held Video Inspection Sales by Application (2019-2024) & (K Units)
- Table 11. Global Hand-Held Video Inspection Sales Market Share by Application (2019-2024)
- Table 12. Global Hand-Held Video Inspection Revenue by Application (2019-2024)
- Table 13. Global Hand-Held Video Inspection Revenue Market Share by Application (2019-2024)
- Table 14. Global Hand-Held Video Inspection Sale Price by Application (2019-2024) & (US\$/Unit)
- Table 15. Global Hand-Held Video Inspection Sales by Company (2019-2024) & (K Units)
- Table 16. Global Hand-Held Video Inspection Sales Market Share by Company (2019-2024)
- Table 17. Global Hand-Held Video Inspection Revenue by Company (2019-2024) (\$ Millions)
- Table 18. Global Hand-Held Video Inspection Revenue Market Share by Company (2019-2024)
- Table 19. Global Hand-Held Video Inspection Sale Price by Company (2019-2024) & (US\$/Unit)
- Table 20. Key Manufacturers Hand-Held Video Inspection Producing Area Distribution and Sales Area
- Table 21. Players Hand-Held Video Inspection Products Offered



- Table 22. Hand-Held Video Inspection Concentration Ratio (CR3, CR5 and CR10) & (2019-2024)
- Table 23. New Products and Potential Entrants
- Table 24. Mergers & Acquisitions, Expansion
- Table 25. Global Hand-Held Video Inspection Sales by Geographic Region (2019-2024) & (K Units)
- Table 26. Global Hand-Held Video Inspection Sales Market Share Geographic Region (2019-2024)
- Table 27. Global Hand-Held Video Inspection Revenue by Geographic Region (2019-2024) & (\$ millions)
- Table 28. Global Hand-Held Video Inspection Revenue Market Share by Geographic Region (2019-2024)
- Table 29. Global Hand-Held Video Inspection Sales by Country/Region (2019-2024) & (K Units)
- Table 30. Global Hand-Held Video Inspection Sales Market Share by Country/Region (2019-2024)
- Table 31. Global Hand-Held Video Inspection Revenue by Country/Region (2019-2024) & (\$ millions)
- Table 32. Global Hand-Held Video Inspection Revenue Market Share by Country/Region (2019-2024)
- Table 33. Americas Hand-Held Video Inspection Sales by Country (2019-2024) & (K Units)
- Table 34. Americas Hand-Held Video Inspection Sales Market Share by Country (2019-2024)
- Table 35. Americas Hand-Held Video Inspection Revenue by Country (2019-2024) & (\$ Millions)
- Table 36. Americas Hand-Held Video Inspection Revenue Market Share by Country (2019-2024)
- Table 37. Americas Hand-Held Video Inspection Sales by Type (2019-2024) & (K Units)
- Table 38. Americas Hand-Held Video Inspection Sales by Application (2019-2024) & (K Units)
- Table 39. APAC Hand-Held Video Inspection Sales by Region (2019-2024) & (K Units)
- Table 40. APAC Hand-Held Video Inspection Sales Market Share by Region (2019-2024)
- Table 41. APAC Hand-Held Video Inspection Revenue by Region (2019-2024) & (\$ Millions)
- Table 42. APAC Hand-Held Video Inspection Revenue Market Share by Region (2019-2024)
- Table 43. APAC Hand-Held Video Inspection Sales by Type (2019-2024) & (K Units)



- Table 44. APAC Hand-Held Video Inspection Sales by Application (2019-2024) & (K Units)
- Table 45. Europe Hand-Held Video Inspection Sales by Country (2019-2024) & (K Units)
- Table 46. Europe Hand-Held Video Inspection Sales Market Share by Country (2019-2024)
- Table 47. Europe Hand-Held Video Inspection Revenue by Country (2019-2024) & (\$ Millions)
- Table 48. Europe Hand-Held Video Inspection Revenue Market Share by Country (2019-2024)
- Table 49. Europe Hand-Held Video Inspection Sales by Type (2019-2024) & (K Units)
- Table 50. Europe Hand-Held Video Inspection Sales by Application (2019-2024) & (K Units)
- Table 51. Middle East & Africa Hand-Held Video Inspection Sales by Country (2019-2024) & (K Units)
- Table 52. Middle East & Africa Hand-Held Video Inspection Sales Market Share by Country (2019-2024)
- Table 53. Middle East & Africa Hand-Held Video Inspection Revenue by Country (2019-2024) & (\$ Millions)
- Table 54. Middle East & Africa Hand-Held Video Inspection Revenue Market Share by Country (2019-2024)
- Table 55. Middle East & Africa Hand-Held Video Inspection Sales by Type (2019-2024) & (K Units)
- Table 56. Middle East & Africa Hand-Held Video Inspection Sales by Application (2019-2024) & (K Units)
- Table 57. Key Market Drivers & Growth Opportunities of Hand-Held Video Inspection
- Table 58. Key Market Challenges & Risks of Hand-Held Video Inspection
- Table 59. Key Industry Trends of Hand-Held Video Inspection
- Table 60. Hand-Held Video Inspection Raw Material
- Table 61. Key Suppliers of Raw Materials
- Table 62. Hand-Held Video Inspection Distributors List
- Table 63. Hand-Held Video Inspection Customer List
- Table 64. Global Hand-Held Video Inspection Sales Forecast by Region (2025-2030) & (K Units)
- Table 65. Global Hand-Held Video Inspection Revenue Forecast by Region (2025-2030) & (\$ millions)
- Table 66. Americas Hand-Held Video Inspection Sales Forecast by Country (2025-2030) & (K Units)
- Table 67. Americas Hand-Held Video Inspection Revenue Forecast by Country



(2025-2030) & (\$ millions)

Table 68. APAC Hand-Held Video Inspection Sales Forecast by Region (2025-2030) & (K Units)

Table 69. APAC Hand-Held Video Inspection Revenue Forecast by Region (2025-2030) & (\$ millions)

Table 70. Europe Hand-Held Video Inspection Sales Forecast by Country (2025-2030) & (K Units)

Table 71. Europe Hand-Held Video Inspection Revenue Forecast by Country (2025-2030) & (\$ millions)

Table 72. Middle East & Africa Hand-Held Video Inspection Sales Forecast by Country (2025-2030) & (K Units)

Table 73. Middle East & Africa Hand-Held Video Inspection Revenue Forecast by Country (2025-2030) & (\$ millions)

Table 74. Global Hand-Held Video Inspection Sales Forecast by Type (2025-2030) & (K Units)

Table 75. Global Hand-Held Video Inspection Revenue Forecast by Type (2025-2030) & (\$ Millions)

Table 76. Global Hand-Held Video Inspection Sales Forecast by Application (2025-2030) & (K Units)

Table 77. Global Hand-Held Video Inspection Revenue Forecast by Application (2025-2030) & (\$ Millions)

Table 78. Emerson Basic Information, Hand-Held Video Inspection Manufacturing Base, Sales Area and Its Competitors

Table 79. Emerson Hand-Held Video Inspection Product Portfolios and Specifications

Table 80. Emerson Hand-Held Video Inspection Sales (K Units), Revenue (\$ Million),

Price (US\$/Unit) and Gross Margin (2019-2024)

Table 81. Emerson Main Business

Table 82. Emerson Latest Developments

Table 83. Milwaukee Tool Basic Information, Hand-Held Video Inspection

Manufacturing Base, Sales Area and Its Competitors

Table 84. Milwaukee Tool Hand-Held Video Inspection Product Portfolios and Specifications

Table 85. Milwaukee Tool Hand-Held Video Inspection Sales (K Units), Revenue (\$ Million), Price (US\$/Unit) and Gross Margin (2019-2024)

Table 86. Milwaukee Tool Main Business

Table 87. Milwaukee Tool Latest Developments

Table 88. LeakTronics Basic Information, Hand-Held Video Inspection Manufacturing Base, Sales Area and Its Competitors

Table 89. LeakTronics Hand-Held Video Inspection Product Portfolios and



#### **Specifications**

Table 90. LeakTronics Hand-Held Video Inspection Sales (K Units), Revenue (\$

Million), Price (US\$/Unit) and Gross Margin (2019-2024)

Table 91. LeakTronics Main Business

Table 92. LeakTronics Latest Developments

Table 93. ROTHENBERGER Werkzeuge Basic Information, Hand-Held Video

Inspection Manufacturing Base, Sales Area and Its Competitors

Table 94. ROTHENBERGER Werkzeuge Hand-Held Video Inspection Product

Portfolios and Specifications

Table 95. ROTHENBERGER Werkzeuge Hand-Held Video Inspection Sales (K Units),

Revenue (\$ Million), Price (US\$/Unit) and Gross Margin (2019-2024)

Table 96. ROTHENBERGER Werkzeuge Main Business

Table 97. ROTHENBERGER Werkzeuge Latest Developments

Table 98. REMS Basic Information, Hand-Held Video Inspection Manufacturing Base,

Sales Area and Its Competitors

Table 99. REMS Hand-Held Video Inspection Product Portfolios and Specifications

Table 100. REMS Hand-Held Video Inspection Sales (K Units), Revenue (\$ Million),

Price (US\$/Unit) and Gross Margin (2019-2024)

Table 101. REMS Main Business

Table 102. REMS Latest Developments

Table 103. Bosch Basic Information, Hand-Held Video Inspection Manufacturing Base,

Sales Area and Its Competitors

Table 104. Bosch Hand-Held Video Inspection Product Portfolios and Specifications

Table 105. Bosch Hand-Held Video Inspection Sales (K Units), Revenue (\$ Million),

Price (US\$/Unit) and Gross Margin (2019-2024)

Table 106. Bosch Main Business

Table 107. Bosch Latest Developments

Table 108. Goodway Technologies Basic Information, Hand-Held Video Inspection

Manufacturing Base, Sales Area and Its Competitors

Table 109. Goodway Technologies Hand-Held Video Inspection Product Portfolios and **Specifications** 

Table 110. Goodway Technologies Hand-Held Video Inspection Sales (K Units),

Revenue (\$ Million), Price (US\$/Unit) and Gross Margin (2019-2024)

Table 111. Goodway Technologies Main Business

Table 112. Goodway Technologies Latest Developments

Table 113. GE Basic Information, Hand-Held Video Inspection Manufacturing Base,

Sales Area and Its Competitors

Table 114. GE Hand-Held Video Inspection Product Portfolios and Specifications

Table 115. GE Hand-Held Video Inspection Sales (K Units), Revenue (\$ Million), Price



(US\$/Unit) and Gross Margin (2019-2024)

Table 116. GE Main Business

Table 117. GE Latest Developments

Table 118. Shenzhen Wopson Basic Information, Hand-Held Video Inspection

Manufacturing Base, Sales Area and Its Competitors

Table 119. Shenzhen Wopson Hand-Held Video Inspection Product Portfolios and Specifications

Table 120. Shenzhen Wopson Hand-Held Video Inspection Sales (K Units), Revenue (\$ Million), Price (US\$/Unit) and Gross Margin (2019-2024)

Table 121. Shenzhen Wopson Main Business

Table 122. Shenzhen Wopson Latest Developments

Table 123. DEWALT Basic Information, Hand-Held Video Inspection Manufacturing

Base, Sales Area and Its Competitors

Table 124. DEWALT Hand-Held Video Inspection Product Portfolios and Specifications

Table 125. DEWALT Hand-Held Video Inspection Sales (K Units), Revenue (\$ Million),

Price (US\$/Unit) and Gross Margin (2019-2024)

Table 126. DEWALT Main Business

Table 127. DEWALT Latest Developments

Table 128. TIPA Basic Information, Hand-Held Video Inspection Manufacturing Base,

Sales Area and Its Competitors

Table 129. TIPA Hand-Held Video Inspection Product Portfolios and Specifications

Table 130. TIPA Hand-Held Video Inspection Sales (K Units), Revenue (\$ Million), Price

(US\$/Unit) and Gross Margin (2019-2024)

Table 131. TIPA Main Business

Table 132. TIPA Latest Developments



### **List Of Figures**

#### LIST OF FIGURES

- Figure 1. Picture of Hand-Held Video Inspection
- Figure 2. Hand-Held Video Inspection Report Years Considered
- Figure 3. Research Objectives
- Figure 4. Research Methodology
- Figure 5. Research Process and Data Source
- Figure 6. Global Hand-Held Video Inspection Sales Growth Rate 2019-2030 (K Units)
- Figure 7. Global Hand-Held Video Inspection Revenue Growth Rate 2019-2030 (\$ Millions)
- Figure 8. Hand-Held Video Inspection Sales by Region (2019, 2023 & 2030) & (\$ Millions)
- Figure 9. Product Picture of With Cord
- Figure 10. Product Picture of Cordless
- Figure 11. Global Hand-Held Video Inspection Sales Market Share by Type in 2023
- Figure 12. Global Hand-Held Video Inspection Revenue Market Share by Type (2019-2024)
- Figure 13. Hand-Held Video Inspection Consumed in Pipeline
- Figure 14. Global Hand-Held Video Inspection Market: Pipeline (2019-2024) & (K Units)
- Figure 15. Hand-Held Video Inspection Consumed in Drainage
- Figure 16. Global Hand-Held Video Inspection Market: Drainage (2019-2024) & (K Units)
- Figure 17. Hand-Held Video Inspection Consumed in Automotive
- Figure 18. Global Hand-Held Video Inspection Market: Automotive (2019-2024) & (K Units)
- Figure 19. Hand-Held Video Inspection Consumed in Other
- Figure 20. Global Hand-Held Video Inspection Market: Other (2019-2024) & (K Units)
- Figure 21. Global Hand-Held Video Inspection Sales Market Share by Application (2023)
- Figure 22. Global Hand-Held Video Inspection Revenue Market Share by Application in 2023
- Figure 23. Hand-Held Video Inspection Sales Market by Company in 2023 (K Units)
- Figure 24. Global Hand-Held Video Inspection Sales Market Share by Company in 2023
- Figure 25. Hand-Held Video Inspection Revenue Market by Company in 2023 (\$ Million)
- Figure 26. Global Hand-Held Video Inspection Revenue Market Share by Company in 2023
- Figure 27. Global Hand-Held Video Inspection Sales Market Share by Geographic



Region (2019-2024)

Figure 28. Global Hand-Held Video Inspection Revenue Market Share by Geographic Region in 2023

Figure 29. Americas Hand-Held Video Inspection Sales 2019-2024 (K Units)

Figure 30. Americas Hand-Held Video Inspection Revenue 2019-2024 (\$ Millions)

Figure 31. APAC Hand-Held Video Inspection Sales 2019-2024 (K Units)

Figure 32. APAC Hand-Held Video Inspection Revenue 2019-2024 (\$ Millions)

Figure 33. Europe Hand-Held Video Inspection Sales 2019-2024 (K Units)

Figure 34. Europe Hand-Held Video Inspection Revenue 2019-2024 (\$ Millions)

Figure 35. Middle East & Africa Hand-Held Video Inspection Sales 2019-2024 (K Units)

Figure 36. Middle East & Africa Hand-Held Video Inspection Revenue 2019-2024 (\$ Millions)

Figure 37. Americas Hand-Held Video Inspection Sales Market Share by Country in 2023

Figure 38. Americas Hand-Held Video Inspection Revenue Market Share by Country in 2023

Figure 39. Americas Hand-Held Video Inspection Sales Market Share by Type (2019-2024)

Figure 40. Americas Hand-Held Video Inspection Sales Market Share by Application (2019-2024)

Figure 41. United States Hand-Held Video Inspection Revenue Growth 2019-2024 (\$ Millions)

Figure 42. Canada Hand-Held Video Inspection Revenue Growth 2019-2024 (\$ Millions)

Figure 43. Mexico Hand-Held Video Inspection Revenue Growth 2019-2024 (\$ Millions)

Figure 44. Brazil Hand-Held Video Inspection Revenue Growth 2019-2024 (\$ Millions)

Figure 45. APAC Hand-Held Video Inspection Sales Market Share by Region in 2023

Figure 46. APAC Hand-Held Video Inspection Revenue Market Share by Regions in 2023

Figure 47. APAC Hand-Held Video Inspection Sales Market Share by Type (2019-2024)

Figure 48. APAC Hand-Held Video Inspection Sales Market Share by Application (2019-2024)

Figure 49. China Hand-Held Video Inspection Revenue Growth 2019-2024 (\$ Millions)

Figure 50. Japan Hand-Held Video Inspection Revenue Growth 2019-2024 (\$ Millions)

Figure 51. South Korea Hand-Held Video Inspection Revenue Growth 2019-2024 (\$ Millions)

Figure 52. Southeast Asia Hand-Held Video Inspection Revenue Growth 2019-2024 (\$ Millions)

Figure 53. India Hand-Held Video Inspection Revenue Growth 2019-2024 (\$ Millions)

Figure 54. Australia Hand-Held Video Inspection Revenue Growth 2019-2024 (\$



#### Millions)

- Figure 55. China Taiwan Hand-Held Video Inspection Revenue Growth 2019-2024 (\$ Millions)
- Figure 56. Europe Hand-Held Video Inspection Sales Market Share by Country in 2023
- Figure 57. Europe Hand-Held Video Inspection Revenue Market Share by Country in 2023
- Figure 58. Europe Hand-Held Video Inspection Sales Market Share by Type (2019-2024)
- Figure 59. Europe Hand-Held Video Inspection Sales Market Share by Application (2019-2024)
- Figure 60. Germany Hand-Held Video Inspection Revenue Growth 2019-2024 (\$ Millions)
- Figure 61. France Hand-Held Video Inspection Revenue Growth 2019-2024 (\$ Millions)
- Figure 62. UK Hand-Held Video Inspection Revenue Growth 2019-2024 (\$ Millions)
- Figure 63. Italy Hand-Held Video Inspection Revenue Growth 2019-2024 (\$ Millions)
- Figure 64. Russia Hand-Held Video Inspection Revenue Growth 2019-2024 (\$ Millions)
- Figure 65. Middle East & Africa Hand-Held Video Inspection Sales Market Share by Country in 2023
- Figure 66. Middle East & Africa Hand-Held Video Inspection Revenue Market Share by Country in 2023
- Figure 67. Middle East & Africa Hand-Held Video Inspection Sales Market Share by Type (2019-2024)
- Figure 68. Middle East & Africa Hand-Held Video Inspection Sales Market Share by Application (2019-2024)
- Figure 69. Egypt Hand-Held Video Inspection Revenue Growth 2019-2024 (\$ Millions)
- Figure 70. South Africa Hand-Held Video Inspection Revenue Growth 2019-2024 (\$ Millions)
- Figure 71. Israel Hand-Held Video Inspection Revenue Growth 2019-2024 (\$ Millions)
- Figure 72. Turkey Hand-Held Video Inspection Revenue Growth 2019-2024 (\$ Millions)
- Figure 73. GCC Country Hand-Held Video Inspection Revenue Growth 2019-2024 (\$ Millions)
- Figure 74. Manufacturing Cost Structure Analysis of Hand-Held Video Inspection in 2023
- Figure 75. Manufacturing Process Analysis of Hand-Held Video Inspection
- Figure 76. Industry Chain Structure of Hand-Held Video Inspection
- Figure 77. Channels of Distribution
- Figure 78. Global Hand-Held Video Inspection Sales Market Forecast by Region (2025-2030)
- Figure 79. Global Hand-Held Video Inspection Revenue Market Share Forecast by



Region (2025-2030)

Figure 80. Global Hand-Held Video Inspection Sales Market Share Forecast by Type (2025-2030)

Figure 81. Global Hand-Held Video Inspection Revenue Market Share Forecast by Type (2025-2030)

Figure 82. Global Hand-Held Video Inspection Sales Market Share Forecast by Application (2025-2030)

Figure 83. Global Hand-Held Video Inspection Revenue Market Share Forecast by Application (2025-2030)



#### I would like to order

Product name: Global Hand-Held Video Inspection Market Growth 2024-2030

Product link: <a href="https://marketpublishers.com/r/G514FF807631EN.html">https://marketpublishers.com/r/G514FF807631EN.html</a>

Price: US\$ 3,660.00 (Single User License / Electronic Delivery)

If you want to order Corporate License or Hard Copy, please, contact our Customer

Service:

info@marketpublishers.com

## **Payment**

First name:

To pay by Credit Card (Visa, MasterCard, American Express, PayPal), please, click button on product page <a href="https://marketpublishers.com/r/G514FF807631EN.html">https://marketpublishers.com/r/G514FF807631EN.html</a>

To pay by Wire Transfer, please, fill in your contact details in the form below:

Last name:	
Email:	
Company:	
Address:	
City:	
Zip code:	
Country:	
Tel:	
Fax:	
Your message:	
	**All fields are required
	Custumer signature

Please, note that by ordering from marketpublishers.com you are agreeing to our Terms & Conditions at <a href="https://marketpublishers.com/docs/terms.html">https://marketpublishers.com/docs/terms.html</a>

To place an order via fax simply print this form, fill in the information below and fax the completed form to +44 20 7900 3970