

Global Halogen Free Electrical Wire Market Growth 2024-2030

https://marketpublishers.com/r/G44D847FE728EN.html

Date: June 2024

Pages: 117

Price: US\$ 3,660.00 (Single User License)

ID: G44D847FE728EN

Abstracts

The report requires updating with new data and is sent in 48 hours after order is placed.

According to our LPI (LP Information) latest study, the global Halogen Free Electrical Wire market size was valued at US\$ million in 2023. With growing demand in downstream market, the Halogen Free Electrical Wire is forecast to a readjusted size of US\$ million by 2030 with a CAGR of % during review period.

The research report highlights the growth potential of the global Halogen Free Electrical Wire market. Halogen Free Electrical Wire are expected to show stable growth in the future market. However, product differentiation, reducing costs, and supply chain optimization remain crucial for the widespread adoption of Halogen Free Electrical Wire. Market players need to invest in research and development, forge strategic partnerships, and align their offerings with evolving consumer preferences to capitalize on the immense opportunities presented by the Halogen Free Electrical Wire market.

Key Features:

The report on Halogen Free Electrical Wire market reflects various aspects and provide valuable insights into the industry.

Market Size and Growth: The research report provide an overview of the current size and growth of the Halogen Free Electrical Wire market. It may include historical data, market segmentation by Type (e.g., Single-Core Cable, Multi-Core Cable), and regional breakdowns.

Market Drivers and Challenges: The report can identify and analyse the factors driving



the growth of the Halogen Free Electrical Wire market, such as government regulations, environmental concerns, technological advancements, and changing consumer preferences. It can also highlight the challenges faced by the industry, including infrastructure limitations, range anxiety, and high upfront costs.

Competitive Landscape: The research report provides analysis of the competitive landscape within the Halogen Free Electrical Wire market. It includes profiles of key players, their market share, strategies, and product offerings. The report can also highlight emerging players and their potential impact on the market.

Technological Developments: The research report can delve into the latest technological developments in the Halogen Free Electrical Wire industry. This include advancements in Halogen Free Electrical Wire technology, Halogen Free Electrical Wire new entrants, Halogen Free Electrical Wire new investment, and other innovations that are shaping the future of Halogen Free Electrical Wire.

Downstream Procumbent Preference: The report can shed light on customer procumbent behaviour and adoption trends in the Halogen Free Electrical Wire market. It includes factors influencing customer 'purchasing decisions, preferences for Halogen Free Electrical Wire product.

Government Policies and Incentives: The research report analyse the impact of government policies and incentives on the Halogen Free Electrical Wire market. This may include an assessment of regulatory frameworks, subsidies, tax incentives, and other measures aimed at promoting Halogen Free Electrical Wire market. The report also evaluates the effectiveness of these policies in driving market growth.

Environmental Impact and Sustainability: The research report assess the environmental impact and sustainability aspects of the Halogen Free Electrical Wire market.

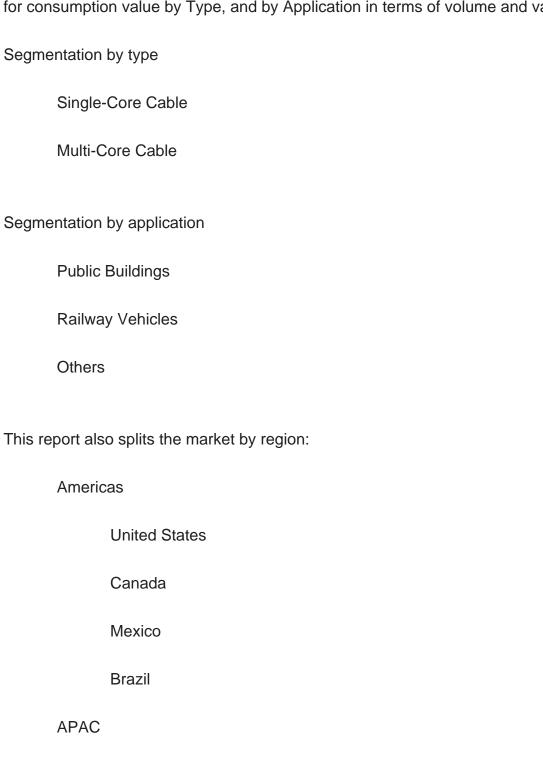
Market Forecasts and Future Outlook: Based on the analysis conducted, the research report provide market forecasts and outlook for the Halogen Free Electrical Wire industry. This includes projections of market size, growth rates, regional trends, and predictions on technological advancements and policy developments.

Recommendations and Opportunities: The report conclude with recommendations for industry stakeholders, policymakers, and investors. It highlights potential opportunities for market players to capitalize on emerging trends, overcome challenges, and contribute to the growth and development of the Halogen Free Electrical Wire market.



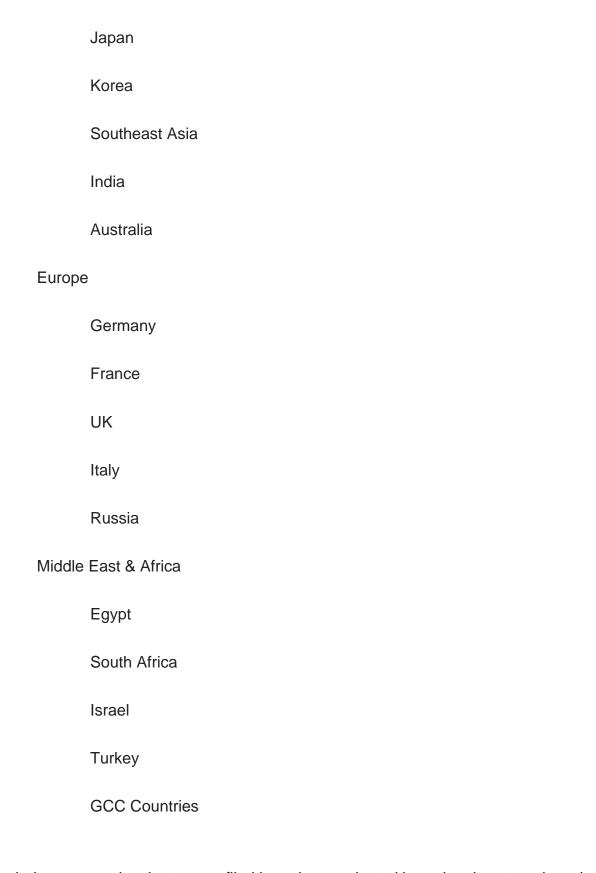
Market Segmentation:

Halogen Free Electrical Wire market is split by Type and by Application. For the period 2019-2030, the growth among segments provides accurate calculations and forecasts for consumption value by Type, and by Application in terms of volume and value.



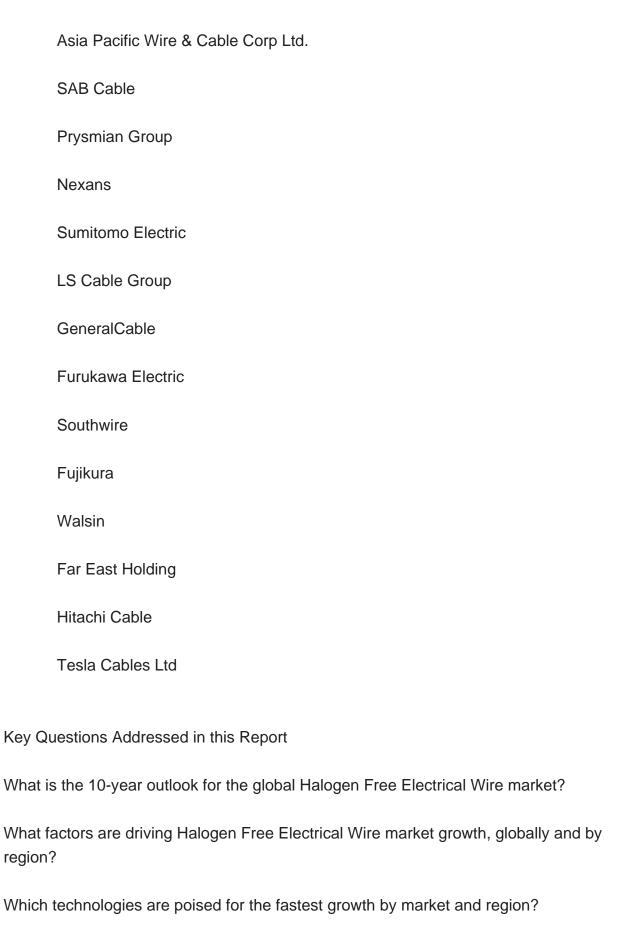
China





The below companies that are profiled have been selected based on inputs gathered from primary experts and analyzing the company's coverage, product portfolio, its market penetration.





How do Halogen Free Electrical Wire market opportunities vary by end market size?

Global Halogen Free Electrical Wire Market Growth 2024-2030



How does Halogen Free Electrical Wire break out type, application?



Contents

1 SCOPE OF THE REPORT

- 1.1 Market Introduction
- 1.2 Years Considered
- 1.3 Research Objectives
- 1.4 Market Research Methodology
- 1.5 Research Process and Data Source
- 1.6 Economic Indicators
- 1.7 Currency Considered
- 1.8 Market Estimation Caveats

2 EXECUTIVE SUMMARY

- 2.1 World Market Overview
 - 2.1.1 Global Halogen Free Electrical Wire Annual Sales 2019-2030
- 2.1.2 World Current & Future Analysis for Halogen Free Electrical Wire by Geographic Region, 2019, 2023 & 2030
- 2.1.3 World Current & Future Analysis for Halogen Free Electrical Wire by Country/Region, 2019, 2023 & 2030
- 2.2 Halogen Free Electrical Wire Segment by Type
 - 2.2.1 Single-Core Cable
 - 2.2.2 Multi-Core Cable
- 2.3 Halogen Free Electrical Wire Sales by Type
 - 2.3.1 Global Halogen Free Electrical Wire Sales Market Share by Type (2019-2024)
- 2.3.2 Global Halogen Free Electrical Wire Revenue and Market Share by Type (2019-2024)
 - 2.3.3 Global Halogen Free Electrical Wire Sale Price by Type (2019-2024)
- 2.4 Halogen Free Electrical Wire Segment by Application
 - 2.4.1 Public Buildings
 - 2.4.2 Railway Vehicles
 - 2.4.3 Others
- 2.5 Halogen Free Electrical Wire Sales by Application
- 2.5.1 Global Halogen Free Electrical Wire Sale Market Share by Application (2019-2024)
- 2.5.2 Global Halogen Free Electrical Wire Revenue and Market Share by Application (2019-2024)
- 2.5.3 Global Halogen Free Electrical Wire Sale Price by Application (2019-2024)



3 GLOBAL HALOGEN FREE ELECTRICAL WIRE BY COMPANY

- 3.1 Global Halogen Free Electrical Wire Breakdown Data by Company
 - 3.1.1 Global Halogen Free Electrical Wire Annual Sales by Company (2019-2024)
- 3.1.2 Global Halogen Free Electrical Wire Sales Market Share by Company (2019-2024)
- 3.2 Global Halogen Free Electrical Wire Annual Revenue by Company (2019-2024)
 - 3.2.1 Global Halogen Free Electrical Wire Revenue by Company (2019-2024)
- 3.2.2 Global Halogen Free Electrical Wire Revenue Market Share by Company (2019-2024)
- 3.3 Global Halogen Free Electrical Wire Sale Price by Company
- 3.4 Key Manufacturers Halogen Free Electrical Wire Producing Area Distribution, Sales Area, Product Type
 - 3.4.1 Key Manufacturers Halogen Free Electrical Wire Product Location Distribution
- 3.4.2 Players Halogen Free Electrical Wire Products Offered
- 3.5 Market Concentration Rate Analysis
 - 3.5.1 Competition Landscape Analysis
 - 3.5.2 Concentration Ratio (CR3, CR5 and CR10) & (2019-2024)
- 3.6 New Products and Potential Entrants
- 3.7 Mergers & Acquisitions, Expansion

4 WORLD HISTORIC REVIEW FOR HALOGEN FREE ELECTRICAL WIRE BY GEOGRAPHIC REGION

- 4.1 World Historic Halogen Free Electrical Wire Market Size by Geographic Region (2019-2024)
- 4.1.1 Global Halogen Free Electrical Wire Annual Sales by Geographic Region (2019-2024)
- 4.1.2 Global Halogen Free Electrical Wire Annual Revenue by Geographic Region (2019-2024)
- 4.2 World Historic Halogen Free Electrical Wire Market Size by Country/Region (2019-2024)
- 4.2.1 Global Halogen Free Electrical Wire Annual Sales by Country/Region (2019-2024)
- 4.2.2 Global Halogen Free Electrical Wire Annual Revenue by Country/Region (2019-2024)
- 4.3 Americas Halogen Free Electrical Wire Sales Growth
- 4.4 APAC Halogen Free Electrical Wire Sales Growth



- 4.5 Europe Halogen Free Electrical Wire Sales Growth
- 4.6 Middle East & Africa Halogen Free Electrical Wire Sales Growth

5 AMERICAS

- 5.1 Americas Halogen Free Electrical Wire Sales by Country
- 5.1.1 Americas Halogen Free Electrical Wire Sales by Country (2019-2024)
- 5.1.2 Americas Halogen Free Electrical Wire Revenue by Country (2019-2024)
- 5.2 Americas Halogen Free Electrical Wire Sales by Type
- 5.3 Americas Halogen Free Electrical Wire Sales by Application
- 5.4 United States
- 5.5 Canada
- 5.6 Mexico
- 5.7 Brazil

6 APAC

- 6.1 APAC Halogen Free Electrical Wire Sales by Region
 - 6.1.1 APAC Halogen Free Electrical Wire Sales by Region (2019-2024)
 - 6.1.2 APAC Halogen Free Electrical Wire Revenue by Region (2019-2024)
- 6.2 APAC Halogen Free Electrical Wire Sales by Type
- 6.3 APAC Halogen Free Electrical Wire Sales by Application
- 6.4 China
- 6.5 Japan
- 6.6 South Korea
- 6.7 Southeast Asia
- 6.8 India
- 6.9 Australia
- 6.10 China Taiwan

7 EUROPE

- 7.1 Europe Halogen Free Electrical Wire by Country
- 7.1.1 Europe Halogen Free Electrical Wire Sales by Country (2019-2024)
- 7.1.2 Europe Halogen Free Electrical Wire Revenue by Country (2019-2024)
- 7.2 Europe Halogen Free Electrical Wire Sales by Type
- 7.3 Europe Halogen Free Electrical Wire Sales by Application
- 7.4 Germany
- 7.5 France



- 7.6 UK
- 7.7 Italy
- 7.8 Russia

8 MIDDLE EAST & AFRICA

- 8.1 Middle East & Africa Halogen Free Electrical Wire by Country
 - 8.1.1 Middle East & Africa Halogen Free Electrical Wire Sales by Country (2019-2024)
- 8.1.2 Middle East & Africa Halogen Free Electrical Wire Revenue by Country (2019-2024)
- 8.2 Middle East & Africa Halogen Free Electrical Wire Sales by Type
- 8.3 Middle East & Africa Halogen Free Electrical Wire Sales by Application
- 8.4 Egypt
- 8.5 South Africa
- 8.6 Israel
- 8.7 Turkey
- 8.8 GCC Countries

9 MARKET DRIVERS, CHALLENGES AND TRENDS

- 9.1 Market Drivers & Growth Opportunities
- 9.2 Market Challenges & Risks
- 9.3 Industry Trends

10 MANUFACTURING COST STRUCTURE ANALYSIS

- 10.1 Raw Material and Suppliers
- 10.2 Manufacturing Cost Structure Analysis of Halogen Free Electrical Wire
- 10.3 Manufacturing Process Analysis of Halogen Free Electrical Wire
- 10.4 Industry Chain Structure of Halogen Free Electrical Wire

11 MARKETING, DISTRIBUTORS AND CUSTOMER

- 11.1 Sales Channel
 - 11.1.1 Direct Channels
 - 11.1.2 Indirect Channels
- 11.2 Halogen Free Electrical Wire Distributors
- 11.3 Halogen Free Electrical Wire Customer



12 WORLD FORECAST REVIEW FOR HALOGEN FREE ELECTRICAL WIRE BY GEOGRAPHIC REGION

- 12.1 Global Halogen Free Electrical Wire Market Size Forecast by Region
 - 12.1.1 Global Halogen Free Electrical Wire Forecast by Region (2025-2030)
- 12.1.2 Global Halogen Free Electrical Wire Annual Revenue Forecast by Region (2025-2030)
- 12.2 Americas Forecast by Country
- 12.3 APAC Forecast by Region
- 12.4 Europe Forecast by Country
- 12.5 Middle East & Africa Forecast by Country
- 12.6 Global Halogen Free Electrical Wire Forecast by Type
- 12.7 Global Halogen Free Electrical Wire Forecast by Application

13 KEY PLAYERS ANALYSIS

- 13.1 Asia Pacific Wire & Cable Corp Ltd.
 - 13.1.1 Asia Pacific Wire & Cable Corp Ltd. Company Information
- 13.1.2 Asia Pacific Wire & Cable Corp Ltd. Halogen Free Electrical Wire Product Portfolios and Specifications
- 13.1.3 Asia Pacific Wire & Cable Corp Ltd. Halogen Free Electrical Wire Sales, Revenue, Price and Gross Margin (2019-2024)
 - 13.1.4 Asia Pacific Wire & Cable Corp Ltd. Main Business Overview
 - 13.1.5 Asia Pacific Wire & Cable Corp Ltd. Latest Developments
- 13.2 SAB Cable
 - 13.2.1 SAB Cable Company Information
 - 13.2.2 SAB Cable Halogen Free Electrical Wire Product Portfolios and Specifications
- 13.2.3 SAB Cable Halogen Free Electrical Wire Sales, Revenue, Price and Gross Margin (2019-2024)
 - 13.2.4 SAB Cable Main Business Overview
 - 13.2.5 SAB Cable Latest Developments
- 13.3 Prysmian Group
 - 13.3.1 Prysmian Group Company Information
- 13.3.2 Prysmian Group Halogen Free Electrical Wire Product Portfolios and Specifications
- 13.3.3 Prysmian Group Halogen Free Electrical Wire Sales, Revenue, Price and Gross Margin (2019-2024)
 - 13.3.4 Prysmian Group Main Business Overview
 - 13.3.5 Prysmian Group Latest Developments



- 13.4 Nexans
 - 13.4.1 Nexans Company Information
 - 13.4.2 Nexans Halogen Free Electrical Wire Product Portfolios and Specifications
- 13.4.3 Nexans Halogen Free Electrical Wire Sales, Revenue, Price and Gross Margin (2019-2024)
 - 13.4.4 Nexans Main Business Overview
 - 13.4.5 Nexans Latest Developments
- 13.5 Sumitomo Electric
 - 13.5.1 Sumitomo Electric Company Information
- 13.5.2 Sumitomo Electric Halogen Free Electrical Wire Product Portfolios and Specifications
- 13.5.3 Sumitomo Electric Halogen Free Electrical Wire Sales, Revenue, Price and Gross Margin (2019-2024)
 - 13.5.4 Sumitomo Electric Main Business Overview
 - 13.5.5 Sumitomo Electric Latest Developments
- 13.6 LS Cable Group
 - 13.6.1 LS Cable Group Company Information
- 13.6.2 LS Cable Group Halogen Free Electrical Wire Product Portfolios and Specifications
- 13.6.3 LS Cable Group Halogen Free Electrical Wire Sales, Revenue, Price and Gross Margin (2019-2024)
 - 13.6.4 LS Cable Group Main Business Overview
 - 13.6.5 LS Cable Group Latest Developments
- 13.7 GeneralCable
 - 13.7.1 GeneralCable Company Information
- 13.7.2 GeneralCable Halogen Free Electrical Wire Product Portfolios and Specifications
- 13.7.3 GeneralCable Halogen Free Electrical Wire Sales, Revenue, Price and Gross Margin (2019-2024)
 - 13.7.4 GeneralCable Main Business Overview
 - 13.7.5 GeneralCable Latest Developments
- 13.8 Furukawa Electric
 - 13.8.1 Furukawa Electric Company Information
- 13.8.2 Furukawa Electric Halogen Free Electrical Wire Product Portfolios and Specifications
- 13.8.3 Furukawa Electric Halogen Free Electrical Wire Sales, Revenue, Price and Gross Margin (2019-2024)
 - 13.8.4 Furukawa Electric Main Business Overview
 - 13.8.5 Furukawa Electric Latest Developments



- 13.9 Southwire
 - 13.9.1 Southwire Company Information
 - 13.9.2 Southwire Halogen Free Electrical Wire Product Portfolios and Specifications
- 13.9.3 Southwire Halogen Free Electrical Wire Sales, Revenue, Price and Gross Margin (2019-2024)
 - 13.9.4 Southwire Main Business Overview
 - 13.9.5 Southwire Latest Developments
- 13.10 Fujikura
 - 13.10.1 Fujikura Company Information
 - 13.10.2 Fujikura Halogen Free Electrical Wire Product Portfolios and Specifications
- 13.10.3 Fujikura Halogen Free Electrical Wire Sales, Revenue, Price and Gross Margin (2019-2024)
 - 13.10.4 Fujikura Main Business Overview
 - 13.10.5 Fujikura Latest Developments
- 13.11 Walsin
 - 13.11.1 Walsin Company Information
 - 13.11.2 Walsin Halogen Free Electrical Wire Product Portfolios and Specifications
- 13.11.3 Walsin Halogen Free Electrical Wire Sales, Revenue, Price and Gross Margin (2019-2024)
 - 13.11.4 Walsin Main Business Overview
 - 13.11.5 Walsin Latest Developments
- 13.12 Far East Holding
 - 13.12.1 Far East Holding Company Information
- 13.12.2 Far East Holding Halogen Free Electrical Wire Product Portfolios and Specifications
- 13.12.3 Far East Holding Halogen Free Electrical Wire Sales, Revenue, Price and Gross Margin (2019-2024)
 - 13.12.4 Far East Holding Main Business Overview
 - 13.12.5 Far East Holding Latest Developments
- 13.13 Hitachi Cable
 - 13.13.1 Hitachi Cable Company Information
- 13.13.2 Hitachi Cable Halogen Free Electrical Wire Product Portfolios and Specifications
- 13.13.3 Hitachi Cable Halogen Free Electrical Wire Sales, Revenue, Price and Gross Margin (2019-2024)
 - 13.13.4 Hitachi Cable Main Business Overview
 - 13.13.5 Hitachi Cable Latest Developments
- 13.14 Tesla Cables Ltd
 - 13.14.1 Tesla Cables Ltd Company Information



- 13.14.2 Tesla Cables Ltd Halogen Free Electrical Wire Product Portfolios and Specifications
- 13.14.3 Tesla Cables Ltd Halogen Free Electrical Wire Sales, Revenue, Price and Gross Margin (2019-2024)
 - 13.14.4 Tesla Cables Ltd Main Business Overview
 - 13.14.5 Tesla Cables Ltd Latest Developments

14 RESEARCH FINDINGS AND CONCLUSION



List Of Tables

LIST OF TABLES

- Table 1. Halogen Free Electrical Wire Annual Sales CAGR by Geographic Region (2019, 2023 & 2030) & (\$ millions)
- Table 2. Halogen Free Electrical Wire Annual Sales CAGR by Country/Region (2019, 2023 & 2030) & (\$ millions)
- Table 3. Major Players of Single-Core Cable
- Table 4. Major Players of Multi-Core Cable
- Table 5. Global Halogen Free Electrical Wire Sales by Type (2019-2024) & (Kiloton)
- Table 6. Global Halogen Free Electrical Wire Sales Market Share by Type (2019-2024)
- Table 7. Global Halogen Free Electrical Wire Revenue by Type (2019-2024) & (\$ million)
- Table 8. Global Halogen Free Electrical Wire Revenue Market Share by Type (2019-2024)
- Table 9. Global Halogen Free Electrical Wire Sale Price by Type (2019-2024) & (US\$/Ton)
- Table 10. Global Halogen Free Electrical Wire Sales by Application (2019-2024) & (Kiloton)
- Table 11. Global Halogen Free Electrical Wire Sales Market Share by Application (2019-2024)
- Table 12. Global Halogen Free Electrical Wire Revenue by Application (2019-2024)
- Table 13. Global Halogen Free Electrical Wire Revenue Market Share by Application (2019-2024)
- Table 14. Global Halogen Free Electrical Wire Sale Price by Application (2019-2024) & (US\$/Ton)
- Table 15. Global Halogen Free Electrical Wire Sales by Company (2019-2024) & (Kiloton)
- Table 16. Global Halogen Free Electrical Wire Sales Market Share by Company (2019-2024)
- Table 17. Global Halogen Free Electrical Wire Revenue by Company (2019-2024) (\$ Millions)
- Table 18. Global Halogen Free Electrical Wire Revenue Market Share by Company (2019-2024)
- Table 19. Global Halogen Free Electrical Wire Sale Price by Company (2019-2024) & (US\$/Ton)
- Table 20. Key Manufacturers Halogen Free Electrical Wire Producing Area Distribution and Sales Area



- Table 21. Players Halogen Free Electrical Wire Products Offered
- Table 22. Halogen Free Electrical Wire Concentration Ratio (CR3, CR5 and CR10) & (2019-2024)
- Table 23. New Products and Potential Entrants
- Table 24. Mergers & Acquisitions, Expansion
- Table 25. Global Halogen Free Electrical Wire Sales by Geographic Region (2019-2024) & (Kiloton)
- Table 26. Global Halogen Free Electrical Wire Sales Market Share Geographic Region (2019-2024)
- Table 27. Global Halogen Free Electrical Wire Revenue by Geographic Region (2019-2024) & (\$ millions)
- Table 28. Global Halogen Free Electrical Wire Revenue Market Share by Geographic Region (2019-2024)
- Table 29. Global Halogen Free Electrical Wire Sales by Country/Region (2019-2024) & (Kiloton)
- Table 30. Global Halogen Free Electrical Wire Sales Market Share by Country/Region (2019-2024)
- Table 31. Global Halogen Free Electrical Wire Revenue by Country/Region (2019-2024) & (\$ millions)
- Table 32. Global Halogen Free Electrical Wire Revenue Market Share by Country/Region (2019-2024)
- Table 33. Americas Halogen Free Electrical Wire Sales by Country (2019-2024) & (Kiloton)
- Table 34. Americas Halogen Free Electrical Wire Sales Market Share by Country (2019-2024)
- Table 35. Americas Halogen Free Electrical Wire Revenue by Country (2019-2024) & (\$ Millions)
- Table 36. Americas Halogen Free Electrical Wire Revenue Market Share by Country (2019-2024)
- Table 37. Americas Halogen Free Electrical Wire Sales by Type (2019-2024) & (Kiloton)
- Table 38. Americas Halogen Free Electrical Wire Sales by Application (2019-2024) & (Kiloton)
- Table 39. APAC Halogen Free Electrical Wire Sales by Region (2019-2024) & (Kiloton)
- Table 40. APAC Halogen Free Electrical Wire Sales Market Share by Region (2019-2024)
- Table 41. APAC Halogen Free Electrical Wire Revenue by Region (2019-2024) & (\$ Millions)
- Table 42. APAC Halogen Free Electrical Wire Revenue Market Share by Region (2019-2024)



- Table 43. APAC Halogen Free Electrical Wire Sales by Type (2019-2024) & (Kiloton)
- Table 44. APAC Halogen Free Electrical Wire Sales by Application (2019-2024) & (Kiloton)
- Table 45. Europe Halogen Free Electrical Wire Sales by Country (2019-2024) & (Kiloton)
- Table 46. Europe Halogen Free Electrical Wire Sales Market Share by Country (2019-2024)
- Table 47. Europe Halogen Free Electrical Wire Revenue by Country (2019-2024) & (\$ Millions)
- Table 48. Europe Halogen Free Electrical Wire Revenue Market Share by Country (2019-2024)
- Table 49. Europe Halogen Free Electrical Wire Sales by Type (2019-2024) & (Kiloton)
- Table 50. Europe Halogen Free Electrical Wire Sales by Application (2019-2024) & (Kiloton)
- Table 51. Middle East & Africa Halogen Free Electrical Wire Sales by Country (2019-2024) & (Kiloton)
- Table 52. Middle East & Africa Halogen Free Electrical Wire Sales Market Share by Country (2019-2024)
- Table 53. Middle East & Africa Halogen Free Electrical Wire Revenue by Country (2019-2024) & (\$ Millions)
- Table 54. Middle East & Africa Halogen Free Electrical Wire Revenue Market Share by Country (2019-2024)
- Table 55. Middle East & Africa Halogen Free Electrical Wire Sales by Type (2019-2024) & (Kiloton)
- Table 56. Middle East & Africa Halogen Free Electrical Wire Sales by Application (2019-2024) & (Kiloton)
- Table 57. Key Market Drivers & Growth Opportunities of Halogen Free Electrical Wire
- Table 58. Key Market Challenges & Risks of Halogen Free Electrical Wire
- Table 59. Key Industry Trends of Halogen Free Electrical Wire
- Table 60. Halogen Free Electrical Wire Raw Material
- Table 61. Key Suppliers of Raw Materials
- Table 62. Halogen Free Electrical Wire Distributors List
- Table 63. Halogen Free Electrical Wire Customer List
- Table 64. Global Halogen Free Electrical Wire Sales Forecast by Region (2025-2030) & (Kiloton)
- Table 65. Global Halogen Free Electrical Wire Revenue Forecast by Region (2025-2030) & (\$ millions)
- Table 66. Americas Halogen Free Electrical Wire Sales Forecast by Country (2025-2030) & (Kiloton)



Table 67. Americas Halogen Free Electrical Wire Revenue Forecast by Country (2025-2030) & (\$ millions)

Table 68. APAC Halogen Free Electrical Wire Sales Forecast by Region (2025-2030) & (Kiloton)

Table 69. APAC Halogen Free Electrical Wire Revenue Forecast by Region (2025-2030) & (\$ millions)

Table 70. Europe Halogen Free Electrical Wire Sales Forecast by Country (2025-2030) & (Kiloton)

Table 71. Europe Halogen Free Electrical Wire Revenue Forecast by Country (2025-2030) & (\$ millions)

Table 72. Middle East & Africa Halogen Free Electrical Wire Sales Forecast by Country (2025-2030) & (Kiloton)

Table 73. Middle East & Africa Halogen Free Electrical Wire Revenue Forecast by Country (2025-2030) & (\$ millions)

Table 74. Global Halogen Free Electrical Wire Sales Forecast by Type (2025-2030) & (Kiloton)

Table 75. Global Halogen Free Electrical Wire Revenue Forecast by Type (2025-2030) & (\$ Millions)

Table 76. Global Halogen Free Electrical Wire Sales Forecast by Application (2025-2030) & (Kiloton)

Table 77. Global Halogen Free Electrical Wire Revenue Forecast by Application (2025-2030) & (\$ Millions)

Table 78. Asia Pacific Wire & Cable Corp Ltd. Basic Information, Halogen Free

Electrical Wire Manufacturing Base, Sales Area and Its Competitors

Table 79. Asia Pacific Wire & Cable Corp Ltd. Halogen Free Electrical Wire Product Portfolios and Specifications

Table 80. Asia Pacific Wire & Cable Corp Ltd. Halogen Free Electrical Wire Sales

(Kiloton), Revenue (\$ Million), Price (US\$/Ton) and Gross Margin (2019-2024)

Table 81. Asia Pacific Wire & Cable Corp Ltd. Main Business

Table 82. Asia Pacific Wire & Cable Corp Ltd. Latest Developments

Table 83. SAB Cable Basic Information, Halogen Free Electrical Wire Manufacturing Base, Sales Area and Its Competitors

Table 84. SAB Cable Halogen Free Electrical Wire Product Portfolios and Specifications

Table 85. SAB Cable Halogen Free Electrical Wire Sales (Kiloton), Revenue (\$ Million),

Price (US\$/Ton) and Gross Margin (2019-2024)

Table 86. SAB Cable Main Business

Table 87. SAB Cable Latest Developments

Table 88. Prysmian Group Basic Information, Halogen Free Electrical Wire Manufacturing Base, Sales Area and Its Competitors



Table 89. Prysmian Group Halogen Free Electrical Wire Product Portfolios and Specifications

Table 90. Prysmian Group Halogen Free Electrical Wire Sales (Kiloton), Revenue (\$ Million), Price (US\$/Ton) and Gross Margin (2019-2024)

Table 91. Prysmian Group Main Business

Table 92. Prysmian Group Latest Developments

Table 93. Nexans Basic Information, Halogen Free Electrical Wire Manufacturing Base,

Sales Area and Its Competitors

Table 94. Nexans Halogen Free Electrical Wire Product Portfolios and Specifications

Table 95. Nexans Halogen Free Electrical Wire Sales (Kiloton), Revenue (\$ Million),

Price (US\$/Ton) and Gross Margin (2019-2024)

Table 96. Nexans Main Business

Table 97. Nexans Latest Developments

Table 98. Sumitomo Electric Basic Information, Halogen Free Electrical Wire

Manufacturing Base, Sales Area and Its Competitors

Table 99. Sumitomo Electric Halogen Free Electrical Wire Product Portfolios and Specifications

Table 100. Sumitomo Electric Halogen Free Electrical Wire Sales (Kiloton), Revenue (\$ Million), Price (US\$/Ton) and Gross Margin (2019-2024)

Table 101. Sumitomo Electric Main Business

Table 102. Sumitomo Electric Latest Developments

Table 103. LS Cable Group Basic Information, Halogen Free Electrical Wire

Manufacturing Base, Sales Area and Its Competitors

Table 104. LS Cable Group Halogen Free Electrical Wire Product Portfolios and Specifications

Table 105. LS Cable Group Halogen Free Electrical Wire Sales (Kiloton), Revenue (\$ Million), Price (US\$/Ton) and Gross Margin (2019-2024)

Table 106. LS Cable Group Main Business

Table 107. LS Cable Group Latest Developments

Table 108. GeneralCable Basic Information, Halogen Free Electrical Wire

Manufacturing Base, Sales Area and Its Competitors

Table 109. GeneralCable Halogen Free Electrical Wire Product Portfolios and Specifications

Table 110. GeneralCable Halogen Free Electrical Wire Sales (Kiloton), Revenue (\$ Million), Price (US\$/Ton) and Gross Margin (2019-2024)

Table 111. GeneralCable Main Business

Table 112. GeneralCable Latest Developments

Table 113. Furukawa Electric Basic Information, Halogen Free Electrical Wire Manufacturing Base, Sales Area and Its Competitors



Table 114. Furukawa Electric Halogen Free Electrical Wire Product Portfolios and Specifications

Table 115. Furukawa Electric Halogen Free Electrical Wire Sales (Kiloton), Revenue (\$ Million), Price (US\$/Ton) and Gross Margin (2019-2024)

Table 116. Furukawa Electric Main Business

Table 117. Furukawa Electric Latest Developments

Table 118. Southwire Basic Information, Halogen Free Electrical Wire Manufacturing

Base, Sales Area and Its Competitors

Table 119. Southwire Halogen Free Electrical Wire Product Portfolios and Specifications

Table 120. Southwire Halogen Free Electrical Wire Sales (Kiloton), Revenue (\$ Million),

Price (US\$/Ton) and Gross Margin (2019-2024)

Table 121. Southwire Main Business

Table 122. Southwire Latest Developments

Table 123. Fujikura Basic Information, Halogen Free Electrical Wire Manufacturing

Base, Sales Area and Its Competitors

Table 124. Fujikura Halogen Free Electrical Wire Product Portfolios and Specifications

Table 125. Fujikura Halogen Free Electrical Wire Sales (Kiloton), Revenue (\$ Million),

Price (US\$/Ton) and Gross Margin (2019-2024)

Table 126. Fujikura Main Business

Table 127. Fujikura Latest Developments

Table 128. Walsin Basic Information, Halogen Free Electrical Wire Manufacturing Base,

Sales Area and Its Competitors

Table 129. Walsin Halogen Free Electrical Wire Product Portfolios and Specifications

Table 130. Walsin Halogen Free Electrical Wire Sales (Kiloton), Revenue (\$ Million),

Price (US\$/Ton) and Gross Margin (2019-2024)

Table 131. Walsin Main Business

Table 132. Walsin Latest Developments

Table 133. Far East Holding Basic Information, Halogen Free Electrical Wire

Manufacturing Base, Sales Area and Its Competitors

Table 134. Far East Holding Halogen Free Electrical Wire Product Portfolios and Specifications

Table 135. Far East Holding Halogen Free Electrical Wire Sales (Kiloton), Revenue (\$

Million), Price (US\$/Ton) and Gross Margin (2019-2024)

Table 136. Far East Holding Main Business

Table 137. Far East Holding Latest Developments

Table 138. Hitachi Cable Basic Information, Halogen Free Electrical Wire Manufacturing

Base, Sales Area and Its Competitors

Table 139. Hitachi Cable Halogen Free Electrical Wire Product Portfolios and



Specifications

Table 140. Hitachi Cable Halogen Free Electrical Wire Sales (Kiloton), Revenue (\$

Million), Price (US\$/Ton) and Gross Margin (2019-2024)

Table 141. Hitachi Cable Main Business

Table 142. Hitachi Cable Latest Developments

Table 143. Tesla Cables Ltd Basic Information, Halogen Free Electrical Wire

Manufacturing Base, Sales Area and Its Competitors

Table 144. Tesla Cables Ltd Halogen Free Electrical Wire Product Portfolios and Specifications

Table 145. Tesla Cables Ltd Halogen Free Electrical Wire Sales (Kiloton), Revenue (\$

Million), Price (US\$/Ton) and Gross Margin (2019-2024)

Table 146. Tesla Cables Ltd Main Business

Table 147. Tesla Cables Ltd Latest Developments



List Of Figures

LIST OF FIGURES

- Figure 1. Picture of Halogen Free Electrical Wire
- Figure 2. Halogen Free Electrical Wire Report Years Considered
- Figure 3. Research Objectives
- Figure 4. Research Methodology
- Figure 5. Research Process and Data Source
- Figure 6. Global Halogen Free Electrical Wire Sales Growth Rate 2019-2030 (Kiloton)
- Figure 7. Global Halogen Free Electrical Wire Revenue Growth Rate 2019-2030 (\$ Millions)
- Figure 8. Halogen Free Electrical Wire Sales by Region (2019, 2023 & 2030) & (\$ Millions)
- Figure 9. Product Picture of Single-Core Cable
- Figure 10. Product Picture of Multi-Core Cable
- Figure 11. Global Halogen Free Electrical Wire Sales Market Share by Type in 2023
- Figure 12. Global Halogen Free Electrical Wire Revenue Market Share by Type (2019-2024)
- Figure 13. Halogen Free Electrical Wire Consumed in Public Buildings
- Figure 14. Global Halogen Free Electrical Wire Market: Public Buildings (2019-2024) & (Kiloton)
- Figure 15. Halogen Free Electrical Wire Consumed in Railway Vehicles
- Figure 16. Global Halogen Free Electrical Wire Market: Railway Vehicles (2019-2024) & (Kiloton)
- Figure 17. Halogen Free Electrical Wire Consumed in Others
- Figure 18. Global Halogen Free Electrical Wire Market: Others (2019-2024) & (Kiloton)
- Figure 19. Global Halogen Free Electrical Wire Sales Market Share by Application (2023)
- Figure 20. Global Halogen Free Electrical Wire Revenue Market Share by Application in 2023
- Figure 21. Halogen Free Electrical Wire Sales Market by Company in 2023 (Kiloton)
- Figure 22. Global Halogen Free Electrical Wire Sales Market Share by Company in 2023
- Figure 23. Halogen Free Electrical Wire Revenue Market by Company in 2023 (\$ Million)
- Figure 24. Global Halogen Free Electrical Wire Revenue Market Share by Company in 2023
- Figure 25. Global Halogen Free Electrical Wire Sales Market Share by Geographic



Region (2019-2024)

Figure 26. Global Halogen Free Electrical Wire Revenue Market Share by Geographic Region in 2023

Figure 27. Americas Halogen Free Electrical Wire Sales 2019-2024 (Kiloton)

Figure 28. Americas Halogen Free Electrical Wire Revenue 2019-2024 (\$ Millions)

Figure 29. APAC Halogen Free Electrical Wire Sales 2019-2024 (Kiloton)

Figure 30. APAC Halogen Free Electrical Wire Revenue 2019-2024 (\$ Millions)

Figure 31. Europe Halogen Free Electrical Wire Sales 2019-2024 (Kiloton)

Figure 32. Europe Halogen Free Electrical Wire Revenue 2019-2024 (\$ Millions)

Figure 33. Middle East & Africa Halogen Free Electrical Wire Sales 2019-2024 (Kiloton)

Figure 34. Middle East & Africa Halogen Free Electrical Wire Revenue 2019-2024 (\$ Millions)

Figure 35. Americas Halogen Free Electrical Wire Sales Market Share by Country in 2023

Figure 36. Americas Halogen Free Electrical Wire Revenue Market Share by Country in 2023

Figure 37. Americas Halogen Free Electrical Wire Sales Market Share by Type (2019-2024)

Figure 38. Americas Halogen Free Electrical Wire Sales Market Share by Application (2019-2024)

Figure 39. United States Halogen Free Electrical Wire Revenue Growth 2019-2024 (\$ Millions)

Figure 40. Canada Halogen Free Electrical Wire Revenue Growth 2019-2024 (\$ Millions)

Figure 41. Mexico Halogen Free Electrical Wire Revenue Growth 2019-2024 (\$ Millions)

Figure 42. Brazil Halogen Free Electrical Wire Revenue Growth 2019-2024 (\$ Millions)

Figure 43. APAC Halogen Free Electrical Wire Sales Market Share by Region in 2023

Figure 44. APAC Halogen Free Electrical Wire Revenue Market Share by Regions in 2023

Figure 45. APAC Halogen Free Electrical Wire Sales Market Share by Type (2019-2024)

Figure 46. APAC Halogen Free Electrical Wire Sales Market Share by Application (2019-2024)

Figure 47. China Halogen Free Electrical Wire Revenue Growth 2019-2024 (\$ Millions)

Figure 48. Japan Halogen Free Electrical Wire Revenue Growth 2019-2024 (\$ Millions)

Figure 49. South Korea Halogen Free Electrical Wire Revenue Growth 2019-2024 (\$ Millions)

Figure 50. Southeast Asia Halogen Free Electrical Wire Revenue Growth 2019-2024 (\$ Millions)



- Figure 51. India Halogen Free Electrical Wire Revenue Growth 2019-2024 (\$ Millions)
- Figure 52. Australia Halogen Free Electrical Wire Revenue Growth 2019-2024 (\$ Millions)
- Figure 53. China Taiwan Halogen Free Electrical Wire Revenue Growth 2019-2024 (\$ Millions)
- Figure 54. Europe Halogen Free Electrical Wire Sales Market Share by Country in 2023
- Figure 55. Europe Halogen Free Electrical Wire Revenue Market Share by Country in 2023
- Figure 56. Europe Halogen Free Electrical Wire Sales Market Share by Type (2019-2024)
- Figure 57. Europe Halogen Free Electrical Wire Sales Market Share by Application (2019-2024)
- Figure 58. Germany Halogen Free Electrical Wire Revenue Growth 2019-2024 (\$ Millions)
- Figure 59. France Halogen Free Electrical Wire Revenue Growth 2019-2024 (\$ Millions)
- Figure 60. UK Halogen Free Electrical Wire Revenue Growth 2019-2024 (\$ Millions)
- Figure 61. Italy Halogen Free Electrical Wire Revenue Growth 2019-2024 (\$ Millions)
- Figure 62. Russia Halogen Free Electrical Wire Revenue Growth 2019-2024 (\$ Millions)
- Figure 63. Middle East & Africa Halogen Free Electrical Wire Sales Market Share by Country in 2023
- Figure 64. Middle East & Africa Halogen Free Electrical Wire Revenue Market Share by Country in 2023
- Figure 65. Middle East & Africa Halogen Free Electrical Wire Sales Market Share by Type (2019-2024)
- Figure 66. Middle East & Africa Halogen Free Electrical Wire Sales Market Share by Application (2019-2024)
- Figure 67. Egypt Halogen Free Electrical Wire Revenue Growth 2019-2024 (\$ Millions)
- Figure 68. South Africa Halogen Free Electrical Wire Revenue Growth 2019-2024 (\$ Millions)
- Figure 69. Israel Halogen Free Electrical Wire Revenue Growth 2019-2024 (\$ Millions)
- Figure 70. Turkey Halogen Free Electrical Wire Revenue Growth 2019-2024 (\$ Millions)
- Figure 71. GCC Country Halogen Free Electrical Wire Revenue Growth 2019-2024 (\$ Millions)
- Figure 72. Manufacturing Cost Structure Analysis of Halogen Free Electrical Wire in 2023
- Figure 73. Manufacturing Process Analysis of Halogen Free Electrical Wire
- Figure 74. Industry Chain Structure of Halogen Free Electrical Wire
- Figure 75. Channels of Distribution
- Figure 76. Global Halogen Free Electrical Wire Sales Market Forecast by Region



(2025-2030)

Figure 77. Global Halogen Free Electrical Wire Revenue Market Share Forecast by Region (2025-2030)

Figure 78. Global Halogen Free Electrical Wire Sales Market Share Forecast by Type (2025-2030)

Figure 79. Global Halogen Free Electrical Wire Revenue Market Share Forecast by Type (2025-2030)

Figure 80. Global Halogen Free Electrical Wire Sales Market Share Forecast by Application (2025-2030)

Figure 81. Global Halogen Free Electrical Wire Revenue Market Share Forecast by Application (2025-2030)



I would like to order

Product name: Global Halogen Free Electrical Wire Market Growth 2024-2030

Product link: https://marketpublishers.com/r/G44D847FE728EN.html

Price: US\$ 3,660.00 (Single User License / Electronic Delivery)

If you want to order Corporate License or Hard Copy, please, contact our Customer

Service:

info@marketpublishers.com

Payment

To pay by Credit Card (Visa, MasterCard, American Express, PayPal), please, click button on product page https://marketpublishers.com/r/G44D847FE728EN.html

To pay by Wire Transfer, please, fill in your contact details in the form below:

First name:	
Last name:	
Email:	
Company:	
Address:	
City:	
Zip code:	
Country:	
Tel:	
Fax:	
Your message:	
	**All fields are required
	Custumer signature

Please, note that by ordering from marketpublishers.com you are agreeing to our Terms & Conditions at https://marketpublishers.com/docs/terms.html

To place an order via fax simply print this form, fill in the information below and fax the completed form to +44 20 7900 3970