

# Global Ground Support Equipment Market Growth (Status and Outlook) 2019-2024

https://marketpublishers.com/r/G839E3EE2FEEN.html

Date: March 2019

Pages: 137

Price: US\$ 3,660.00 (Single User License)

ID: G839E3EE2FEEN

# **Abstracts**

The report requires updating with new data and is sent in 48 hours after order is placed.

Ground Support Equipment (GSE) is the support equipment found at an airport, usually on the ramp, the servicing area by the terminal. This equipment is used to service the aircraft between flights. As the name suggests, ground support equipment is there to support the operations of aircraft whilst on the ground. The role this equipment plays generally involves ground power operations, aircraft mobility, and cargo/passenger loading operations.

According to this study, over the next five years the Ground Support Equipment market will register a 5.2% CAGR in terms of revenue, the global market size will reach US\$ 2710 million by 2024, from US\$ 2110 million in 2019. In particular, this report presents the global revenue market share of key companies in Ground Support Equipment business, shared in Chapter 3.

This report presents a comprehensive overview, market shares and growth opportunities of Ground Support Equipment market by product type, application, key companies and key regions.

This study considers the Ground Support Equipment value generated from the sales of the following segments:

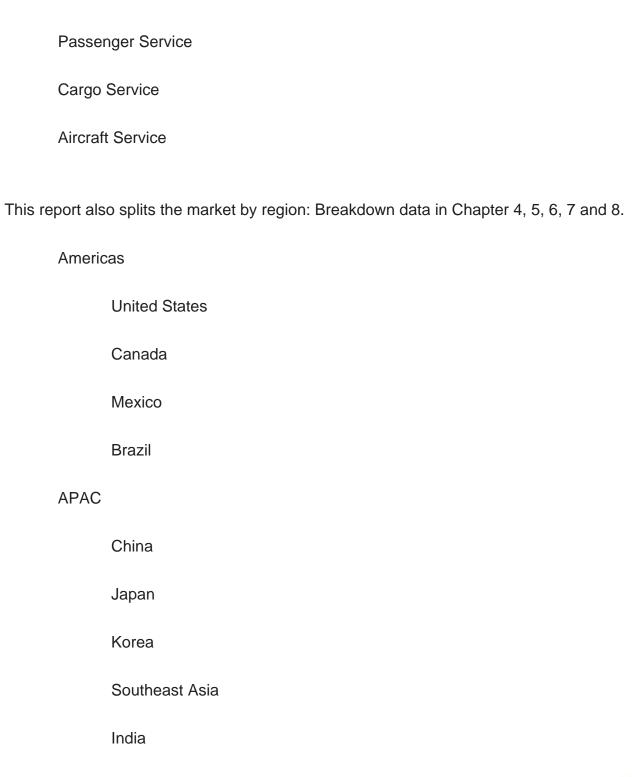
Segmentation by product type: breakdown data from 2014 to 2019 in Section 2.3; and forecast to 2024 in section 10.7.

Powered Equipment



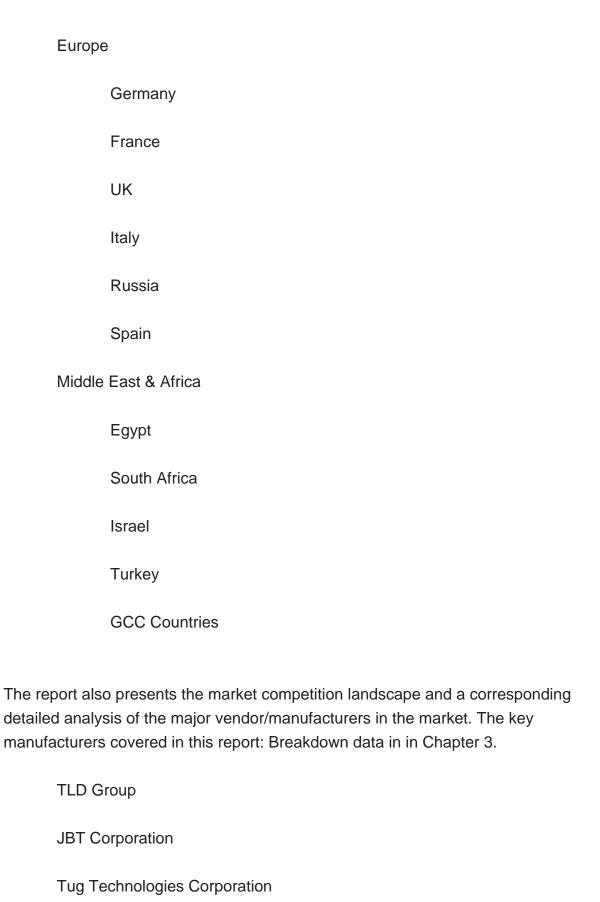
# Non-powered Equipment

Segmentation by application: breakdown data from 2014 to 2019, in Section 2.4; and forecast to 2024 in section 10.8.



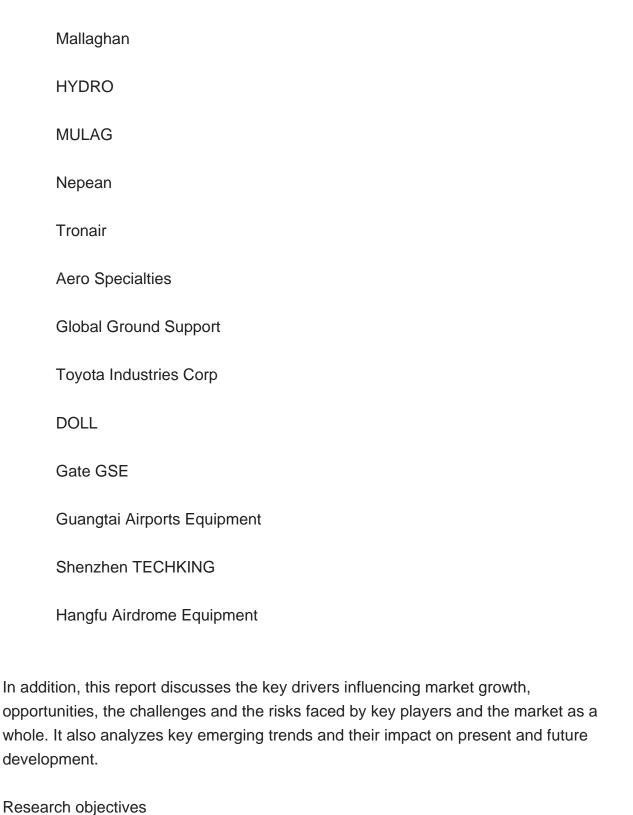
Australia





Fast Global Solutions





To study and analyze the global Ground Support Equipment market size by key regions/countries, product type and application, history data from 2014 to 2018,

and forecast to 2024.



To understand the structure of Ground Support Equipment market by identifying its various subsegments.

Focuses on the key global Ground Support Equipment players, to define, describe and analyze the value, market share, market competition landscape, SWOT analysis and development plans in next few years.

To analyze the Ground Support Equipment with respect to individual growth trends, future prospects, and their contribution to the total market.

To share detailed information about the key factors influencing the growth of the market (growth potential, opportunities, drivers, industry-specific challenges and risks).

To project the size of Ground Support Equipment submarkets, with respect to key regions (along with their respective key countries).

To analyze competitive developments such as expansions, agreements, new product launches and acquisitions in the market.

To strategically profile the key players and comprehensively analyze their growth strategies.



## **Contents**

# 2019-2024 GLOBAL GROUND SUPPORT EQUIPMENT MARKET REPORT (STATUS AND OUTLOOK)

#### 1 SCOPE OF THE REPORT

- 1.1 Market Introduction
- 1.2 Research Objectives
- 1.3 Years Considered
- 1.4 Market Research Methodology
- 1.5 Economic Indicators
- 1.6 Currency Considered

#### **2 EXECUTIVE SUMMARY**

- 2.1 World Market Overview
  - 2.1.1 Global Ground Support Equipment Market Size 2014-2024
  - 2.1.2 Ground Support Equipment Market Size CAGR by Region
- 2.2 Ground Support Equipment Segment by Type
  - 2.2.1 Powered Equipment
  - 2.2.2 Non-powered Equipment
- 2.3 Ground Support Equipment Market Size by Type
- 2.3.1 Global Ground Support Equipment Market Size Market Share by Type (2014-2019)
- 2.3.2 Global Ground Support Equipment Market Size Growth Rate by Type (2014-2019)
- 2.4 Ground Support Equipment Segment by Application
  - 2.4.1 Passenger Service
  - 2.4.2 Cargo Service
  - 2.4.3 Aircraft Service
- 2.5 Ground Support Equipment Market Size by Application
- 2.5.1 Global Ground Support Equipment Market Size Market Share by Application (2014-2019)
- 2.5.2 Global Ground Support Equipment Market Size Growth Rate by Application (2014-2019)

#### **3 GLOBAL GROUND SUPPORT EQUIPMENT BY PLAYERS**



- 3.1 Global Ground Support Equipment Market Size Market Share by Players
  - 3.1.1 Global Ground Support Equipment Market Size by Players (2017-2019)
- 3.1.2 Global Ground Support Equipment Market Size Market Share by Players (2017-2019)
- 3.2 Global Ground Support Equipment Key Players Head office and Products Offered
- 3.3 Market Concentration Rate Analysis
  - 3.3.1 Competition Landscape Analysis
  - 3.3.2 Concentration Ratio (CR3, CR5 and CR10) (2017-2019)
- 3.4 New Products and Potential Entrants
- 3.5 Mergers & Acquisitions, Expansion

#### **4 GROUND SUPPORT EQUIPMENT BY REGIONS**

- 4.1 Ground Support Equipment Market Size by Regions
- 4.2 Americas Ground Support Equipment Market Size Growth
- 4.3 APAC Ground Support Equipment Market Size Growth
- 4.4 Europe Ground Support Equipment Market Size Growth
- 4.5 Middle East & Africa Ground Support Equipment Market Size Growth

#### **5 AMERICAS**

- 5.1 Americas Ground Support Equipment Market Size by Countries
- 5.2 Americas Ground Support Equipment Market Size by Type
- 5.3 Americas Ground Support Equipment Market Size by Application
- 5.4 United States
- 5.5 Canada
- 5.6 Mexico
- 5.7 Key Economic Indicators of Few Americas Countries

#### 6 APAC

- 6.1 APAC Ground Support Equipment Market Size by Countries
- 6.2 APAC Ground Support Equipment Market Size by Type
- 6.3 APAC Ground Support Equipment Market Size by Application
- 6.4 China
- 6.5 Japan
- 6.6 Korea
- 6.7 Southeast Asia
- 6.8 India



- 6.9 Australia
- 6.10 Key Economic Indicators of Few APAC Countries

#### **7 EUROPE**

- 7.1 Europe Ground Support Equipment by Countries
- 7.2 Europe Ground Support Equipment Market Size by Type
- 7.3 Europe Ground Support Equipment Market Size by Application
- 7.4 Germany
- 7.5 France
- 7.6 UK
- 7.7 Italy
- 7.8 Russia
- 7.9 Spain
- 7.10 Key Economic Indicators of Few Europe Countries

#### **8 MIDDLE EAST & AFRICA**

- 8.1 Middle East & Africa Ground Support Equipment by Countries
- 8.2 Middle East & Africa Ground Support Equipment Market Size by Type
- 8.3 Middle East & Africa Ground Support Equipment Market Size by Application
- 8.4 Egypt
- 8.5 South Africa
- 8.6 Israel
- 8.7 Turkey
- 8.8 GCC Countries

# 9 MARKET DRIVERS, CHALLENGES AND TRENDS

- 9.1 Market Drivers and Impact
  - 9.1.1 Growing Demand from Key Regions
- 9.1.2 Growing Demand from Key Applications and Potential Industries
- 9.2 Market Challenges and Impact
- 9.3 Market Trends

#### 10 GLOBAL GROUND SUPPORT EQUIPMENT MARKET FORECAST

- 10.1 Global Ground Support Equipment Market Size Forecast (2019-2024)
- 10.2 Global Ground Support Equipment Forecast by Regions



- 10.2.1 Global Ground Support Equipment Forecast by Regions (2019-2024)
- 10.2.2 Americas Market Forecast
- 10.2.3 APAC Market Forecast
- 10.2.4 Europe Market Forecast
- 10.2.5 Middle East & Africa Market Forecast
- 10.3 Americas Forecast by Countries
- 10.3.1 United States Market Forecast
- 10.3.2 Canada Market Forecast
- 10.3.3 Mexico Market Forecast
- 10.3.4 Brazil Market Forecast
- 10.4 APAC Forecast by Countries
  - 10.4.1 China Market Forecast
  - 10.4.2 Japan Market Forecast
  - 10.4.3 Korea Market Forecast
  - 10.4.4 Southeast Asia Market Forecast
  - 10.4.5 India Market Forecast
  - 10.4.6 Australia Market Forecast
- 10.5 Europe Forecast by Countries
  - 10.5.1 Germany Market Forecast
  - 10.5.2 France Market Forecast
  - 10.5.3 UK Market Forecast
  - 10.5.4 Italy Market Forecast
  - 10.5.5 Russia Market Forecast
  - 10.5.6 Spain Market Forecast
- 10.6 Middle East & Africa Forecast by Countries
  - 10.6.1 Egypt Market Forecast
  - 10.6.2 South Africa Market Forecast
  - 10.6.3 Israel Market Forecast
  - 10.6.4 Turkey Market Forecast
  - 10.6.5 GCC Countries Market Forecast
- 10.7 Global Ground Support Equipment Forecast by Type
- 10.8 Global Ground Support Equipment Forecast by Application

#### 11 KEY PLAYERS ANALYSIS

- 11.1 TLD Group
  - 11.1.1 Company Details
  - 11.1.2 Ground Support Equipment Product Offered
  - 11.1.3 TLD Group Ground Support Equipment Revenue, Gross Margin and Market



### Share (2017-2019)

- 11.1.4 Main Business Overview
- 11.1.5 TLD Group News
- 11.2 JBT Corporation
  - 11.2.1 Company Details
  - 11.2.2 Ground Support Equipment Product Offered
- 11.2.3 JBT Corporation Ground Support Equipment Revenue, Gross Margin and

#### Market Share (2017-2019)

- 11.2.4 Main Business Overview
- 11.2.5 JBT Corporation News
- 11.3 Tug Technologies Corporation
  - 11.3.1 Company Details
  - 11.3.2 Ground Support Equipment Product Offered
- 11.3.3 Tug Technologies Corporation Ground Support Equipment Revenue, Gross Margin and Market Share (2017-2019)
  - 11.3.4 Main Business Overview
  - 11.3.5 Tug Technologies Corporation News
- 11.4 Fast Global Solutions
  - 11.4.1 Company Details
  - 11.4.2 Ground Support Equipment Product Offered
- 11.4.3 Fast Global Solutions Ground Support Equipment Revenue, Gross Margin and Market Share (2017-2019)
  - 11.4.4 Main Business Overview
  - 11.4.5 Fast Global Solutions News
- 11.5 Mallaghan
  - 11.5.1 Company Details
  - 11.5.2 Ground Support Equipment Product Offered
- 11.5.3 Mallaghan Ground Support Equipment Revenue, Gross Margin and Market Share (2017-2019)
  - 11.5.4 Main Business Overview
  - 11.5.5 Mallaghan News
- **11.6 HYDRO** 
  - 11.6.1 Company Details
  - 11.6.2 Ground Support Equipment Product Offered
- 11.6.3 HYDRO Ground Support Equipment Revenue, Gross Margin and Market Share (2017-2019)
  - 11.6.4 Main Business Overview
  - 11.6.5 HYDRO News
- **11.7 MULAG**



- 11.7.1 Company Details
- 11.7.2 Ground Support Equipment Product Offered
- 11.7.3 MULAG Ground Support Equipment Revenue, Gross Margin and Market Share (2017-2019)
  - 11.7.4 Main Business Overview
  - 11.7.5 MULAG News
- 11.8 Nepean
  - 11.8.1 Company Details
  - 11.8.2 Ground Support Equipment Product Offered
- 11.8.3 Nepean Ground Support Equipment Revenue, Gross Margin and Market Share (2017-2019)
  - 11.8.4 Main Business Overview
  - 11.8.5 Nepean News
- 11.9 Tronair
  - 11.9.1 Company Details
  - 11.9.2 Ground Support Equipment Product Offered
- 11.9.3 Tronair Ground Support Equipment Revenue, Gross Margin and Market Share (2017-2019)
  - 11.9.4 Main Business Overview
  - 11.9.5 Tronair News
- 11.10 Aero Specialties
  - 11.10.1 Company Details
  - 11.10.2 Ground Support Equipment Product Offered
- 11.10.3 Aero Specialties Ground Support Equipment Revenue, Gross Margin and Market Share (2017-2019)
  - 11.10.4 Main Business Overview
  - 11.10.5 Aero Specialties News
- 11.11 Global Ground Support
- 11.12 Toyota Industries Corp
- 11.13 DOLL
- 11.14 Gate GSE
- 11.15 Guangtai Airports Equipment
- 11.16 Shenzhen TECHKING
- 11.17 Hangfu Airdrome Equipment

#### 12 RESEARCH FINDINGS AND CONCLUSION



# **List Of Tables**

#### LIST OF TABLES AND FIGURES

Table Product Specifications of Ground Support Equipment

Figure Ground Support Equipment Report Years Considered

Figure Market Research Methodology

Figure Global Ground Support Equipment Market Size Growth Rate 2014-2024 (\$ Millions)

Table Ground Support Equipment Market Size CAGR by Region 2014-2024 (\$ Millions)

Table Major Players of Powered Equipment

Table Major Players of Non-powered Equipment

Table Market Size by Type (2014-2019) (\$ Millions)

Table Global Ground Support Equipment Market Size Market Share by Type (2014-2019)

Figure Global Ground Support Equipment Market Size Market Share by Type (2014-2019)

Figure Global Powered Equipment Market Size Growth Rate

Figure Global Non-powered Equipment Market Size Growth Rate

Figure Ground Support Equipment Consumed in Passenger Service

Figure Global Ground Support Equipment Market: Passenger Service (2014-2019) (\$ Millions)

Figure Global Passenger Service YoY Growth (\$ Millions)

Figure Ground Support Equipment Consumed in Cargo Service

Figure Global Ground Support Equipment Market: Cargo Service (2014-2019) (\$ Millions)

Figure Global Cargo Service YoY Growth (\$ Millions)

Figure Ground Support Equipment Consumed in Aircraft Service

Figure Global Ground Support Equipment Market: Aircraft Service (2014-2019) (\$ Millions)

Figure Global Aircraft Service YoY Growth (\$ Millions)

Table Global Ground Support Equipment Market Size by Application (2014-2019) (\$ Millions)

Table Global Ground Support Equipment Market Size Market Share by Application (2014-2019)

Figure Global Ground Support Equipment Market Size Market Share by Application (2014-2019)

Figure Global Ground Support Equipment Market Size in Passenger Service Growth Rate



Figure Global Ground Support Equipment Market Size in Cargo Service Growth Rate Figure Global Ground Support Equipment Market Size in Aircraft Service Growth Rate Table Global Ground Support Equipment Revenue by Players (2017-2019) (\$ Millions) Table Global Ground Support Equipment Revenue Market Share by Players (2017-2019)

Figure Global Ground Support Equipment Revenue Market Share by Players in 2018 Table Global Ground Support Equipment Key Players Head office and Products Offered Table Ground Support Equipment Concentration Ratio (CR3, CR5 and CR10) (2017-2019)

Table Global Ground Support Equipment Market Size by Regions 2014-2019 (\$ Millions)

Table Global Ground Support Equipment Market Size Market Share by Regions 2014-2019

Figure Global Ground Support Equipment Market Size Market Share by Regions 2014-2019

Figure Americas Ground Support Equipment Market Size 2014-2019 (\$ Millions)
Figure APAC Ground Support Equipment Market Size 2014-2019 (\$ Millions)
Figure Europe Ground Support Equipment Market Size 2014-2019 (\$ Millions)
Figure Middle East & Africa Ground Support Equipment Market Size 2014-2019 (\$ Millions)

Table Americas Ground Support Equipment Market Size by Countries (2014-2019) (\$ Millions)

Table Americas Ground Support Equipment Market Size Market Share by Countries (2014-2019)

Figure Americas Ground Support Equipment Market Size Market Share by Countries in 2018

Table Americas Ground Support Equipment Market Size by Type (2014-2019) (\$ Millions)

Table Americas Ground Support Equipment Market Size Market Share by Type (2014-2019)

Figure Americas Ground Support Equipment Market Size Market Share by Type in 2018 Table Americas Ground Support Equipment Market Size by Application (2014-2019) (\$ Millions)

Table Americas Ground Support Equipment Market Size Market Share by Application (2014-2019)

Figure Americas Ground Support Equipment Market Size Market Share by Application in 2018

Figure United States Ground Support Equipment Market Size Growth 2014-2019 (\$ Millions)



Figure Canada Ground Support Equipment Market Size Growth 2014-2019 (\$ Millions) Figure Mexico Ground Support Equipment Market Size Growth 2014-2019 (\$ Millions) Table APAC Ground Support Equipment Market Size by Countries (2014-2019) (\$ Millions)

Table APAC Ground Support Equipment Market Size Market Share by Countries (2014-2019)

Figure APAC Ground Support Equipment Market Size Market Share by Countries in 2018

Table APAC Ground Support Equipment Market Size by Type (2014-2019) (\$ Millions) Table APAC Ground Support Equipment Market Size Market Share by Type (2014-2019)

Figure APAC Ground Support Equipment Market Size Market Share by Type in 2018 Table APAC Ground Support Equipment Market Size by Application (2014-2019) (\$ Millions)

Table APAC Ground Support Equipment Market Size Market Share by Application (2014-2019)

Figure APAC Ground Support Equipment Market Size Market Share by Application in 2018

Figure China Ground Support Equipment Market Size Growth 2014-2019 (\$ Millions) Figure Japan Ground Support Equipment Market Size Growth 2014-2019 (\$ Millions) Figure Korea Ground Support Equipment Market Size Growth 2014-2019 (\$ Millions) Figure Southeast Asia Ground Support Equipment Market Size Growth 2014-2019 (\$ Millions)

Figure India Ground Support Equipment Market Size Growth 2014-2019 (\$ Millions)
Figure Australia Ground Support Equipment Market Size Growth 2014-2019 (\$ Millions)
Table Europe Ground Support Equipment Market Size by Countries (2014-2019) (\$ Millions)

Table Europe Ground Support Equipment Market Size Market Share by Countries (2014-2019)

Figure Europe Ground Support Equipment Market Size Market Share by Countries in 2018

Table Europe Ground Support Equipment Market Size by Type (2014-2019) (\$ Millions) Table Europe Ground Support Equipment Market Size Market Share by Type (2014-2019)

Figure Europe Ground Support Equipment Market Size Market Share by Type in 2018 Table Europe Ground Support Equipment Market Size by Application (2014-2019) (\$ Millions)

Table Europe Ground Support Equipment Market Size Market Share by Application (2014-2019)



Figure Europe Ground Support Equipment Market Size Market Share by Application in 2018

Figure Germany Ground Support Equipment Market Size Growth 2014-2019 (\$ Millions)

Figure France Ground Support Equipment Market Size Growth 2014-2019 (\$ Millions)

Figure UK Ground Support Equipment Market Size Growth 2014-2019 (\$ Millions)

Figure Italy Ground Support Equipment Market Size Growth 2014-2019 (\$ Millions)

Figure Russia Ground Support Equipment Market Size Growth 2014-2019 (\$ Millions)

Figure Spain Ground Support Equipment Market Size Growth 2014-2019 (\$ Millions)

Table Middle East & Africa Ground Support Equipment Market Size by Countries (2014-2019) (\$ Millions)

Table Middle East & Africa Ground Support Equipment Market Size Market Share by Countries (2014-2019)

Figure Middle East & Africa Ground Support Equipment Market Size Market Share by Countries in 2018

Table Middle East & Africa Ground Support Equipment Market Size by Type (2014-2019) (\$ Millions)

Table Middle East & Africa Ground Support Equipment Market Size Market Share by Type (2014-2019)

Figure Middle East & Africa Ground Support Equipment Market Size Market Share by Type in 2018

Table Middle East & Africa Ground Support Equipment Market Size by Application (2014-2019) (\$ Millions)

Table Middle East & Africa Ground Support Equipment Market Size Market Share by Application (2014-2019)

Figure Middle East & Africa Ground Support Equipment Market Size Market Share by Application in 2018

Figure Egypt Ground Support Equipment Market Size Growth 2014-2019 (\$ Millions) Figure South Africa Ground Support Equipment Market Size Growth 2014-2019 (\$ Millions)

Figure Israel Ground Support Equipment Market Size Growth 2014-2019 (\$ Millions) Figure Turkey Ground Support Equipment Market Size Growth 2014-2019 (\$ Millions) Figure GCC Countries Ground Support Equipment Market Size Growth 2014-2019 (\$ Millions)

Figure Global Ground Support Equipment arket Size Forecast (2019-2024) (\$ Millions) Table Global Ground Support Equipment Market Size Forecast by Regions (2019-2024) (\$ Millions)

Table Global Ground Support Equipment Market Size Market Share Forecast by Regions

Figure Americas Ground Support Equipment Market Size 2019-2024 (\$ Millions)



Figure APAC Ground Support Equipment Market Size 2019-2024 (\$ Millions)

Figure Europe Ground Support Equipment Market Size 2019-2024 (\$ Millions)

Figure Middle East & Africa Ground Support Equipment Market Size 2019-2024 (\$ Millions)

Figure United States Ground Support Equipment Market Size 2019-2024 (\$ Millions)

Figure Canada Ground Support Equipment Market Size 2019-2024 (\$ Millions)

Figure Mexico Ground Support Equipment Market Size 2019-2024 (\$ Millions)

Figure Brazil Ground Support Equipment Market Size 2019-2024 (\$ Millions)

Figure China Ground Support Equipment Market Size 2019-2024 (\$ Millions)

Figure Japan Ground Support Equipment Market Size 2019-2024 (\$ Millions)

Figure Korea Ground Support Equipment Market Size 2019-2024 (\$ Millions)

Figure Southeast Asia Ground Support Equipment Market Size 2019-2024 (\$ Millions)

Figure India Ground Support Equipment Market Size 2019-2024 (\$ Millions)

Figure Australia Ground Support Equipment Market Size 2019-2024 (\$ Millions)

Figure Germany Ground Support Equipment Market Size 2019-2024 (\$ Millions)

Figure France Ground Support Equipment Market Size 2019-2024 (\$ Millions)

Figure UK Ground Support Equipment Market Size 2019-2024 (\$ Millions)

Figure Italy Ground Support Equipment Market Size 2019-2024 (\$ Millions)

Figure Russia Ground Support Equipment Market Size 2019-2024 (\$ Millions)

Figure Spain Ground Support Equipment Market Size 2019-2024 (\$ Millions)

Figure Egypt Ground Support Equipment Market Size 2019-2024 (\$ Millions)

Figure South Africa Ground Support Equipment Market Size 2019-2024 (\$ Millions)

Figure Israel Ground Support Equipment Market Size 2019-2024 (\$ Millions)

Figure Turkey Ground Support Equipment Market Size 2019-2024 (\$ Millions)

Figure GCC Countries Ground Support Equipment Market Size 2019-2024 (\$ Millions)

Table Global Ground Support Equipment Market Size Forecast by Type (2019-2024) (\$ Millions)

Table Global Ground Support Equipment Market Size Market Share Forecast by Type (2019-2024)

Table Global Ground Support Equipment Market Size Forecast by Application (2019-2024) (\$ Millions)

Table Global Ground Support Equipment Market Size Market Share Forecast by Application (2019-2024)

Table TLD Group Basic Information, Head Office, Major Market Areas and Its Competitors

Table TLD Group Ground Support Equipment Revenue and Gross Margin (2017-2019)

Figure TLD Group Ground Support Equipment Market Share (2017-2019)

Table JBT Corporation Basic Information, Head Office, Major Market Areas and Its Competitors



Table JBT Corporation Ground Support Equipment Revenue and Gross Margin (2017-2019)

Figure JBT Corporation Ground Support Equipment Market Share (2017-2019)

Table Tug Technologies Corporation Basic Information, Head Office, Major Market Areas and Its Competitors

Table Tug Technologies Corporation Ground Support Equipment Revenue and Gross Margin (2017-2019)

Figure Tug Technologies Corporation Ground Support Equipment Market Share (2017-2019)

Table Fast Global Solutions Basic Information, Head Office, Major Market Areas and Its Competitors

Table Fast Global Solutions Ground Support Equipment Revenue and Gross Margin (2017-2019)

Figure Fast Global Solutions Ground Support Equipment Market Share (2017-2019) Table Mallaghan Basic Information, Head Office, Major Market Areas and Its Competitors

Table Mallaghan Ground Support Equipment Revenue and Gross Margin (2017-2019) Figure Mallaghan Ground Support Equipment Market Share (2017-2019)

Table HYDRO Basic Information, Head Office, Major Market Areas and Its Competitors Table HYDRO Ground Support Equipment Revenue and Gross Margin (2017-2019) Figure HYDRO Ground Support Equipment Market Share (2017-2019)

Table MULAG Basic Information, Head Office, Major Market Areas and Its Competitors Table MULAG Ground Support Equipment Revenue and Gross Margin (2017-2019) Figure MULAG Ground Support Equipment Market Share (2017-2019)

Table Nepean Basic Information, Head Office, Major Market Areas and Its Competitors Table Nepean Ground Support Equipment Revenue and Gross Margin (2017-2019) Figure Nepean Ground Support Equipment Market Share (2017-2019)

Table Tronair Basic Information, Head Office, Major Market Areas and Its Competitors Table Tronair Ground Support Equipment Revenue and Gross Margin (2017-2019) Figure Tronair Ground Support Equipment Market Share (2017-2019)

Table Aero Specialties Basic Information, Head Office, Major Market Areas and Its Competitors

Table Aero Specialties Ground Support Equipment Revenue and Gross Margin (2017-2019)

Figure Aero Specialties Ground Support Equipment Market Share (2017-2019)
Table Global Ground Support Basic Information, Head Office, Major Market Areas and Its Competitors

Table Toyota Industries Corp Basic Information, Head Office, Major Market Areas and Its Competitors



Table DOLL Basic Information, Head Office, Major Market Areas and Its Competitors
Table Gate GSE Basic Information, Head Office, Major Market Areas and Its
Competitors

Table Guangtai Airports Equipment Basic Information, Head Office, Major Market Areas and Its Competitors

Table Shenzhen TECHKING Basic Information, Head Office, Major Market Areas and Its Competitors

Table Hangfu Airdrome Equipment Basic Information, Head Office, Major Market Areas and Its Competitors



#### I would like to order

Product name: Global Ground Support Equipment Market Growth (Status and Outlook) 2019-2024

Product link: <a href="https://marketpublishers.com/r/G839E3EE2FEEN.html">https://marketpublishers.com/r/G839E3EE2FEEN.html</a>

Price: US\$ 3,660.00 (Single User License / Electronic Delivery)

If you want to order Corporate License or Hard Copy, please, contact our Customer

Service:

info@marketpublishers.com

# **Payment**

To pay by Credit Card (Visa, MasterCard, American Express, PayPal), please, click button on product page <a href="https://marketpublishers.com/r/G839E3EE2FEEN.html">https://marketpublishers.com/r/G839E3EE2FEEN.html</a>

To pay by Wire Transfer, please, fill in your contact details in the form below:

First name:	
Last name:	
Email:	
Company:	
Address:	
City:	
Zip code:	
Country:	
Tel:	
Fax:	
Your message:	
	**All fields are required
	Custumer signature

Please, note that by ordering from marketpublishers.com you are agreeing to our Terms & Conditions at <a href="https://marketpublishers.com/docs/terms.html">https://marketpublishers.com/docs/terms.html</a>

To place an order via fax simply print this form, fill in the information below and fax the completed form to +44 20 7900 3970