

Global Green Roof Drainage Layer Market Growth 2023-2029

https://marketpublishers.com/r/G873F4AA1B57EN.html

Date: August 2023

Pages: 105

Price: US\$ 3,660.00 (Single User License)

ID: G873F4AA1B57EN

Abstracts

The report requires updating with new data and is sent in 48 hours after order is placed.

According to our (LP Info Research) latest study, the global Green Roof Drainage Layer market size was valued at US\$ million in 2022. With growing demand in downstream market and recovery from influence of COVID-19 and the Russia-Ukraine War, the Green Roof Drainage Layer is forecast to a readjusted size of US\$ million by 2029 with a CAGR of % during review period.

The research report highlights the growth potential of the global Green Roof Drainage Layer market. With recovery from influence of COVID-19 and the Russia-Ukraine War, Green Roof Drainage Layer are expected to show stable growth in the future market. However, product differentiation, reducing costs, and supply chain optimization remain crucial for the widespread adoption of Green Roof Drainage Layer. Market players need to invest in research and development, forge strategic partnerships, and align their offerings with evolving consumer preferences to capitalize on the immense opportunities presented by the Green Roof Drainage Layer market.

Key Features:

The report on Green Roof Drainage Layer market reflects various aspects and provide valuable insights into the industry.

Market Size and Growth: The research report provide an overview of the current size and growth of the Green Roof Drainage Layer market. It may include historical data, market segmentation by Type (e.g., High-Density Polyethylene, Polystyrene), and regional breakdowns.



Market Drivers and Challenges: The report can identify and analyse the factors driving the growth of the Green Roof Drainage Layer market, such as government regulations, environmental concerns, technological advancements, and changing consumer preferences. It can also highlight the challenges faced by the industry, including infrastructure limitations, range anxiety, and high upfront costs.

Competitive Landscape: The research report provides analysis of the competitive landscape within the Green Roof Drainage Layer market. It includes profiles of key players, their market share, strategies, and product offerings. The report can also highlight emerging players and their potential impact on the market.

Technological Developments: The research report can delve into the latest technological developments in the Green Roof Drainage Layer industry. This include advancements in Green Roof Drainage Layer technology, Green Roof Drainage Layer new entrants, Green Roof Drainage Layer new investment, and other innovations that are shaping the future of Green Roof Drainage Layer.

Downstream Procumbent Preference: The report can shed light on customer procumbent behaviour and adoption trends in the Green Roof Drainage Layer market. It includes factors influencing customer 'purchasing decisions, preferences for Green Roof Drainage Layer product.

Government Policies and Incentives: The research report analyse the impact of government policies and incentives on the Green Roof Drainage Layer market. This may include an assessment of regulatory frameworks, subsidies, tax incentives, and other measures aimed at promoting Green Roof Drainage Layer market. The report also evaluates the effectiveness of these policies in driving market growth.

Environmental Impact and Sustainability: The research report assess the environmental impact and sustainability aspects of the Green Roof Drainage Layer market.

Market Forecasts and Future Outlook: Based on the analysis conducted, the research report provide market forecasts and outlook for the Green Roof Drainage Layer industry. This includes projections of market size, growth rates, regional trends, and predictions on technological advancements and policy developments.

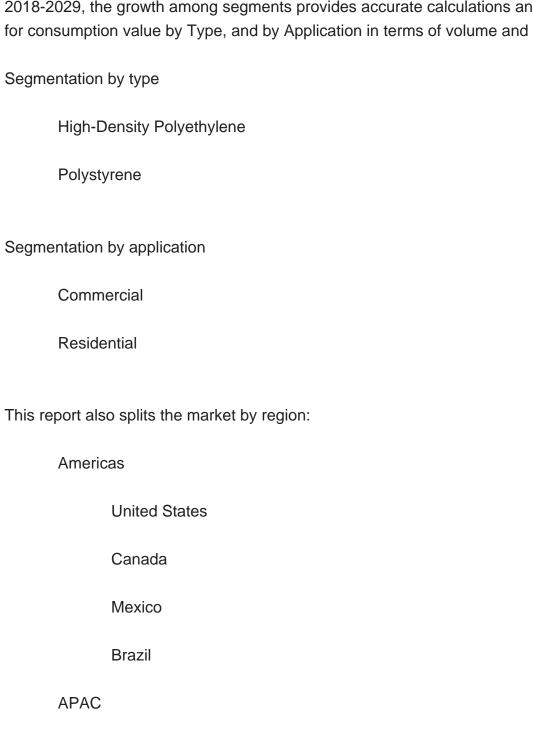
Recommendations and Opportunities: The report conclude with recommendations for industry stakeholders, policymakers, and investors. It highlights potential opportunities



for market players to capitalize on emerging trends, overcome challenges, and contribute to the growth and development of the Green Roof Drainage Layer market.

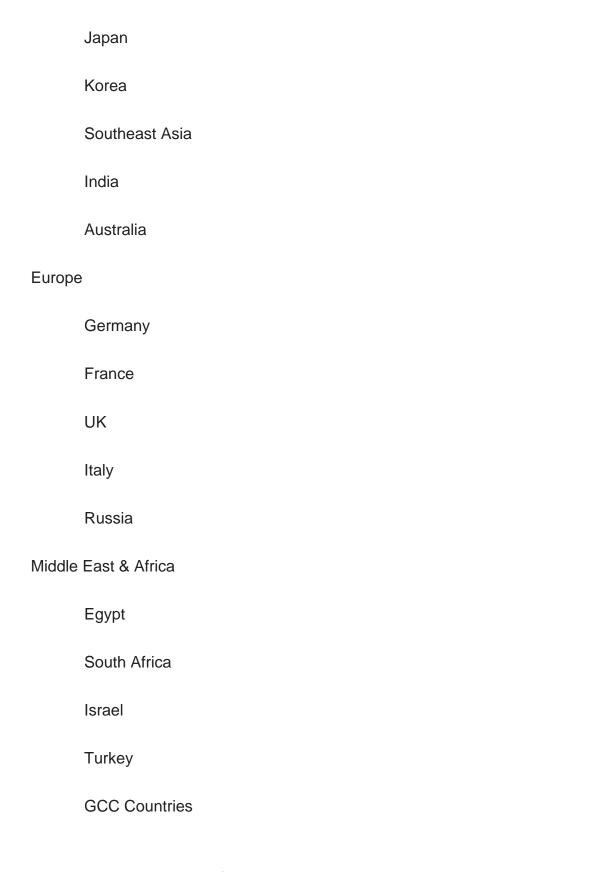
Market Segmentation:

Green Roof Drainage Layer market is split by Type and by Application. For the period 2018-2029, the growth among segments provides accurate calculations and forecasts for consumption value by Type, and by Application in terms of volume and value.



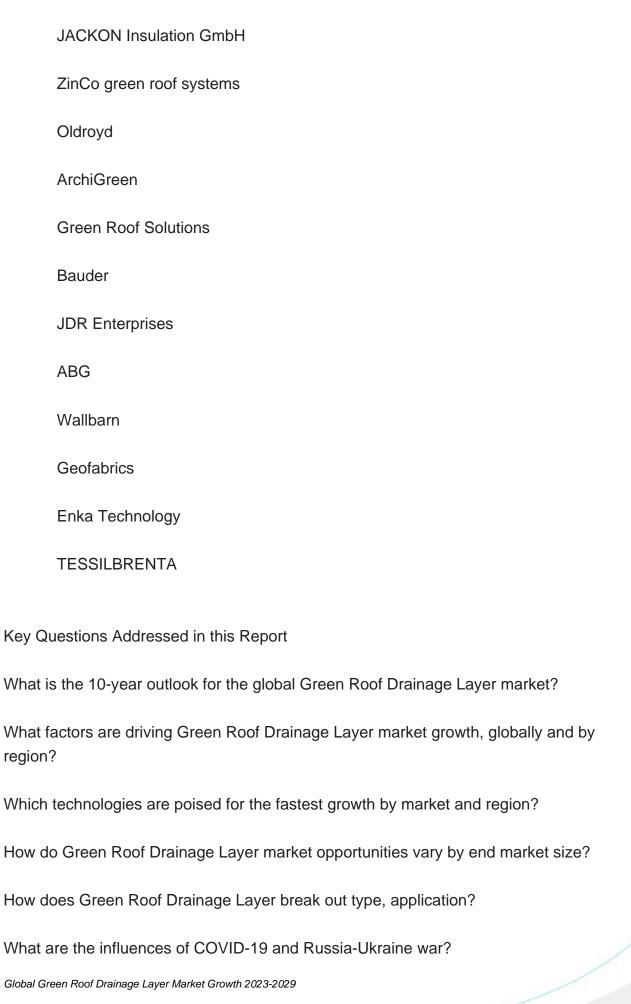
China





The below companies that are profiled have been selected based on inputs gathered from primary experts and analyzing the company's coverage, product portfolio, its market penetration.







Contents

1 SCOPE OF THE REPORT

- 1.1 Market Introduction
- 1.2 Years Considered
- 1.3 Research Objectives
- 1.4 Market Research Methodology
- 1.5 Research Process and Data Source
- 1.6 Economic Indicators
- 1.7 Currency Considered
- 1.8 Market Estimation Caveats

2 EXECUTIVE SUMMARY

- 2.1 World Market Overview
 - 2.1.1 Global Green Roof Drainage Layer Annual Sales 2018-2029
- 2.1.2 World Current & Future Analysis for Green Roof Drainage Layer by Geographic Region, 2018, 2022 & 2029
- 2.1.3 World Current & Future Analysis for Green Roof Drainage Layer by Country/Region, 2018, 2022 & 2029
- 2.2 Green Roof Drainage Layer Segment by Type
 - 2.2.1 High-Density Polyethylene
 - 2.2.2 Polystyrene
- 2.3 Green Roof Drainage Layer Sales by Type
 - 2.3.1 Global Green Roof Drainage Layer Sales Market Share by Type (2018-2023)
- 2.3.2 Global Green Roof Drainage Layer Revenue and Market Share by Type (2018-2023)
- 2.3.3 Global Green Roof Drainage Layer Sale Price by Type (2018-2023)
- 2.4 Green Roof Drainage Layer Segment by Application
 - 2.4.1 Commercial
 - 2.4.2 Residential
- 2.5 Green Roof Drainage Layer Sales by Application
- 2.5.1 Global Green Roof Drainage Layer Sale Market Share by Application (2018-2023)
- 2.5.2 Global Green Roof Drainage Layer Revenue and Market Share by Application (2018-2023)
 - 2.5.3 Global Green Roof Drainage Layer Sale Price by Application (2018-2023)



3 GLOBAL GREEN ROOF DRAINAGE LAYER BY COMPANY

- 3.1 Global Green Roof Drainage Layer Breakdown Data by Company
 - 3.1.1 Global Green Roof Drainage Layer Annual Sales by Company (2018-2023)
- 3.1.2 Global Green Roof Drainage Layer Sales Market Share by Company (2018-2023)
- 3.2 Global Green Roof Drainage Layer Annual Revenue by Company (2018-2023)
- 3.2.1 Global Green Roof Drainage Layer Revenue by Company (2018-2023)
- 3.2.2 Global Green Roof Drainage Layer Revenue Market Share by Company (2018-2023)
- 3.3 Global Green Roof Drainage Layer Sale Price by Company
- 3.4 Key Manufacturers Green Roof Drainage Layer Producing Area Distribution, Sales Area, Product Type
 - 3.4.1 Key Manufacturers Green Roof Drainage Layer Product Location Distribution
 - 3.4.2 Players Green Roof Drainage Layer Products Offered
- 3.5 Market Concentration Rate Analysis
 - 3.5.1 Competition Landscape Analysis
 - 3.5.2 Concentration Ratio (CR3, CR5 and CR10) & (2018-2023)
- 3.6 New Products and Potential Entrants
- 3.7 Mergers & Acquisitions, Expansion

4 WORLD HISTORIC REVIEW FOR GREEN ROOF DRAINAGE LAYER BY GEOGRAPHIC REGION

- 4.1 World Historic Green Roof Drainage Layer Market Size by Geographic Region (2018-2023)
- 4.1.1 Global Green Roof Drainage Layer Annual Sales by Geographic Region (2018-2023)
- 4.1.2 Global Green Roof Drainage Layer Annual Revenue by Geographic Region (2018-2023)
- 4.2 World Historic Green Roof Drainage Layer Market Size by Country/Region (2018-2023)
 - 4.2.1 Global Green Roof Drainage Layer Annual Sales by Country/Region (2018-2023)
- 4.2.2 Global Green Roof Drainage Layer Annual Revenue by Country/Region (2018-2023)
- 4.3 Americas Green Roof Drainage Layer Sales Growth
- 4.4 APAC Green Roof Drainage Layer Sales Growth
- 4.5 Europe Green Roof Drainage Layer Sales Growth
- 4.6 Middle East & Africa Green Roof Drainage Layer Sales Growth



5 AMERICAS

- 5.1 Americas Green Roof Drainage Layer Sales by Country
 - 5.1.1 Americas Green Roof Drainage Layer Sales by Country (2018-2023)
 - 5.1.2 Americas Green Roof Drainage Layer Revenue by Country (2018-2023)
- 5.2 Americas Green Roof Drainage Layer Sales by Type
- 5.3 Americas Green Roof Drainage Layer Sales by Application
- 5.4 United States
- 5.5 Canada
- 5.6 Mexico
- 5.7 Brazil

6 APAC

- 6.1 APAC Green Roof Drainage Layer Sales by Region
 - 6.1.1 APAC Green Roof Drainage Layer Sales by Region (2018-2023)
 - 6.1.2 APAC Green Roof Drainage Layer Revenue by Region (2018-2023)
- 6.2 APAC Green Roof Drainage Layer Sales by Type
- 6.3 APAC Green Roof Drainage Layer Sales by Application
- 6.4 China
- 6.5 Japan
- 6.6 South Korea
- 6.7 Southeast Asia
- 6.8 India
- 6.9 Australia
- 6.10 China Taiwan

7 EUROPE

- 7.1 Europe Green Roof Drainage Layer by Country
 - 7.1.1 Europe Green Roof Drainage Layer Sales by Country (2018-2023)
 - 7.1.2 Europe Green Roof Drainage Layer Revenue by Country (2018-2023)
- 7.2 Europe Green Roof Drainage Layer Sales by Type
- 7.3 Europe Green Roof Drainage Layer Sales by Application
- 7.4 Germany
- 7.5 France
- 7.6 UK
- 7.7 Italy



7.8 Russia

8 MIDDLE EAST & AFRICA

- 8.1 Middle East & Africa Green Roof Drainage Layer by Country
 - 8.1.1 Middle East & Africa Green Roof Drainage Layer Sales by Country (2018-2023)
- 8.1.2 Middle East & Africa Green Roof Drainage Layer Revenue by Country (2018-2023)
- 8.2 Middle East & Africa Green Roof Drainage Layer Sales by Type
- 8.3 Middle East & Africa Green Roof Drainage Layer Sales by Application
- 8.4 Egypt
- 8.5 South Africa
- 8.6 Israel
- 8.7 Turkey
- 8.8 GCC Countries

9 MARKET DRIVERS, CHALLENGES AND TRENDS

- 9.1 Market Drivers & Growth Opportunities
- 9.2 Market Challenges & Risks
- 9.3 Industry Trends

10 MANUFACTURING COST STRUCTURE ANALYSIS

- 10.1 Raw Material and Suppliers
- 10.2 Manufacturing Cost Structure Analysis of Green Roof Drainage Layer
- 10.3 Manufacturing Process Analysis of Green Roof Drainage Layer
- 10.4 Industry Chain Structure of Green Roof Drainage Layer

11 MARKETING, DISTRIBUTORS AND CUSTOMER

- 11.1 Sales Channel
 - 11.1.1 Direct Channels
 - 11.1.2 Indirect Channels
- 11.2 Green Roof Drainage Layer Distributors
- 11.3 Green Roof Drainage Layer Customer

12 WORLD FORECAST REVIEW FOR GREEN ROOF DRAINAGE LAYER BY GEOGRAPHIC REGION



- 12.1 Global Green Roof Drainage Layer Market Size Forecast by Region
 - 12.1.1 Global Green Roof Drainage Layer Forecast by Region (2024-2029)
- 12.1.2 Global Green Roof Drainage Layer Annual Revenue Forecast by Region (2024-2029)
- 12.2 Americas Forecast by Country
- 12.3 APAC Forecast by Region
- 12.4 Europe Forecast by Country
- 12.5 Middle East & Africa Forecast by Country
- 12.6 Global Green Roof Drainage Layer Forecast by Type
- 12.7 Global Green Roof Drainage Layer Forecast by Application

13 KEY PLAYERS ANALYSIS

- 13.1 JACKON Insulation GmbH
 - 13.1.1 JACKON Insulation GmbH Company Information
- 13.1.2 JACKON Insulation GmbH Green Roof Drainage Layer Product Portfolios and Specifications
- 13.1.3 JACKON Insulation GmbH Green Roof Drainage Layer Sales, Revenue, Price and Gross Margin (2018-2023)
 - 13.1.4 JACKON Insulation GmbH Main Business Overview
 - 13.1.5 JACKON Insulation GmbH Latest Developments
- 13.2 ZinCo green roof systems
 - 13.2.1 ZinCo green roof systems Company Information
- 13.2.2 ZinCo green roof systems Green Roof Drainage Layer Product Portfolios and Specifications
- 13.2.3 ZinCo green roof systems Green Roof Drainage Layer Sales, Revenue, Price and Gross Margin (2018-2023)
 - 13.2.4 ZinCo green roof systems Main Business Overview
 - 13.2.5 ZinCo green roof systems Latest Developments
- 13.3 Oldroyd
 - 13.3.1 Oldroyd Company Information
 - 13.3.2 Oldroyd Green Roof Drainage Layer Product Portfolios and Specifications
- 13.3.3 Oldroyd Green Roof Drainage Layer Sales, Revenue, Price and Gross Margin (2018-2023)
 - 13.3.4 Oldroyd Main Business Overview
 - 13.3.5 Oldroyd Latest Developments
- 13.4 ArchiGreen
- 13.4.1 ArchiGreen Company Information



- 13.4.2 ArchiGreen Green Roof Drainage Layer Product Portfolios and Specifications
- 13.4.3 ArchiGreen Green Roof Drainage Layer Sales, Revenue, Price and Gross Margin (2018-2023)
 - 13.4.4 ArchiGreen Main Business Overview
 - 13.4.5 ArchiGreen Latest Developments
- 13.5 Green Roof Solutions
 - 13.5.1 Green Roof Solutions Company Information
- 13.5.2 Green Roof Solutions Green Roof Drainage Layer Product Portfolios and Specifications
- 13.5.3 Green Roof Solutions Green Roof Drainage Layer Sales, Revenue, Price and Gross Margin (2018-2023)
 - 13.5.4 Green Roof Solutions Main Business Overview
 - 13.5.5 Green Roof Solutions Latest Developments
- 13.6 Bauder
 - 13.6.1 Bauder Company Information
- 13.6.2 Bauder Green Roof Drainage Layer Product Portfolios and Specifications
- 13.6.3 Bauder Green Roof Drainage Layer Sales, Revenue, Price and Gross Margin (2018-2023)
 - 13.6.4 Bauder Main Business Overview
 - 13.6.5 Bauder Latest Developments
- 13.7 JDR Enterprises
 - 13.7.1 JDR Enterprises Company Information
- 13.7.2 JDR Enterprises Green Roof Drainage Layer Product Portfolios and Specifications
- 13.7.3 JDR Enterprises Green Roof Drainage Layer Sales, Revenue, Price and Gross Margin (2018-2023)
 - 13.7.4 JDR Enterprises Main Business Overview
 - 13.7.5 JDR Enterprises Latest Developments
- 13.8 ABG
 - 13.8.1 ABG Company Information
 - 13.8.2 ABG Green Roof Drainage Layer Product Portfolios and Specifications
- 13.8.3 ABG Green Roof Drainage Layer Sales, Revenue, Price and Gross Margin (2018-2023)
 - 13.8.4 ABG Main Business Overview
 - 13.8.5 ABG Latest Developments
- 13.9 Wallbarn
 - 13.9.1 Wallbarn Company Information
 - 13.9.2 Wallbarn Green Roof Drainage Layer Product Portfolios and Specifications
 - 13.9.3 Wallbarn Green Roof Drainage Layer Sales, Revenue, Price and Gross Margin



(2018-2023)

- 13.9.4 Wallbarn Main Business Overview
- 13.9.5 Wallbarn Latest Developments
- 13.10 Geofabrics
 - 13.10.1 Geofabrics Company Information
 - 13.10.2 Geofabrics Green Roof Drainage Layer Product Portfolios and Specifications
- 13.10.3 Geofabrics Green Roof Drainage Layer Sales, Revenue, Price and Gross Margin (2018-2023)
 - 13.10.4 Geofabrics Main Business Overview
 - 13.10.5 Geofabrics Latest Developments
- 13.11 Enka Technology
 - 13.11.1 Enka Technology Company Information
- 13.11.2 Enka Technology Green Roof Drainage Layer Product Portfolios and Specifications
- 13.11.3 Enka Technology Green Roof Drainage Layer Sales, Revenue, Price and Gross Margin (2018-2023)
 - 13.11.4 Enka Technology Main Business Overview
 - 13.11.5 Enka Technology Latest Developments
- 13.12 TESSILBRENTA
 - 13.12.1 TESSILBRENTA Company Information
- 13.12.2 TESSILBRENTA Green Roof Drainage Layer Product Portfolios and Specifications
- 13.12.3 TESSILBRENTA Green Roof Drainage Layer Sales, Revenue, Price and Gross Margin (2018-2023)
 - 13.12.4 TESSILBRENTA Main Business Overview
 - 13.12.5 TESSILBRENTA Latest Developments

14 RESEARCH FINDINGS AND CONCLUSION



List Of Tables

LIST OF TABLES

- Table 1. Green Roof Drainage Layer Annual Sales CAGR by Geographic Region (2018, 2022 & 2029) & (\$ millions)
- Table 2. Green Roof Drainage Layer Annual Sales CAGR by Country/Region (2018, 2022 & 2029) & (\$ millions)
- Table 3. Major Players of High-Density Polyethylene
- Table 4. Major Players of Polystyrene
- Table 5. Global Green Roof Drainage Layer Sales by Type (2018-2023) & (Tons)
- Table 6. Global Green Roof Drainage Layer Sales Market Share by Type (2018-2023)
- Table 7. Global Green Roof Drainage Layer Revenue by Type (2018-2023) & (\$ million)
- Table 8. Global Green Roof Drainage Layer Revenue Market Share by Type (2018-2023)
- Table 9. Global Green Roof Drainage Layer Sale Price by Type (2018-2023) & (US\$/Ton)
- Table 10. Global Green Roof Drainage Layer Sales by Application (2018-2023) & (Tons)
- Table 11. Global Green Roof Drainage Layer Sales Market Share by Application (2018-2023)
- Table 12. Global Green Roof Drainage Layer Revenue by Application (2018-2023)
- Table 13. Global Green Roof Drainage Layer Revenue Market Share by Application (2018-2023)
- Table 14. Global Green Roof Drainage Layer Sale Price by Application (2018-2023) & (US\$/Ton)
- Table 15. Global Green Roof Drainage Layer Sales by Company (2018-2023) & (Tons)
- Table 16. Global Green Roof Drainage Layer Sales Market Share by Company (2018-2023)
- Table 17. Global Green Roof Drainage Layer Revenue by Company (2018-2023) (\$ Millions)
- Table 18. Global Green Roof Drainage Layer Revenue Market Share by Company (2018-2023)
- Table 19. Global Green Roof Drainage Layer Sale Price by Company (2018-2023) & (US\$/Ton)
- Table 20. Key Manufacturers Green Roof Drainage Layer Producing Area Distribution and Sales Area
- Table 21. Players Green Roof Drainage Layer Products Offered
- Table 22. Green Roof Drainage Layer Concentration Ratio (CR3, CR5 and CR10) &



- (2018-2023)
- Table 23. New Products and Potential Entrants
- Table 24. Mergers & Acquisitions, Expansion
- Table 25. Global Green Roof Drainage Layer Sales by Geographic Region (2018-2023) & (Tons)
- Table 26. Global Green Roof Drainage Layer Sales Market Share Geographic Region (2018-2023)
- Table 27. Global Green Roof Drainage Layer Revenue by Geographic Region (2018-2023) & (\$ millions)
- Table 28. Global Green Roof Drainage Layer Revenue Market Share by Geographic Region (2018-2023)
- Table 29. Global Green Roof Drainage Layer Sales by Country/Region (2018-2023) & (Tons)
- Table 30. Global Green Roof Drainage Layer Sales Market Share by Country/Region (2018-2023)
- Table 31. Global Green Roof Drainage Layer Revenue by Country/Region (2018-2023) & (\$ millions)
- Table 32. Global Green Roof Drainage Layer Revenue Market Share by Country/Region (2018-2023)
- Table 33. Americas Green Roof Drainage Layer Sales by Country (2018-2023) & (Tons)
- Table 34. Americas Green Roof Drainage Layer Sales Market Share by Country (2018-2023)
- Table 35. Americas Green Roof Drainage Layer Revenue by Country (2018-2023) & (\$ Millions)
- Table 36. Americas Green Roof Drainage Layer Revenue Market Share by Country (2018-2023)
- Table 37. Americas Green Roof Drainage Layer Sales by Type (2018-2023) & (Tons)
- Table 38. Americas Green Roof Drainage Layer Sales by Application (2018-2023) & (Tons)
- Table 39. APAC Green Roof Drainage Layer Sales by Region (2018-2023) & (Tons)
- Table 40. APAC Green Roof Drainage Layer Sales Market Share by Region (2018-2023)
- Table 41. APAC Green Roof Drainage Layer Revenue by Region (2018-2023) & (\$ Millions)
- Table 42. APAC Green Roof Drainage Layer Revenue Market Share by Region (2018-2023)
- Table 43. APAC Green Roof Drainage Layer Sales by Type (2018-2023) & (Tons)
- Table 44. APAC Green Roof Drainage Layer Sales by Application (2018-2023) & (Tons)
- Table 45. Europe Green Roof Drainage Layer Sales by Country (2018-2023) & (Tons)



- Table 46. Europe Green Roof Drainage Layer Sales Market Share by Country (2018-2023)
- Table 47. Europe Green Roof Drainage Layer Revenue by Country (2018-2023) & (\$ Millions)
- Table 48. Europe Green Roof Drainage Layer Revenue Market Share by Country (2018-2023)
- Table 49. Europe Green Roof Drainage Layer Sales by Type (2018-2023) & (Tons)
- Table 50. Europe Green Roof Drainage Layer Sales by Application (2018-2023) & (Tons)
- Table 51. Middle East & Africa Green Roof Drainage Layer Sales by Country (2018-2023) & (Tons)
- Table 52. Middle East & Africa Green Roof Drainage Layer Sales Market Share by Country (2018-2023)
- Table 53. Middle East & Africa Green Roof Drainage Layer Revenue by Country (2018-2023) & (\$ Millions)
- Table 54. Middle East & Africa Green Roof Drainage Layer Revenue Market Share by Country (2018-2023)
- Table 55. Middle East & Africa Green Roof Drainage Layer Sales by Type (2018-2023) & (Tons)
- Table 56. Middle East & Africa Green Roof Drainage Layer Sales by Application (2018-2023) & (Tons)
- Table 57. Key Market Drivers & Growth Opportunities of Green Roof Drainage Layer
- Table 58. Key Market Challenges & Risks of Green Roof Drainage Layer
- Table 59. Key Industry Trends of Green Roof Drainage Layer
- Table 60. Green Roof Drainage Layer Raw Material
- Table 61. Key Suppliers of Raw Materials
- Table 62. Green Roof Drainage Layer Distributors List
- Table 63. Green Roof Drainage Layer Customer List
- Table 64. Global Green Roof Drainage Layer Sales Forecast by Region (2024-2029) & (Tons)
- Table 65. Global Green Roof Drainage Layer Revenue Forecast by Region (2024-2029) & (\$ millions)
- Table 66. Americas Green Roof Drainage Layer Sales Forecast by Country (2024-2029) & (Tons)
- Table 67. Americas Green Roof Drainage Layer Revenue Forecast by Country (2024-2029) & (\$ millions)
- Table 68. APAC Green Roof Drainage Layer Sales Forecast by Region (2024-2029) & (Tons)
- Table 69. APAC Green Roof Drainage Layer Revenue Forecast by Region (2024-2029)



& (\$ millions)

Table 70. Europe Green Roof Drainage Layer Sales Forecast by Country (2024-2029) & (Tons)

Table 71. Europe Green Roof Drainage Layer Revenue Forecast by Country (2024-2029) & (\$ millions)

Table 72. Middle East & Africa Green Roof Drainage Layer Sales Forecast by Country (2024-2029) & (Tons)

Table 73. Middle East & Africa Green Roof Drainage Layer Revenue Forecast by Country (2024-2029) & (\$ millions)

Table 74. Global Green Roof Drainage Layer Sales Forecast by Type (2024-2029) & (Tons)

Table 75. Global Green Roof Drainage Layer Revenue Forecast by Type (2024-2029) & (\$ Millions)

Table 76. Global Green Roof Drainage Layer Sales Forecast by Application (2024-2029) & (Tons)

Table 77. Global Green Roof Drainage Layer Revenue Forecast by Application (2024-2029) & (\$ Millions)

Table 78. JACKON Insulation GmbH Basic Information, Green Roof Drainage Layer Manufacturing Base, Sales Area and Its Competitors

Table 79. JACKON Insulation GmbH Green Roof Drainage Layer Product Portfolios and Specifications

Table 80. JACKON Insulation GmbH Green Roof Drainage Layer Sales (Tons),

Revenue (\$ Million), Price (US\$/Ton) and Gross Margin (2018-2023)

Table 81. JACKON Insulation GmbH Main Business

Table 82. JACKON Insulation GmbH Latest Developments

Table 83. ZinCo green roof systems Basic Information, Green Roof Drainage Layer Manufacturing Base, Sales Area and Its Competitors

Table 84. ZinCo green roof systems Green Roof Drainage Layer Product Portfolios and Specifications

Table 85. ZinCo green roof systems Green Roof Drainage Layer Sales (Tons), Revenue (\$ Million), Price (US\$/Ton) and Gross Margin (2018-2023)

Table 86. ZinCo green roof systems Main Business

Table 87. ZinCo green roof systems Latest Developments

Table 88. Oldroyd Basic Information, Green Roof Drainage Layer Manufacturing Base, Sales Area and Its Competitors

Table 89. Oldroyd Green Roof Drainage Layer Product Portfolios and Specifications

Table 90. Oldroyd Green Roof Drainage Layer Sales (Tons), Revenue (\$ Million), Price (US\$/Ton) and Gross Margin (2018-2023)

Table 91. Oldroyd Main Business



Table 92. Oldroyd Latest Developments

Table 93. ArchiGreen Basic Information, Green Roof Drainage Layer Manufacturing

Base, Sales Area and Its Competitors

Table 94. ArchiGreen Green Roof Drainage Layer Product Portfolios and Specifications

Table 95. ArchiGreen Green Roof Drainage Layer Sales (Tons), Revenue (\$ Million),

Price (US\$/Ton) and Gross Margin (2018-2023)

Table 96. ArchiGreen Main Business

Table 97. ArchiGreen Latest Developments

Table 98. Green Roof Solutions Basic Information, Green Roof Drainage Layer

Manufacturing Base, Sales Area and Its Competitors

Table 99. Green Roof Solutions Green Roof Drainage Layer Product Portfolios and

Specifications

Table 100. Green Roof Solutions Green Roof Drainage Layer Sales (Tons), Revenue (\$

Million), Price (US\$/Ton) and Gross Margin (2018-2023)

Table 101. Green Roof Solutions Main Business

Table 102. Green Roof Solutions Latest Developments

Table 103. Bauder Basic Information, Green Roof Drainage Layer Manufacturing Base,

Sales Area and Its Competitors

Table 104. Bauder Green Roof Drainage Layer Product Portfolios and Specifications

Table 105. Bauder Green Roof Drainage Layer Sales (Tons), Revenue (\$ Million), Price

(US\$/Ton) and Gross Margin (2018-2023)

Table 106. Bauder Main Business

Table 107. Bauder Latest Developments

Table 108. JDR Enterprises Basic Information, Green Roof Drainage Layer

Manufacturing Base, Sales Area and Its Competitors

Table 109. JDR Enterprises Green Roof Drainage Layer Product Portfolios and

Specifications

Table 110. JDR Enterprises Green Roof Drainage Layer Sales (Tons), Revenue (\$

Million), Price (US\$/Ton) and Gross Margin (2018-2023)

Table 111. JDR Enterprises Main Business

Table 112. JDR Enterprises Latest Developments

Table 113. ABG Basic Information, Green Roof Drainage Layer Manufacturing Base,

Sales Area and Its Competitors

Table 114. ABG Green Roof Drainage Layer Product Portfolios and Specifications

Table 115. ABG Green Roof Drainage Layer Sales (Tons), Revenue (\$ Million), Price

(US\$/Ton) and Gross Margin (2018-2023)

Table 116. ABG Main Business

Table 117. ABG Latest Developments

Table 118. Wallbarn Basic Information, Green Roof Drainage Layer Manufacturing



Base, Sales Area and Its Competitors

Table 119. Wallbarn Green Roof Drainage Layer Product Portfolios and Specifications

Table 120. Wallbarn Green Roof Drainage Layer Sales (Tons), Revenue (\$ Million),

Price (US\$/Ton) and Gross Margin (2018-2023)

Table 121. Wallbarn Main Business

Table 122. Wallbarn Latest Developments

Table 123. Geofabrics Basic Information, Green Roof Drainage Layer Manufacturing

Base, Sales Area and Its Competitors

Table 124. Geofabrics Green Roof Drainage Layer Product Portfolios and Specifications

Table 125. Geofabrics Green Roof Drainage Layer Sales (Tons), Revenue (\$ Million),

Price (US\$/Ton) and Gross Margin (2018-2023)

Table 126. Geofabrics Main Business

Table 127. Geofabrics Latest Developments

Table 128. Enka Technology Basic Information, Green Roof Drainage Layer

Manufacturing Base, Sales Area and Its Competitors

Table 129. Enka Technology Green Roof Drainage Layer Product Portfolios and Specifications

Table 130. Enka Technology Green Roof Drainage Layer Sales (Tons), Revenue (\$

Million), Price (US\$/Ton) and Gross Margin (2018-2023)

Table 131. Enka Technology Main Business

Table 132. Enka Technology Latest Developments

Table 133. TESSILBRENTA Basic Information, Green Roof Drainage Layer

Manufacturing Base, Sales Area and Its Competitors

Table 134. TESSILBRENTA Green Roof Drainage Layer Product Portfolios and Specifications

Table 135. TESSILBRENTA Green Roof Drainage Layer Sales (Tons), Revenue (\$

Million), Price (US\$/Ton) and Gross Margin (2018-2023)

Table 136. TESSILBRENTA Main Business

Table 137. TESSILBRENTA Latest Developments



List Of Figures

LIST OF FIGURES

- Figure 1. Picture of Green Roof Drainage Layer
- Figure 2. Green Roof Drainage Layer Report Years Considered
- Figure 3. Research Objectives
- Figure 4. Research Methodology
- Figure 5. Research Process and Data Source
- Figure 6. Global Green Roof Drainage Layer Sales Growth Rate 2018-2029 (Tons)
- Figure 7. Global Green Roof Drainage Layer Revenue Growth Rate 2018-2029 (\$ Millions)
- Figure 8. Green Roof Drainage Layer Sales by Region (2018, 2022 & 2029) & (\$ Millions)
- Figure 9. Product Picture of High-Density Polyethylene
- Figure 10. Product Picture of Polystyrene
- Figure 11. Global Green Roof Drainage Layer Sales Market Share by Type in 2022
- Figure 12. Global Green Roof Drainage Layer Revenue Market Share by Type (2018-2023)
- Figure 13. Green Roof Drainage Layer Consumed in Commercial
- Figure 14. Global Green Roof Drainage Layer Market: Commercial (2018-2023) & (Tons)
- Figure 15. Green Roof Drainage Layer Consumed in Residential
- Figure 16. Global Green Roof Drainage Layer Market: Residential (2018-2023) & (Tons)
- Figure 17. Global Green Roof Drainage Layer Sales Market Share by Application (2022)
- Figure 18. Global Green Roof Drainage Layer Revenue Market Share by Application in 2022
- Figure 19. Green Roof Drainage Layer Sales Market by Company in 2022 (Tons)
- Figure 20. Global Green Roof Drainage Layer Sales Market Share by Company in 2022
- Figure 21. Green Roof Drainage Layer Revenue Market by Company in 2022 (\$ Million)
- Figure 22. Global Green Roof Drainage Layer Revenue Market Share by Company in 2022
- Figure 23. Global Green Roof Drainage Layer Sales Market Share by Geographic Region (2018-2023)
- Figure 24. Global Green Roof Drainage Layer Revenue Market Share by Geographic Region in 2022
- Figure 25. Americas Green Roof Drainage Layer Sales 2018-2023 (Tons)
- Figure 26. Americas Green Roof Drainage Layer Revenue 2018-2023 (\$ Millions)
- Figure 27. APAC Green Roof Drainage Layer Sales 2018-2023 (Tons)



- Figure 28. APAC Green Roof Drainage Layer Revenue 2018-2023 (\$ Millions)
- Figure 29. Europe Green Roof Drainage Layer Sales 2018-2023 (Tons)
- Figure 30. Europe Green Roof Drainage Layer Revenue 2018-2023 (\$ Millions)
- Figure 31. Middle East & Africa Green Roof Drainage Layer Sales 2018-2023 (Tons)
- Figure 32. Middle East & Africa Green Roof Drainage Layer Revenue 2018-2023 (\$ Millions)
- Figure 33. Americas Green Roof Drainage Layer Sales Market Share by Country in 2022
- Figure 34. Americas Green Roof Drainage Layer Revenue Market Share by Country in 2022
- Figure 35. Americas Green Roof Drainage Layer Sales Market Share by Type (2018-2023)
- Figure 36. Americas Green Roof Drainage Layer Sales Market Share by Application (2018-2023)
- Figure 37. United States Green Roof Drainage Layer Revenue Growth 2018-2023 (\$ Millions)
- Figure 38. Canada Green Roof Drainage Layer Revenue Growth 2018-2023 (\$ Millions)
- Figure 39. Mexico Green Roof Drainage Layer Revenue Growth 2018-2023 (\$ Millions)
- Figure 40. Brazil Green Roof Drainage Layer Revenue Growth 2018-2023 (\$ Millions)
- Figure 41. APAC Green Roof Drainage Layer Sales Market Share by Region in 2022
- Figure 42. APAC Green Roof Drainage Layer Revenue Market Share by Regions in 2022
- Figure 43. APAC Green Roof Drainage Layer Sales Market Share by Type (2018-2023)
- Figure 44. APAC Green Roof Drainage Layer Sales Market Share by Application (2018-2023)
- Figure 45. China Green Roof Drainage Layer Revenue Growth 2018-2023 (\$ Millions)
- Figure 46. Japan Green Roof Drainage Layer Revenue Growth 2018-2023 (\$ Millions)
- Figure 47. South Korea Green Roof Drainage Layer Revenue Growth 2018-2023 (\$ Millions)
- Figure 48. Southeast Asia Green Roof Drainage Layer Revenue Growth 2018-2023 (\$ Millions)
- Figure 49. India Green Roof Drainage Layer Revenue Growth 2018-2023 (\$ Millions)
- Figure 50. Australia Green Roof Drainage Layer Revenue Growth 2018-2023 (\$ Millions)
- Figure 51. China Taiwan Green Roof Drainage Layer Revenue Growth 2018-2023 (\$ Millions)
- Figure 52. Europe Green Roof Drainage Layer Sales Market Share by Country in 2022
- Figure 53. Europe Green Roof Drainage Layer Revenue Market Share by Country in 2022



- Figure 54. Europe Green Roof Drainage Layer Sales Market Share by Type (2018-2023)
- Figure 55. Europe Green Roof Drainage Layer Sales Market Share by Application (2018-2023)
- Figure 56. Germany Green Roof Drainage Layer Revenue Growth 2018-2023 (\$ Millions)
- Figure 57. France Green Roof Drainage Layer Revenue Growth 2018-2023 (\$ Millions)
- Figure 58. UK Green Roof Drainage Layer Revenue Growth 2018-2023 (\$ Millions)
- Figure 59. Italy Green Roof Drainage Layer Revenue Growth 2018-2023 (\$ Millions)
- Figure 60. Russia Green Roof Drainage Layer Revenue Growth 2018-2023 (\$ Millions)
- Figure 61. Middle East & Africa Green Roof Drainage Layer Sales Market Share by Country in 2022
- Figure 62. Middle East & Africa Green Roof Drainage Layer Revenue Market Share by Country in 2022
- Figure 63. Middle East & Africa Green Roof Drainage Layer Sales Market Share by Type (2018-2023)
- Figure 64. Middle East & Africa Green Roof Drainage Layer Sales Market Share by Application (2018-2023)
- Figure 65. Egypt Green Roof Drainage Layer Revenue Growth 2018-2023 (\$ Millions)
- Figure 66. South Africa Green Roof Drainage Layer Revenue Growth 2018-2023 (\$ Millions)
- Figure 67. Israel Green Roof Drainage Layer Revenue Growth 2018-2023 (\$ Millions)
- Figure 68. Turkey Green Roof Drainage Layer Revenue Growth 2018-2023 (\$ Millions)
- Figure 69. GCC Country Green Roof Drainage Layer Revenue Growth 2018-2023 (\$ Millions)
- Figure 70. Manufacturing Cost Structure Analysis of Green Roof Drainage Layer in 2022
- Figure 71. Manufacturing Process Analysis of Green Roof Drainage Layer
- Figure 72. Industry Chain Structure of Green Roof Drainage Layer
- Figure 73. Channels of Distribution
- Figure 74. Global Green Roof Drainage Layer Sales Market Forecast by Region (2024-2029)
- Figure 75. Global Green Roof Drainage Layer Revenue Market Share Forecast by Region (2024-2029)
- Figure 76. Global Green Roof Drainage Layer Sales Market Share Forecast by Type (2024-2029)
- Figure 77. Global Green Roof Drainage Layer Revenue Market Share Forecast by Type (2024-2029)
- Figure 78. Global Green Roof Drainage Layer Sales Market Share Forecast by



Application (2024-2029)

Figure 79. Global Green Roof Drainage Layer Revenue Market Share Forecast by Application (2024-2029)



I would like to order

Product name: Global Green Roof Drainage Layer Market Growth 2023-2029

Product link: https://marketpublishers.com/r/G873F4AA1B57EN.html

Price: US\$ 3,660.00 (Single User License / Electronic Delivery)

If you want to order Corporate License or Hard Copy, please, contact our Customer

Service:

info@marketpublishers.com

Payment

To pay by Credit Card (Visa, MasterCard, American Express, PayPal), please, click button on product page https://marketpublishers.com/r/G873F4AA1B57EN.html

To pay by Wire Transfer, please, fill in your contact details in the form below:

First name:	
Last name:	
Email:	
Company:	
Address:	
City:	
Zip code:	
Country:	
Tel:	
Fax:	
Your message:	
	**All fields are required
	Custumer signature

Please, note that by ordering from marketpublishers.com you are agreeing to our Terms & Conditions at https://marketpublishers.com/docs/terms.html

To place an order via fax simply print this form, fill in the information below and fax the completed form to +44 20 7900 3970