

Global Gliclazide Market Growth 2024-2030

https://marketpublishers.com/r/G61DAFF791AFEN.html

Date: June 2024

Pages: 113

Price: US\$ 3,660.00 (Single User License)

ID: G61DAFF791AFEN

Abstracts

The report requires updating with new data and is sent in 48 hours after order is placed.

According to our LPI (LP Information) latest study, the global Gliclazide market size was valued at US\$ million in 2023. With growing demand in downstream market, the Gliclazide is forecast to a readjusted size of US\$ million by 2030 with a CAGR of % during review period.

The research report highlights the growth potential of the global Gliclazide market. Gliclazide are expected to show stable growth in the future market. However, product differentiation, reducing costs, and supply chain optimization remain crucial for the widespread adoption of Gliclazide. Market players need to invest in research and development, forge strategic partnerships, and align their offerings with evolving consumer preferences to capitalize on the immense opportunities presented by the Gliclazide market.

Gliclazide is an oral hypoglycemic and is classified as a sulfonylurea.

Key Features:

The report on Gliclazide market reflects various aspects and provide valuable insights into the industry.

Market Size and Growth: The research report provide an overview of the current size and growth of the Gliclazide market. It may include historical data, market segmentation by Type (e.g., Min Purity Less Than 98%, Min Purity 98%-99%), and regional breakdowns.

Market Drivers and Challenges: The report can identify and analyse the factors driving



the growth of the Gliclazide market, such as government regulations, environmental concerns, technological advancements, and changing consumer preferences. It can also highlight the challenges faced by the industry, including infrastructure limitations, range anxiety, and high upfront costs.

Competitive Landscape: The research report provides analysis of the competitive landscape within the Gliclazide market. It includes profiles of key players, their market share, strategies, and product offerings. The report can also highlight emerging players and their potential impact on the market.

Technological Developments: The research report can delve into the latest technological developments in the Gliclazide industry. This include advancements in Gliclazide technology, Gliclazide new entrants, Gliclazide new investment, and other innovations that are shaping the future of Gliclazide.

Downstream Procumbent Preference: The report can shed light on customer procumbent behaviour and adoption trends in the Gliclazide market. It includes factors influencing customer 'purchasing decisions, preferences for Gliclazide product.

Government Policies and Incentives: The research report analyse the impact of government policies and incentives on the Gliclazide market. This may include an assessment of regulatory frameworks, subsidies, tax incentives, and other measures aimed at promoting Gliclazide market. The report also evaluates the effectiveness of these policies in driving market growth.

Environmental Impact and Sustainability: The research report assess the environmental impact and sustainability aspects of the Gliclazide market.

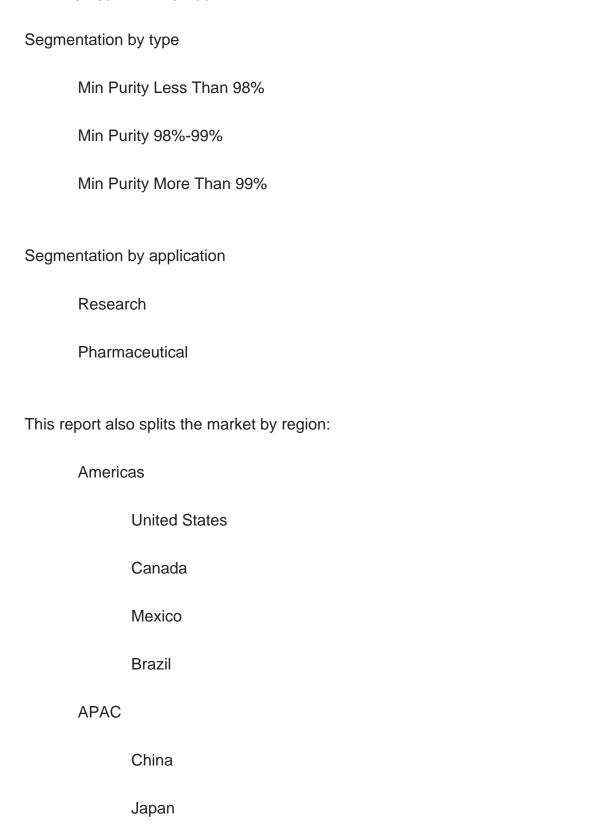
Market Forecasts and Future Outlook: Based on the analysis conducted, the research report provide market forecasts and outlook for the Gliclazide industry. This includes projections of market size, growth rates, regional trends, and predictions on technological advancements and policy developments.

Recommendations and Opportunities: The report conclude with recommendations for industry stakeholders, policymakers, and investors. It highlights potential opportunities for market players to capitalize on emerging trends, overcome challenges, and contribute to the growth and development of the Gliclazide market.

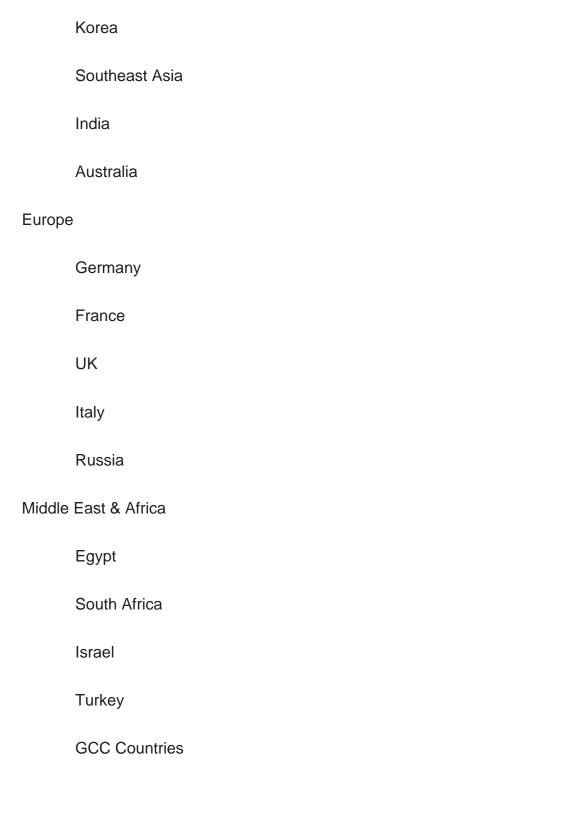
Market Segmentation:



Gliclazide market is split by Type and by Application. For the period 2019-2030, the growth among segments provides accurate calculations and forecasts for consumption value by Type, and by Application in terms of volume and value.



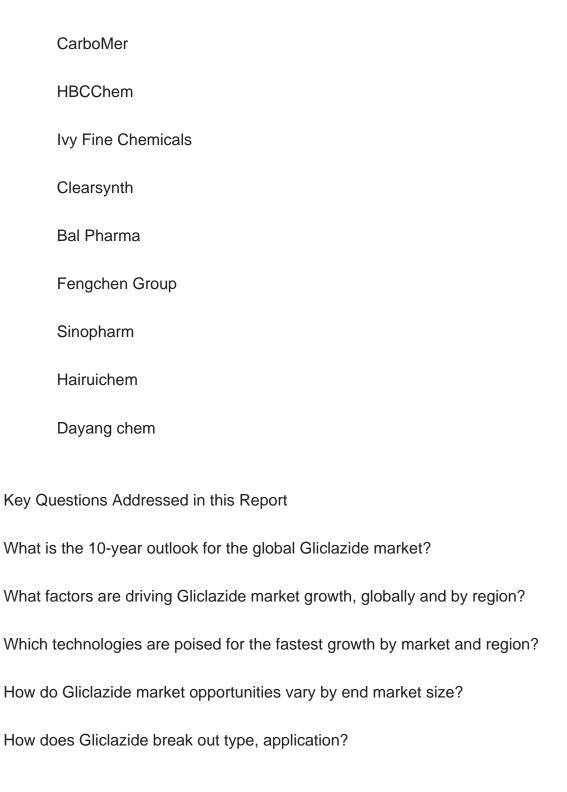




The below companies that are profiled have been selected based on inputs gathered from primary experts and analyzing the company's coverage, product portfolio, its market penetration.

Discovery Fine Chemicals







Contents

1 SCOPE OF THE REPORT

- 1.1 Market Introduction
- 1.2 Years Considered
- 1.3 Research Objectives
- 1.4 Market Research Methodology
- 1.5 Research Process and Data Source
- 1.6 Economic Indicators
- 1.7 Currency Considered
- 1.8 Market Estimation Caveats

2 EXECUTIVE SUMMARY

- 2.1 World Market Overview
 - 2.1.1 Global Gliclazide Annual Sales 2019-2030
- 2.1.2 World Current & Future Analysis for Gliclazide by Geographic Region, 2019, 2023 & 2030
- 2.1.3 World Current & Future Analysis for Gliclazide by Country/Region, 2019, 2023 & 2030
- 2.2 Gliclazide Segment by Type
 - 2.2.1 Min Purity Less Than 98%
 - 2.2.2 Min Purity 98%-99%
 - 2.2.3 Min Purity More Than 99%
- 2.3 Gliclazide Sales by Type
 - 2.3.1 Global Gliclazide Sales Market Share by Type (2019-2024)
 - 2.3.2 Global Gliclazide Revenue and Market Share by Type (2019-2024)
 - 2.3.3 Global Gliclazide Sale Price by Type (2019-2024)
- 2.4 Gliclazide Segment by Application
 - 2.4.1 Research
 - 2.4.2 Pharmaceutical
- 2.5 Gliclazide Sales by Application
 - 2.5.1 Global Gliclazide Sale Market Share by Application (2019-2024)
 - 2.5.2 Global Gliclazide Revenue and Market Share by Application (2019-2024)
 - 2.5.3 Global Gliclazide Sale Price by Application (2019-2024)

3 GLOBAL GLICLAZIDE BY COMPANY



- 3.1 Global Gliclazide Breakdown Data by Company
 - 3.1.1 Global Gliclazide Annual Sales by Company (2019-2024)
 - 3.1.2 Global Gliclazide Sales Market Share by Company (2019-2024)
- 3.2 Global Gliclazide Annual Revenue by Company (2019-2024)
 - 3.2.1 Global Gliclazide Revenue by Company (2019-2024)
 - 3.2.2 Global Gliclazide Revenue Market Share by Company (2019-2024)
- 3.3 Global Gliclazide Sale Price by Company
- 3.4 Key Manufacturers Gliclazide Producing Area Distribution, Sales Area, Product Type
 - 3.4.1 Key Manufacturers Gliclazide Product Location Distribution
 - 3.4.2 Players Gliclazide Products Offered
- 3.5 Market Concentration Rate Analysis
 - 3.5.1 Competition Landscape Analysis
 - 3.5.2 Concentration Ratio (CR3, CR5 and CR10) & (2019-2024)
- 3.6 New Products and Potential Entrants
- 3.7 Mergers & Acquisitions, Expansion

4 WORLD HISTORIC REVIEW FOR GLICLAZIDE BY GEOGRAPHIC REGION

- 4.1 World Historic Gliclazide Market Size by Geographic Region (2019-2024)
- 4.1.1 Global Gliclazide Annual Sales by Geographic Region (2019-2024)
- 4.1.2 Global Gliclazide Annual Revenue by Geographic Region (2019-2024)
- 4.2 World Historic Gliclazide Market Size by Country/Region (2019-2024)
 - 4.2.1 Global Gliclazide Annual Sales by Country/Region (2019-2024)
 - 4.2.2 Global Gliclazide Annual Revenue by Country/Region (2019-2024)
- 4.3 Americas Gliclazide Sales Growth
- 4.4 APAC Gliclazide Sales Growth
- 4.5 Europe Gliclazide Sales Growth
- 4.6 Middle East & Africa Gliclazide Sales Growth

5 AMERICAS

- 5.1 Americas Gliclazide Sales by Country
 - 5.1.1 Americas Gliclazide Sales by Country (2019-2024)
 - 5.1.2 Americas Gliclazide Revenue by Country (2019-2024)
- 5.2 Americas Gliclazide Sales by Type
- 5.3 Americas Gliclazide Sales by Application
- 5.4 United States
- 5.5 Canada



- 5.6 Mexico
- 5.7 Brazil

6 APAC

- 6.1 APAC Gliclazide Sales by Region
 - 6.1.1 APAC Gliclazide Sales by Region (2019-2024)
 - 6.1.2 APAC Gliclazide Revenue by Region (2019-2024)
- 6.2 APAC Gliclazide Sales by Type
- 6.3 APAC Gliclazide Sales by Application
- 6.4 China
- 6.5 Japan
- 6.6 South Korea
- 6.7 Southeast Asia
- 6.8 India
- 6.9 Australia
- 6.10 China Taiwan

7 EUROPE

- 7.1 Europe Gliclazide by Country
 - 7.1.1 Europe Gliclazide Sales by Country (2019-2024)
 - 7.1.2 Europe Gliclazide Revenue by Country (2019-2024)
- 7.2 Europe Gliclazide Sales by Type
- 7.3 Europe Gliclazide Sales by Application
- 7.4 Germany
- 7.5 France
- 7.6 UK
- 7.7 Italy
- 7.8 Russia

8 MIDDLE EAST & AFRICA

- 8.1 Middle East & Africa Gliclazide by Country
 - 8.1.1 Middle East & Africa Gliclazide Sales by Country (2019-2024)
 - 8.1.2 Middle East & Africa Gliclazide Revenue by Country (2019-2024)
- 8.2 Middle East & Africa Gliclazide Sales by Type
- 8.3 Middle East & Africa Gliclazide Sales by Application
- 8.4 Egypt



- 8.5 South Africa
- 8.6 Israel
- 8.7 Turkey
- 8.8 GCC Countries

9 MARKET DRIVERS, CHALLENGES AND TRENDS

- 9.1 Market Drivers & Growth Opportunities
- 9.2 Market Challenges & Risks
- 9.3 Industry Trends

10 MANUFACTURING COST STRUCTURE ANALYSIS

- 10.1 Raw Material and Suppliers
- 10.2 Manufacturing Cost Structure Analysis of Gliclazide
- 10.3 Manufacturing Process Analysis of Gliclazide
- 10.4 Industry Chain Structure of Gliclazide

11 MARKETING, DISTRIBUTORS AND CUSTOMER

- 11.1 Sales Channel
 - 11.1.1 Direct Channels
 - 11.1.2 Indirect Channels
- 11.2 Gliclazide Distributors
- 11.3 Gliclazide Customer

12 WORLD FORECAST REVIEW FOR GLICLAZIDE BY GEOGRAPHIC REGION

- 12.1 Global Gliclazide Market Size Forecast by Region
 - 12.1.1 Global Gliclazide Forecast by Region (2025-2030)
 - 12.1.2 Global Gliclazide Annual Revenue Forecast by Region (2025-2030)
- 12.2 Americas Forecast by Country
- 12.3 APAC Forecast by Region
- 12.4 Europe Forecast by Country
- 12.5 Middle East & Africa Forecast by Country
- 12.6 Global Gliclazide Forecast by Type
- 12.7 Global Gliclazide Forecast by Application

13 KEY PLAYERS ANALYSIS



- 13.1 Discovery Fine Chemicals
 - 13.1.1 Discovery Fine Chemicals Company Information
 - 13.1.2 Discovery Fine Chemicals Gliclazide Product Portfolios and Specifications
- 13.1.3 Discovery Fine Chemicals Gliclazide Sales, Revenue, Price and Gross Margin (2019-2024)
 - 13.1.4 Discovery Fine Chemicals Main Business Overview
 - 13.1.5 Discovery Fine Chemicals Latest Developments
- 13.2 CarboMer
 - 13.2.1 CarboMer Company Information
 - 13.2.2 CarboMer Gliclazide Product Portfolios and Specifications
 - 13.2.3 CarboMer Gliclazide Sales, Revenue, Price and Gross Margin (2019-2024)
 - 13.2.4 CarboMer Main Business Overview
 - 13.2.5 CarboMer Latest Developments
- 13.3 HBCChem
 - 13.3.1 HBCChem Company Information
 - 13.3.2 HBCChem Gliclazide Product Portfolios and Specifications
 - 13.3.3 HBCChem Gliclazide Sales, Revenue, Price and Gross Margin (2019-2024)
 - 13.3.4 HBCChem Main Business Overview
 - 13.3.5 HBCChem Latest Developments
- 13.4 Ivy Fine Chemicals
 - 13.4.1 Ivy Fine Chemicals Company Information
 - 13.4.2 Ivy Fine Chemicals Gliclazide Product Portfolios and Specifications
- 13.4.3 Ivy Fine Chemicals Gliclazide Sales, Revenue, Price and Gross Margin (2019-2024)
 - 13.4.4 Ivy Fine Chemicals Main Business Overview
 - 13.4.5 Ivy Fine Chemicals Latest Developments
- 13.5 Clearsynth
 - 13.5.1 Clearsynth Company Information
 - 13.5.2 Clearsynth Gliclazide Product Portfolios and Specifications
 - 13.5.3 Clearsynth Gliclazide Sales, Revenue, Price and Gross Margin (2019-2024)
 - 13.5.4 Clearsynth Main Business Overview
 - 13.5.5 Clearsynth Latest Developments
- 13.6 Bal Pharma
- 13.6.1 Bal Pharma Company Information
- 13.6.2 Bal Pharma Gliclazide Product Portfolios and Specifications
- 13.6.3 Bal Pharma Gliclazide Sales, Revenue, Price and Gross Margin (2019-2024)
- 13.6.4 Bal Pharma Main Business Overview
- 13.6.5 Bal Pharma Latest Developments



- 13.7 Fengchen Group
 - 13.7.1 Fengchen Group Company Information
 - 13.7.2 Fengchen Group Gliclazide Product Portfolios and Specifications
- 13.7.3 Fengchen Group Gliclazide Sales, Revenue, Price and Gross Margin (2019-2024)
 - 13.7.4 Fengchen Group Main Business Overview
 - 13.7.5 Fengchen Group Latest Developments
- 13.8 Sinopharm
 - 13.8.1 Sinopharm Company Information
 - 13.8.2 Sinopharm Gliclazide Product Portfolios and Specifications
 - 13.8.3 Sinopharm Gliclazide Sales, Revenue, Price and Gross Margin (2019-2024)
 - 13.8.4 Sinopharm Main Business Overview
 - 13.8.5 Sinopharm Latest Developments
- 13.9 Hairuichem
 - 13.9.1 Hairuichem Company Information
 - 13.9.2 Hairuichem Gliclazide Product Portfolios and Specifications
 - 13.9.3 Hairuichem Gliclazide Sales, Revenue, Price and Gross Margin (2019-2024)
 - 13.9.4 Hairuichem Main Business Overview
 - 13.9.5 Hairuichem Latest Developments
- 13.10 Dayang chem
- 13.10.1 Dayang chem Company Information
- 13.10.2 Dayang chem Gliclazide Product Portfolios and Specifications
- 13.10.3 Dayang chem Gliclazide Sales, Revenue, Price and Gross Margin (2019-2024)
 - 13.10.4 Dayang chem Main Business Overview
 - 13.10.5 Dayang chem Latest Developments

14 RESEARCH FINDINGS AND CONCLUSION



List Of Tables

LIST OF TABLES

- Table 1. Gliclazide Annual Sales CAGR by Geographic Region (2019, 2023 & 2030) & (\$ millions)
- Table 2. Gliclazide Annual Sales CAGR by Country/Region (2019, 2023 & 2030) & (\$ millions)
- Table 3. Major Players of Min Purity Less Than 98%
- Table 4. Major Players of Min Purity 98%-99%
- Table 5. Major Players of Min Purity More Than 99%
- Table 6. Global Gliclazide Sales by Type (2019-2024) & (MT)
- Table 7. Global Gliclazide Sales Market Share by Type (2019-2024)
- Table 8. Global Gliclazide Revenue by Type (2019-2024) & (\$ million)
- Table 9. Global Gliclazide Revenue Market Share by Type (2019-2024)
- Table 10. Global Gliclazide Sale Price by Type (2019-2024) & (K USD/MT)
- Table 11. Global Gliclazide Sales by Application (2019-2024) & (MT)
- Table 12. Global Gliclazide Sales Market Share by Application (2019-2024)
- Table 13. Global Gliclazide Revenue by Application (2019-2024)
- Table 14. Global Gliclazide Revenue Market Share by Application (2019-2024)
- Table 15. Global Gliclazide Sale Price by Application (2019-2024) & (K USD/MT)
- Table 16. Global Gliclazide Sales by Company (2019-2024) & (MT)
- Table 17. Global Gliclazide Sales Market Share by Company (2019-2024)
- Table 18. Global Gliclazide Revenue by Company (2019-2024) (\$ Millions)
- Table 19. Global Gliclazide Revenue Market Share by Company (2019-2024)
- Table 20. Global Gliclazide Sale Price by Company (2019-2024) & (K USD/MT)
- Table 21. Key Manufacturers Gliclazide Producing Area Distribution and Sales Area
- Table 22. Players Gliclazide Products Offered
- Table 23. Gliclazide Concentration Ratio (CR3, CR5 and CR10) & (2019-2024)
- Table 24. New Products and Potential Entrants
- Table 25. Mergers & Acquisitions, Expansion
- Table 26. Global Gliclazide Sales by Geographic Region (2019-2024) & (MT)
- Table 27. Global Gliclazide Sales Market Share Geographic Region (2019-2024)
- Table 28. Global Gliclazide Revenue by Geographic Region (2019-2024) & (\$ millions)
- Table 29. Global Gliclazide Revenue Market Share by Geographic Region (2019-2024)
- Table 30. Global Gliclazide Sales by Country/Region (2019-2024) & (MT)
- Table 31. Global Gliclazide Sales Market Share by Country/Region (2019-2024)
- Table 32. Global Gliclazide Revenue by Country/Region (2019-2024) & (\$ millions)
- Table 33. Global Gliclazide Revenue Market Share by Country/Region (2019-2024)



- Table 34. Americas Gliclazide Sales by Country (2019-2024) & (MT)
- Table 35. Americas Gliclazide Sales Market Share by Country (2019-2024)
- Table 36. Americas Gliclazide Revenue by Country (2019-2024) & (\$ Millions)
- Table 37. Americas Gliclazide Revenue Market Share by Country (2019-2024)
- Table 38. Americas Gliclazide Sales by Type (2019-2024) & (MT)
- Table 39. Americas Gliclazide Sales by Application (2019-2024) & (MT)
- Table 40. APAC Gliclazide Sales by Region (2019-2024) & (MT)
- Table 41. APAC Gliclazide Sales Market Share by Region (2019-2024)
- Table 42. APAC Gliclazide Revenue by Region (2019-2024) & (\$ Millions)
- Table 43. APAC Gliclazide Revenue Market Share by Region (2019-2024)
- Table 44. APAC Gliclazide Sales by Type (2019-2024) & (MT)
- Table 45. APAC Gliclazide Sales by Application (2019-2024) & (MT)
- Table 46. Europe Gliclazide Sales by Country (2019-2024) & (MT)
- Table 47. Europe Gliclazide Sales Market Share by Country (2019-2024)
- Table 48. Europe Gliclazide Revenue by Country (2019-2024) & (\$ Millions)
- Table 49. Europe Gliclazide Revenue Market Share by Country (2019-2024)
- Table 50. Europe Gliclazide Sales by Type (2019-2024) & (MT)
- Table 51. Europe Gliclazide Sales by Application (2019-2024) & (MT)
- Table 52. Middle East & Africa Gliclazide Sales by Country (2019-2024) & (MT)
- Table 53. Middle East & Africa Gliclazide Sales Market Share by Country (2019-2024)
- Table 54. Middle East & Africa Gliclazide Revenue by Country (2019-2024) & (\$ Millions)
- Table 55. Middle East & Africa Gliclazide Revenue Market Share by Country (2019-2024)
- Table 56. Middle East & Africa Gliclazide Sales by Type (2019-2024) & (MT)
- Table 57. Middle East & Africa Gliclazide Sales by Application (2019-2024) & (MT)
- Table 58. Key Market Drivers & Growth Opportunities of Gliclazide
- Table 59. Key Market Challenges & Risks of Gliclazide
- Table 60. Key Industry Trends of Gliclazide
- Table 61. Gliclazide Raw Material
- Table 62. Key Suppliers of Raw Materials
- Table 63. Gliclazide Distributors List
- Table 64. Gliclazide Customer List
- Table 65. Global Gliclazide Sales Forecast by Region (2025-2030) & (MT)
- Table 66. Global Gliclazide Revenue Forecast by Region (2025-2030) & (\$ millions)
- Table 67. Americas Gliclazide Sales Forecast by Country (2025-2030) & (MT)
- Table 68. Americas Gliclazide Revenue Forecast by Country (2025-2030) & (\$ millions)
- Table 69. APAC Gliclazide Sales Forecast by Region (2025-2030) & (MT)
- Table 70. APAC Gliclazide Revenue Forecast by Region (2025-2030) & (\$ millions)



- Table 71. Europe Gliclazide Sales Forecast by Country (2025-2030) & (MT)
- Table 72. Europe Gliclazide Revenue Forecast by Country (2025-2030) & (\$ millions)
- Table 73. Middle East & Africa Gliclazide Sales Forecast by Country (2025-2030) & (MT)
- Table 74. Middle East & Africa Gliclazide Revenue Forecast by Country (2025-2030) & (\$ millions)
- Table 75. Global Gliclazide Sales Forecast by Type (2025-2030) & (MT)
- Table 76. Global Gliclazide Revenue Forecast by Type (2025-2030) & (\$ Millions)
- Table 77. Global Gliclazide Sales Forecast by Application (2025-2030) & (MT)
- Table 78. Global Gliclazide Revenue Forecast by Application (2025-2030) & (\$ Millions)
- Table 79. Discovery Fine Chemicals Basic Information, Gliclazide Manufacturing Base,
- Sales Area and Its Competitors
- Table 80. Discovery Fine Chemicals Gliclazide Product Portfolios and Specifications
- Table 81. Discovery Fine Chemicals Gliclazide Sales (MT), Revenue (\$ Million), Price (K USD/MT) and Gross Margin (2019-2024)
- Table 82. Discovery Fine Chemicals Main Business
- Table 83. Discovery Fine Chemicals Latest Developments
- Table 84. CarboMer Basic Information, Gliclazide Manufacturing Base, Sales Area and Its Competitors
- Table 85. CarboMer Gliclazide Product Portfolios and Specifications
- Table 86. CarboMer Gliclazide Sales (MT), Revenue (\$ Million), Price (K USD/MT) and Gross Margin (2019-2024)
- Table 87. CarboMer Main Business
- Table 88. CarboMer Latest Developments
- Table 89. HBCChem Basic Information, Gliclazide Manufacturing Base, Sales Area and Its Competitors
- Table 90. HBCChem Gliclazide Product Portfolios and Specifications
- Table 91. HBCChem Gliclazide Sales (MT), Revenue (\$ Million), Price (K USD/MT) and Gross Margin (2019-2024)
- Table 92. HBCChem Main Business
- Table 93. HBCChem Latest Developments
- Table 94. Ivy Fine Chemicals Basic Information, Gliclazide Manufacturing Base, Sales Area and Its Competitors
- Table 95. Ivy Fine Chemicals Gliclazide Product Portfolios and Specifications
- Table 96. Ivy Fine Chemicals Gliclazide Sales (MT), Revenue (\$ Million), Price (K
- USD/MT) and Gross Margin (2019-2024)
- Table 97. Ivy Fine Chemicals Main Business
- Table 98. Ivy Fine Chemicals Latest Developments
- Table 99. Clearsynth Basic Information, Gliclazide Manufacturing Base, Sales Area and



Its Competitors

- Table 100. Clearsynth Gliclazide Product Portfolios and Specifications
- Table 101. Clearsynth Gliclazide Sales (MT), Revenue (\$ Million), Price (K USD/MT) and Gross Margin (2019-2024)
- Table 102. Clearsynth Main Business
- Table 103. Clearsynth Latest Developments
- Table 104. Bal Pharma Basic Information, Gliclazide Manufacturing Base, Sales Area and Its Competitors
- Table 105. Bal Pharma Gliclazide Product Portfolios and Specifications
- Table 106. Bal Pharma Gliclazide Sales (MT), Revenue (\$ Million), Price (K USD/MT) and Gross Margin (2019-2024)
- Table 107. Bal Pharma Main Business
- Table 108. Bal Pharma Latest Developments
- Table 109. Fengchen Group Basic Information, Gliclazide Manufacturing Base, Sales Area and Its Competitors
- Table 110. Fengchen Group Gliclazide Product Portfolios and Specifications
- Table 111. Fengchen Group Gliclazide Sales (MT), Revenue (\$ Million), Price (K USD/MT) and Gross Margin (2019-2024)
- Table 112. Fengchen Group Main Business
- Table 113. Fengchen Group Latest Developments
- Table 114. Sinopharm Basic Information, Gliclazide Manufacturing Base, Sales Area and Its Competitors
- Table 115. Sinopharm Gliclazide Product Portfolios and Specifications
- Table 116. Sinopharm Gliclazide Sales (MT), Revenue (\$ Million), Price (K USD/MT) and Gross Margin (2019-2024)
- Table 117. Sinopharm Main Business
- Table 118. Sinopharm Latest Developments
- Table 119. Hairuichem Basic Information, Gliclazide Manufacturing Base, Sales Area and Its Competitors
- Table 120. Hairuichem Gliclazide Product Portfolios and Specifications
- Table 121. Hairuichem Gliclazide Sales (MT), Revenue (\$ Million), Price (K USD/MT) and Gross Margin (2019-2024)
- Table 122. Hairuichem Main Business
- Table 123. Hairuichem Latest Developments
- Table 124. Dayang chem Basic Information, Gliclazide Manufacturing Base, Sales Area and Its Competitors
- Table 125. Dayang chem Gliclazide Product Portfolios and Specifications
- Table 126. Dayang chem Gliclazide Sales (MT), Revenue (\$ Million), Price (K USD/MT) and Gross Margin (2019-2024)



Table 127. Dayang chem Main Business

Table 128. Dayang chem Latest Developments



List Of Figures

LIST OF FIGURES

- Figure 1. Picture of Gliclazide
- Figure 2. Gliclazide Report Years Considered
- Figure 3. Research Objectives
- Figure 4. Research Methodology
- Figure 5. Research Process and Data Source
- Figure 6. Global Gliclazide Sales Growth Rate 2019-2030 (MT)
- Figure 7. Global Gliclazide Revenue Growth Rate 2019-2030 (\$ Millions)
- Figure 8. Gliclazide Sales by Region (2019, 2023 & 2030) & (\$ Millions)
- Figure 9. Product Picture of Min Purity Less Than 98%
- Figure 10. Product Picture of Min Purity 98%-99%
- Figure 11. Product Picture of Min Purity More Than 99%
- Figure 12. Global Gliclazide Sales Market Share by Type in 2023
- Figure 13. Global Gliclazide Revenue Market Share by Type (2019-2024)
- Figure 14. Gliclazide Consumed in Research
- Figure 15. Global Gliclazide Market: Research (2019-2024) & (MT)
- Figure 16. Gliclazide Consumed in Pharmaceutical
- Figure 17. Global Gliclazide Market: Pharmaceutical (2019-2024) & (MT)
- Figure 18. Global Gliclazide Sales Market Share by Application (2023)
- Figure 19. Global Gliclazide Revenue Market Share by Application in 2023
- Figure 20. Gliclazide Sales Market by Company in 2023 (MT)
- Figure 21. Global Gliclazide Sales Market Share by Company in 2023
- Figure 22. Gliclazide Revenue Market by Company in 2023 (\$ Million)
- Figure 23. Global Gliclazide Revenue Market Share by Company in 2023
- Figure 24. Global Gliclazide Sales Market Share by Geographic Region (2019-2024)
- Figure 25. Global Gliclazide Revenue Market Share by Geographic Region in 2023
- Figure 26. Americas Gliclazide Sales 2019-2024 (MT)
- Figure 27. Americas Gliclazide Revenue 2019-2024 (\$ Millions)
- Figure 28. APAC Gliclazide Sales 2019-2024 (MT)
- Figure 29. APAC Gliclazide Revenue 2019-2024 (\$ Millions)
- Figure 30. Europe Gliclazide Sales 2019-2024 (MT)
- Figure 31. Europe Gliclazide Revenue 2019-2024 (\$ Millions)
- Figure 32. Middle East & Africa Gliclazide Sales 2019-2024 (MT)
- Figure 33. Middle East & Africa Gliclazide Revenue 2019-2024 (\$ Millions)
- Figure 34. Americas Gliclazide Sales Market Share by Country in 2023
- Figure 35. Americas Gliclazide Revenue Market Share by Country in 2023



- Figure 36. Americas Gliclazide Sales Market Share by Type (2019-2024)
- Figure 37. Americas Gliclazide Sales Market Share by Application (2019-2024)
- Figure 38. United States Gliclazide Revenue Growth 2019-2024 (\$ Millions)
- Figure 39. Canada Gliclazide Revenue Growth 2019-2024 (\$ Millions)
- Figure 40. Mexico Gliclazide Revenue Growth 2019-2024 (\$ Millions)
- Figure 41. Brazil Gliclazide Revenue Growth 2019-2024 (\$ Millions)
- Figure 42. APAC Gliclazide Sales Market Share by Region in 2023
- Figure 43. APAC Gliclazide Revenue Market Share by Regions in 2023
- Figure 44. APAC Gliclazide Sales Market Share by Type (2019-2024)
- Figure 45. APAC Gliclazide Sales Market Share by Application (2019-2024)
- Figure 46. China Gliclazide Revenue Growth 2019-2024 (\$ Millions)
- Figure 47. Japan Gliclazide Revenue Growth 2019-2024 (\$ Millions)
- Figure 48. South Korea Gliclazide Revenue Growth 2019-2024 (\$ Millions)
- Figure 49. Southeast Asia Gliclazide Revenue Growth 2019-2024 (\$ Millions)
- Figure 50. India Gliclazide Revenue Growth 2019-2024 (\$ Millions)
- Figure 51. Australia Gliclazide Revenue Growth 2019-2024 (\$ Millions)
- Figure 52. China Taiwan Gliclazide Revenue Growth 2019-2024 (\$ Millions)
- Figure 53. Europe Gliclazide Sales Market Share by Country in 2023
- Figure 54. Europe Gliclazide Revenue Market Share by Country in 2023
- Figure 55. Europe Gliclazide Sales Market Share by Type (2019-2024)
- Figure 56. Europe Gliclazide Sales Market Share by Application (2019-2024)
- Figure 57. Germany Gliclazide Revenue Growth 2019-2024 (\$ Millions)
- Figure 58. France Gliclazide Revenue Growth 2019-2024 (\$ Millions)
- Figure 59. UK Gliclazide Revenue Growth 2019-2024 (\$ Millions)
- Figure 60. Italy Gliclazide Revenue Growth 2019-2024 (\$ Millions)
- Figure 61. Russia Gliclazide Revenue Growth 2019-2024 (\$ Millions)
- Figure 62. Middle East & Africa Gliclazide Sales Market Share by Country in 2023
- Figure 63. Middle East & Africa Gliclazide Revenue Market Share by Country in 2023
- Figure 64. Middle East & Africa Gliclazide Sales Market Share by Type (2019-2024)
- Figure 65. Middle East & Africa Gliclazide Sales Market Share by Application (2019-2024)
- Figure 66. Egypt Gliclazide Revenue Growth 2019-2024 (\$ Millions)
- Figure 67. South Africa Gliclazide Revenue Growth 2019-2024 (\$ Millions)
- Figure 68. Israel Gliclazide Revenue Growth 2019-2024 (\$ Millions)
- Figure 69. Turkey Gliclazide Revenue Growth 2019-2024 (\$ Millions)
- Figure 70. GCC Country Gliclazide Revenue Growth 2019-2024 (\$ Millions)
- Figure 71. Manufacturing Cost Structure Analysis of Gliclazide in 2023
- Figure 72. Manufacturing Process Analysis of Gliclazide
- Figure 73. Industry Chain Structure of Gliclazide



- Figure 74. Channels of Distribution
- Figure 75. Global Gliclazide Sales Market Forecast by Region (2025-2030)
- Figure 76. Global Gliclazide Revenue Market Share Forecast by Region (2025-2030)
- Figure 77. Global Gliclazide Sales Market Share Forecast by Type (2025-2030)
- Figure 78. Global Gliclazide Revenue Market Share Forecast by Type (2025-2030)
- Figure 79. Global Gliclazide Sales Market Share Forecast by Application (2025-2030)
- Figure 80. Global Gliclazide Revenue Market Share Forecast by Application (2025-2030)



I would like to order

Product name: Global Gliclazide Market Growth 2024-2030

Product link: https://marketpublishers.com/r/G61DAFF791AFEN.html

Price: US\$ 3,660.00 (Single User License / Electronic Delivery)

If you want to order Corporate License or Hard Copy, please, contact our Customer

Service:

info@marketpublishers.com

Payment

To pay by Credit Card (Visa, MasterCard, American Express, PayPal), please, click button on product page https://marketpublishers.com/r/G61DAFF791AFEN.html

To pay by Wire Transfer, please, fill in your contact details in the form below:

First name:		
Last name:		
Email:		
Company:		
Address:		
City:		
Zip code:		
Country:		
Tel:		
Fax:		
Your message:		
	**All fields are required	
	Custumer signature	

Please, note that by ordering from marketpublishers.com you are agreeing to our Terms & Conditions at https://marketpublishers.com/docs/terms.html

To place an order via fax simply print this form, fill in the information below and fax the completed form to +44 20 7900 3970