

# Global Glass Panel Heater Market Growth 2023-2029

https://marketpublishers.com/r/GD2737E27348EN.html

Date: December 2023

Pages: 112

Price: US\$ 3,660.00 (Single User License)

ID: GD2737E27348EN

# **Abstracts**

The report requires updating with new data and is sent in 48 hours after order is placed.

According to our LPI (LP Information) latest study, the global Glass Panel Heater market size was valued at US\$ million in 2022. With growing demand in downstream market, the Glass Panel Heater is forecast to a readjusted size of US\$ million by 2029 with a CAGR of % during review period.

The research report highlights the growth potential of the global Glass Panel Heater market. Glass Panel Heater are expected to show stable growth in the future market. However, product differentiation, reducing costs, and supply chain optimization remain crucial for the widespread adoption of Glass Panel Heater. Market players need to invest in research and development, forge strategic partnerships, and align their offerings with evolving consumer preferences to capitalize on the immense opportunities presented by the Glass Panel Heater market.

Glass panel heater is a type of electric heater that utilizes a glass panel to emit radiant heat, commonly used for indoor space heating.

#### Key Features:

The report on Glass Panel Heater market reflects various aspects and provide valuable insights into the industry.

Market Size and Growth: The research report provide an overview of the current size and growth of the Glass Panel Heater market. It may include historical data, market segmentation by Type (e.g., Wall-Mounted Type, Floor-Standing Type), and regional breakdowns.



Market Drivers and Challenges: The report can identify and analyse the factors driving the growth of the Glass Panel Heater market, such as government regulations, environmental concerns, technological advancements, and changing consumer preferences. It can also highlight the challenges faced by the industry, including infrastructure limitations, range anxiety, and high upfront costs.

Competitive Landscape: The research report provides analysis of the competitive landscape within the Glass Panel Heater market. It includes profiles of key players, their market share, strategies, and product offerings. The report can also highlight emerging players and their potential impact on the market.

Technological Developments: The research report can delve into the latest technological developments in the Glass Panel Heater industry. This include advancements in Glass Panel Heater technology, Glass Panel Heater new entrants, Glass Panel Heater new investment, and other innovations that are shaping the future of Glass Panel Heater.

Downstream Procumbent Preference: The report can shed light on customer procumbent behaviour and adoption trends in the Glass Panel Heater market. It includes factors influencing customer ' purchasing decisions, preferences for Glass Panel Heater product.

Government Policies and Incentives: The research report analyse the impact of government policies and incentives on the Glass Panel Heater market. This may include an assessment of regulatory frameworks, subsidies, tax incentives, and other measures aimed at promoting Glass Panel Heater market. The report also evaluates the effectiveness of these policies in driving market growth.

Environmental Impact and Sustainability: The research report assess the environmental impact and sustainability aspects of the Glass Panel Heater market.

Market Forecasts and Future Outlook: Based on the analysis conducted, the research report provide market forecasts and outlook for the Glass Panel Heater industry. This includes projections of market size, growth rates, regional trends, and predictions on technological advancements and policy developments.

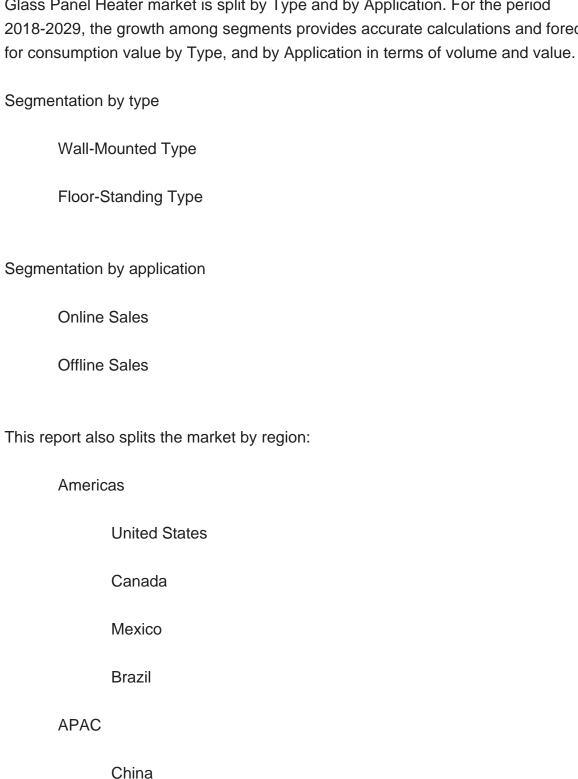
Recommendations and Opportunities: The report conclude with recommendations for industry stakeholders, policymakers, and investors. It highlights potential opportunities for market players to capitalize on emerging trends, overcome challenges, and



contribute to the growth and development of the Glass Panel Heater market.

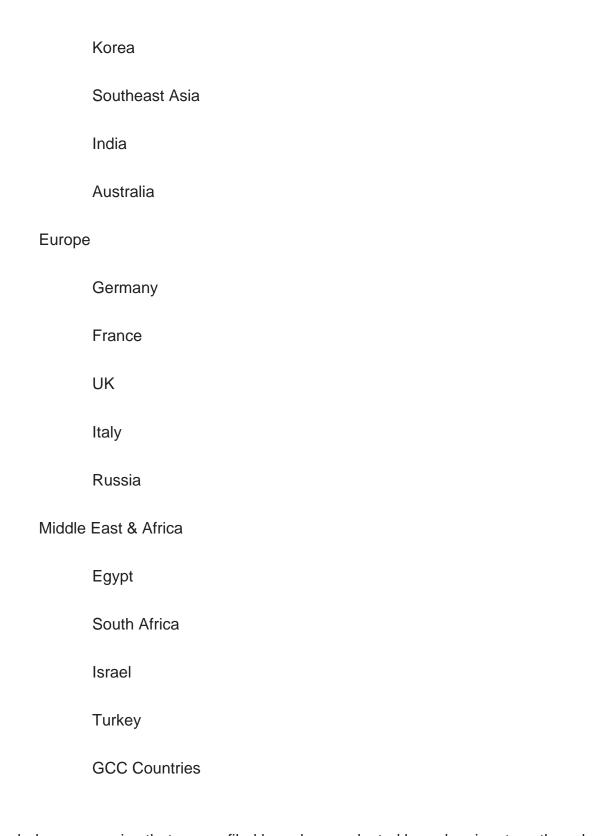
Market Segmentation:

Glass Panel Heater market is split by Type and by Application. For the period 2018-2029, the growth among segments provides accurate calculations and forecasts



Japan

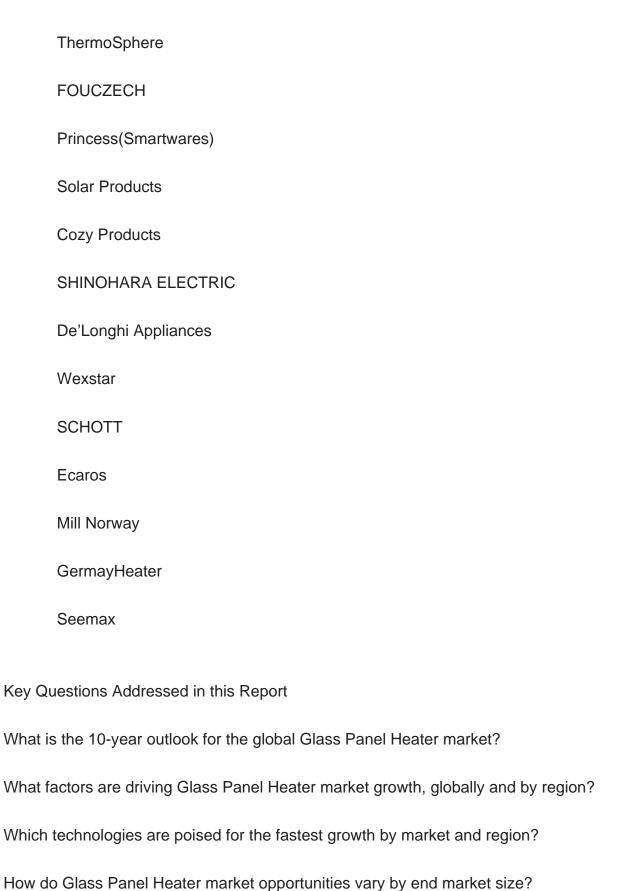




The below companies that are profiled have been selected based on inputs gathered from primary experts and analyzing the company's coverage, product portfolio, its market penetration.

**VASNER** 





Global Glass Panel Heater Market Growth 2023-2029

How does Glass Panel Heater break out type, application?



# **Contents**

#### 1 SCOPE OF THE REPORT

- 1.1 Market Introduction
- 1.2 Years Considered
- 1.3 Research Objectives
- 1.4 Market Research Methodology
- 1.5 Research Process and Data Source
- 1.6 Economic Indicators
- 1.7 Currency Considered
- 1.8 Market Estimation Caveats

#### 2 EXECUTIVE SUMMARY

- 2.1 World Market Overview
  - 2.1.1 Global Glass Panel Heater Annual Sales 2018-2029
- 2.1.2 World Current & Future Analysis for Glass Panel Heater by Geographic Region, 2018, 2022 & 2029
- 2.1.3 World Current & Future Analysis for Glass Panel Heater by Country/Region, 2018, 2022 & 2029
- 2.2 Glass Panel Heater Segment by Type
  - 2.2.1 Wall-Mounted Type
  - 2.2.2 Floor-Standing Type
- 2.3 Glass Panel Heater Sales by Type
  - 2.3.1 Global Glass Panel Heater Sales Market Share by Type (2018-2023)
  - 2.3.2 Global Glass Panel Heater Revenue and Market Share by Type (2018-2023)
  - 2.3.3 Global Glass Panel Heater Sale Price by Type (2018-2023)
- 2.4 Glass Panel Heater Segment by Application
  - 2.4.1 Online Sales
  - 2.4.2 Offline Sales
- 2.5 Glass Panel Heater Sales by Application
  - 2.5.1 Global Glass Panel Heater Sale Market Share by Application (2018-2023)
- 2.5.2 Global Glass Panel Heater Revenue and Market Share by Application (2018-2023)
  - 2.5.3 Global Glass Panel Heater Sale Price by Application (2018-2023)

#### **3 GLOBAL GLASS PANEL HEATER BY COMPANY**



- 3.1 Global Glass Panel Heater Breakdown Data by Company
  - 3.1.1 Global Glass Panel Heater Annual Sales by Company (2018-2023)
  - 3.1.2 Global Glass Panel Heater Sales Market Share by Company (2018-2023)
- 3.2 Global Glass Panel Heater Annual Revenue by Company (2018-2023)
- 3.2.1 Global Glass Panel Heater Revenue by Company (2018-2023)
- 3.2.2 Global Glass Panel Heater Revenue Market Share by Company (2018-2023)
- 3.3 Global Glass Panel Heater Sale Price by Company
- 3.4 Key Manufacturers Glass Panel Heater Producing Area Distribution, Sales Area, Product Type
  - 3.4.1 Key Manufacturers Glass Panel Heater Product Location Distribution
- 3.4.2 Players Glass Panel Heater Products Offered
- 3.5 Market Concentration Rate Analysis
  - 3.5.1 Competition Landscape Analysis
  - 3.5.2 Concentration Ratio (CR3, CR5 and CR10) & (2018-2023)
- 3.6 New Products and Potential Entrants
- 3.7 Mergers & Acquisitions, Expansion

# 4 WORLD HISTORIC REVIEW FOR GLASS PANEL HEATER BY GEOGRAPHIC REGION

- 4.1 World Historic Glass Panel Heater Market Size by Geographic Region (2018-2023)
- 4.1.1 Global Glass Panel Heater Annual Sales by Geographic Region (2018-2023)
- 4.1.2 Global Glass Panel Heater Annual Revenue by Geographic Region (2018-2023)
- 4.2 World Historic Glass Panel Heater Market Size by Country/Region (2018-2023)
  - 4.2.1 Global Glass Panel Heater Annual Sales by Country/Region (2018-2023)
  - 4.2.2 Global Glass Panel Heater Annual Revenue by Country/Region (2018-2023)
- 4.3 Americas Glass Panel Heater Sales Growth
- 4.4 APAC Glass Panel Heater Sales Growth
- 4.5 Europe Glass Panel Heater Sales Growth
- 4.6 Middle East & Africa Glass Panel Heater Sales Growth

#### **5 AMERICAS**

- 5.1 Americas Glass Panel Heater Sales by Country
  - 5.1.1 Americas Glass Panel Heater Sales by Country (2018-2023)
  - 5.1.2 Americas Glass Panel Heater Revenue by Country (2018-2023)
- 5.2 Americas Glass Panel Heater Sales by Type
- 5.3 Americas Glass Panel Heater Sales by Application
- 5.4 United States



- 5.5 Canada
- 5.6 Mexico
- 5.7 Brazil

#### 6 APAC

- 6.1 APAC Glass Panel Heater Sales by Region
  - 6.1.1 APAC Glass Panel Heater Sales by Region (2018-2023)
  - 6.1.2 APAC Glass Panel Heater Revenue by Region (2018-2023)
- 6.2 APAC Glass Panel Heater Sales by Type
- 6.3 APAC Glass Panel Heater Sales by Application
- 6.4 China
- 6.5 Japan
- 6.6 South Korea
- 6.7 Southeast Asia
- 6.8 India
- 6.9 Australia
- 6.10 China Taiwan

#### **7 EUROPE**

- 7.1 Europe Glass Panel Heater by Country
  - 7.1.1 Europe Glass Panel Heater Sales by Country (2018-2023)
  - 7.1.2 Europe Glass Panel Heater Revenue by Country (2018-2023)
- 7.2 Europe Glass Panel Heater Sales by Type
- 7.3 Europe Glass Panel Heater Sales by Application
- 7.4 Germany
- 7.5 France
- 7.6 UK
- 7.7 Italy
- 7.8 Russia

#### **8 MIDDLE EAST & AFRICA**

- 8.1 Middle East & Africa Glass Panel Heater by Country
- 8.1.1 Middle East & Africa Glass Panel Heater Sales by Country (2018-2023)
- 8.1.2 Middle East & Africa Glass Panel Heater Revenue by Country (2018-2023)
- 8.2 Middle East & Africa Glass Panel Heater Sales by Type
- 8.3 Middle East & Africa Glass Panel Heater Sales by Application



- 8.4 Egypt
- 8.5 South Africa
- 8.6 Israel
- 8.7 Turkey
- 8.8 GCC Countries

### 9 MARKET DRIVERS, CHALLENGES AND TRENDS

- 9.1 Market Drivers & Growth Opportunities
- 9.2 Market Challenges & Risks
- 9.3 Industry Trends

#### 10 MANUFACTURING COST STRUCTURE ANALYSIS

- 10.1 Raw Material and Suppliers
- 10.2 Manufacturing Cost Structure Analysis of Glass Panel Heater
- 10.3 Manufacturing Process Analysis of Glass Panel Heater
- 10.4 Industry Chain Structure of Glass Panel Heater

#### 11 MARKETING, DISTRIBUTORS AND CUSTOMER

- 11.1 Sales Channel
  - 11.1.1 Direct Channels
- 11.1.2 Indirect Channels
- 11.2 Glass Panel Heater Distributors
- 11.3 Glass Panel Heater Customer

# 12 WORLD FORECAST REVIEW FOR GLASS PANEL HEATER BY GEOGRAPHIC REGION

- 12.1 Global Glass Panel Heater Market Size Forecast by Region
  - 12.1.1 Global Glass Panel Heater Forecast by Region (2024-2029)
  - 12.1.2 Global Glass Panel Heater Annual Revenue Forecast by Region (2024-2029)
- 12.2 Americas Forecast by Country
- 12.3 APAC Forecast by Region
- 12.4 Europe Forecast by Country
- 12.5 Middle East & Africa Forecast by Country
- 12.6 Global Glass Panel Heater Forecast by Type
- 12.7 Global Glass Panel Heater Forecast by Application



#### 13 KEY PLAYERS ANALYSIS

- 13.1 VASNER
  - 13.1.1 VASNER Company Information
  - 13.1.2 VASNER Glass Panel Heater Product Portfolios and Specifications
- 13.1.3 VASNER Glass Panel Heater Sales, Revenue, Price and Gross Margin (2018-2023)
  - 13.1.4 VASNER Main Business Overview
  - 13.1.5 VASNER Latest Developments
- 13.2 ThermoSphere
  - 13.2.1 ThermoSphere Company Information
  - 13.2.2 ThermoSphere Glass Panel Heater Product Portfolios and Specifications
- 13.2.3 ThermoSphere Glass Panel Heater Sales, Revenue, Price and Gross Margin (2018-2023)
- 13.2.4 ThermoSphere Main Business Overview
- 13.2.5 ThermoSphere Latest Developments
- 13.3 FOUCZECH
  - 13.3.1 FOUCZECH Company Information
  - 13.3.2 FOUCZECH Glass Panel Heater Product Portfolios and Specifications
- 13.3.3 FOUCZECH Glass Panel Heater Sales, Revenue, Price and Gross Margin (2018-2023)
  - 13.3.4 FOUCZECH Main Business Overview
  - 13.3.5 FOUCZECH Latest Developments
- 13.4 Princess(Smartwares)
  - 13.4.1 Princess(Smartwares) Company Information
  - 13.4.2 Princess(Smartwares) Glass Panel Heater Product Portfolios and Specifications
- 13.4.3 Princess(Smartwares) Glass Panel Heater Sales, Revenue, Price and Gross Margin (2018-2023)
  - 13.4.4 Princess(Smartwares) Main Business Overview
  - 13.4.5 Princess(Smartwares) Latest Developments
- 13.5 Solar Products
  - 13.5.1 Solar Products Company Information
  - 13.5.2 Solar Products Glass Panel Heater Product Portfolios and Specifications
- 13.5.3 Solar Products Glass Panel Heater Sales, Revenue, Price and Gross Margin (2018-2023)
  - 13.5.4 Solar Products Main Business Overview
  - 13.5.5 Solar Products Latest Developments
- 13.6 Cozy Products



- 13.6.1 Cozy Products Company Information
- 13.6.2 Cozy Products Glass Panel Heater Product Portfolios and Specifications
- 13.6.3 Cozy Products Glass Panel Heater Sales, Revenue, Price and Gross Margin (2018-2023)
  - 13.6.4 Cozy Products Main Business Overview
  - 13.6.5 Cozy Products Latest Developments
- 13.7 SHINOHARA ELECTRIC
  - 13.7.1 SHINOHARA ELECTRIC Company Information
- 13.7.2 SHINOHARA ELECTRIC Glass Panel Heater Product Portfolios and Specifications
- 13.7.3 SHINOHARA ELECTRIC Glass Panel Heater Sales, Revenue, Price and Gross Margin (2018-2023)
  - 13.7.4 SHINOHARA ELECTRIC Main Business Overview
  - 13.7.5 SHINOHARA ELECTRIC Latest Developments
- 13.8 De'Longhi Appliances
  - 13.8.1 De'Longhi Appliances Company Information
- 13.8.2 De'Longhi Appliances Glass Panel Heater Product Portfolios and Specifications
- 13.8.3 De'Longhi Appliances Glass Panel Heater Sales, Revenue, Price and Gross Margin (2018-2023)
  - 13.8.4 De'Longhi Appliances Main Business Overview
  - 13.8.5 De'Longhi Appliances Latest Developments
- 13.9 Wexstar
  - 13.9.1 Wexstar Company Information
  - 13.9.2 Wexstar Glass Panel Heater Product Portfolios and Specifications
- 13.9.3 Wexstar Glass Panel Heater Sales, Revenue, Price and Gross Margin (2018-2023)
  - 13.9.4 Wexstar Main Business Overview
  - 13.9.5 Wexstar Latest Developments
- 13.10 SCHOTT
  - 13.10.1 SCHOTT Company Information
  - 13.10.2 SCHOTT Glass Panel Heater Product Portfolios and Specifications
- 13.10.3 SCHOTT Glass Panel Heater Sales, Revenue, Price and Gross Margin (2018-2023)
  - 13.10.4 SCHOTT Main Business Overview
  - 13.10.5 SCHOTT Latest Developments
- 13.11 Ecaros
  - 13.11.1 Ecaros Company Information
  - 13.11.2 Ecaros Glass Panel Heater Product Portfolios and Specifications



- 13.11.3 Ecaros Glass Panel Heater Sales, Revenue, Price and Gross Margin (2018-2023)
  - 13.11.4 Ecaros Main Business Overview
  - 13.11.5 Ecaros Latest Developments
- 13.12 Mill Norway
  - 13.12.1 Mill Norway Company Information
- 13.12.2 Mill Norway Glass Panel Heater Product Portfolios and Specifications
- 13.12.3 Mill Norway Glass Panel Heater Sales, Revenue, Price and Gross Margin (2018-2023)
  - 13.12.4 Mill Norway Main Business Overview
  - 13.12.5 Mill Norway Latest Developments
- 13.13 GermayHeater
  - 13.13.1 GermayHeater Company Information
  - 13.13.2 GermayHeater Glass Panel Heater Product Portfolios and Specifications
- 13.13.3 GermayHeater Glass Panel Heater Sales, Revenue, Price and Gross Margin (2018-2023)
  - 13.13.4 GermayHeater Main Business Overview
  - 13.13.5 GermayHeater Latest Developments
- 13.14 Seemax
- 13.14.1 Seemax Company Information
- 13.14.2 Seemax Glass Panel Heater Product Portfolios and Specifications
- 13.14.3 Seemax Glass Panel Heater Sales, Revenue, Price and Gross Margin (2018-2023)
  - 13.14.4 Seemax Main Business Overview
  - 13.14.5 Seemax Latest Developments

#### 14 RESEARCH FINDINGS AND CONCLUSION



# **List Of Tables**

#### LIST OF TABLES

- Table 1. Glass Panel Heater Annual Sales CAGR by Geographic Region (2018, 2022 &
- 2029) & (\$ millions)
- Table 2. Glass Panel Heater Annual Sales CAGR by Country/Region (2018, 2022 &
- 2029) & (\$ millions)
- Table 3. Major Players of Wall-Mounted Type
- Table 4. Major Players of Floor-Standing Type
- Table 5. Global Glass Panel Heater Sales by Type (2018-2023) & (K Units)
- Table 6. Global Glass Panel Heater Sales Market Share by Type (2018-2023)
- Table 7. Global Glass Panel Heater Revenue by Type (2018-2023) & (\$ million)
- Table 8. Global Glass Panel Heater Revenue Market Share by Type (2018-2023)
- Table 9. Global Glass Panel Heater Sale Price by Type (2018-2023) & (US\$/Unit)
- Table 10. Global Glass Panel Heater Sales by Application (2018-2023) & (K Units)
- Table 11. Global Glass Panel Heater Sales Market Share by Application (2018-2023)
- Table 12. Global Glass Panel Heater Revenue by Application (2018-2023)
- Table 13. Global Glass Panel Heater Revenue Market Share by Application (2018-2023)
- Table 14. Global Glass Panel Heater Sale Price by Application (2018-2023) & (US\$/Unit)
- Table 15. Global Glass Panel Heater Sales by Company (2018-2023) & (K Units)
- Table 16. Global Glass Panel Heater Sales Market Share by Company (2018-2023)
- Table 17. Global Glass Panel Heater Revenue by Company (2018-2023) (\$ Millions)
- Table 18. Global Glass Panel Heater Revenue Market Share by Company (2018-2023)
- Table 19. Global Glass Panel Heater Sale Price by Company (2018-2023) & (US\$/Unit)
- Table 20. Key Manufacturers Glass Panel Heater Producing Area Distribution and Sales Area
- Table 21. Players Glass Panel Heater Products Offered
- Table 22. Glass Panel Heater Concentration Ratio (CR3, CR5 and CR10) & (2018-2023)
- Table 23. New Products and Potential Entrants
- Table 24. Mergers & Acquisitions, Expansion
- Table 25. Global Glass Panel Heater Sales by Geographic Region (2018-2023) & (K Units)
- Table 26. Global Glass Panel Heater Sales Market Share Geographic Region (2018-2023)
- Table 27. Global Glass Panel Heater Revenue by Geographic Region (2018-2023) & (\$



### millions)

- Table 28. Global Glass Panel Heater Revenue Market Share by Geographic Region (2018-2023)
- Table 29. Global Glass Panel Heater Sales by Country/Region (2018-2023) & (K Units)
- Table 30. Global Glass Panel Heater Sales Market Share by Country/Region (2018-2023)
- Table 31. Global Glass Panel Heater Revenue by Country/Region (2018-2023) & (\$ millions)
- Table 32. Global Glass Panel Heater Revenue Market Share by Country/Region (2018-2023)
- Table 33. Americas Glass Panel Heater Sales by Country (2018-2023) & (K Units)
- Table 34. Americas Glass Panel Heater Sales Market Share by Country (2018-2023)
- Table 35. Americas Glass Panel Heater Revenue by Country (2018-2023) & (\$ Millions)
- Table 36. Americas Glass Panel Heater Revenue Market Share by Country (2018-2023)
- Table 37. Americas Glass Panel Heater Sales by Type (2018-2023) & (K Units)
- Table 38. Americas Glass Panel Heater Sales by Application (2018-2023) & (K Units)
- Table 39. APAC Glass Panel Heater Sales by Region (2018-2023) & (K Units)
- Table 40. APAC Glass Panel Heater Sales Market Share by Region (2018-2023)
- Table 41. APAC Glass Panel Heater Revenue by Region (2018-2023) & (\$ Millions)
- Table 42. APAC Glass Panel Heater Revenue Market Share by Region (2018-2023)
- Table 43. APAC Glass Panel Heater Sales by Type (2018-2023) & (K Units)
- Table 44. APAC Glass Panel Heater Sales by Application (2018-2023) & (K Units)
- Table 45. Europe Glass Panel Heater Sales by Country (2018-2023) & (K Units)
- Table 46. Europe Glass Panel Heater Sales Market Share by Country (2018-2023)
- Table 47. Europe Glass Panel Heater Revenue by Country (2018-2023) & (\$ Millions)
- Table 48. Europe Glass Panel Heater Revenue Market Share by Country (2018-2023)
- Table 49. Europe Glass Panel Heater Sales by Type (2018-2023) & (K Units)
- Table 50. Europe Glass Panel Heater Sales by Application (2018-2023) & (K Units)
- Table 51. Middle East & Africa Glass Panel Heater Sales by Country (2018-2023) & (K Units)
- Table 52. Middle East & Africa Glass Panel Heater Sales Market Share by Country (2018-2023)
- Table 53. Middle East & Africa Glass Panel Heater Revenue by Country (2018-2023) & (\$ Millions)
- Table 54. Middle East & Africa Glass Panel Heater Revenue Market Share by Country (2018-2023)
- Table 55. Middle East & Africa Glass Panel Heater Sales by Type (2018-2023) & (K Units)
- Table 56. Middle East & Africa Glass Panel Heater Sales by Application (2018-2023) &



# (K Units)

- Table 57. Key Market Drivers & Growth Opportunities of Glass Panel Heater
- Table 58. Key Market Challenges & Risks of Glass Panel Heater
- Table 59. Key Industry Trends of Glass Panel Heater
- Table 60. Glass Panel Heater Raw Material
- Table 61. Key Suppliers of Raw Materials
- Table 62. Glass Panel Heater Distributors List
- Table 63. Glass Panel Heater Customer List
- Table 64. Global Glass Panel Heater Sales Forecast by Region (2024-2029) & (K Units)
- Table 65. Global Glass Panel Heater Revenue Forecast by Region (2024-2029) & (\$ millions)
- Table 66. Americas Glass Panel Heater Sales Forecast by Country (2024-2029) & (K Units)
- Table 67. Americas Glass Panel Heater Revenue Forecast by Country (2024-2029) & (\$ millions)
- Table 68. APAC Glass Panel Heater Sales Forecast by Region (2024-2029) & (K Units)
- Table 69. APAC Glass Panel Heater Revenue Forecast by Region (2024-2029) & (\$ millions)
- Table 70. Europe Glass Panel Heater Sales Forecast by Country (2024-2029) & (K Units)
- Table 71. Europe Glass Panel Heater Revenue Forecast by Country (2024-2029) & (\$ millions)
- Table 72. Middle East & Africa Glass Panel Heater Sales Forecast by Country (2024-2029) & (K Units)
- Table 73. Middle East & Africa Glass Panel Heater Revenue Forecast by Country (2024-2029) & (\$ millions)
- Table 74. Global Glass Panel Heater Sales Forecast by Type (2024-2029) & (K Units)
- Table 75. Global Glass Panel Heater Revenue Forecast by Type (2024-2029) & (\$ Millions)
- Table 76. Global Glass Panel Heater Sales Forecast by Application (2024-2029) & (K Units)
- Table 77. Global Glass Panel Heater Revenue Forecast by Application (2024-2029) & (\$ Millions)
- Table 78. VASNER Basic Information, Glass Panel Heater Manufacturing Base, Sales Area and Its Competitors
- Table 79. VASNER Glass Panel Heater Product Portfolios and Specifications
- Table 80. VASNER Glass Panel Heater Sales (K Units), Revenue (\$ Million), Price (US\$/Unit) and Gross Margin (2018-2023)
- Table 81. VASNER Main Business



Table 82. VASNER Latest Developments

Table 83. ThermoSphere Basic Information, Glass Panel Heater Manufacturing Base,

Sales Area and Its Competitors

Table 84. ThermoSphere Glass Panel Heater Product Portfolios and Specifications

Table 85. ThermoSphere Glass Panel Heater Sales (K Units), Revenue (\$ Million),

Price (US\$/Unit) and Gross Margin (2018-2023)

Table 86. ThermoSphere Main Business

Table 87. ThermoSphere Latest Developments

Table 88. FOUCZECH Basic Information, Glass Panel Heater Manufacturing Base,

Sales Area and Its Competitors

Table 89. FOUCZECH Glass Panel Heater Product Portfolios and Specifications

Table 90. FOUCZECH Glass Panel Heater Sales (K Units), Revenue (\$ Million), Price

(US\$/Unit) and Gross Margin (2018-2023)

Table 91. FOUCZECH Main Business

Table 92. FOUCZECH Latest Developments

Table 93. Princess(Smartwares) Basic Information, Glass Panel Heater Manufacturing

Base, Sales Area and Its Competitors

Table 94. Princess(Smartwares) Glass Panel Heater Product Portfolios and

Specifications

Table 95. Princess(Smartwares) Glass Panel Heater Sales (K Units), Revenue (\$

Million), Price (US\$/Unit) and Gross Margin (2018-2023)

Table 96. Princess(Smartwares) Main Business

Table 97. Princess(Smartwares) Latest Developments

Table 98. Solar Products Basic Information, Glass Panel Heater Manufacturing Base,

Sales Area and Its Competitors

Table 99. Solar Products Glass Panel Heater Product Portfolios and Specifications

Table 100. Solar Products Glass Panel Heater Sales (K Units), Revenue (\$ Million),

Price (US\$/Unit) and Gross Margin (2018-2023)

Table 101. Solar Products Main Business

Table 102. Solar Products Latest Developments

Table 103. Cozy Products Basic Information, Glass Panel Heater Manufacturing Base,

Sales Area and Its Competitors

Table 104. Cozy Products Glass Panel Heater Product Portfolios and Specifications

Table 105. Cozy Products Glass Panel Heater Sales (K Units), Revenue (\$ Million),

Price (US\$/Unit) and Gross Margin (2018-2023)

Table 106. Cozy Products Main Business

Table 107. Cozy Products Latest Developments

Table 108. SHINOHARA ELECTRIC Basic Information, Glass Panel Heater

Manufacturing Base, Sales Area and Its Competitors



Table 109. SHINOHARA ELECTRIC Glass Panel Heater Product Portfolios and Specifications

Table 110. SHINOHARA ELECTRIC Glass Panel Heater Sales (K Units), Revenue (\$ Million), Price (US\$/Unit) and Gross Margin (2018-2023)

Table 111. SHINOHARA ELECTRIC Main Business

Table 112. SHINOHARA ELECTRIC Latest Developments

Table 113. De'Longhi Appliances Basic Information, Glass Panel Heater Manufacturing Base, Sales Area and Its Competitors

Table 114. De'Longhi Appliances Glass Panel Heater Product Portfolios and Specifications

Table 115. De'Longhi Appliances Glass Panel Heater Sales (K Units), Revenue (\$ Million), Price (US\$/Unit) and Gross Margin (2018-2023)

Table 116. De'Longhi Appliances Main Business

Table 117. De'Longhi Appliances Latest Developments

Table 118. Wexstar Basic Information, Glass Panel Heater Manufacturing Base, Sales Area and Its Competitors

Table 119. Wexstar Glass Panel Heater Product Portfolios and Specifications

Table 120. Wexstar Glass Panel Heater Sales (K Units), Revenue (\$ Million), Price (US\$/Unit) and Gross Margin (2018-2023)

Table 121. Wexstar Main Business

Table 122. Wexstar Latest Developments

Table 123. SCHOTT Basic Information, Glass Panel Heater Manufacturing Base, Sales Area and Its Competitors

Table 124. SCHOTT Glass Panel Heater Product Portfolios and Specifications

Table 125. SCHOTT Glass Panel Heater Sales (K Units), Revenue (\$ Million), Price (US\$/Unit) and Gross Margin (2018-2023)

Table 126. SCHOTT Main Business

Table 127. SCHOTT Latest Developments

Table 128. Ecaros Basic Information, Glass Panel Heater Manufacturing Base, Sales Area and Its Competitors

Table 129. Ecaros Glass Panel Heater Product Portfolios and Specifications

Table 130. Ecaros Glass Panel Heater Sales (K Units), Revenue (\$ Million), Price (US\$/Unit) and Gross Margin (2018-2023)

Table 131. Ecaros Main Business

Table 132. Ecaros Latest Developments

Table 133. Mill Norway Basic Information, Glass Panel Heater Manufacturing Base,

Sales Area and Its Competitors

Table 134. Mill Norway Glass Panel Heater Product Portfolios and Specifications

Table 135. Mill Norway Glass Panel Heater Sales (K Units), Revenue (\$ Million), Price



(US\$/Unit) and Gross Margin (2018-2023)

Table 136. Mill Norway Main Business

Table 137. Mill Norway Latest Developments

Table 138. GermayHeater Basic Information, Glass Panel Heater Manufacturing Base,

Sales Area and Its Competitors

Table 139. GermayHeater Glass Panel Heater Product Portfolios and Specifications

Table 140. GermayHeater Glass Panel Heater Sales (K Units), Revenue (\$ Million),

Price (US\$/Unit) and Gross Margin (2018-2023)

Table 141. GermayHeater Main Business

Table 142. GermayHeater Latest Developments

Table 143. Seemax Basic Information, Glass Panel Heater Manufacturing Base, Sales

Area and Its Competitors

Table 144. Seemax Glass Panel Heater Product Portfolios and Specifications

Table 145. Seemax Glass Panel Heater Sales (K Units), Revenue (\$ Million), Price

(US\$/Unit) and Gross Margin (2018-2023)

Table 146. Seemax Main Business

Table 147. Seemax Latest Developments



# **List Of Figures**

#### LIST OF FIGURES

- Figure 1. Picture of Glass Panel Heater
- Figure 2. Glass Panel Heater Report Years Considered
- Figure 3. Research Objectives
- Figure 4. Research Methodology
- Figure 5. Research Process and Data Source
- Figure 6. Global Glass Panel Heater Sales Growth Rate 2018-2029 (K Units)
- Figure 7. Global Glass Panel Heater Revenue Growth Rate 2018-2029 (\$ Millions)
- Figure 8. Glass Panel Heater Sales by Region (2018, 2022 & 2029) & (\$ Millions)
- Figure 9. Product Picture of Wall-Mounted Type
- Figure 10. Product Picture of Floor-Standing Type
- Figure 11. Global Glass Panel Heater Sales Market Share by Type in 2022
- Figure 12. Global Glass Panel Heater Revenue Market Share by Type (2018-2023)
- Figure 13. Glass Panel Heater Consumed in Online Sales
- Figure 14. Global Glass Panel Heater Market: Online Sales (2018-2023) & (K Units)
- Figure 15. Glass Panel Heater Consumed in Offline Sales
- Figure 16. Global Glass Panel Heater Market: Offline Sales (2018-2023) & (K Units)
- Figure 17. Global Glass Panel Heater Sales Market Share by Application (2022)
- Figure 18. Global Glass Panel Heater Revenue Market Share by Application in 2022
- Figure 19. Glass Panel Heater Sales Market by Company in 2022 (K Units)
- Figure 20. Global Glass Panel Heater Sales Market Share by Company in 2022
- Figure 21. Glass Panel Heater Revenue Market by Company in 2022 (\$ Million)
- Figure 22. Global Glass Panel Heater Revenue Market Share by Company in 2022
- Figure 23. Global Glass Panel Heater Sales Market Share by Geographic Region (2018-2023)
- Figure 24. Global Glass Panel Heater Revenue Market Share by Geographic Region in 2022
- Figure 25. Americas Glass Panel Heater Sales 2018-2023 (K Units)
- Figure 26. Americas Glass Panel Heater Revenue 2018-2023 (\$ Millions)
- Figure 27. APAC Glass Panel Heater Sales 2018-2023 (K Units)
- Figure 28. APAC Glass Panel Heater Revenue 2018-2023 (\$ Millions)
- Figure 29. Europe Glass Panel Heater Sales 2018-2023 (K Units)
- Figure 30. Europe Glass Panel Heater Revenue 2018-2023 (\$ Millions)
- Figure 31. Middle East & Africa Glass Panel Heater Sales 2018-2023 (K Units)
- Figure 32. Middle East & Africa Glass Panel Heater Revenue 2018-2023 (\$ Millions)
- Figure 33. Americas Glass Panel Heater Sales Market Share by Country in 2022



- Figure 34. Americas Glass Panel Heater Revenue Market Share by Country in 2022
- Figure 35. Americas Glass Panel Heater Sales Market Share by Type (2018-2023)
- Figure 36. Americas Glass Panel Heater Sales Market Share by Application (2018-2023)
- Figure 37. United States Glass Panel Heater Revenue Growth 2018-2023 (\$ Millions)
- Figure 38. Canada Glass Panel Heater Revenue Growth 2018-2023 (\$ Millions)
- Figure 39. Mexico Glass Panel Heater Revenue Growth 2018-2023 (\$ Millions)
- Figure 40. Brazil Glass Panel Heater Revenue Growth 2018-2023 (\$ Millions)
- Figure 41. APAC Glass Panel Heater Sales Market Share by Region in 2022
- Figure 42. APAC Glass Panel Heater Revenue Market Share by Regions in 2022
- Figure 43. APAC Glass Panel Heater Sales Market Share by Type (2018-2023)
- Figure 44. APAC Glass Panel Heater Sales Market Share by Application (2018-2023)
- Figure 45. China Glass Panel Heater Revenue Growth 2018-2023 (\$ Millions)
- Figure 46. Japan Glass Panel Heater Revenue Growth 2018-2023 (\$ Millions)
- Figure 47. South Korea Glass Panel Heater Revenue Growth 2018-2023 (\$ Millions)
- Figure 48. Southeast Asia Glass Panel Heater Revenue Growth 2018-2023 (\$ Millions)
- Figure 49. India Glass Panel Heater Revenue Growth 2018-2023 (\$ Millions)
- Figure 50. Australia Glass Panel Heater Revenue Growth 2018-2023 (\$ Millions)
- Figure 51. China Taiwan Glass Panel Heater Revenue Growth 2018-2023 (\$ Millions)
- Figure 52. Europe Glass Panel Heater Sales Market Share by Country in 2022
- Figure 53. Europe Glass Panel Heater Revenue Market Share by Country in 2022
- Figure 54. Europe Glass Panel Heater Sales Market Share by Type (2018-2023)
- Figure 55. Europe Glass Panel Heater Sales Market Share by Application (2018-2023)
- Figure 56. Germany Glass Panel Heater Revenue Growth 2018-2023 (\$ Millions)
- Figure 57. France Glass Panel Heater Revenue Growth 2018-2023 (\$ Millions)
- Figure 58. UK Glass Panel Heater Revenue Growth 2018-2023 (\$ Millions)
- Figure 59. Italy Glass Panel Heater Revenue Growth 2018-2023 (\$ Millions)
- Figure 60. Russia Glass Panel Heater Revenue Growth 2018-2023 (\$ Millions)
- Figure 61. Middle East & Africa Glass Panel Heater Sales Market Share by Country in 2022
- Figure 62. Middle East & Africa Glass Panel Heater Revenue Market Share by Country in 2022
- Figure 63. Middle East & Africa Glass Panel Heater Sales Market Share by Type (2018-2023)
- Figure 64. Middle East & Africa Glass Panel Heater Sales Market Share by Application (2018-2023)
- Figure 65. Egypt Glass Panel Heater Revenue Growth 2018-2023 (\$ Millions)
- Figure 66. South Africa Glass Panel Heater Revenue Growth 2018-2023 (\$ Millions)
- Figure 67. Israel Glass Panel Heater Revenue Growth 2018-2023 (\$ Millions)



- Figure 68. Turkey Glass Panel Heater Revenue Growth 2018-2023 (\$ Millions)
- Figure 69. GCC Country Glass Panel Heater Revenue Growth 2018-2023 (\$ Millions)
- Figure 70. Manufacturing Cost Structure Analysis of Glass Panel Heater in 2022
- Figure 71. Manufacturing Process Analysis of Glass Panel Heater
- Figure 72. Industry Chain Structure of Glass Panel Heater
- Figure 73. Channels of Distribution
- Figure 74. Global Glass Panel Heater Sales Market Forecast by Region (2024-2029)
- Figure 75. Global Glass Panel Heater Revenue Market Share Forecast by Region (2024-2029)
- Figure 76. Global Glass Panel Heater Sales Market Share Forecast by Type (2024-2029)
- Figure 77. Global Glass Panel Heater Revenue Market Share Forecast by Type (2024-2029)
- Figure 78. Global Glass Panel Heater Sales Market Share Forecast by Application (2024-2029)
- Figure 79. Global Glass Panel Heater Revenue Market Share Forecast by Application (2024-2029)



#### I would like to order

Product name: Global Glass Panel Heater Market Growth 2023-2029

Product link: <a href="https://marketpublishers.com/r/GD2737E27348EN.html">https://marketpublishers.com/r/GD2737E27348EN.html</a>

Price: US\$ 3,660.00 (Single User License / Electronic Delivery)

If you want to order Corporate License or Hard Copy, please, contact our Customer

Service:

info@marketpublishers.com

# **Payment**

To pay by Credit Card (Visa, MasterCard, American Express, PayPal), please, click button on product page <a href="https://marketpublishers.com/r/GD2737E27348EN.html">https://marketpublishers.com/r/GD2737E27348EN.html</a>

To pay by Wire Transfer, please, fill in your contact details in the form below:

First name:	
Last name:	
Email:	
Company:	
Address:	
City:	
Zip code:	
Country:	
Tel:	
Fax:	
Your message:	
	**All fields are required
	Custumer signature

Please, note that by ordering from marketpublishers.com you are agreeing to our Terms & Conditions at <a href="https://marketpublishers.com/docs/terms.html">https://marketpublishers.com/docs/terms.html</a>

To place an order via fax simply print this form, fill in the information below and fax the completed form to +44 20 7900 3970