

# Global Glass-Lined Chip Heat Exchanger Market Growth 2023-2029

https://marketpublishers.com/r/GE3D74FEAA5AEN.html

Date: November 2023

Pages: 116

Price: US\$ 3,660.00 (Single User License)

ID: GE3D74FEAA5AEN

# **Abstracts**

The report requires updating with new data and is sent in 48 hours after order is placed.

According to our LPI (LP Information) latest study, the global Glass-Lined Chip Heat Exchanger market size was valued at US\$ million in 2022. With growing demand in downstream market, the Glass-Lined Chip Heat Exchanger is forecast to a readjusted size of US\$ million by 2029 with a CAGR of % during review period.

The research report highlights the growth potential of the global Glass-Lined Chip Heat Exchanger market. Glass-Lined Chip Heat Exchanger are expected to show stable growth in the future market. However, product differentiation, reducing costs, and supply chain optimization remain crucial for the widespread adoption of Glass-Lined Chip Heat Exchanger. Market players need to invest in research and development, forge strategic partnerships, and align their offerings with evolving consumer preferences to capitalize on the immense opportunities presented by the Glass-Lined Chip Heat Exchanger market.

#### Key Features:

The report on Glass-Lined Chip Heat Exchanger market reflects various aspects and provide valuable insights into the industry.

Market Size and Growth: The research report provide an overview of the current size and growth of the Glass-Lined Chip Heat Exchanger market. It may include historical data, market segmentation by Type (e.g., Interwall Type, Heat Storage Type), and regional breakdowns.



Market Drivers and Challenges: The report can identify and analyse the factors driving the growth of the Glass-Lined Chip Heat Exchanger market, such as government regulations, environmental concerns, technological advancements, and changing consumer preferences. It can also highlight the challenges faced by the industry, including infrastructure limitations, range anxiety, and high upfront costs.

Competitive Landscape: The research report provides analysis of the competitive landscape within the Glass-Lined Chip Heat Exchanger market. It includes profiles of key players, their market share, strategies, and product offerings. The report can also highlight emerging players and their potential impact on the market.

Technological Developments: The research report can delve into the latest technological developments in the Glass-Lined Chip Heat Exchanger industry. This include advancements in Glass-Lined Chip Heat Exchanger technology, Glass-Lined Chip Heat Exchanger new entrants, Glass-Lined Chip Heat Exchanger new investment, and other innovations that are shaping the future of Glass-Lined Chip Heat Exchanger.

Downstream Procumbent Preference: The report can shed light on customer procumbent behaviour and adoption trends in the Glass-Lined Chip Heat Exchanger market. It includes factors influencing customer ' purchasing decisions, preferences for Glass-Lined Chip Heat Exchanger product.

Government Policies and Incentives: The research report analyse the impact of government policies and incentives on the Glass-Lined Chip Heat Exchanger market. This may include an assessment of regulatory frameworks, subsidies, tax incentives, and other measures aimed at promoting Glass-Lined Chip Heat Exchanger market. The report also evaluates the effectiveness of these policies in driving market growth.

Environmental Impact and Sustainability: The research report assess the environmental impact and sustainability aspects of the Glass-Lined Chip Heat Exchanger market.

Market Forecasts and Future Outlook: Based on the analysis conducted, the research report provide market forecasts and outlook for the Glass-Lined Chip Heat Exchanger industry. This includes projections of market size, growth rates, regional trends, and predictions on technological advancements and policy developments.

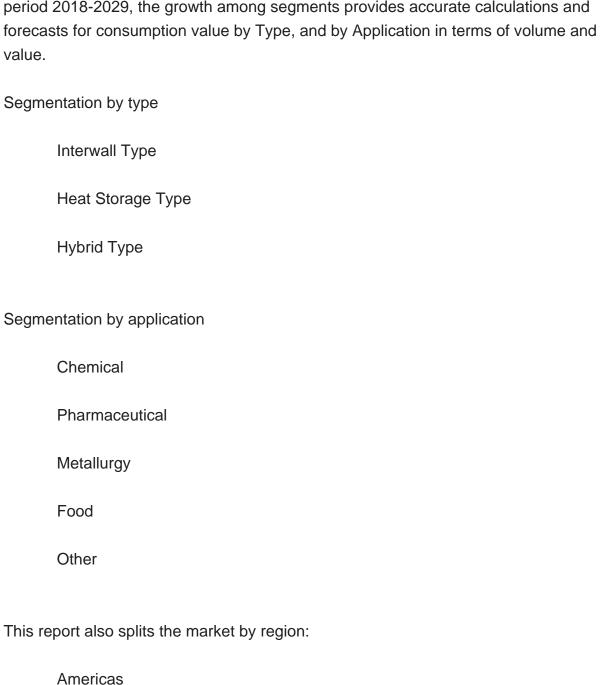
Recommendations and Opportunities: The report conclude with recommendations for industry stakeholders, policymakers, and investors. It highlights potential opportunities for market players to capitalize on emerging trends, overcome challenges, and



contribute to the growth and development of the Glass-Lined Chip Heat Exchanger market.

Market Segmentation:

Glass-Lined Chip Heat Exchanger market is split by Type and by Application. For the period 2018-2029, the growth among segments provides accurate calculations and



**United States** 

Canada



	Mexico	
	Brazil	
APAC		
	China	
	Japan	
	Korea	
	Southeast Asia	
	India	
	Australia	
Europe		
	Germany	
	France	
	UK	
	Italy	
	Russia	
Middle East & Africa		
	Egypt	
	South Africa	
	Israel	



Turkey

**GCC** Countries

The below companies that are profiled have been selected based on inputs gathered from primary experts and analyzing the company's coverage, product portfolio, its market penetration.

DE DIETRICH PROCESS SYSTEMS

**GMM Pfaudler** 

**THALETEC** 

ZIBO CHEMICAL EQUIPMENT PLANT

PIONEER Heavy Industry Technology

Zibo Chenzhao Chemical Equipment

Shandong Tanglian Heavy Industry

Zibo Taiji Industrial Enamel

Wuxi Weiye Chemical Industry

Henan Zhongtang Chemical Equipment

Jiangsu Yangyang Chemical Equipment

Jiangsu GongTang Chemical Equipment

Jiangsu Jerui Chemical Equipment

Key Questions Addressed in this Report

What is the 10-year outlook for the global Glass-Lined Chip Heat Exchanger market?



What factors are driving Glass-Lined Chip Heat Exchanger market growth, globally and by region?

Which technologies are poised for the fastest growth by market and region?

How do Glass-Lined Chip Heat Exchanger market opportunities vary by end market size?

How does Glass-Lined Chip Heat Exchanger break out type, application?



# **Contents**

The report requires updating with new data and is sent in 48 hours after order is placed.

According to our LPI (LP Information) latest study, the global Glass-Lined Chip Heat Exchanger market size was valued at US\$ million in 2022. With growing demand in downstream market, the Glass-Lined Chip Heat Exchanger is forecast to a readjusted size of US\$ million by 2029 with a CAGR of % during review period.

The research report highlights the growth potential of the global Glass-Lined Chip Heat Exchanger market. Glass-Lined Chip Heat Exchanger are expected to show stable growth in the future market. However, product differentiation, reducing costs, and supply chain optimization remain crucial for the widespread adoption of Glass-Lined Chip Heat Exchanger. Market players need to invest in research and development, forge strategic partnerships, and align their offerings with evolving consumer preferences to capitalize on the immense opportunities presented by the Glass-Lined Chip Heat Exchanger market.

# Key Features:

The report on Glass-Lined Chip Heat Exchanger market reflects various aspects and provide valuable insights into the industry.

Market Size and Growth: The research report provide an overview of the current size and growth of the Glass-Lined Chip Heat Exchanger market. It may include historical data, market segmentation by Type (e.g., Interwall Type, Heat Storage Type), and regional breakdowns.

Market Drivers and Challenges: The report can identify and analyse the factors driving the growth of the Glass-Lined Chip Heat Exchanger market, such as government regulations, environmental concerns, technological advancements, and changing consumer preferences. It can also highlight the challenges faced by the industry, including infrastructure limitations, range anxiety, and high upfront costs.

Competitive Landscape: The research report provides analysis of the competitive landscape within the Glass-Lined Chip Heat Exchanger market. It includes profiles of key players, their market share, strategies, and product offerings. The report can also highlight emerging players and their potential impact on the market.



Technological Developments: The research report can delve into the latest technological developments in the Glass-Lined Chip Heat Exchanger industry. This include advancements in Glass-Lined Chip Heat Exchanger technology, Glass-Lined Chip Heat Exchanger new investment, and other innovations that are shaping the future of Glass-Lined Chip Heat Exchanger.

Downstream Procumbent Preference: The report can shed light on customer procumbent behaviour and adoption trends in the Glass-Lined Chip Heat Exchanger market. It includes factors influencing customer ' purchasing decisions, preferences for Glass-Lined Chip Heat Exchanger product.

Government Policies and Incentives: The research report analyse the impact of government policies and incentives on the Glass-Lined Chip Heat Exchanger market. This may include an assessment of regulatory frameworks, subsidies, tax incentives, and other measures aimed at promoting Glass-Lined Chip Heat Exchanger market. The report also evaluates the effectiveness of these policies in driving market growth.

Environmental Impact and Sustainability: The research report assess the environmental impact and sustainability aspects of the Glass-Lined Chip Heat Exchanger market.

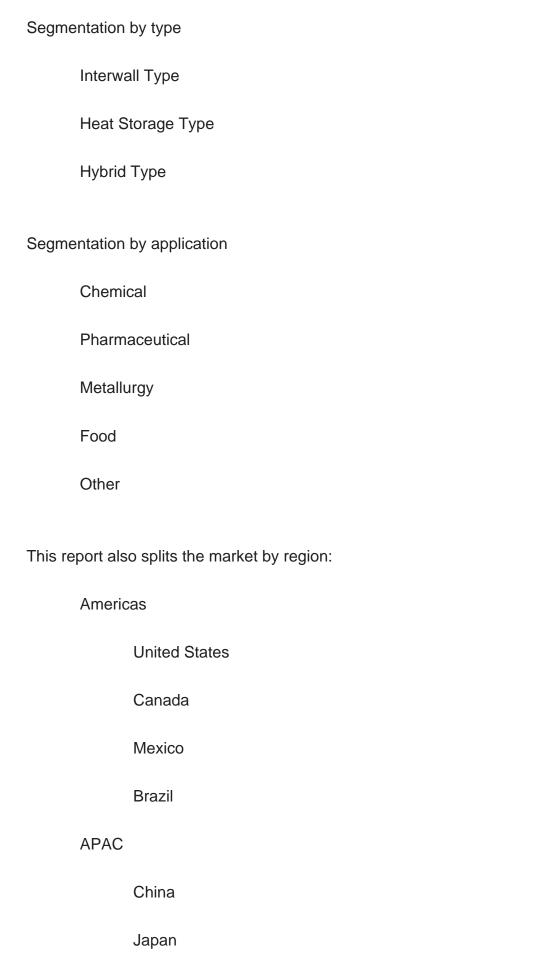
Market Forecasts and Future Outlook: Based on the analysis conducted, the research report provide market forecasts and outlook for the Glass-Lined Chip Heat Exchanger industry. This includes projections of market size, growth rates, regional trends, and predictions on technological advancements and policy developments.

Recommendations and Opportunities: The report conclude with recommendations for industry stakeholders, policymakers, and investors. It highlights potential opportunities for market players to capitalize on emerging trends, overcome challenges, and contribute to the growth and development of the Glass-Lined Chip Heat Exchanger market.

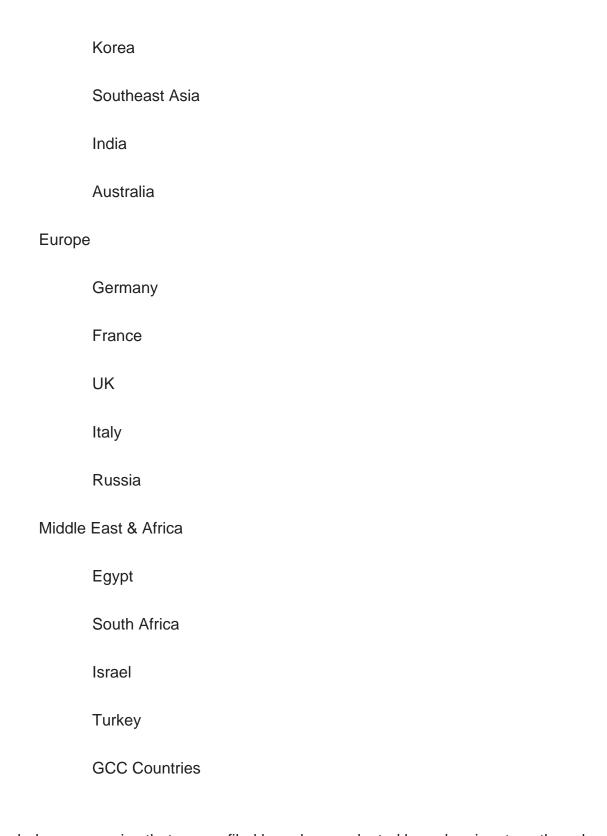
### Market Segmentation:

Glass-Lined Chip Heat Exchanger market is split by Type and by Application. For the period 2018-2029, the growth among segments provides accurate calculations and forecasts for consumption value by Type, and by Application in terms of volume and value.









The below companies that are profiled have been selected based on inputs gathered from primary experts and analyzing the company's coverage, product portfolio, its market penetration.

## DE DIETRICH PROCESS SYSTEMS



**GMM Pfaudler** 

**THALETEC** 

ZIBO CHEMICAL EQUIPMENT PLANT

PIONEER Heavy Industry Technology

Zibo Chenzhao Chemical Equipment

Shandong Tanglian Heavy Industry

Zibo Taiji Industrial Enamel

Wuxi Weiye Chemical Industry

Henan Zhongtang Chemical Equipment

Jiangsu Yangyang Chemical Equipment

Jiangsu GongTang Chemical Equipment

Jiangsu Jerui Chemical Equipment

Key Questions Addressed in this Report

What is the 10-year outlook for the global Glass-Lined Chip Heat Exchanger market?

What factors are driving Glass-Lined Chip Heat Exchanger market growth, globally and by region?

Which technologies are poised for the fastest growth by market and region?

How do Glass-Lined Chip Heat Exchanger market opportunities vary by end market size?

How does Glass-Lined Chip Heat Exchanger break out type, application?







## **List Of Tables**

#### LIST OF TABLES

- Table 1. Glass-Lined Chip Heat Exchanger Annual Sales CAGR by Geographic Region (2018, 2022 & 2029) & (\$ millions)
- Table 2. Glass-Lined Chip Heat Exchanger Annual Sales CAGR by Country/Region (2018, 2022 & 2029) & (\$ millions)
- Table 3. Major Players of Interwall Type
- Table 4. Major Players of Heat Storage Type
- Table 5. Major Players of Hybrid Type
- Table 6. Global Glass-Lined Chip Heat Exchanger Sales by Type (2018-2023) & (K Units)
- Table 7. Global Glass-Lined Chip Heat Exchanger Sales Market Share by Type (2018-2023)
- Table 8. Global Glass-Lined Chip Heat Exchanger Revenue by Type (2018-2023) & (\$ million)
- Table 9. Global Glass-Lined Chip Heat Exchanger Revenue Market Share by Type (2018-2023)
- Table 10. Global Glass-Lined Chip Heat Exchanger Sale Price by Type (2018-2023) & (US\$/Unit)
- Table 11. Global Glass-Lined Chip Heat Exchanger Sales by Application (2018-2023) & (K Units)
- Table 12. Global Glass-Lined Chip Heat Exchanger Sales Market Share by Application (2018-2023)
- Table 13. Global Glass-Lined Chip Heat Exchanger Revenue by Application (2018-2023)
- Table 14. Global Glass-Lined Chip Heat Exchanger Revenue Market Share by Application (2018-2023)
- Table 15. Global Glass-Lined Chip Heat Exchanger Sale Price by Application (2018-2023) & (US\$/Unit)
- Table 16. Global Glass-Lined Chip Heat Exchanger Sales by Company (2018-2023) & (K Units)
- Table 17. Global Glass-Lined Chip Heat Exchanger Sales Market Share by Company (2018-2023)
- Table 18. Global Glass-Lined Chip Heat Exchanger Revenue by Company (2018-2023) (\$ Millions)
- Table 19. Global Glass-Lined Chip Heat Exchanger Revenue Market Share by Company (2018-2023)



Table 20. Global Glass-Lined Chip Heat Exchanger Sale Price by Company (2018-2023) & (US\$/Unit)

Table 21. Key Manufacturers Glass-Lined Chip Heat Exchanger Producing Area Distribution and Sales Area

Table 22. Players Glass-Lined Chip Heat Exchanger Products Offered

Table 23. Glass-Lined Chip Heat Exchanger Concentration Ratio (CR3, CR5 and CR10) & (2018-2023)

Table 24. New Products and Potential Entrants

Table 25. Mergers & Acquisitions, Expansion

Table 26. Global Glass-Lined Chip Heat Exchanger Sales by Geographic Region (2018-2023) & (K Units)

Table 27. Global Glass-Lined Chip Heat Exchanger Sales Market Share Geographic Region (2018-2023)

Table 28. Global Glass-Lined Chip Heat Exchanger Revenue by Geographic Region (2018-2023) & (\$ millions)

Table 29. Global Glass-Lined Chip Heat Exchanger Revenue Market Share by Geographic Region (2018-2023)

Table 30. Global Glass-Lined Chip Heat Exchanger Sales by Country/Region (2018-2023) & (K Units)

Table 31. Global Glass-Lined Chip Heat Exchanger Sales Market Share by Country/Region (2018-2023)

Table 32. Global Glass-Lined Chip Heat Exchanger Revenue by Country/Region (2018-2023) & (\$ millions)

Table 33. Global Glass-Lined Chip Heat Exchanger Revenue Market Share by Country/Region (2018-2023)

Table 34. Americas Glass-Lined Chip Heat Exchanger Sales by Country (2018-2023) & (K Units)

Table 35. Americas Glass-Lined Chip Heat Exchanger Sales Market Share by Country (2018-2023)

Table 36. Americas Glass-Lined Chip Heat Exchanger Revenue by Country (2018-2023) & (\$ Millions)

Table 37. Americas Glass-Lined Chip Heat Exchanger Revenue Market Share by Country (2018-2023)

Table 38. Americas Glass-Lined Chip Heat Exchanger Sales by Type (2018-2023) & (K Units)

Table 39. Americas Glass-Lined Chip Heat Exchanger Sales by Application (2018-2023) & (K Units)

Table 40. APAC Glass-Lined Chip Heat Exchanger Sales by Region (2018-2023) & (K Units)



- Table 41. APAC Glass-Lined Chip Heat Exchanger Sales Market Share by Region (2018-2023)
- Table 42. APAC Glass-Lined Chip Heat Exchanger Revenue by Region (2018-2023) & (\$ Millions)
- Table 43. APAC Glass-Lined Chip Heat Exchanger Revenue Market Share by Region (2018-2023)
- Table 44. APAC Glass-Lined Chip Heat Exchanger Sales by Type (2018-2023) & (K Units)
- Table 45. APAC Glass-Lined Chip Heat Exchanger Sales by Application (2018-2023) & (K Units)
- Table 46. Europe Glass-Lined Chip Heat Exchanger Sales by Country (2018-2023) & (K Units)
- Table 47. Europe Glass-Lined Chip Heat Exchanger Sales Market Share by Country (2018-2023)
- Table 48. Europe Glass-Lined Chip Heat Exchanger Revenue by Country (2018-2023) & (\$ Millions)
- Table 49. Europe Glass-Lined Chip Heat Exchanger Revenue Market Share by Country (2018-2023)
- Table 50. Europe Glass-Lined Chip Heat Exchanger Sales by Type (2018-2023) & (K Units)
- Table 51. Europe Glass-Lined Chip Heat Exchanger Sales by Application (2018-2023) & (K Units)
- Table 52. Middle East & Africa Glass-Lined Chip Heat Exchanger Sales by Country (2018-2023) & (K Units)
- Table 53. Middle East & Africa Glass-Lined Chip Heat Exchanger Sales Market Share by Country (2018-2023)
- Table 54. Middle East & Africa Glass-Lined Chip Heat Exchanger Revenue by Country (2018-2023) & (\$ Millions)
- Table 55. Middle East & Africa Glass-Lined Chip Heat Exchanger Revenue Market Share by Country (2018-2023)
- Table 56. Middle East & Africa Glass-Lined Chip Heat Exchanger Sales by Type (2018-2023) & (K Units)
- Table 57. Middle East & Africa Glass-Lined Chip Heat Exchanger Sales by Application (2018-2023) & (K Units)
- Table 58. Key Market Drivers & Growth Opportunities of Glass-Lined Chip Heat Exchanger
- Table 59. Key Market Challenges & Risks of Glass-Lined Chip Heat Exchanger
- Table 60. Key Industry Trends of Glass-Lined Chip Heat Exchanger
- Table 61. Glass-Lined Chip Heat Exchanger Raw Material



- Table 62. Key Suppliers of Raw Materials
- Table 63. Glass-Lined Chip Heat Exchanger Distributors List
- Table 64. Glass-Lined Chip Heat Exchanger Customer List
- Table 65. Global Glass-Lined Chip Heat Exchanger Sales Forecast by Region (2024-2029) & (K Units)
- Table 66. Global Glass-Lined Chip Heat Exchanger Revenue Forecast by Region (2024-2029) & (\$ millions)
- Table 67. Americas Glass-Lined Chip Heat Exchanger Sales Forecast by Country (2024-2029) & (K Units)
- Table 68. Americas Glass-Lined Chip Heat Exchanger Revenue Forecast by Country (2024-2029) & (\$ millions)
- Table 69. APAC Glass-Lined Chip Heat Exchanger Sales Forecast by Region (2024-2029) & (K Units)
- Table 70. APAC Glass-Lined Chip Heat Exchanger Revenue Forecast by Region (2024-2029) & (\$ millions)
- Table 71. Europe Glass-Lined Chip Heat Exchanger Sales Forecast by Country (2024-2029) & (K Units)
- Table 72. Europe Glass-Lined Chip Heat Exchanger Revenue Forecast by Country (2024-2029) & (\$ millions)
- Table 73. Middle East & Africa Glass-Lined Chip Heat Exchanger Sales Forecast by Country (2024-2029) & (K Units)
- Table 74. Middle East & Africa Glass-Lined Chip Heat Exchanger Revenue Forecast by Country (2024-2029) & (\$ millions)
- Table 75. Global Glass-Lined Chip Heat Exchanger Sales Forecast by Type (2024-2029) & (K Units)
- Table 76. Global Glass-Lined Chip Heat Exchanger Revenue Forecast by Type (2024-2029) & (\$ Millions)
- Table 77. Global Glass-Lined Chip Heat Exchanger Sales Forecast by Application (2024-2029) & (K Units)
- Table 78. Global Glass-Lined Chip Heat Exchanger Revenue Forecast by Application (2024-2029) & (\$ Millions)
- Table 79. DE DIETRICH PROCESS SYSTEMS Basic Information, Glass-Lined Chip Heat Exchanger Manufacturing Base, Sales Area and Its Competitors
- Table 80. DE DIETRICH PROCESS SYSTEMS Glass-Lined Chip Heat Exchanger Product Portfolios and Specifications
- Table 81. DE DIETRICH PROCESS SYSTEMS Glass-Lined Chip Heat Exchanger
- Sales (K Units), Revenue (\$ Million), Price (US\$/Unit) and Gross Margin (2018-2023)
- Table 82. DE DIETRICH PROCESS SYSTEMS Main Business
- Table 83. DE DIETRICH PROCESS SYSTEMS Latest Developments



Table 84. GMM Pfaudler Basic Information, Glass-Lined Chip Heat Exchanger Manufacturing Base, Sales Area and Its Competitors

Table 85. GMM Pfaudler Glass-Lined Chip Heat Exchanger Product Portfolios and Specifications

Table 86. GMM Pfaudler Glass-Lined Chip Heat Exchanger Sales (K Units), Revenue (\$ Million), Price (US\$/Unit) and Gross Margin (2018-2023)

Table 87. GMM Pfaudler Main Business

Table 88. GMM Pfaudler Latest Developments

Table 89. THALETEC Basic Information, Glass-Lined Chip Heat Exchanger

Manufacturing Base, Sales Area and Its Competitors

Table 90. THALETEC Glass-Lined Chip Heat Exchanger Product Portfolios and Specifications

Table 91. THALETEC Glass-Lined Chip Heat Exchanger Sales (K Units), Revenue (\$ Million), Price (US\$/Unit) and Gross Margin (2018-2023)

Table 92. THALETEC Main Business

Table 93. THALETEC Latest Developments

Table 94. ZIBO CHEMICAL EQUIPMENT PLANT Basic Information, Glass-Lined Chip Heat Exchanger Manufacturing Base. Sales Area and Its Competitors

Table 95. ZIBO CHEMICAL EQUIPMENT PLANT Glass-Lined Chip Heat Exchanger Product Portfolios and Specifications

Table 96. ZIBO CHEMICAL EQUIPMENT PLANT Glass-Lined Chip Heat Exchanger

Sales (K Units), Revenue (\$ Million), Price (US\$/Unit) and Gross Margin (2018-2023)

Table 97. ZIBO CHEMICAL EQUIPMENT PLANT Main Business

Table 98. ZIBO CHEMICAL EQUIPMENT PLANT Latest Developments

Table 99. PIONEER Heavy Industry Technology Basic Information, Glass-Lined Chip Heat Exchanger Manufacturing Base, Sales Area and Its Competitors

Table 100. PIONEER Heavy Industry Technology Glass-Lined Chip Heat Exchanger Product Portfolios and Specifications

Table 101. PIONEER Heavy Industry Technology Glass-Lined Chip Heat Exchanger Sales (K Units), Revenue (\$ Million), Price (US\$/Unit) and Gross Margin (2018-2023)

Table 102. PIONEER Heavy Industry Technology Main Business

Table 103. PIONEER Heavy Industry Technology Latest Developments

Table 104. Zibo Chenzhao Chemical Equipment Basic Information, Glass-Lined Chip Heat Exchanger Manufacturing Base, Sales Area and Its Competitors

Table 105. Zibo Chenzhao Chemical Equipment Glass-Lined Chip Heat Exchanger Product Portfolios and Specifications

Table 106. Zibo Chenzhao Chemical Equipment Glass-Lined Chip Heat Exchanger Sales (K Units), Revenue (\$ Million), Price (US\$/Unit) and Gross Margin (2018-2023) Table 107. Zibo Chenzhao Chemical Equipment Main Business



Table 108. Zibo Chenzhao Chemical Equipment Latest Developments

Table 109. Shandong Tanglian Heavy Industry Basic Information, Glass-Lined Chip

Heat Exchanger Manufacturing Base, Sales Area and Its Competitors

Table 110. Shandong Tanglian Heavy Industry Glass-Lined Chip Heat Exchanger Product Portfolios and Specifications

Table 111. Shandong Tanglian Heavy Industry Glass-Lined Chip Heat Exchanger Sales

(K Units), Revenue (\$ Million), Price (US\$/Unit) and Gross Margin (2018-2023)

Table 112. Shandong Tanglian Heavy Industry Main Business

Table 113. Shandong Tanglian Heavy Industry Latest Developments

Table 114. Zibo Taiji Industrial Enamel Basic Information, Glass-Lined Chip Heat

Exchanger Manufacturing Base, Sales Area and Its Competitors

Table 115. Zibo Taiji Industrial Enamel Glass-Lined Chip Heat Exchanger Product Portfolios and Specifications

Table 116. Zibo Taiji Industrial Enamel Glass-Lined Chip Heat Exchanger Sales (K

Units), Revenue (\$ Million), Price (US\$/Unit) and Gross Margin (2018-2023)

Table 117. Zibo Taiji Industrial Enamel Main Business

Table 118. Zibo Taiji Industrial Enamel Latest Developments

Table 119. Wuxi Weiye Chemical Industry Basic Information, Glass-Lined Chip Heat

Exchanger Manufacturing Base, Sales Area and Its Competitors

Table 120. Wuxi Weiye Chemical Industry Glass-Lined Chip Heat Exchanger Product Portfolios and Specifications

Table 121. Wuxi Weiye Chemical Industry Glass-Lined Chip Heat Exchanger Sales (K

Units), Revenue (\$ Million), Price (US\$/Unit) and Gross Margin (2018-2023)

Table 122. Wuxi Weiye Chemical Industry Main Business

Table 123. Wuxi Weiye Chemical Industry Latest Developments

Table 124. Henan Zhongtang Chemical Equipment Basic Information, Glass-Lined Chip

Heat Exchanger Manufacturing Base, Sales Area and Its Competitors

Table 125. Henan Zhongtang Chemical Equipment Glass-Lined Chip Heat Exchanger

Product Portfolios and Specifications

Table 126. Henan Zhongtang Chemical Equipment Glass-Lined Chip Heat Exchanger

Sales (K Units), Revenue (\$ Million), Price (US\$/Unit) and Gross Margin (2018-2023)

Table 127. Henan Zhongtang Chemical Equipment Main Business

Table 128. Henan Zhongtang Chemical Equipment Latest Developments

Table 129. Jiangsu Yangyang Chemical Equipment Basic Information, Glass-Lined Chip

Heat Exchanger Manufacturing Base, Sales Area and Its Competitors

Table 130. Jiangsu Yangyang Chemical Equipment Glass-Lined Chip Heat Exchanger

**Product Portfolios and Specifications** 

Table 131. Jiangsu Yangyang Chemical Equipment Glass-Lined Chip Heat Exchanger Sales (K Units), Revenue (\$ Million), Price (US\$/Unit) and Gross Margin (2018-2023)



Table 132. Jiangsu Yangyang Chemical Equipment Main Business

Table 133. Jiangsu Yangyang Chemical Equipment Latest Developments

Table 134. Jiangsu GongTang Chemical Equipment Basic Information, Glass-Lined

Chip Heat Exchanger Manufacturing Base, Sales Area and Its Competitors

Table 135. Jiangsu GongTang Chemical Equipment Glass-Lined Chip Heat Exchanger Product Portfolios and Specifications

Table 136. Jiangsu GongTang Chemical Equipment Glass-Lined Chip Heat Exchanger

Sales (K Units), Revenue (\$ Million), Price (US\$/Unit) and Gross Margin (2018-2023)

Table 137. Jiangsu GongTang Chemical Equipment Main Business

Table 138. Jiangsu GongTang Chemical Equipment Latest Developments

Table 139. Jiangsu Jerui Chemical Equipment Basic Information, Glass-Lined Chip

Heat Exchanger Manufacturing Base, Sales Area and Its Competitors

Table 140. Jiangsu Jerui Chemical Equipment Glass-Lined Chip Heat Exchanger Product Portfolios and Specifications

Table 141. Jiangsu Jerui Chemical Equipment Glass-Lined Chip Heat Exchanger Sales (K Units), Revenue (\$ Million), Price (US\$/Unit) and Gross Margin (2018-2023)

Table 142. Jiangsu Jerui Chemical Equipment Main Business

Table 143. Jiangsu Jerui Chemical Equipment Latest Developments



# **List Of Figures**

#### LIST OF FIGURES

- Figure 1. Picture of Glass-Lined Chip Heat Exchanger
- Figure 2. Glass-Lined Chip Heat Exchanger Report Years Considered
- Figure 3. Research Objectives
- Figure 4. Research Methodology
- Figure 5. Research Process and Data Source
- Figure 6. Global Glass-Lined Chip Heat Exchanger Sales Growth Rate 2018-2029 (K Units)
- Figure 7. Global Glass-Lined Chip Heat Exchanger Revenue Growth Rate 2018-2029 (\$ Millions)
- Figure 8. Glass-Lined Chip Heat Exchanger Sales by Region (2018, 2022 & 2029) & (\$ Millions)
- Figure 9. Product Picture of Interwall Type
- Figure 10. Product Picture of Heat Storage Type
- Figure 11. Product Picture of Hybrid Type
- Figure 12. Global Glass-Lined Chip Heat Exchanger Sales Market Share by Type in 2022
- Figure 13. Global Glass-Lined Chip Heat Exchanger Revenue Market Share by Type (2018-2023)
- Figure 14. Glass-Lined Chip Heat Exchanger Consumed in Chemical
- Figure 15. Global Glass-Lined Chip Heat Exchanger Market: Chemical (2018-2023) & (K Units)
- Figure 16. Glass-Lined Chip Heat Exchanger Consumed in Pharmaceutical
- Figure 17. Global Glass-Lined Chip Heat Exchanger Market: Pharmaceutical (2018-2023) & (K Units)
- Figure 18. Glass-Lined Chip Heat Exchanger Consumed in Metallurgy
- Figure 19. Global Glass-Lined Chip Heat Exchanger Market: Metallurgy (2018-2023) & (K Units)
- Figure 20. Glass-Lined Chip Heat Exchanger Consumed in Food
- Figure 21. Global Glass-Lined Chip Heat Exchanger Market: Food (2018-2023) & (K Units)
- Figure 22. Glass-Lined Chip Heat Exchanger Consumed in Other
- Figure 23. Global Glass-Lined Chip Heat Exchanger Market: Other (2018-2023) & (K Units)
- Figure 24. Global Glass-Lined Chip Heat Exchanger Sales Market Share by Application (2022)



- Figure 25. Global Glass-Lined Chip Heat Exchanger Revenue Market Share by Application in 2022
- Figure 26. Glass-Lined Chip Heat Exchanger Sales Market by Company in 2022 (K Units)
- Figure 27. Global Glass-Lined Chip Heat Exchanger Sales Market Share by Company in 2022
- Figure 28. Glass-Lined Chip Heat Exchanger Revenue Market by Company in 2022 (\$ Million)
- Figure 29. Global Glass-Lined Chip Heat Exchanger Revenue Market Share by Company in 2022
- Figure 30. Global Glass-Lined Chip Heat Exchanger Sales Market Share by Geographic Region (2018-2023)
- Figure 31. Global Glass-Lined Chip Heat Exchanger Revenue Market Share by Geographic Region in 2022
- Figure 32. Americas Glass-Lined Chip Heat Exchanger Sales 2018-2023 (K Units)
- Figure 33. Americas Glass-Lined Chip Heat Exchanger Revenue 2018-2023 (\$ Millions)
- Figure 34. APAC Glass-Lined Chip Heat Exchanger Sales 2018-2023 (K Units)
- Figure 35. APAC Glass-Lined Chip Heat Exchanger Revenue 2018-2023 (\$ Millions)
- Figure 36. Europe Glass-Lined Chip Heat Exchanger Sales 2018-2023 (K Units)
- Figure 37. Europe Glass-Lined Chip Heat Exchanger Revenue 2018-2023 (\$ Millions)
- Figure 38. Middle East & Africa Glass-Lined Chip Heat Exchanger Sales 2018-2023 (K Units)
- Figure 39. Middle East & Africa Glass-Lined Chip Heat Exchanger Revenue 2018-2023 (\$ Millions)
- Figure 40. Americas Glass-Lined Chip Heat Exchanger Sales Market Share by Country in 2022
- Figure 41. Americas Glass-Lined Chip Heat Exchanger Revenue Market Share by Country in 2022
- Figure 42. Americas Glass-Lined Chip Heat Exchanger Sales Market Share by Type (2018-2023)
- Figure 43. Americas Glass-Lined Chip Heat Exchanger Sales Market Share by Application (2018-2023)
- Figure 44. United States Glass-Lined Chip Heat Exchanger Revenue Growth 2018-2023 (\$ Millions)
- Figure 45. Canada Glass-Lined Chip Heat Exchanger Revenue Growth 2018-2023 (\$ Millions)
- Figure 46. Mexico Glass-Lined Chip Heat Exchanger Revenue Growth 2018-2023 (\$ Millions)
- Figure 47. Brazil Glass-Lined Chip Heat Exchanger Revenue Growth 2018-2023 (\$



Millions)

Figure 48. APAC Glass-Lined Chip Heat Exchanger Sales Market Share by Region in 2022

Figure 49. APAC Glass-Lined Chip Heat Exchanger Revenue Market Share by Regions in 2022

Figure 50. APAC Glass-Lined Chip Heat Exchanger Sales Market Share by Type (2018-2023)

Figure 51. APAC Glass-Lined Chip Heat Exchanger Sales Market Share by Application (2018-2023)

Figure 52. China Glass-Lined Chip Heat Exchanger Revenue Growth 2018-2023 (\$ Millions)

Figure 53. Japan Glass-Lined Chip Heat Exchanger Revenue Growth 2018-2023 (\$ Millions)

Figure 54. South Korea Glass-Lined Chip Heat Exchanger Revenue Growth 2018-2023 (\$ Millions)

Figure 55. Southeast Asia Glass-Lined Chip Heat Exchanger Revenue Growth 2018-2023 (\$ Millions)

Figure 56. India Glass-Lined Chip Heat Exchanger Revenue Growth 2018-2023 (\$ Millions)

Figure 57. Australia Glass-Lined Chip Heat Exchanger Revenue Growth 2018-2023 (\$ Millions)

Figure 58. China Taiwan Glass-Lined Chip Heat Exchanger Revenue Growth 2018-2023 (\$ Millions)

Figure 59. Europe Glass-Lined Chip Heat Exchanger Sales Market Share by Country in 2022

Figure 60. Europe Glass-Lined Chip Heat Exchanger Revenue Market Share by Country in 2022

Figure 61. Europe Glass-Lined Chip Heat Exchanger Sales Market Share by Type (2018-2023)

Figure 62. Europe Glass-Lined Chip Heat Exchanger Sales Market Share by Application (2018-2023)

Figure 63. Germany Glass-Lined Chip Heat Exchanger Revenue Growth 2018-2023 (\$ Millions)

Figure 64. France Glass-Lined Chip Heat Exchanger Revenue Growth 2018-2023 (\$ Millions)

Figure 65. UK Glass-Lined Chip Heat Exchanger Revenue Growth 2018-2023 (\$ Millions)

Figure 66. Italy Glass-Lined Chip Heat Exchanger Revenue Growth 2018-2023 (\$ Millions)



Figure 67. Russia Glass-Lined Chip Heat Exchanger Revenue Growth 2018-2023 (\$ Millions)

Figure 68. Middle East & Africa Glass-Lined Chip Heat Exchanger Sales Market Share by Country in 2022

Figure 69. Middle East & Africa Glass-Lined Chip Heat Exchanger Revenue Market Share by Country in 2022

Figure 70. Middle East & Africa Glass-Lined Chip Heat Exchanger Sales Market Share by Type (2018-2023)

Figure 71. Middle East & Africa Glass-Lined Chip Heat Exchanger Sales Market Share by Application (2018-2023)

Figure 72. Egypt Glass-Lined Chip Heat Exchanger Revenue Growth 2018-2023 (\$ Millions)

Figure 73. South Africa Glass-Lined Chip Heat Exchanger Revenue Growth 2018-2023 (\$ Millions)

Figure 74. Israel Glass-Lined Chip Heat Exchanger Revenue Growth 2018-2023 (\$ Millions)

Figure 75. Turkey Glass-Lined Chip Heat Exchanger Revenue Growth 2018-2023 (\$ Millions)

Figure 76. GCC Country Glass-Lined Chip Heat Exchanger Revenue Growth 2018-2023 (\$ Millions)

Figure 77. Manufacturing Cost Structure Analysis of Glass-Lined Chip Heat Exchanger in 2022

Figure 78. Manufacturing Process Analysis of Glass-Lined Chip Heat Exchanger

Figure 79. Industry Chain Structure of Glass-Lined Chip Heat Exchanger

Figure 80. Channels of Distribution

Figure 81. Global Glass-Lined Chip Heat Exchanger Sales Market Forecast by Region (2024-2029)

Figure 82. Global Glass-Lined Chip Heat Exchanger Revenue Market Share Forecast by Region (2024-2029)

Figure 83. Global Glass-Lined Chip Heat Exchanger Sales Market Share Forecast by Type (2024-2029)

Figure 84. Global Glass-Lined Chip Heat Exchanger Revenue Market Share Forecast by Type (2024-2029)

Figure 85. Global Glass-Lined Chip Heat Exchanger Sales Market Share Forecast by Application (2024-2029)

Figure 86. Global Glass-Lined Chip Heat Exchanger Revenue Market Share Forecast by Application (2024-2029)



### I would like to order

Product name: Global Glass-Lined Chip Heat Exchanger Market Growth 2023-2029

Product link: https://marketpublishers.com/r/GE3D74FEAA5AEN.html

Price: US\$ 3,660.00 (Single User License / Electronic Delivery)

If you want to order Corporate License or Hard Copy, please, contact our Customer

Service:

info@marketpublishers.com

# **Payment**

First name:

To pay by Credit Card (Visa, MasterCard, American Express, PayPal), please, click button on product page <a href="https://marketpublishers.com/r/GE3D74FEAA5AEN.html">https://marketpublishers.com/r/GE3D74FEAA5AEN.html</a>

To pay by Wire Transfer, please, fill in your contact details in the form below:

Last name:	
Email:	
Company:	
Address:	
City:	
Zip code:	
Country:	
Tel:	
Fax:	
Your message:	
	**All fields are required
	Custumer signature

To place an order via fax simply print this form, fill in the information below and fax the completed form to  $+44\ 20\ 7900\ 3970$ 

& Conditions at https://marketpublishers.com/docs/terms.html

Please, note that by ordering from marketpublishers.com you are agreeing to our Terms