

# Global Gas Turbine Air Intake Filter Market Growth 2023-2029

https://marketpublishers.com/r/G5D7CB7327CAEN.html

Date: March 2023

Pages: 116

Price: US\$ 3,660.00 (Single User License)

ID: G5D7CB7327CAEN

# **Abstracts**

The report requires updating with new data and is sent in 48 hours after order is placed.

An Gas Turbine Air Filter is essential for the successful operation of a gas turbine. The filtration system protects the gas turbine from harmful debris in the ambient air, which can lead to issues such as FOD, erosion, fouling, and corrosion. These issues if not addressed will result in a shorter operational life and reduced performance of the gas turbine.

Gas turbines ingest a large amount of ambient air during operation. Because of this, the quality of the air entering the turbine is a significant factor in the performance and life of the gas turbine. A filtration system is used to control the quality of the air by removing harmful contaminants that are present.

LPI (LP Information)' newest research report, the "Gas Turbine Air Intake Filter Industry Forecast" looks at past sales and reviews total world Gas Turbine Air Intake Filter sales in 2022, providing a comprehensive analysis by region and market sector of projected Gas Turbine Air Intake Filter sales for 2023 through 2029. With Gas Turbine Air Intake Filter sales broken down by region, market sector and sub-sector, this report provides a detailed analysis in US\$ millions of the world Gas Turbine Air Intake Filter industry.

This Insight Report provides a comprehensive analysis of the global Gas Turbine Air Intake Filter landscape and highlights key trends related to product segmentation, company formation, revenue, and market share, latest development, and M&A activity. This report also analyzes the strategies of leading global companies with a focus on Gas Turbine Air Intake Filter portfolios and capabilities, market entry strategies, market positions, and geographic footprints, to better understand these firms' unique position in



an accelerating global Gas Turbine Air Intake Filter market.

This Insight Report evaluates the key market trends, drivers, and affecting factors shaping the global outlook for Gas Turbine Air Intake Filter and breaks down the forecast by type, by application, geography, and market size to highlight emerging pockets of opportunity. With a transparent methodology based on hundreds of bottom-up qualitative and quantitative market inputs, this study forecast offers a highly nuanced view of the current state and future trajectory in the global Gas Turbine Air Intake Filter.

The global Gas Turbine Air Intake Filter market size is projected to grow from US\$ million in 2022 to US\$ million in 2029; it is expected to grow at a CAGR of % from 2023 to 2029.

United States market for Gas Turbine Air Intake Filter is estimated to increase from US\$ million in 2022 to US\$ million by 2029, at a CAGR of % from 2023 through 2029.

China market for Gas Turbine Air Intake Filter is estimated to increase from US\$ million in 2022 to US\$ million by 2029, at a CAGR of % from 2023 through 2029.

Europe market for Gas Turbine Air Intake Filter is estimated to increase from US\$ million in 2022 to US\$ million by 2029, at a CAGR of % from 2023 through 2029.

Global key Gas Turbine Air Intake Filter players cover Parker Hannifin, Freudenberg, Donaldson Company, Camfil, Pall, EMW filtertechnik, Nordic Air Filtration (Hengst Group), Engineered Filtration Systems (EFS) and PNC Co., Ltd, etc. In terms of revenue, the global two largest companies occupied for a share nearly % in 2022.

This report presents a comprehensive overview, market shares, and growth opportunities of Gas Turbine Air Intake Filter market by product type, application, key manufacturers and key regions and countries.

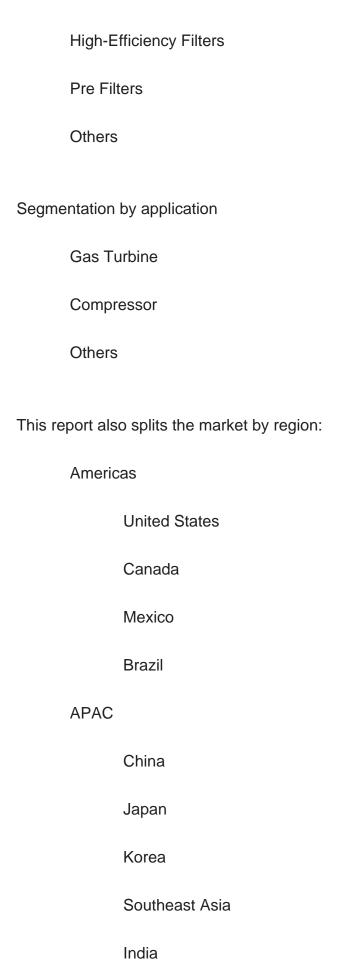
Market Segmentation:

Segmentation by type

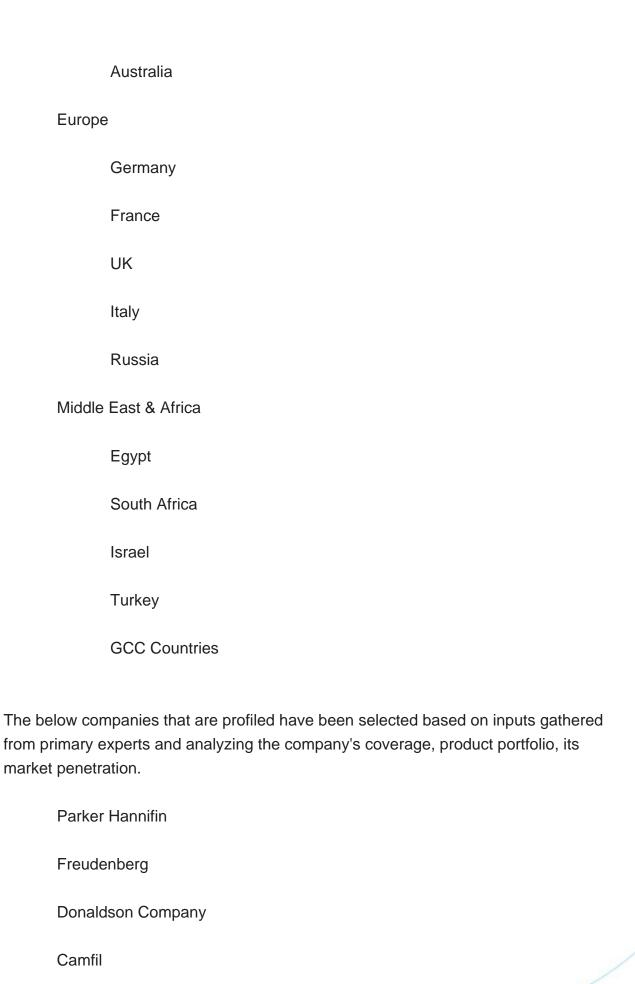
V-Bank Filters

Self-Cleaning Filters

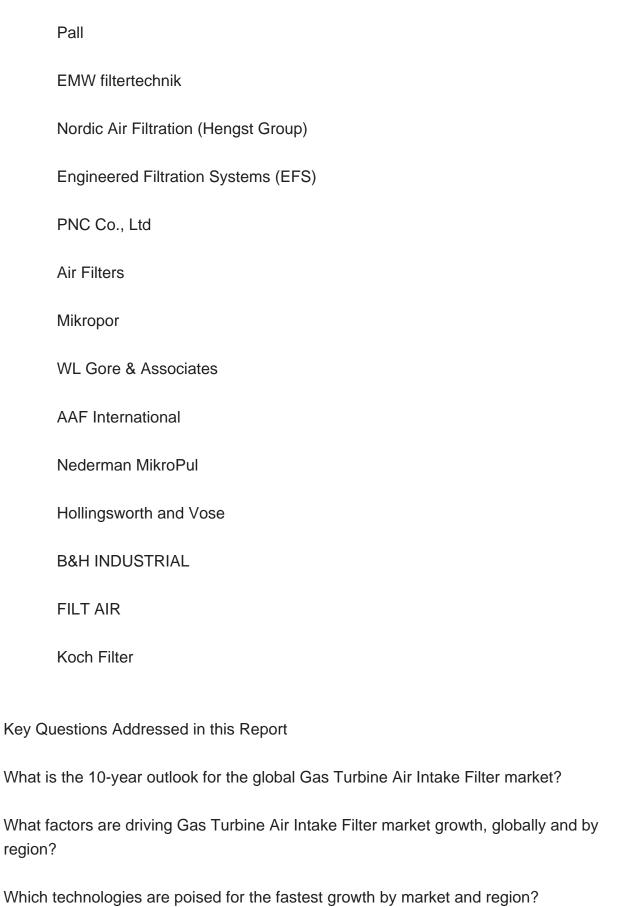














How do Gas Turbine Air Intake Filter market opportunities vary by end market size?

How does Gas Turbine Air Intake Filter break out type, application?

What are the influences of COVID-19 and Russia-Ukraine war?



### **Contents**

#### 1 SCOPE OF THE REPORT

- 1.1 Market Introduction
- 1.2 Years Considered
- 1.3 Research Objectives
- 1.4 Market Research Methodology
- 1.5 Research Process and Data Source
- 1.6 Economic Indicators
- 1.7 Currency Considered
- 1.8 Market Estimation Caveats

#### **2 EXECUTIVE SUMMARY**

- 2.1 World Market Overview
  - 2.1.1 Global Gas Turbine Air Intake Filter Annual Sales 2018-2029
- 2.1.2 World Current & Future Analysis for Gas Turbine Air Intake Filter by Geographic Region, 2018, 2022 & 2029
- 2.1.3 World Current & Future Analysis for Gas Turbine Air Intake Filter by Country/Region, 2018, 2022 & 2029
- 2.2 Gas Turbine Air Intake Filter Segment by Type
  - 2.2.1 V-Bank Filters
  - 2.2.2 Self-Cleaning Filters
  - 2.2.3 High-Efficiency Filters
  - 2.2.4 Pre Filters
  - 2.2.5 Others
- 2.3 Gas Turbine Air Intake Filter Sales by Type
  - 2.3.1 Global Gas Turbine Air Intake Filter Sales Market Share by Type (2018-2023)
- 2.3.2 Global Gas Turbine Air Intake Filter Revenue and Market Share by Type (2018-2023)
  - 2.3.3 Global Gas Turbine Air Intake Filter Sale Price by Type (2018-2023)
- 2.4 Gas Turbine Air Intake Filter Segment by Application
  - 2.4.1 Gas Turbine
  - 2.4.2 Compressor
  - 2.4.3 Others
- 2.5 Gas Turbine Air Intake Filter Sales by Application
- 2.5.1 Global Gas Turbine Air Intake Filter Sale Market Share by Application (2018-2023)



- 2.5.2 Global Gas Turbine Air Intake Filter Revenue and Market Share by Application (2018-2023)
  - 2.5.3 Global Gas Turbine Air Intake Filter Sale Price by Application (2018-2023)

#### **3 GLOBAL GAS TURBINE AIR INTAKE FILTER BY COMPANY**

- 3.1 Global Gas Turbine Air Intake Filter Breakdown Data by Company
  - 3.1.1 Global Gas Turbine Air Intake Filter Annual Sales by Company (2018-2023)
- 3.1.2 Global Gas Turbine Air Intake Filter Sales Market Share by Company (2018-2023)
- 3.2 Global Gas Turbine Air Intake Filter Annual Revenue by Company (2018-2023)
  - 3.2.1 Global Gas Turbine Air Intake Filter Revenue by Company (2018-2023)
- 3.2.2 Global Gas Turbine Air Intake Filter Revenue Market Share by Company (2018-2023)
- 3.3 Global Gas Turbine Air Intake Filter Sale Price by Company
- 3.4 Key Manufacturers Gas Turbine Air Intake Filter Producing Area Distribution, Sales Area, Product Type
  - 3.4.1 Key Manufacturers Gas Turbine Air Intake Filter Product Location Distribution
  - 3.4.2 Players Gas Turbine Air Intake Filter Products Offered
- 3.5 Market Concentration Rate Analysis
  - 3.5.1 Competition Landscape Analysis
  - 3.5.2 Concentration Ratio (CR3, CR5 and CR10) & (2018-2023)
- 3.6 New Products and Potential Entrants
- 3.7 Mergers & Acquisitions, Expansion

# 4 WORLD HISTORIC REVIEW FOR GAS TURBINE AIR INTAKE FILTER BY GEOGRAPHIC REGION

- 4.1 World Historic Gas Turbine Air Intake Filter Market Size by Geographic Region (2018-2023)
- 4.1.1 Global Gas Turbine Air Intake Filter Annual Sales by Geographic Region (2018-2023)
- 4.1.2 Global Gas Turbine Air Intake Filter Annual Revenue by Geographic Region (2018-2023)
- 4.2 World Historic Gas Turbine Air Intake Filter Market Size by Country/Region (2018-2023)
- 4.2.1 Global Gas Turbine Air Intake Filter Annual Sales by Country/Region (2018-2023)
  - 4.2.2 Global Gas Turbine Air Intake Filter Annual Revenue by Country/Region



#### (2018-2023)

- 4.3 Americas Gas Turbine Air Intake Filter Sales Growth
- 4.4 APAC Gas Turbine Air Intake Filter Sales Growth
- 4.5 Europe Gas Turbine Air Intake Filter Sales Growth
- 4.6 Middle East & Africa Gas Turbine Air Intake Filter Sales Growth

#### **5 AMERICAS**

- 5.1 Americas Gas Turbine Air Intake Filter Sales by Country
  - 5.1.1 Americas Gas Turbine Air Intake Filter Sales by Country (2018-2023)
  - 5.1.2 Americas Gas Turbine Air Intake Filter Revenue by Country (2018-2023)
- 5.2 Americas Gas Turbine Air Intake Filter Sales by Type
- 5.3 Americas Gas Turbine Air Intake Filter Sales by Application
- 5.4 United States
- 5.5 Canada
- 5.6 Mexico
- 5.7 Brazil

#### 6 APAC

- 6.1 APAC Gas Turbine Air Intake Filter Sales by Region
  - 6.1.1 APAC Gas Turbine Air Intake Filter Sales by Region (2018-2023)
  - 6.1.2 APAC Gas Turbine Air Intake Filter Revenue by Region (2018-2023)
- 6.2 APAC Gas Turbine Air Intake Filter Sales by Type
- 6.3 APAC Gas Turbine Air Intake Filter Sales by Application
- 6.4 China
- 6.5 Japan
- 6.6 South Korea
- 6.7 Southeast Asia
- 6.8 India
- 6.9 Australia
- 6.10 China Taiwan

#### **7 EUROPE**

- 7.1 Europe Gas Turbine Air Intake Filter by Country
- 7.1.1 Europe Gas Turbine Air Intake Filter Sales by Country (2018-2023)
- 7.1.2 Europe Gas Turbine Air Intake Filter Revenue by Country (2018-2023)
- 7.2 Europe Gas Turbine Air Intake Filter Sales by Type



- 7.3 Europe Gas Turbine Air Intake Filter Sales by Application
- 7.4 Germany
- 7.5 France
- 7.6 UK
- 7.7 Italy
- 7.8 Russia

#### **8 MIDDLE EAST & AFRICA**

- 8.1 Middle East & Africa Gas Turbine Air Intake Filter by Country
- 8.1.1 Middle East & Africa Gas Turbine Air Intake Filter Sales by Country (2018-2023)
- 8.1.2 Middle East & Africa Gas Turbine Air Intake Filter Revenue by Country (2018-2023)
- 8.2 Middle East & Africa Gas Turbine Air Intake Filter Sales by Type
- 8.3 Middle East & Africa Gas Turbine Air Intake Filter Sales by Application
- 8.4 Egypt
- 8.5 South Africa
- 8.6 Israel
- 8.7 Turkey
- 8.8 GCC Countries

### 9 MARKET DRIVERS, CHALLENGES AND TRENDS

- 9.1 Market Drivers & Growth Opportunities
- 9.2 Market Challenges & Risks
- 9.3 Industry Trends

#### 10 MANUFACTURING COST STRUCTURE ANALYSIS

- 10.1 Raw Material and Suppliers
- 10.2 Manufacturing Cost Structure Analysis of Gas Turbine Air Intake Filter
- 10.3 Manufacturing Process Analysis of Gas Turbine Air Intake Filter
- 10.4 Industry Chain Structure of Gas Turbine Air Intake Filter

#### 11 MARKETING, DISTRIBUTORS AND CUSTOMER

- 11.1 Sales Channel
  - 11.1.1 Direct Channels
  - 11.1.2 Indirect Channels



- 11.2 Gas Turbine Air Intake Filter Distributors
- 11.3 Gas Turbine Air Intake Filter Customer

# 12 WORLD FORECAST REVIEW FOR GAS TURBINE AIR INTAKE FILTER BY GEOGRAPHIC REGION

- 12.1 Global Gas Turbine Air Intake Filter Market Size Forecast by Region
- 12.1.1 Global Gas Turbine Air Intake Filter Forecast by Region (2024-2029)
- 12.1.2 Global Gas Turbine Air Intake Filter Annual Revenue Forecast by Region (2024-2029)
- 12.2 Americas Forecast by Country
- 12.3 APAC Forecast by Region
- 12.4 Europe Forecast by Country
- 12.5 Middle East & Africa Forecast by Country
- 12.6 Global Gas Turbine Air Intake Filter Forecast by Type
- 12.7 Global Gas Turbine Air Intake Filter Forecast by Application

#### 13 KEY PLAYERS ANALYSIS

- 13.1 Parker Hannifin
  - 13.1.1 Parker Hannifin Company Information
- 13.1.2 Parker Hannifin Gas Turbine Air Intake Filter Product Portfolios and Specifications
- 13.1.3 Parker Hannifin Gas Turbine Air Intake Filter Sales, Revenue, Price and Gross Margin (2018-2023)
  - 13.1.4 Parker Hannifin Main Business Overview
  - 13.1.5 Parker Hannifin Latest Developments
- 13.2 Freudenberg
  - 13.2.1 Freudenberg Company Information
- 13.2.2 Freudenberg Gas Turbine Air Intake Filter Product Portfolios and Specifications
- 13.2.3 Freudenberg Gas Turbine Air Intake Filter Sales, Revenue, Price and Gross Margin (2018-2023)
  - 13.2.4 Freudenberg Main Business Overview
  - 13.2.5 Freudenberg Latest Developments
- 13.3 Donaldson Company
  - 13.3.1 Donaldson Company Company Information
- 13.3.2 Donaldson Company Gas Turbine Air Intake Filter Product Portfolios and Specifications
  - 13.3.3 Donaldson Company Gas Turbine Air Intake Filter Sales, Revenue, Price and



#### Gross Margin (2018-2023)

- 13.3.4 Donaldson Company Main Business Overview
- 13.3.5 Donaldson Company Latest Developments
- 13.4 Camfil
  - 13.4.1 Camfil Company Information
  - 13.4.2 Camfil Gas Turbine Air Intake Filter Product Portfolios and Specifications
- 13.4.3 Camfil Gas Turbine Air Intake Filter Sales, Revenue, Price and Gross Margin (2018-2023)
  - 13.4.4 Camfil Main Business Overview
  - 13.4.5 Camfil Latest Developments
- 13.5 Pall
  - 13.5.1 Pall Company Information
  - 13.5.2 Pall Gas Turbine Air Intake Filter Product Portfolios and Specifications
- 13.5.3 Pall Gas Turbine Air Intake Filter Sales, Revenue, Price and Gross Margin (2018-2023)
  - 13.5.4 Pall Main Business Overview
  - 13.5.5 Pall Latest Developments
- 13.6 EMW filtertechnik
  - 13.6.1 EMW filtertechnik Company Information
- 13.6.2 EMW filtertechnik Gas Turbine Air Intake Filter Product Portfolios and Specifications
- 13.6.3 EMW filtertechnik Gas Turbine Air Intake Filter Sales, Revenue, Price and Gross Margin (2018-2023)
  - 13.6.4 EMW filtertechnik Main Business Overview
  - 13.6.5 EMW filtertechnik Latest Developments
- 13.7 Nordic Air Filtration (Hengst Group)
  - 13.7.1 Nordic Air Filtration (Hengst Group) Company Information
- 13.7.2 Nordic Air Filtration (Hengst Group) Gas Turbine Air Intake Filter Product Portfolios and Specifications
- 13.7.3 Nordic Air Filtration (Hengst Group) Gas Turbine Air Intake Filter Sales, Revenue, Price and Gross Margin (2018-2023)
  - 13.7.4 Nordic Air Filtration (Hengst Group) Main Business Overview
  - 13.7.5 Nordic Air Filtration (Hengst Group) Latest Developments
- 13.8 Engineered Filtration Systems (EFS)
  - 13.8.1 Engineered Filtration Systems (EFS) Company Information
- 13.8.2 Engineered Filtration Systems (EFS) Gas Turbine Air Intake Filter Product Portfolios and Specifications
- 13.8.3 Engineered Filtration Systems (EFS) Gas Turbine Air Intake Filter Sales, Revenue, Price and Gross Margin (2018-2023)



- 13.8.4 Engineered Filtration Systems (EFS) Main Business Overview
- 13.8.5 Engineered Filtration Systems (EFS) Latest Developments
- 13.9 PNC Co., Ltd
  - 13.9.1 PNC Co., Ltd Company Information
  - 13.9.2 PNC Co., Ltd Gas Turbine Air Intake Filter Product Portfolios and Specifications
- 13.9.3 PNC Co., Ltd Gas Turbine Air Intake Filter Sales, Revenue, Price and Gross Margin (2018-2023)
  - 13.9.4 PNC Co., Ltd Main Business Overview
  - 13.9.5 PNC Co., Ltd Latest Developments
- 13.10 Air Filters
  - 13.10.1 Air Filters Company Information
  - 13.10.2 Air Filters Gas Turbine Air Intake Filter Product Portfolios and Specifications
- 13.10.3 Air Filters Gas Turbine Air Intake Filter Sales, Revenue, Price and Gross Margin (2018-2023)
  - 13.10.4 Air Filters Main Business Overview
  - 13.10.5 Air Filters Latest Developments
- 13.11 Mikropor
  - 13.11.1 Mikropor Company Information
  - 13.11.2 Mikropor Gas Turbine Air Intake Filter Product Portfolios and Specifications
- 13.11.3 Mikropor Gas Turbine Air Intake Filter Sales, Revenue, Price and Gross Margin (2018-2023)
  - 13.11.4 Mikropor Main Business Overview
  - 13.11.5 Mikropor Latest Developments
- 13.12 WL Gore & Associates
  - 13.12.1 WL Gore & Associates Company Information
- 13.12.2 WL Gore & Associates Gas Turbine Air Intake Filter Product Portfolios and Specifications
- 13.12.3 WL Gore & Associates Gas Turbine Air Intake Filter Sales, Revenue, Price and Gross Margin (2018-2023)
  - 13.12.4 WL Gore & Associates Main Business Overview
  - 13.12.5 WL Gore & Associates Latest Developments
- 13.13 AAF International
  - 13.13.1 AAF International Company Information
- 13.13.2 AAF International Gas Turbine Air Intake Filter Product Portfolios and Specifications
- 13.13.3 AAF International Gas Turbine Air Intake Filter Sales, Revenue, Price and Gross Margin (2018-2023)
  - 13.13.4 AAF International Main Business Overview
  - 13.13.5 AAF International Latest Developments



- 13.14 Nederman MikroPul
  - 13.14.1 Nederman MikroPul Company Information
- 13.14.2 Nederman MikroPul Gas Turbine Air Intake Filter Product Portfolios and Specifications
- 13.14.3 Nederman MikroPul Gas Turbine Air Intake Filter Sales, Revenue, Price and Gross Margin (2018-2023)
  - 13.14.4 Nederman MikroPul Main Business Overview
  - 13.14.5 Nederman MikroPul Latest Developments
- 13.15 Hollingsworth and Vose
  - 13.15.1 Hollingsworth and Vose Company Information
- 13.15.2 Hollingsworth and Vose Gas Turbine Air Intake Filter Product Portfolios and Specifications
- 13.15.3 Hollingsworth and Vose Gas Turbine Air Intake Filter Sales, Revenue, Price and Gross Margin (2018-2023)
  - 13.15.4 Hollingsworth and Vose Main Business Overview
  - 13.15.5 Hollingsworth and Vose Latest Developments
- 13.16 B&H INDUSTRIAL
  - 13.16.1 B&H INDUSTRIAL Company Information
- 13.16.2 B&H INDUSTRIAL Gas Turbine Air Intake Filter Product Portfolios and Specifications
- 13.16.3 B&H INDUSTRIAL Gas Turbine Air Intake Filter Sales, Revenue, Price and Gross Margin (2018-2023)
  - 13.16.4 B&H INDUSTRIAL Main Business Overview
  - 13.16.5 B&H INDUSTRIAL Latest Developments
- **13.17 FILT AIR** 
  - 13.17.1 FILT AIR Company Information
  - 13.17.2 FILT AIR Gas Turbine Air Intake Filter Product Portfolios and Specifications
- 13.17.3 FILT AIR Gas Turbine Air Intake Filter Sales, Revenue, Price and Gross Margin (2018-2023)
  - 13.17.4 FILT AIR Main Business Overview
  - 13.17.5 FILT AIR Latest Developments
- 13.18 Koch Filter
  - 13.18.1 Koch Filter Company Information
  - 13.18.2 Koch Filter Gas Turbine Air Intake Filter Product Portfolios and Specifications
- 13.18.3 Koch Filter Gas Turbine Air Intake Filter Sales, Revenue, Price and Gross Margin (2018-2023)
  - 13.18.4 Koch Filter Main Business Overview
  - 13.18.5 Koch Filter Latest Developments



# 14 RESEARCH FINDINGS AND CONCLUSION



# **List Of Tables**

#### LIST OF TABLES

- Table 1. Gas Turbine Air Intake Filter Annual Sales CAGR by Geographic Region (2018, 2022 & 2029) & (\$ millions)
- Table 2. Gas Turbine Air Intake Filter Annual Sales CAGR by Country/Region (2018, 2022 & 2029) & (\$ millions)
- Table 3. Major Players of V-Bank Filters
- Table 4. Major Players of Self-Cleaning Filters
- Table 5. Major Players of High-Efficiency Filters
- Table 6. Major Players of Pre Filters
- Table 7. Major Players of Others
- Table 8. Global Gas Turbine Air Intake Filter Sales by Type (2018-2023) & (K Units)
- Table 9. Global Gas Turbine Air Intake Filter Sales Market Share by Type (2018-2023)
- Table 10. Global Gas Turbine Air Intake Filter Revenue by Type (2018-2023) & (\$ million)
- Table 11. Global Gas Turbine Air Intake Filter Revenue Market Share by Type (2018-2023)
- Table 12. Global Gas Turbine Air Intake Filter Sale Price by Type (2018-2023) & (US\$/Unit)
- Table 13. Global Gas Turbine Air Intake Filter Sales by Application (2018-2023) & (K Units)
- Table 14. Global Gas Turbine Air Intake Filter Sales Market Share by Application (2018-2023)
- Table 15. Global Gas Turbine Air Intake Filter Revenue by Application (2018-2023)
- Table 16. Global Gas Turbine Air Intake Filter Revenue Market Share by Application (2018-2023)
- Table 17. Global Gas Turbine Air Intake Filter Sale Price by Application (2018-2023) & (US\$/Unit)
- Table 18. Global Gas Turbine Air Intake Filter Sales by Company (2018-2023) & (K Units)
- Table 19. Global Gas Turbine Air Intake Filter Sales Market Share by Company (2018-2023)
- Table 20. Global Gas Turbine Air Intake Filter Revenue by Company (2018-2023) (\$ Millions)
- Table 21. Global Gas Turbine Air Intake Filter Revenue Market Share by Company (2018-2023)
- Table 22. Global Gas Turbine Air Intake Filter Sale Price by Company (2018-2023) &



(US\$/Unit)

Table 23. Key Manufacturers Gas Turbine Air Intake Filter Producing Area Distribution and Sales Area

Table 24. Players Gas Turbine Air Intake Filter Products Offered

Table 25. Gas Turbine Air Intake Filter Concentration Ratio (CR3, CR5 and CR10) & (2018-2023)

Table 26. New Products and Potential Entrants

Table 27. Mergers & Acquisitions, Expansion

Table 28. Global Gas Turbine Air Intake Filter Sales by Geographic Region (2018-2023) & (K Units)

Table 29. Global Gas Turbine Air Intake Filter Sales Market Share Geographic Region (2018-2023)

Table 30. Global Gas Turbine Air Intake Filter Revenue by Geographic Region (2018-2023) & (\$ millions)

Table 31. Global Gas Turbine Air Intake Filter Revenue Market Share by Geographic Region (2018-2023)

Table 32. Global Gas Turbine Air Intake Filter Sales by Country/Region (2018-2023) & (K Units)

Table 33. Global Gas Turbine Air Intake Filter Sales Market Share by Country/Region (2018-2023)

Table 34. Global Gas Turbine Air Intake Filter Revenue by Country/Region (2018-2023) & (\$ millions)

Table 35. Global Gas Turbine Air Intake Filter Revenue Market Share by Country/Region (2018-2023)

Table 36. Americas Gas Turbine Air Intake Filter Sales by Country (2018-2023) & (K Units)

Table 37. Americas Gas Turbine Air Intake Filter Sales Market Share by Country (2018-2023)

Table 38. Americas Gas Turbine Air Intake Filter Revenue by Country (2018-2023) & (\$ Millions)

Table 39. Americas Gas Turbine Air Intake Filter Revenue Market Share by Country (2018-2023)

Table 40. Americas Gas Turbine Air Intake Filter Sales by Type (2018-2023) & (K Units)

Table 41. Americas Gas Turbine Air Intake Filter Sales by Application (2018-2023) & (K Units)

Table 42. APAC Gas Turbine Air Intake Filter Sales by Region (2018-2023) & (K Units)

Table 43. APAC Gas Turbine Air Intake Filter Sales Market Share by Region (2018-2023)

Table 44. APAC Gas Turbine Air Intake Filter Revenue by Region (2018-2023) & (\$



#### Millions)

- Table 45. APAC Gas Turbine Air Intake Filter Revenue Market Share by Region (2018-2023)
- Table 46. APAC Gas Turbine Air Intake Filter Sales by Type (2018-2023) & (K Units)
- Table 47. APAC Gas Turbine Air Intake Filter Sales by Application (2018-2023) & (K Units)
- Table 48. Europe Gas Turbine Air Intake Filter Sales by Country (2018-2023) & (K Units)
- Table 49. Europe Gas Turbine Air Intake Filter Sales Market Share by Country (2018-2023)
- Table 50. Europe Gas Turbine Air Intake Filter Revenue by Country (2018-2023) & (\$ Millions)
- Table 51. Europe Gas Turbine Air Intake Filter Revenue Market Share by Country (2018-2023)
- Table 52. Europe Gas Turbine Air Intake Filter Sales by Type (2018-2023) & (K Units)
- Table 53. Europe Gas Turbine Air Intake Filter Sales by Application (2018-2023) & (K Units)
- Table 54. Middle East & Africa Gas Turbine Air Intake Filter Sales by Country (2018-2023) & (K Units)
- Table 55. Middle East & Africa Gas Turbine Air Intake Filter Sales Market Share by Country (2018-2023)
- Table 56. Middle East & Africa Gas Turbine Air Intake Filter Revenue by Country (2018-2023) & (\$ Millions)
- Table 57. Middle East & Africa Gas Turbine Air Intake Filter Revenue Market Share by Country (2018-2023)
- Table 58. Middle East & Africa Gas Turbine Air Intake Filter Sales by Type (2018-2023) & (K Units)
- Table 59. Middle East & Africa Gas Turbine Air Intake Filter Sales by Application (2018-2023) & (K Units)
- Table 60. Key Market Drivers & Growth Opportunities of Gas Turbine Air Intake Filter
- Table 61. Key Market Challenges & Risks of Gas Turbine Air Intake Filter
- Table 62. Key Industry Trends of Gas Turbine Air Intake Filter
- Table 63. Gas Turbine Air Intake Filter Raw Material
- Table 64. Key Suppliers of Raw Materials
- Table 65. Gas Turbine Air Intake Filter Distributors List
- Table 66. Gas Turbine Air Intake Filter Customer List
- Table 67. Global Gas Turbine Air Intake Filter Sales Forecast by Region (2024-2029) & (K Units)
- Table 68. Global Gas Turbine Air Intake Filter Revenue Forecast by Region



(2024-2029) & (\$ millions)

Table 69. Americas Gas Turbine Air Intake Filter Sales Forecast by Country (2024-2029) & (K Units)

Table 70. Americas Gas Turbine Air Intake Filter Revenue Forecast by Country (2024-2029) & (\$ millions)

Table 71. APAC Gas Turbine Air Intake Filter Sales Forecast by Region (2024-2029) & (K Units)

Table 72. APAC Gas Turbine Air Intake Filter Revenue Forecast by Region (2024-2029) & (\$ millions)

Table 73. Europe Gas Turbine Air Intake Filter Sales Forecast by Country (2024-2029) & (K Units)

Table 74. Europe Gas Turbine Air Intake Filter Revenue Forecast by Country (2024-2029) & (\$ millions)

Table 75. Middle East & Africa Gas Turbine Air Intake Filter Sales Forecast by Country (2024-2029) & (K Units)

Table 76. Middle East & Africa Gas Turbine Air Intake Filter Revenue Forecast by Country (2024-2029) & (\$ millions)

Table 77. Global Gas Turbine Air Intake Filter Sales Forecast by Type (2024-2029) & (K Units)

Table 78. Global Gas Turbine Air Intake Filter Revenue Forecast by Type (2024-2029) & (\$ Millions)

Table 79. Global Gas Turbine Air Intake Filter Sales Forecast by Application (2024-2029) & (K Units)

Table 80. Global Gas Turbine Air Intake Filter Revenue Forecast by Application (2024-2029) & (\$ Millions)

Table 81. Parker Hannifin Basic Information, Gas Turbine Air Intake Filter Manufacturing Base, Sales Area and Its Competitors

Table 82. Parker Hannifin Gas Turbine Air Intake Filter Product Portfolios and Specifications

Table 83. Parker Hannifin Gas Turbine Air Intake Filter Sales (K Units), Revenue (\$ Million), Price (US\$/Unit) and Gross Margin (2018-2023)

Table 84. Parker Hannifin Main Business

Table 85. Parker Hannifin Latest Developments

Table 86. Freudenberg Basic Information, Gas Turbine Air Intake Filter Manufacturing Base, Sales Area and Its Competitors

Table 87. Freudenberg Gas Turbine Air Intake Filter Product Portfolios and Specifications

Table 88. Freudenberg Gas Turbine Air Intake Filter Sales (K Units), Revenue (\$ Million), Price (US\$/Unit) and Gross Margin (2018-2023)



Table 89. Freudenberg Main Business

Table 90. Freudenberg Latest Developments

Table 91. Donaldson Company Basic Information, Gas Turbine Air Intake Filter

Manufacturing Base, Sales Area and Its Competitors

Table 92. Donaldson Company Gas Turbine Air Intake Filter Product Portfolios and Specifications

Table 93. Donaldson Company Gas Turbine Air Intake Filter Sales (K Units), Revenue (\$ Million), Price (US\$/Unit) and Gross Margin (2018-2023)

Table 94. Donaldson Company Main Business

Table 95. Donaldson Company Latest Developments

Table 96. Camfil Basic Information, Gas Turbine Air Intake Filter Manufacturing Base,

Sales Area and Its Competitors

Table 97. Camfil Gas Turbine Air Intake Filter Product Portfolios and Specifications

Table 98. Camfil Gas Turbine Air Intake Filter Sales (K Units), Revenue (\$ Million),

Price (US\$/Unit) and Gross Margin (2018-2023)

Table 99. Camfil Main Business

Table 100. Camfil Latest Developments

Table 101. Pall Basic Information, Gas Turbine Air Intake Filter Manufacturing Base,

Sales Area and Its Competitors

Table 102. Pall Gas Turbine Air Intake Filter Product Portfolios and Specifications

Table 103. Pall Gas Turbine Air Intake Filter Sales (K Units), Revenue (\$ Million), Price

(US\$/Unit) and Gross Margin (2018-2023)

Table 104. Pall Main Business

Table 105. Pall Latest Developments

Table 106. EMW filtertechnik Basic Information, Gas Turbine Air Intake Filter

Manufacturing Base, Sales Area and Its Competitors

Table 107. EMW filtertechnik Gas Turbine Air Intake Filter Product Portfolios and Specifications

Table 108. EMW filtertechnik Gas Turbine Air Intake Filter Sales (K Units), Revenue (\$ Million), Price (US\$/Unit) and Gross Margin (2018-2023)

Table 109. EMW filtertechnik Main Business

Table 110. EMW filtertechnik Latest Developments

Table 111. Nordic Air Filtration (Hengst Group) Basic Information, Gas Turbine Air

Intake Filter Manufacturing Base, Sales Area and Its Competitors

Table 112. Nordic Air Filtration (Hengst Group) Gas Turbine Air Intake Filter Product Portfolios and Specifications

Table 113. Nordic Air Filtration (Hengst Group) Gas Turbine Air Intake Filter Sales (K

Units), Revenue (\$ Million), Price (US\$/Unit) and Gross Margin (2018-2023)

Table 114. Nordic Air Filtration (Hengst Group) Main Business



Table 115. Nordic Air Filtration (Hengst Group) Latest Developments

Table 116. Engineered Filtration Systems (EFS) Basic Information, Gas Turbine Air Intake Filter Manufacturing Base, Sales Area and Its Competitors

Thake Filler Manufacturing base, Sales Area and its Competitors

Table 117. Engineered Filtration Systems (EFS) Gas Turbine Air Intake Filter Product Portfolios and Specifications

Table 118. Engineered Filtration Systems (EFS) Gas Turbine Air Intake Filter Sales (K

Units), Revenue (\$ Million), Price (US\$/Unit) and Gross Margin (2018-2023)

Table 119. Engineered Filtration Systems (EFS) Main Business

Table 120. Engineered Filtration Systems (EFS) Latest Developments

Table 121. PNC Co., Ltd Basic Information, Gas Turbine Air Intake Filter Manufacturing

Base, Sales Area and Its Competitors

Table 122. PNC Co., Ltd Gas Turbine Air Intake Filter Product Portfolios and Specifications

Table 123. PNC Co., Ltd Gas Turbine Air Intake Filter Sales (K Units), Revenue (\$

Million), Price (US\$/Unit) and Gross Margin (2018-2023)

Table 124. PNC Co., Ltd Main Business

Table 125. PNC Co., Ltd Latest Developments

Table 126. Air Filters Basic Information, Gas Turbine Air Intake Filter Manufacturing

Base, Sales Area and Its Competitors

Table 127. Air Filters Gas Turbine Air Intake Filter Product Portfolios and Specifications

Table 128. Air Filters Gas Turbine Air Intake Filter Sales (K Units), Revenue (\$ Million),

Price (US\$/Unit) and Gross Margin (2018-2023)

Table 129. Air Filters Main Business

Table 130. Air Filters Latest Developments

Table 131. Mikropor Basic Information, Gas Turbine Air Intake Filter Manufacturing

Base, Sales Area and Its Competitors

Table 132. Mikropor Gas Turbine Air Intake Filter Product Portfolios and Specifications

Table 133. Mikropor Gas Turbine Air Intake Filter Sales (K Units), Revenue (\$ Million),

Price (US\$/Unit) and Gross Margin (2018-2023)

Table 134. Mikropor Main Business

Table 135. Mikropor Latest Developments

Table 136. WL Gore & Associates Basic Information, Gas Turbine Air Intake Filter

Manufacturing Base, Sales Area and Its Competitors

Table 137. WL Gore & Associates Gas Turbine Air Intake Filter Product Portfolios and Specifications

Table 138. WL Gore & Associates Gas Turbine Air Intake Filter Sales (K Units),

Revenue (\$ Million), Price (US\$/Unit) and Gross Margin (2018-2023)

Table 139. WL Gore & Associates Main Business

Table 140. WL Gore & Associates Latest Developments



Table 141. AAF International Basic Information, Gas Turbine Air Intake Filter Manufacturing Base, Sales Area and Its Competitors

Table 142. AAF International Gas Turbine Air Intake Filter Product Portfolios and Specifications

Table 143. AAF International Gas Turbine Air Intake Filter Sales (K Units), Revenue (\$ Million), Price (US\$/Unit) and Gross Margin (2018-2023)

Table 144. AAF International Main Business

Table 145. AAF International Latest Developments

Table 146. Nederman MikroPul Basic Information, Gas Turbine Air Intake Filter Manufacturing Base, Sales Area and Its Competitors

Table 147. Nederman MikroPul Gas Turbine Air Intake Filter Product Portfolios and Specifications

Table 148. Nederman MikroPul Gas Turbine Air Intake Filter Sales (K Units), Revenue (\$ Million), Price (US\$/Unit) and Gross Margin (2018-2023)

Table 149. Nederman MikroPul Main Business

Table 150. Nederman MikroPul Latest Developments

Table 151. Hollingsworth and Vose Basic Information, Gas Turbine Air Intake Filter Manufacturing Base, Sales Area and Its Competitors

Table 152. Hollingsworth and Vose Gas Turbine Air Intake Filter Product Portfolios and Specifications

Table 153. Hollingsworth and Vose Gas Turbine Air Intake Filter Sales (K Units),

Revenue (\$ Million), Price (US\$/Unit) and Gross Margin (2018-2023)

Table 154. Hollingsworth and Vose Main Business

Table 155. Hollingsworth and Vose Latest Developments

Table 156. B&H INDUSTRIAL Basic Information, Gas Turbine Air Intake Filter

Manufacturing Base, Sales Area and Its Competitors

Table 157. B&H INDUSTRIAL Gas Turbine Air Intake Filter Product Portfolios and Specifications

Table 158. B&H INDUSTRIAL Gas Turbine Air Intake Filter Sales (K Units), Revenue (\$ Million), Price (US\$/Unit) and Gross Margin (2018-2023)

Table 159. B&H INDUSTRIAL Main Business

Table 160. B&H INDUSTRIAL Latest Developments

Table 161. FILT AIR Basic Information, Gas Turbine Air Intake Filter Manufacturing Base, Sales Area and Its Competitors

Table 162. FILT AIR Gas Turbine Air Intake Filter Product Portfolios and Specifications

Table 163. FILT AIR Gas Turbine Air Intake Filter Sales (K Units), Revenue (\$ Million),

Price (US\$/Unit) and Gross Margin (2018-2023)

Table 164. FILT AIR Main Business

Table 165. FILT AIR Latest Developments



Table 166. Koch Filter Basic Information, Gas Turbine Air Intake Filter Manufacturing Base, Sales Area and Its Competitors

Table 167. Koch Filter Gas Turbine Air Intake Filter Product Portfolios and Specifications

Table 168. Koch Filter Gas Turbine Air Intake Filter Sales (K Units), Revenue (\$ Million), Price (US\$/Unit) and Gross Margin (2018-2023)

Table 169. Koch Filter Main Business

Table 170. Koch Filter Latest Developments



# **List Of Figures**

#### LIST OF FIGURES

- Figure 1. Picture of Gas Turbine Air Intake Filter
- Figure 2. Gas Turbine Air Intake Filter Report Years Considered
- Figure 3. Research Objectives
- Figure 4. Research Methodology
- Figure 5. Research Process and Data Source
- Figure 6. Global Gas Turbine Air Intake Filter Sales Growth Rate 2018-2029 (K Units)
- Figure 7. Global Gas Turbine Air Intake Filter Revenue Growth Rate 2018-2029 (\$ Millions)
- Figure 8. Gas Turbine Air Intake Filter Sales by Region (2018, 2022 & 2029) & (\$ Millions)
- Figure 9. Product Picture of V-Bank Filters
- Figure 10. Product Picture of Self-Cleaning Filters
- Figure 11. Product Picture of High-Efficiency Filters
- Figure 12. Product Picture of Pre Filters
- Figure 13. Product Picture of Others
- Figure 14. Global Gas Turbine Air Intake Filter Sales Market Share by Type in 2022
- Figure 15. Global Gas Turbine Air Intake Filter Revenue Market Share by Type (2018-2023)
- Figure 16. Gas Turbine Air Intake Filter Consumed in Gas Turbine
- Figure 17. Global Gas Turbine Air Intake Filter Market: Gas Turbine (2018-2023) & (K Units)
- Figure 18. Gas Turbine Air Intake Filter Consumed in Compressor
- Figure 19. Global Gas Turbine Air Intake Filter Market: Compressor (2018-2023) & (K Units)
- Figure 20. Gas Turbine Air Intake Filter Consumed in Others
- Figure 21. Global Gas Turbine Air Intake Filter Market: Others (2018-2023) & (K Units)
- Figure 22. Global Gas Turbine Air Intake Filter Sales Market Share by Application (2022)
- Figure 23. Global Gas Turbine Air Intake Filter Revenue Market Share by Application in 2022
- Figure 24. Gas Turbine Air Intake Filter Sales Market by Company in 2022 (K Units)
- Figure 25. Global Gas Turbine Air Intake Filter Sales Market Share by Company in 2022
- Figure 26. Gas Turbine Air Intake Filter Revenue Market by Company in 2022 (\$ Million)
- Figure 27. Global Gas Turbine Air Intake Filter Revenue Market Share by Company in 2022



- Figure 28. Global Gas Turbine Air Intake Filter Sales Market Share by Geographic Region (2018-2023)
- Figure 29. Global Gas Turbine Air Intake Filter Revenue Market Share by Geographic Region in 2022
- Figure 30. Americas Gas Turbine Air Intake Filter Sales 2018-2023 (K Units)
- Figure 31. Americas Gas Turbine Air Intake Filter Revenue 2018-2023 (\$ Millions)
- Figure 32. APAC Gas Turbine Air Intake Filter Sales 2018-2023 (K Units)
- Figure 33. APAC Gas Turbine Air Intake Filter Revenue 2018-2023 (\$ Millions)
- Figure 34. Europe Gas Turbine Air Intake Filter Sales 2018-2023 (K Units)
- Figure 35. Europe Gas Turbine Air Intake Filter Revenue 2018-2023 (\$ Millions)
- Figure 36. Middle East & Africa Gas Turbine Air Intake Filter Sales 2018-2023 (K Units)
- Figure 37. Middle East & Africa Gas Turbine Air Intake Filter Revenue 2018-2023 (\$ Millions)
- Figure 38. Americas Gas Turbine Air Intake Filter Sales Market Share by Country in 2022
- Figure 39. Americas Gas Turbine Air Intake Filter Revenue Market Share by Country in 2022
- Figure 40. Americas Gas Turbine Air Intake Filter Sales Market Share by Type (2018-2023)
- Figure 41. Americas Gas Turbine Air Intake Filter Sales Market Share by Application (2018-2023)
- Figure 42. United States Gas Turbine Air Intake Filter Revenue Growth 2018-2023 (\$ Millions)
- Figure 43. Canada Gas Turbine Air Intake Filter Revenue Growth 2018-2023 (\$ Millions)
- Figure 44. Mexico Gas Turbine Air Intake Filter Revenue Growth 2018-2023 (\$ Millions)
- Figure 45. Brazil Gas Turbine Air Intake Filter Revenue Growth 2018-2023 (\$ Millions)
- Figure 46. APAC Gas Turbine Air Intake Filter Sales Market Share by Region in 2022
- Figure 47. APAC Gas Turbine Air Intake Filter Revenue Market Share by Regions in 2022
- Figure 48. APAC Gas Turbine Air Intake Filter Sales Market Share by Type (2018-2023)
- Figure 49. APAC Gas Turbine Air Intake Filter Sales Market Share by Application (2018-2023)
- Figure 50. China Gas Turbine Air Intake Filter Revenue Growth 2018-2023 (\$ Millions)
- Figure 51. Japan Gas Turbine Air Intake Filter Revenue Growth 2018-2023 (\$ Millions)
- Figure 52. South Korea Gas Turbine Air Intake Filter Revenue Growth 2018-2023 (\$ Millions)
- Figure 53. Southeast Asia Gas Turbine Air Intake Filter Revenue Growth 2018-2023 (\$ Millions)



- Figure 54. India Gas Turbine Air Intake Filter Revenue Growth 2018-2023 (\$ Millions)
- Figure 55. Australia Gas Turbine Air Intake Filter Revenue Growth 2018-2023 (\$ Millions)
- Figure 56. China Taiwan Gas Turbine Air Intake Filter Revenue Growth 2018-2023 (\$ Millions)
- Figure 57. Europe Gas Turbine Air Intake Filter Sales Market Share by Country in 2022
- Figure 58. Europe Gas Turbine Air Intake Filter Revenue Market Share by Country in 2022
- Figure 59. Europe Gas Turbine Air Intake Filter Sales Market Share by Type (2018-2023)
- Figure 60. Europe Gas Turbine Air Intake Filter Sales Market Share by Application (2018-2023)
- Figure 61. Germany Gas Turbine Air Intake Filter Revenue Growth 2018-2023 (\$ Millions)
- Figure 62. France Gas Turbine Air Intake Filter Revenue Growth 2018-2023 (\$ Millions)
- Figure 63. UK Gas Turbine Air Intake Filter Revenue Growth 2018-2023 (\$ Millions)
- Figure 64. Italy Gas Turbine Air Intake Filter Revenue Growth 2018-2023 (\$ Millions)
- Figure 65. Russia Gas Turbine Air Intake Filter Revenue Growth 2018-2023 (\$ Millions)
- Figure 66. Middle East & Africa Gas Turbine Air Intake Filter Sales Market Share by Country in 2022
- Figure 67. Middle East & Africa Gas Turbine Air Intake Filter Revenue Market Share by Country in 2022
- Figure 68. Middle East & Africa Gas Turbine Air Intake Filter Sales Market Share by Type (2018-2023)
- Figure 69. Middle East & Africa Gas Turbine Air Intake Filter Sales Market Share by Application (2018-2023)
- Figure 70. Egypt Gas Turbine Air Intake Filter Revenue Growth 2018-2023 (\$ Millions)
- Figure 71. South Africa Gas Turbine Air Intake Filter Revenue Growth 2018-2023 (\$ Millions)
- Figure 72. Israel Gas Turbine Air Intake Filter Revenue Growth 2018-2023 (\$ Millions)
- Figure 73. Turkey Gas Turbine Air Intake Filter Revenue Growth 2018-2023 (\$ Millions)
- Figure 74. GCC Country Gas Turbine Air Intake Filter Revenue Growth 2018-2023 (\$ Millions)
- Figure 75. Manufacturing Cost Structure Analysis of Gas Turbine Air Intake Filter in 2022
- Figure 76. Manufacturing Process Analysis of Gas Turbine Air Intake Filter
- Figure 77. Industry Chain Structure of Gas Turbine Air Intake Filter
- Figure 78. Channels of Distribution
- Figure 79. Global Gas Turbine Air Intake Filter Sales Market Forecast by Region



(2024-2029)

Figure 80. Global Gas Turbine Air Intake Filter Revenue Market Share Forecast by Region (2024-2029)

Figure 81. Global Gas Turbine Air Intake Filter Sales Market Share Forecast by Type (2024-2029)

Figure 82. Global Gas Turbine Air Intake Filter Revenue Market Share Forecast by Type (2024-2029)

Figure 83. Global Gas Turbine Air Intake Filter Sales Market Share Forecast by Application (2024-2029)

Figure 84. Global Gas Turbine Air Intake Filter Revenue Market Share Forecast by Application (2024-2029)



#### I would like to order

Product name: Global Gas Turbine Air Intake Filter Market Growth 2023-2029

Product link: <a href="https://marketpublishers.com/r/G5D7CB7327CAEN.html">https://marketpublishers.com/r/G5D7CB7327CAEN.html</a>

Price: US\$ 3,660.00 (Single User License / Electronic Delivery)

If you want to order Corporate License or Hard Copy, please, contact our Customer

Service:

info@marketpublishers.com

# **Payment**

To pay by Credit Card (Visa, MasterCard, American Express, PayPal), please, click button on product page <a href="https://marketpublishers.com/r/G5D7CB7327CAEN.html">https://marketpublishers.com/r/G5D7CB7327CAEN.html</a>

To pay by Wire Transfer, please, fill in your contact details in the form below:

First name:		
Last name:		
Email:		
Company:		
Address:		
City:		
Zip code:		
Country:		
Tel:		
Fax:		
Your message:		
	**All fields are required	
	Custumer signature	

Please, note that by ordering from marketpublishers.com you are agreeing to our Terms & Conditions at <a href="https://marketpublishers.com/docs/terms.html">https://marketpublishers.com/docs/terms.html</a>

To place an order via fax simply print this form, fill in the information below and fax the completed form to +44 20 7900 3970