

Global Gas Odorization System Market Growth 2023-2029

https://marketpublishers.com/r/G1C948B3EB1AEN.html

Date: November 2023

Pages: 119

Price: US\$ 3,660.00 (Single User License)

ID: G1C948B3EB1AEN

Abstracts

The report requires updating with new data and is sent in 48 hours after order is placed.

According to our LPI (LP Information) latest study, the global Gas Odorization System market size was valued at US\$ million in 2022. With growing demand in downstream market, the Gas Odorization System is forecast to a readjusted size of US\$ million by 2029 with a CAGR of % during review period.

The research report highlights the growth potential of the global Gas Odorization System market. Gas Odorization System are expected to show stable growth in the future market. However, product differentiation, reducing costs, and supply chain optimization remain crucial for the widespread adoption of Gas Odorization System. Market players need to invest in research and development, forge strategic partnerships, and align their offerings with evolving consumer preferences to capitalize on the immense opportunities presented by the Gas Odorization System market.

An odorant adding device adds odorant to fuel gas in a gas system that consumes fuel gas.

Key Features:

The report on Gas Odorization System market reflects various aspects and provide valuable insights into the industry.

Market Size and Growth: The research report provide an overview of the current size and growth of the Gas Odorization System market. It may include historical data, market segmentation by Type (e.g., Natural Gas, Biogas), and regional breakdowns.



Market Drivers and Challenges: The report can identify and analyse the factors driving the growth of the Gas Odorization System market, such as government regulations, environmental concerns, technological advancements, and changing consumer preferences. It can also highlight the challenges faced by the industry, including infrastructure limitations, range anxiety, and high upfront costs.

Competitive Landscape: The research report provides analysis of the competitive landscape within the Gas Odorization System market. It includes profiles of key players, their market share, strategies, and product offerings. The report can also highlight emerging players and their potential impact on the market.

Technological Developments: The research report can delve into the latest technological developments in the Gas Odorization System industry. This include advancements in Gas Odorization System technology, Gas Odorization System new entrants, Gas Odorization System new investment, and other innovations that are shaping the future of Gas Odorization System.

Downstream Procumbent Preference: The report can shed light on customer procumbent behaviour and adoption trends in the Gas Odorization System market. It includes factors influencing customer ' purchasing decisions, preferences for Gas Odorization System product.

Government Policies and Incentives: The research report analyse the impact of government policies and incentives on the Gas Odorization System market. This may include an assessment of regulatory frameworks, subsidies, tax incentives, and other measures aimed at promoting Gas Odorization System market. The report also evaluates the effectiveness of these policies in driving market growth.

Environmental Impact and Sustainability: The research report assess the environmental impact and sustainability aspects of the Gas Odorization System market.

Market Forecasts and Future Outlook: Based on the analysis conducted, the research report provide market forecasts and outlook for the Gas Odorization System industry. This includes projections of market size, growth rates, regional trends, and predictions on technological advancements and policy developments.

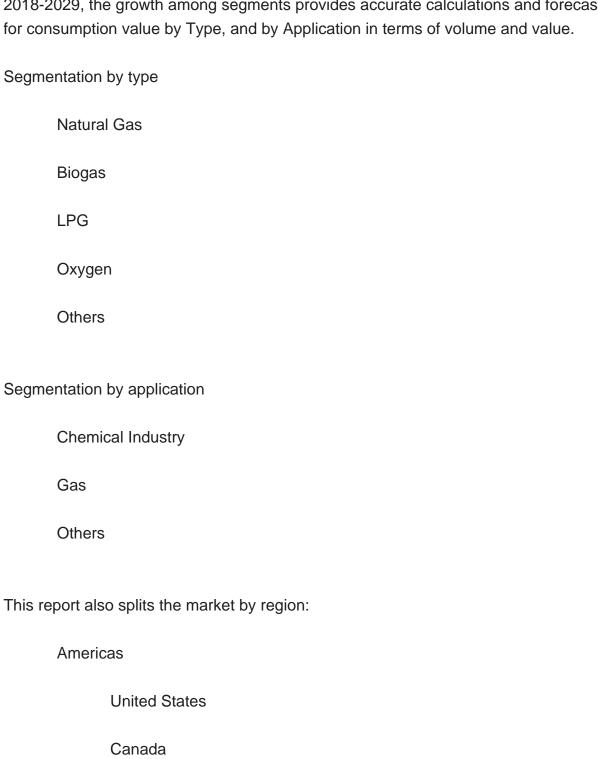
Recommendations and Opportunities: The report conclude with recommendations for industry stakeholders, policymakers, and investors. It highlights potential opportunities



for market players to capitalize on emerging trends, overcome challenges, and contribute to the growth and development of the Gas Odorization System market.

Market Segmentation:

Gas Odorization System market is split by Type and by Application. For the period 2018-2029, the growth among segments provides accurate calculations and forecasts





	Mexico	
	Brazil	
APAC		
	China	
	Japan	
	Korea	
	Southeast Asia	
	India	
	Australia	
Europe		
	Germany	
	France	
	UK	
	Italy	
	Russia	
Middle East & Africa		
	Egypt	
	South Africa	
	Israel	
	Today	

Turkey



GCC Countries

The below companies that are profiled have been selected based on inputs gathered from primary experts and analyzing the company's coverage, product portfolio, its market penetration.

LEWA GmbH
Ingersoll Rand
Yung Loong
FLUIDECO
EM Group
Linc Energy Systems
Global Detection Systems Corp
CAC Gas & Instrumentation
DMT
Varicon Pumps & Systems Pvt.
Pietro Fiorentini
Holland Supply Company
Tianjin Huayi Gas Equipment Co., Ltd.
Hebei Anxin Gas Equipment Co., Ltd.

Key Questions Addressed in this Report



What is the 10-year outlook for the global Gas Odorization System market?

What factors are driving Gas Odorization System market growth, globally and by region?

Which technologies are poised for the fastest growth by market and region?

How do Gas Odorization System market opportunities vary by end market size?

How does Gas Odorization System break out type, application?



Contents

The report requires updating with new data and is sent in 48 hours after order is placed.

According to our LPI (LP Information) latest study, the global Gas Odorization System market size was valued at US\$ million in 2022. With growing demand in downstream market, the Gas Odorization System is forecast to a readjusted size of US\$ million by 2029 with a CAGR of % during review period.

The research report highlights the growth potential of the global Gas Odorization System market. Gas Odorization System are expected to show stable growth in the future market. However, product differentiation, reducing costs, and supply chain optimization remain crucial for the widespread adoption of Gas Odorization System. Market players need to invest in research and development, forge strategic partnerships, and align their offerings with evolving consumer preferences to capitalize on the immense opportunities presented by the Gas Odorization System market.

An odorant adding device adds odorant to fuel gas in a gas system that consumes fuel gas.

Key Features:

The report on Gas Odorization System market reflects various aspects and provide valuable insights into the industry.

Market Size and Growth: The research report provide an overview of the current size and growth of the Gas Odorization System market. It may include historical data, market segmentation by Type (e.g., Natural Gas, Biogas), and regional breakdowns.

Market Drivers and Challenges: The report can identify and analyse the factors driving the growth of the Gas Odorization System market, such as government regulations, environmental concerns, technological advancements, and changing consumer preferences. It can also highlight the challenges faced by the industry, including infrastructure limitations, range anxiety, and high upfront costs.

Competitive Landscape: The research report provides analysis of the competitive landscape within the Gas Odorization System market. It includes profiles of key players, their market share, strategies, and product offerings. The report can also highlight



emerging players and their potential impact on the market.

Technological Developments: The research report can delve into the latest technological developments in the Gas Odorization System industry. This include advancements in Gas Odorization System technology, Gas Odorization System new entrants, Gas Odorization System new investment, and other innovations that are shaping the future of Gas Odorization System.

Downstream Procumbent Preference: The report can shed light on customer procumbent behaviour and adoption trends in the Gas Odorization System market. It includes factors influencing customer ' purchasing decisions, preferences for Gas Odorization System product.

Government Policies and Incentives: The research report analyse the impact of government policies and incentives on the Gas Odorization System market. This may include an assessment of regulatory frameworks, subsidies, tax incentives, and other measures aimed at promoting Gas Odorization System market. The report also evaluates the effectiveness of these policies in driving market growth.

Environmental Impact and Sustainability: The research report assess the environmental impact and sustainability aspects of the Gas Odorization System market.

Market Forecasts and Future Outlook: Based on the analysis conducted, the research report provide market forecasts and outlook for the Gas Odorization System industry. This includes projections of market size, growth rates, regional trends, and predictions on technological advancements and policy developments.

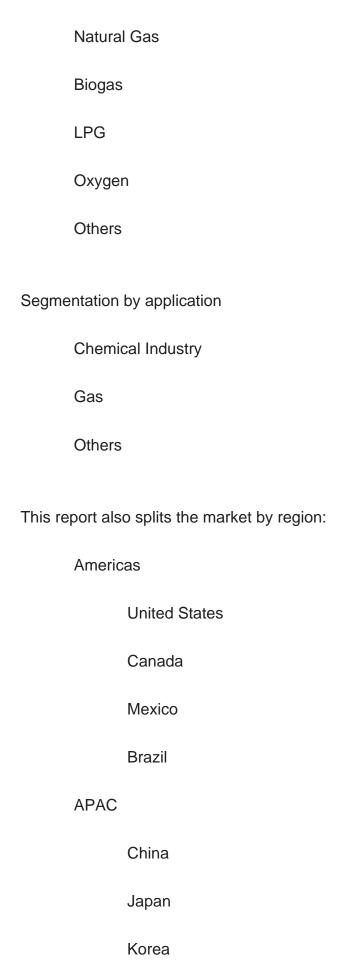
Recommendations and Opportunities: The report conclude with recommendations for industry stakeholders, policymakers, and investors. It highlights potential opportunities for market players to capitalize on emerging trends, overcome challenges, and contribute to the growth and development of the Gas Odorization System market.

Market Segmentation:


Gas Odorization System market is split by Type and by Application. For the period 2018-2029, the growth among segments provides accurate calculations and forecasts for consumption value by Type, and by Application in terms of volume and value.

Segmentation by type









The below companies that are profiled have been selected based on inputs gathered from primary experts and analyzing the company's coverage, product portfolio, its market penetration.

LEWA GmbH

Ingersoll Rand



Yung Loong		
FLUIDECO		
EM Group		
Linc Energy Systems		
Global Detection Systems Corp		
CAC Gas & Instrumentation		
DMT		
Varicon Pumps & Systems Pvt.		
Pietro Fiorentini		
Holland Supply Company		
Tianjin Huayi Gas Equipment Co., Ltd.		
Hebei Anxin Gas Equipment Co., Ltd.		
Key Questions Addressed in this Report		
What is the 10-year outlook for the global Gas Odorization System market?		
What factors are driving Gas Odorization System market growth, globally and by region?		
Which technologies are poised for the fastest growth by market and region?		
How do Gas Odorization System market opportunities vary by end market size?		
How does Gas Odorization System break out type, application?		



List Of Tables

LIST OF TABLES

- Table 1. Gas Odorization System Annual Sales CAGR by Geographic Region (2018,
- 2022 & 2029) & (\$ millions)
- Table 2. Gas Odorization System Annual Sales CAGR by Country/Region (2018, 2022
- & 2029) & (\$ millions)
- Table 3. Major Players of Natural Gas
- Table 4. Major Players of Biogas
- Table 5. Major Players of LPG
- Table 6. Major Players of Oxygen
- Table 7. Major Players of Others
- Table 8. Global Gas Odorization System Sales by Type (2018-2023) & (K Units)
- Table 9. Global Gas Odorization System Sales Market Share by Type (2018-2023)
- Table 10. Global Gas Odorization System Revenue by Type (2018-2023) & (\$ million)
- Table 11. Global Gas Odorization System Revenue Market Share by Type (2018-2023)
- Table 12. Global Gas Odorization System Sale Price by Type (2018-2023) & (US\$/Unit)
- Table 13. Global Gas Odorization System Sales by Application (2018-2023) & (K Units)
- Table 14. Global Gas Odorization System Sales Market Share by Application (2018-2023)
- Table 15. Global Gas Odorization System Revenue by Application (2018-2023)
- Table 16. Global Gas Odorization System Revenue Market Share by Application (2018-2023)
- Table 17. Global Gas Odorization System Sale Price by Application (2018-2023) & (US\$/Unit)
- Table 18. Global Gas Odorization System Sales by Company (2018-2023) & (K Units)
- Table 19. Global Gas Odorization System Sales Market Share by Company (2018-2023)
- Table 20. Global Gas Odorization System Revenue by Company (2018-2023) (\$ Millions)
- Table 21. Global Gas Odorization System Revenue Market Share by Company (2018-2023)
- Table 22. Global Gas Odorization System Sale Price by Company (2018-2023) & (US\$/Unit)
- Table 23. Key Manufacturers Gas Odorization System Producing Area Distribution and Sales Area
- Table 24. Players Gas Odorization System Products Offered
- Table 25. Gas Odorization System Concentration Ratio (CR3, CR5 and CR10) &



- (2018-2023)
- Table 26. New Products and Potential Entrants
- Table 27. Mergers & Acquisitions, Expansion
- Table 28. Global Gas Odorization System Sales by Geographic Region (2018-2023) & (K Units)
- Table 29. Global Gas Odorization System Sales Market Share Geographic Region (2018-2023)
- Table 30. Global Gas Odorization System Revenue by Geographic Region (2018-2023) & (\$ millions)
- Table 31. Global Gas Odorization System Revenue Market Share by Geographic Region (2018-2023)
- Table 32. Global Gas Odorization System Sales by Country/Region (2018-2023) & (K Units)
- Table 33. Global Gas Odorization System Sales Market Share by Country/Region (2018-2023)
- Table 34. Global Gas Odorization System Revenue by Country/Region (2018-2023) & (\$ millions)
- Table 35. Global Gas Odorization System Revenue Market Share by Country/Region (2018-2023)
- Table 36. Americas Gas Odorization System Sales by Country (2018-2023) & (K Units)
- Table 37. Americas Gas Odorization System Sales Market Share by Country (2018-2023)
- Table 38. Americas Gas Odorization System Revenue by Country (2018-2023) & (\$ Millions)
- Table 39. Americas Gas Odorization System Revenue Market Share by Country (2018-2023)
- Table 40. Americas Gas Odorization System Sales by Type (2018-2023) & (K Units)
- Table 41. Americas Gas Odorization System Sales by Application (2018-2023) & (K Units)
- Table 42. APAC Gas Odorization System Sales by Region (2018-2023) & (K Units)
- Table 43. APAC Gas Odorization System Sales Market Share by Region (2018-2023)
- Table 44. APAC Gas Odorization System Revenue by Region (2018-2023) & (\$ Millions)
- Table 45. APAC Gas Odorization System Revenue Market Share by Region (2018-2023)
- Table 46. APAC Gas Odorization System Sales by Type (2018-2023) & (K Units)
- Table 47. APAC Gas Odorization System Sales by Application (2018-2023) & (K Units)
- Table 48. Europe Gas Odorization System Sales by Country (2018-2023) & (K Units)
- Table 49. Europe Gas Odorization System Sales Market Share by Country (2018-2023)



- Table 50. Europe Gas Odorization System Revenue by Country (2018-2023) & (\$ Millions)
- Table 51. Europe Gas Odorization System Revenue Market Share by Country (2018-2023)
- Table 52. Europe Gas Odorization System Sales by Type (2018-2023) & (K Units)
- Table 53. Europe Gas Odorization System Sales by Application (2018-2023) & (K Units)
- Table 54. Middle East & Africa Gas Odorization System Sales by Country (2018-2023) & (K Units)
- Table 55. Middle East & Africa Gas Odorization System Sales Market Share by Country (2018-2023)
- Table 56. Middle East & Africa Gas Odorization System Revenue by Country (2018-2023) & (\$ Millions)
- Table 57. Middle East & Africa Gas Odorization System Revenue Market Share by Country (2018-2023)
- Table 58. Middle East & Africa Gas Odorization System Sales by Type (2018-2023) & (K Units)
- Table 59. Middle East & Africa Gas Odorization System Sales by Application (2018-2023) & (K Units)
- Table 60. Key Market Drivers & Growth Opportunities of Gas Odorization System
- Table 61. Key Market Challenges & Risks of Gas Odorization System
- Table 62. Key Industry Trends of Gas Odorization System
- Table 63. Gas Odorization System Raw Material
- Table 64. Key Suppliers of Raw Materials
- Table 65. Gas Odorization System Distributors List
- Table 66. Gas Odorization System Customer List
- Table 67. Global Gas Odorization System Sales Forecast by Region (2024-2029) & (K Units)
- Table 68. Global Gas Odorization System Revenue Forecast by Region (2024-2029) & (\$ millions)
- Table 69. Americas Gas Odorization System Sales Forecast by Country (2024-2029) & (K Units)
- Table 70. Americas Gas Odorization System Revenue Forecast by Country (2024-2029) & (\$ millions)
- Table 71. APAC Gas Odorization System Sales Forecast by Region (2024-2029) & (K Units)
- Table 72. APAC Gas Odorization System Revenue Forecast by Region (2024-2029) & (\$ millions)
- Table 73. Europe Gas Odorization System Sales Forecast by Country (2024-2029) & (K Units)



Table 74. Europe Gas Odorization System Revenue Forecast by Country (2024-2029) & (\$ millions)

Table 75. Middle East & Africa Gas Odorization System Sales Forecast by Country (2024-2029) & (K Units)

Table 76. Middle East & Africa Gas Odorization System Revenue Forecast by Country (2024-2029) & (\$ millions)

Table 77. Global Gas Odorization System Sales Forecast by Type (2024-2029) & (K Units)

Table 78. Global Gas Odorization System Revenue Forecast by Type (2024-2029) & (\$ Millions)

Table 79. Global Gas Odorization System Sales Forecast by Application (2024-2029) & (K Units)

Table 80. Global Gas Odorization System Revenue Forecast by Application (2024-2029) & (\$ Millions)

Table 81. LEWA GmbH Basic Information, Gas Odorization System Manufacturing Base, Sales Area and Its Competitors

Table 82. LEWA GmbH Gas Odorization System Product Portfolios and Specifications

Table 83. LEWA GmbH Gas Odorization System Sales (K Units), Revenue (\$ Million),

Price (US\$/Unit) and Gross Margin (2018-2023)

Table 84. LEWA GmbH Main Business

Table 85. LEWA GmbH Latest Developments

Table 86. Ingersoll Rand Basic Information, Gas Odorization System Manufacturing

Base, Sales Area and Its Competitors

Table 87. Ingersoll Rand Gas Odorization System Product Portfolios and Specifications

Table 88. Ingersoll Rand Gas Odorization System Sales (K Units), Revenue (\$ Million),

Price (US\$/Unit) and Gross Margin (2018-2023)

Table 89. Ingersoll Rand Main Business

Table 90. Ingersoll Rand Latest Developments

Table 91. Yung Loong Basic Information, Gas Odorization System Manufacturing Base, Sales Area and Its Competitors

Table 92. Yung Loong Gas Odorization System Product Portfolios and Specifications

Table 93. Yung Loong Gas Odorization System Sales (K Units), Revenue (\$ Million),

Price (US\$/Unit) and Gross Margin (2018-2023)

Table 94. Yung Loong Main Business

Table 95. Yung Loong Latest Developments

Table 96. FLUIDECO Basic Information, Gas Odorization System Manufacturing Base,

Sales Area and Its Competitors

Table 97. FLUIDECO Gas Odorization System Product Portfolios and Specifications

Table 98. FLUIDECO Gas Odorization System Sales (K Units), Revenue (\$ Million),



Price (US\$/Unit) and Gross Margin (2018-2023)

Table 99. FLUIDECO Main Business

Table 100. FLUIDECO Latest Developments

Table 101. EM Group Basic Information, Gas Odorization System Manufacturing Base,

Sales Area and Its Competitors

Table 102. EM Group Gas Odorization System Product Portfolios and Specifications

Table 103. EM Group Gas Odorization System Sales (K Units), Revenue (\$ Million),

Price (US\$/Unit) and Gross Margin (2018-2023)

Table 104. EM Group Main Business

Table 105. EM Group Latest Developments

Table 106. Linc Energy Systems Basic Information, Gas Odorization System

Manufacturing Base, Sales Area and Its Competitors

Table 107. Linc Energy Systems Gas Odorization System Product Portfolios and Specifications

Table 108. Linc Energy Systems Gas Odorization System Sales (K Units), Revenue (\$ Million), Price (US\$/Unit) and Gross Margin (2018-2023)

Table 109. Linc Energy Systems Main Business

Table 110. Linc Energy Systems Latest Developments

Table 111. Global Detection Systems Corp Basic Information, Gas Odorization System Manufacturing Base, Sales Area and Its Competitors

Table 112. Global Detection Systems Corp Gas Odorization System Product Portfolios and Specifications

Table 113. Global Detection Systems Corp Gas Odorization System Sales (K Units),

Revenue (\$ Million), Price (US\$/Unit) and Gross Margin (2018-2023)

Table 114. Global Detection Systems Corp Main Business

Table 115. Global Detection Systems Corp Latest Developments

Table 116. CAC Gas & Instrumentation Basic Information, Gas Odorization System

Manufacturing Base, Sales Area and Its Competitors

Table 117. CAC Gas & Instrumentation Gas Odorization System Product Portfolios and Specifications

Table 118. CAC Gas & Instrumentation Gas Odorization System Sales (K Units),

Revenue (\$ Million), Price (US\$/Unit) and Gross Margin (2018-2023)

Table 119. CAC Gas & Instrumentation Main Business

Table 120. CAC Gas & Instrumentation Latest Developments

Table 121. DMT Basic Information, Gas Odorization System Manufacturing Base, Sales Area and Its Competitors

Table 122. DMT Gas Odorization System Product Portfolios and Specifications

Table 123. DMT Gas Odorization System Sales (K Units), Revenue (\$ Million), Price

(US\$/Unit) and Gross Margin (2018-2023)



Table 124. DMT Main Business

Table 125. DMT Latest Developments

Table 126. Varicon Pumps & Systems Pvt. Basic Information, Gas Odorization System Manufacturing Base, Sales Area and Its Competitors

Table 127. Varicon Pumps & Systems Pvt. Gas Odorization System Product Portfolios and Specifications

Table 128. Varicon Pumps & Systems Pvt. Gas Odorization System Sales (K Units),

Revenue (\$ Million), Price (US\$/Unit) and Gross Margin (2018-2023)

Table 129. Varicon Pumps & Systems Pvt. Main Business

Table 130. Varicon Pumps & Systems Pvt. Latest Developments

Table 131. Pietro Fiorentini Basic Information, Gas Odorization System Manufacturing

Base, Sales Area and Its Competitors

Table 132. Pietro Fiorentini Gas Odorization System Product Portfolios and Specifications

Table 133. Pietro Fiorentini Gas Odorization System Sales (K Units), Revenue (\$

Million), Price (US\$/Unit) and Gross Margin (2018-2023)

Table 134. Pietro Fiorentini Main Business

Table 135. Pietro Fiorentini Latest Developments

Table 136. Holland Supply Company Basic Information, Gas Odorization System

Manufacturing Base, Sales Area and Its Competitors

Table 137. Holland Supply Company Gas Odorization System Product Portfolios and Specifications

Table 138. Holland Supply Company Gas Odorization System Sales (K Units), Revenue

(\$ Million), Price (US\$/Unit) and Gross Margin (2018-2023)

Table 139. Holland Supply Company Main Business

Table 140. Holland Supply Company Latest Developments

Table 141. Tianjin Huayi Gas Equipment Co., Ltd. Basic Information, Gas Odorization

System Manufacturing Base, Sales Area and Its Competitors

Table 142. Tianjin Huayi Gas Equipment Co., Ltd. Gas Odorization System Product Portfolios and Specifications

Table 143. Tianjin Huayi Gas Equipment Co., Ltd. Gas Odorization System Sales (K

Units), Revenue (\$ Million), Price (US\$/Unit) and Gross Margin (2018-2023)

Table 144. Tianjin Huayi Gas Equipment Co., Ltd. Main Business

Table 145. Tianjin Huayi Gas Equipment Co., Ltd. Latest Developments

Table 146. Hebei Anxin Gas Equipment Co., Ltd. Basic Information, Gas Odorization

System Manufacturing Base, Sales Area and Its Competitors

Table 147. Hebei Anxin Gas Equipment Co., Ltd. Gas Odorization System Product Portfolios and Specifications

Table 148. Hebei Anxin Gas Equipment Co., Ltd. Gas Odorization System Sales (K



Units), Revenue (\$ Million), Price (US\$/Unit) and Gross Margin (2018-2023)

Table 149. Hebei Anxin Gas Equipment Co., Ltd. Main Business

Table 150. Hebei Anxin Gas Equipment Co., Ltd. Latest Developments



List Of Figures

LIST OF FIGURES

- Figure 1. Picture of Gas Odorization System
- Figure 2. Gas Odorization System Report Years Considered
- Figure 3. Research Objectives
- Figure 4. Research Methodology
- Figure 5. Research Process and Data Source
- Figure 6. Global Gas Odorization System Sales Growth Rate 2018-2029 (K Units)
- Figure 7. Global Gas Odorization System Revenue Growth Rate 2018-2029 (\$ Millions)
- Figure 8. Gas Odorization System Sales by Region (2018, 2022 & 2029) & (\$ Millions)
- Figure 9. Product Picture of Natural Gas
- Figure 10. Product Picture of Biogas
- Figure 11. Product Picture of LPG
- Figure 12. Product Picture of Oxygen
- Figure 13. Product Picture of Others
- Figure 14. Global Gas Odorization System Sales Market Share by Type in 2022
- Figure 15. Global Gas Odorization System Revenue Market Share by Type (2018-2023)
- Figure 16. Gas Odorization System Consumed in Chemical Industry
- Figure 17. Global Gas Odorization System Market: Chemical Industry (2018-2023) & (K Units)
- Figure 18. Gas Odorization System Consumed in Gas
- Figure 19. Global Gas Odorization System Market: Gas (2018-2023) & (K Units)
- Figure 20. Gas Odorization System Consumed in Others
- Figure 21. Global Gas Odorization System Market: Others (2018-2023) & (K Units)
- Figure 22. Global Gas Odorization System Sales Market Share by Application (2022)
- Figure 23. Global Gas Odorization System Revenue Market Share by Application in 2022
- Figure 24. Gas Odorization System Sales Market by Company in 2022 (K Units)
- Figure 25. Global Gas Odorization System Sales Market Share by Company in 2022
- Figure 26. Gas Odorization System Revenue Market by Company in 2022 (\$ Million)
- Figure 27. Global Gas Odorization System Revenue Market Share by Company in 2022
- Figure 28. Global Gas Odorization System Sales Market Share by Geographic Region (2018-2023)
- Figure 29. Global Gas Odorization System Revenue Market Share by Geographic Region in 2022
- Figure 30. Americas Gas Odorization System Sales 2018-2023 (K Units)
- Figure 31. Americas Gas Odorization System Revenue 2018-2023 (\$ Millions)



- Figure 32. APAC Gas Odorization System Sales 2018-2023 (K Units)
- Figure 33. APAC Gas Odorization System Revenue 2018-2023 (\$ Millions)
- Figure 34. Europe Gas Odorization System Sales 2018-2023 (K Units)
- Figure 35. Europe Gas Odorization System Revenue 2018-2023 (\$ Millions)
- Figure 36. Middle East & Africa Gas Odorization System Sales 2018-2023 (K Units)
- Figure 37. Middle East & Africa Gas Odorization System Revenue 2018-2023 (\$ Millions)
- Figure 38. Americas Gas Odorization System Sales Market Share by Country in 2022
- Figure 39. Americas Gas Odorization System Revenue Market Share by Country in 2022
- Figure 40. Americas Gas Odorization System Sales Market Share by Type (2018-2023)
- Figure 41. Americas Gas Odorization System Sales Market Share by Application (2018-2023)
- Figure 42. United States Gas Odorization System Revenue Growth 2018-2023 (\$ Millions)
- Figure 43. Canada Gas Odorization System Revenue Growth 2018-2023 (\$ Millions)
- Figure 44. Mexico Gas Odorization System Revenue Growth 2018-2023 (\$ Millions)
- Figure 45. Brazil Gas Odorization System Revenue Growth 2018-2023 (\$ Millions)
- Figure 46. APAC Gas Odorization System Sales Market Share by Region in 2022
- Figure 47. APAC Gas Odorization System Revenue Market Share by Regions in 2022
- Figure 48. APAC Gas Odorization System Sales Market Share by Type (2018-2023)
- Figure 49. APAC Gas Odorization System Sales Market Share by Application (2018-2023)
- Figure 50. China Gas Odorization System Revenue Growth 2018-2023 (\$ Millions)
- Figure 51. Japan Gas Odorization System Revenue Growth 2018-2023 (\$ Millions)
- Figure 52. South Korea Gas Odorization System Revenue Growth 2018-2023 (\$ Millions)
- Figure 53. Southeast Asia Gas Odorization System Revenue Growth 2018-2023 (\$ Millions)
- Figure 54. India Gas Odorization System Revenue Growth 2018-2023 (\$ Millions)
- Figure 55. Australia Gas Odorization System Revenue Growth 2018-2023 (\$ Millions)
- Figure 56. China Taiwan Gas Odorization System Revenue Growth 2018-2023 (\$ Millions)
- Figure 57. Europe Gas Odorization System Sales Market Share by Country in 2022
- Figure 58. Europe Gas Odorization System Revenue Market Share by Country in 2022
- Figure 59. Europe Gas Odorization System Sales Market Share by Type (2018-2023)
- Figure 60. Europe Gas Odorization System Sales Market Share by Application (2018-2023)
- Figure 61. Germany Gas Odorization System Revenue Growth 2018-2023 (\$ Millions)



- Figure 62. France Gas Odorization System Revenue Growth 2018-2023 (\$ Millions)
- Figure 63. UK Gas Odorization System Revenue Growth 2018-2023 (\$ Millions)
- Figure 64. Italy Gas Odorization System Revenue Growth 2018-2023 (\$ Millions)
- Figure 65. Russia Gas Odorization System Revenue Growth 2018-2023 (\$ Millions)
- Figure 66. Middle East & Africa Gas Odorization System Sales Market Share by Country in 2022
- Figure 67. Middle East & Africa Gas Odorization System Revenue Market Share by Country in 2022
- Figure 68. Middle East & Africa Gas Odorization System Sales Market Share by Type (2018-2023)
- Figure 69. Middle East & Africa Gas Odorization System Sales Market Share by Application (2018-2023)
- Figure 70. Egypt Gas Odorization System Revenue Growth 2018-2023 (\$ Millions)
- Figure 71. South Africa Gas Odorization System Revenue Growth 2018-2023 (\$ Millions)
- Figure 72. Israel Gas Odorization System Revenue Growth 2018-2023 (\$ Millions)
- Figure 73. Turkey Gas Odorization System Revenue Growth 2018-2023 (\$ Millions)
- Figure 74. GCC Country Gas Odorization System Revenue Growth 2018-2023 (\$ Millions)
- Figure 75. Manufacturing Cost Structure Analysis of Gas Odorization System in 2022
- Figure 76. Manufacturing Process Analysis of Gas Odorization System
- Figure 77. Industry Chain Structure of Gas Odorization System
- Figure 78. Channels of Distribution
- Figure 79. Global Gas Odorization System Sales Market Forecast by Region (2024-2029)
- Figure 80. Global Gas Odorization System Revenue Market Share Forecast by Region (2024-2029)
- Figure 81. Global Gas Odorization System Sales Market Share Forecast by Type (2024-2029)
- Figure 82. Global Gas Odorization System Revenue Market Share Forecast by Type (2024-2029)
- Figure 83. Global Gas Odorization System Sales Market Share Forecast by Application (2024-2029)
- Figure 84. Global Gas Odorization System Revenue Market Share Forecast by Application (2024-2029)



I would like to order

Product name: Global Gas Odorization System Market Growth 2023-2029

Product link: https://marketpublishers.com/r/G1C948B3EB1AEN.html

Price: US\$ 3,660.00 (Single User License / Electronic Delivery)

If you want to order Corporate License or Hard Copy, please, contact our Customer

Service:

info@marketpublishers.com

Payment

To pay by Credit Card (Visa, MasterCard, American Express, PayPal), please, click button on product page https://marketpublishers.com/r/G1C948B3EB1AEN.html

To pay by Wire Transfer, please, fill in your contact details in the form below:

First name:	
Last name:	
Email:	
Company:	
Address:	
City:	
Zip code:	
Country:	
Tel:	
Fax:	
Your message:	
	**All fields are required
	Custumer signature

Please, note that by ordering from marketpublishers.com you are agreeing to our Terms & Conditions at https://marketpublishers.com/docs/terms.html

To place an order via fax simply print this form, fill in the information below and fax the completed form to +44 20 7900 3970