

# Global Gas-atomized Titanium Powder Market Growth 2024-2030

https://marketpublishers.com/r/G11BFEE0FD01EN.html

Date: June 2024

Pages: 157

Price: US\$ 3,660.00 (Single User License)

ID: G11BFEE0FD01EN

#### **Abstracts**

The report requires updating with new data and is sent in 48 hours after order is placed.

Gas-atomized Titanium Powder is a process used in metallurgy to produce fine metal powders with specific properties. In this process, molten metal is atomized into small droplets using a high-pressure gas stream.

The global Gas-atomized Titanium Powder market size is projected to grow from US\$ million in 2024 to US\$ million in 2030; it is expected to grow at a CAGR of %from 2024 to 2030.

LP Information, Inc. (LPI) 'newest research report, the "Gas-atomized Titanium Powder Industry Forecast" looks at past sales and reviews total world Gas-atomized Titanium Powder sales in 2023, providing a comprehensive analysis by region and market sector of projected Gas-atomized Titanium Powder sales for 2024 through 2030. With Gas-atomized Titanium Powder sales broken down by region, market sector and sub-sector, this report provides a detailed analysis in US\$ millions of the world Gas-atomized Titanium Powder industry.

This Insight Report provides a comprehensive analysis of the global Gas-atomized Titanium Powder landscape and highlights key trends related to product segmentation, company formation, revenue, and market share, latest development, and M&A activity. This report also analyzes the strategies of leading global companies with a focus on Gas-atomized Titanium Powder portfolios and capabilities, market entry strategies, market positions, and geographic footprints, to better understand these firms' unique position in an accelerating global Gas-atomized Titanium Powder market.



This Insight Report evaluates the key market trends, drivers, and affecting factors shaping the global outlook for Gas-atomized Titanium Powder and breaks down the forecast by Type, by Application, geography, and market size to highlight emerging pockets of opportunity. With a transparent methodology based on hundreds of bottom-up qualitative and quantitative market inputs, this study forecast offers a highly nuanced view of the current state and future trajectory in the global Gas-atomized Titanium Powder.

United States market for Gas-atomized Titanium Powder is estimated to increase from US\$ million in 2023 to US\$ million by 2030, at a CAGR of % from 2024 through 2030.

China market for Gas-atomized Titanium Powder is estimated to increase from US\$ million in 2023 to US\$ million by 2030, at a CAGR of % from 2024 through 2030.

Europe market for Gas-atomized Titanium Powder is estimated to increase from US\$ million in 2023 to US\$ million by 2030, at a CAGR of % from 2024 through 2030.

Global key Gas-atomized Titanium Powder players cover ATI, Praxair, Sandvik AB, Carpenter, OSAKA Titanium technologies, etc. In terms of revenue, the global two largest companies occupied for a share nearly

% in 2023.

This report presents a comprehensive overview, market shares, and growth opportunities of Gas-atomized Titanium Powder market by product type, application, key manufacturers and key regions and countries.

Segmentation by Type:

Atomized Pure Titanium Powder


Atomized Alloy Titanium Powder

Segmentation by Application:

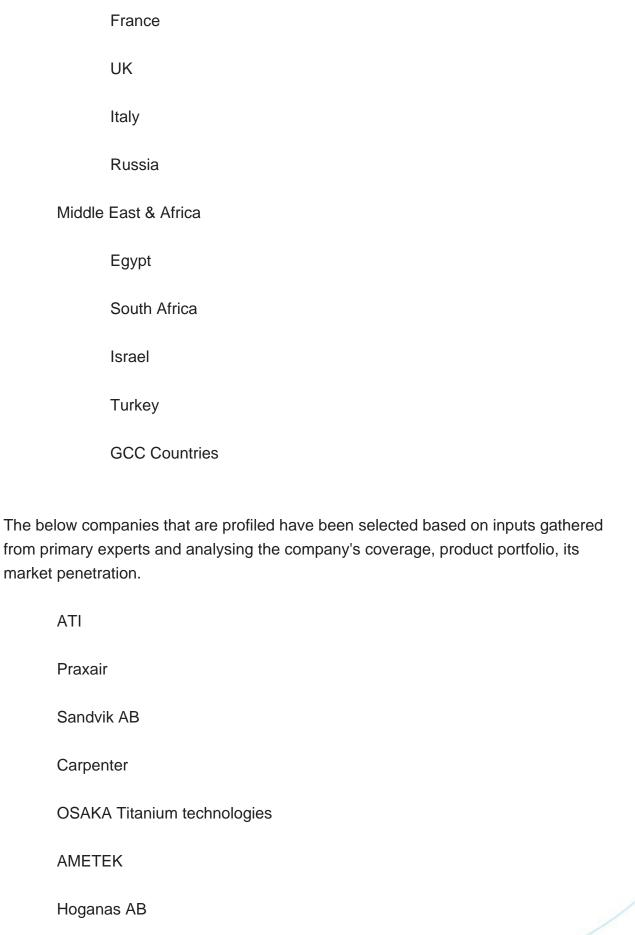
**Metal Powders** 

Aerospace

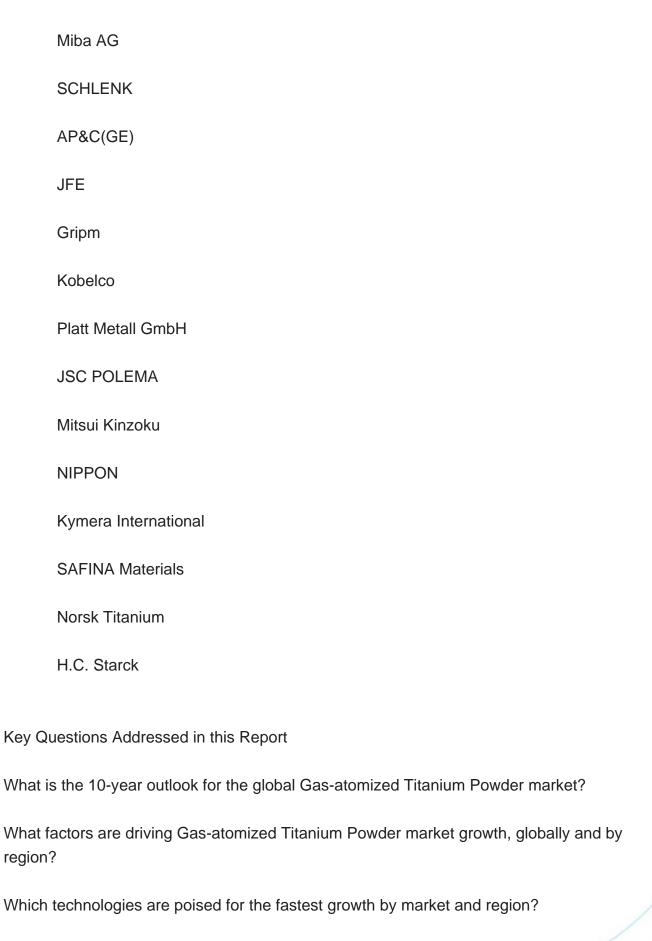














How do Gas-atomized Titanium Powder market opportunities vary by end market size?

How does Gas-atomized Titanium Powder break out by Type, by Application?



#### **Contents**

#### 1 SCOPE OF THE REPORT

- 1.1 Market Introduction
- 1.2 Years Considered
- 1.3 Research Objectives
- 1.4 Market Research Methodology
- 1.5 Research Process and Data Source
- 1.6 Economic Indicators
- 1.7 Currency Considered
- 1.8 Market Estimation Caveats

#### **2 EXECUTIVE SUMMARY**

- 2.1 World Market Overview
  - 2.1.1 Global Gas-atomized Titanium Powder Annual Sales 2019-2030
- 2.1.2 World Current & Future Analysis for Gas-atomized Titanium Powder by Geographic Region, 2019, 2023 & 2030
- 2.1.3 World Current & Future Analysis for Gas-atomized Titanium Powder by Country/Region, 2019, 2023 & 2030
- 2.2 Gas-atomized Titanium Powder Segment by Type
  - 2.2.1 Atomized Pure Titanium Powder
  - 2.2.2 Atomized Alloy Titanium Powder
- 2.3 Gas-atomized Titanium Powder Sales by Type
  - 2.3.1 Global Gas-atomized Titanium Powder Sales Market Share by Type (2019-2024)
- 2.3.2 Global Gas-atomized Titanium Powder Revenue and Market Share by Type (2019-2024)
- 2.3.3 Global Gas-atomized Titanium Powder Sale Price by Type (2019-2024)
- 2.4 Gas-atomized Titanium Powder Segment by Application
  - 2.4.1 Metal Powders
  - 2.4.2 Aerospace
  - 2.4.3 Automotive
  - 2.4.4 Medical Devices
  - 2.4.5 Shipbuilding
  - 2.4.6 Others
- 2.5 Gas-atomized Titanium Powder Sales by Application
- 2.5.1 Global Gas-atomized Titanium Powder Sale Market Share by Application (2019-2024)



- 2.5.2 Global Gas-atomized Titanium Powder Revenue and Market Share by Application (2019-2024)
  - 2.5.3 Global Gas-atomized Titanium Powder Sale Price by Application (2019-2024)

#### **3 GLOBAL BY COMPANY**

- 3.1 Global Gas-atomized Titanium Powder Breakdown Data by Company
- 3.1.1 Global Gas-atomized Titanium Powder Annual Sales by Company (2019-2024)
- 3.1.2 Global Gas-atomized Titanium Powder Sales Market Share by Company (2019-2024)
- 3.2 Global Gas-atomized Titanium Powder Annual Revenue by Company (2019-2024)
  - 3.2.1 Global Gas-atomized Titanium Powder Revenue by Company (2019-2024)
- 3.2.2 Global Gas-atomized Titanium Powder Revenue Market Share by Company (2019-2024)
- 3.3 Global Gas-atomized Titanium Powder Sale Price by Company
- 3.4 Key Manufacturers Gas-atomized Titanium Powder Producing Area Distribution, Sales Area, Product Type
  - 3.4.1 Key Manufacturers Gas-atomized Titanium Powder Product Location Distribution
  - 3.4.2 Players Gas-atomized Titanium Powder Products Offered
- 3.5 Market Concentration Rate Analysis
  - 3.5.1 Competition Landscape Analysis
  - 3.5.2 Concentration Ratio (CR3, CR5 and CR10) & (2019-2024)
- 3.6 New Products and Potential Entrants
- 3.7 Market M&A Activity & Strategy

# 4 WORLD HISTORIC REVIEW FOR GAS-ATOMIZED TITANIUM POWDER BY GEOGRAPHIC REGION

- 4.1 World Historic Gas-atomized Titanium Powder Market Size by Geographic Region (2019-2024)
- 4.1.1 Global Gas-atomized Titanium Powder Annual Sales by Geographic Region (2019-2024)
- 4.1.2 Global Gas-atomized Titanium Powder Annual Revenue by Geographic Region (2019-2024)
- 4.2 World Historic Gas-atomized Titanium Powder Market Size by Country/Region (2019-2024)
- 4.2.1 Global Gas-atomized Titanium Powder Annual Sales by Country/Region (2019-2024)
  - 4.2.2 Global Gas-atomized Titanium Powder Annual Revenue by Country/Region



#### (2019-2024)

- 4.3 Americas Gas-atomized Titanium Powder Sales Growth
- 4.4 APAC Gas-atomized Titanium Powder Sales Growth
- 4.5 Europe Gas-atomized Titanium Powder Sales Growth
- 4.6 Middle East & Africa Gas-atomized Titanium Powder Sales Growth

#### **5 AMERICAS**

- 5.1 Americas Gas-atomized Titanium Powder Sales by Country
- 5.1.1 Americas Gas-atomized Titanium Powder Sales by Country (2019-2024)
- 5.1.2 Americas Gas-atomized Titanium Powder Revenue by Country (2019-2024)
- 5.2 Americas Gas-atomized Titanium Powder Sales by Type (2019-2024)
- 5.3 Americas Gas-atomized Titanium Powder Sales by Application (2019-2024)
- 5.4 United States
- 5.5 Canada
- 5.6 Mexico
- 5.7 Brazil

#### 6 APAC

- 6.1 APAC Gas-atomized Titanium Powder Sales by Region
  - 6.1.1 APAC Gas-atomized Titanium Powder Sales by Region (2019-2024)
- 6.1.2 APAC Gas-atomized Titanium Powder Revenue by Region (2019-2024)
- 6.2 APAC Gas-atomized Titanium Powder Sales by Type (2019-2024)
- 6.3 APAC Gas-atomized Titanium Powder Sales by Application (2019-2024)
- 6.4 China
- 6.5 Japan
- 6.6 South Korea
- 6.7 Southeast Asia
- 6.8 India
- 6.9 Australia
- 6.10 China Taiwan

#### **7 EUROPE**

- 7.1 Europe Gas-atomized Titanium Powder by Country
- 7.1.1 Europe Gas-atomized Titanium Powder Sales by Country (2019-2024)
- 7.1.2 Europe Gas-atomized Titanium Powder Revenue by Country (2019-2024)
- 7.2 Europe Gas-atomized Titanium Powder Sales by Type (2019-2024)



- 7.3 Europe Gas-atomized Titanium Powder Sales by Application (2019-2024)
- 7.4 Germany
- 7.5 France
- 7.6 UK
- 7.7 Italy
- 7.8 Russia

#### **8 MIDDLE EAST & AFRICA**

- 8.1 Middle East & Africa Gas-atomized Titanium Powder by Country
- 8.1.1 Middle East & Africa Gas-atomized Titanium Powder Sales by Country (2019-2024)
- 8.1.2 Middle East & Africa Gas-atomized Titanium Powder Revenue by Country (2019-2024)
- 8.2 Middle East & Africa Gas-atomized Titanium Powder Sales by Type (2019-2024)
- 8.3 Middle East & Africa Gas-atomized Titanium Powder Sales by Application (2019-2024)
- 8.4 Egypt
- 8.5 South Africa
- 8.6 Israel
- 8.7 Turkey
- 8.8 GCC Countries

#### 9 MARKET DRIVERS, CHALLENGES AND TRENDS

- 9.1 Market Drivers & Growth Opportunities
- 9.2 Market Challenges & Risks
- 9.3 Industry Trends

#### 10 MANUFACTURING COST STRUCTURE ANALYSIS

- 10.1 Raw Material and Suppliers
- 10.2 Manufacturing Cost Structure Analysis of Gas-atomized Titanium Powder
- 10.3 Manufacturing Process Analysis of Gas-atomized Titanium Powder
- 10.4 Industry Chain Structure of Gas-atomized Titanium Powder

#### 11 MARKETING, DISTRIBUTORS AND CUSTOMER

#### 11.1 Sales Channel



- 11.1.1 Direct Channels
- 11.1.2 Indirect Channels
- 11.2 Gas-atomized Titanium Powder Distributors
- 11.3 Gas-atomized Titanium Powder Customer

# 12 WORLD FORECAST REVIEW FOR GAS-ATOMIZED TITANIUM POWDER BY GEOGRAPHIC REGION

- 12.1 Global Gas-atomized Titanium Powder Market Size Forecast by Region
  - 12.1.1 Global Gas-atomized Titanium Powder Forecast by Region (2025-2030)
- 12.1.2 Global Gas-atomized Titanium Powder Annual Revenue Forecast by Region (2025-2030)
- 12.2 Americas Forecast by Country (2025-2030)
- 12.3 APAC Forecast by Region (2025-2030)
- 12.4 Europe Forecast by Country (2025-2030)
- 12.5 Middle East & Africa Forecast by Country (2025-2030)
- 12.6 Global Gas-atomized Titanium Powder Forecast by Type (2025-2030)
- 12.7 Global Gas-atomized Titanium Powder Forecast by Application (2025-2030)

#### 13 KEY PLAYERS ANALYSIS

- 13.1 ATI
  - 13.1.1 ATI Company Information
- 13.1.2 ATI Gas-atomized Titanium Powder Product Portfolios and Specifications
- 13.1.3 ATI Gas-atomized Titanium Powder Sales, Revenue, Price and Gross Margin (2019-2024)
  - 13.1.4 ATI Main Business Overview
  - 13.1.5 ATI Latest Developments
- 13.2 Praxair
  - 13.2.1 Praxair Company Information
  - 13.2.2 Praxair Gas-atomized Titanium Powder Product Portfolios and Specifications
- 13.2.3 Praxair Gas-atomized Titanium Powder Sales, Revenue, Price and Gross Margin (2019-2024)
- 13.2.4 Praxair Main Business Overview
- 13.2.5 Praxair Latest Developments
- 13.3 Sandvik AB
  - 13.3.1 Sandvik AB Company Information
- 13.3.2 Sandvik AB Gas-atomized Titanium Powder Product Portfolios and Specifications



- 13.3.3 Sandvik AB Gas-atomized Titanium Powder Sales, Revenue, Price and Gross Margin (2019-2024)
  - 13.3.4 Sandvik AB Main Business Overview
  - 13.3.5 Sandvik AB Latest Developments
- 13.4 Carpenter
  - 13.4.1 Carpenter Company Information
  - 13.4.2 Carpenter Gas-atomized Titanium Powder Product Portfolios and Specifications
- 13.4.3 Carpenter Gas-atomized Titanium Powder Sales, Revenue, Price and Gross Margin (2019-2024)
  - 13.4.4 Carpenter Main Business Overview
  - 13.4.5 Carpenter Latest Developments
- 13.5 OSAKA Titanium technologies
  - 13.5.1 OSAKA Titanium technologies Company Information
- 13.5.2 OSAKA Titanium technologies Gas-atomized Titanium Powder Product

### Portfolios and Specifications

- 13.5.3 OSAKA Titanium technologies Gas-atomized Titanium Powder Sales, Revenue, Price and Gross Margin (2019-2024)
  - 13.5.4 OSAKA Titanium technologies Main Business Overview
  - 13.5.5 OSAKA Titanium technologies Latest Developments
- 13.6 AMETEK
  - 13.6.1 AMETEK Company Information
- 13.6.2 AMETEK Gas-atomized Titanium Powder Product Portfolios and Specifications
- 13.6.3 AMETEK Gas-atomized Titanium Powder Sales, Revenue, Price and Gross Margin (2019-2024)
  - 13.6.4 AMETEK Main Business Overview
  - 13.6.5 AMETEK Latest Developments
- 13.7 Hoganas AB
  - 13.7.1 Hoganas AB Company Information
- 13.7.2 Hoganas AB Gas-atomized Titanium Powder Product Portfolios and Specifications
- 13.7.3 Hoganas AB Gas-atomized Titanium Powder Sales, Revenue, Price and Gross Margin (2019-2024)
  - 13.7.4 Hoganas AB Main Business Overview
  - 13.7.5 Hoganas AB Latest Developments
- 13.8 Miba AG
  - 13.8.1 Miba AG Company Information
  - 13.8.2 Miba AG Gas-atomized Titanium Powder Product Portfolios and Specifications
- 13.8.3 Miba AG Gas-atomized Titanium Powder Sales, Revenue, Price and Gross Margin (2019-2024)



- 13.8.4 Miba AG Main Business Overview
- 13.8.5 Miba AG Latest Developments
- 13.9 SCHLENK
  - 13.9.1 SCHLENK Company Information
- 13.9.2 SCHLENK Gas-atomized Titanium Powder Product Portfolios and

#### **Specifications**

- 13.9.3 SCHLENK Gas-atomized Titanium Powder Sales, Revenue, Price and Gross Margin (2019-2024)
  - 13.9.4 SCHLENK Main Business Overview
  - 13.9.5 SCHLENK Latest Developments
- 13.10 AP&C(GE)
  - 13.10.1 AP&C(GE) Company Information
- 13.10.2 AP&C(GE) Gas-atomized Titanium Powder Product Portfolios and

### **Specifications**

- 13.10.3 AP&C(GE) Gas-atomized Titanium Powder Sales, Revenue, Price and Gross Margin (2019-2024)
  - 13.10.4 AP&C(GE) Main Business Overview
  - 13.10.5 AP&C(GE) Latest Developments
- 13.11 JFE
- 13.11.1 JFE Company Information
- 13.11.2 JFE Gas-atomized Titanium Powder Product Portfolios and Specifications
- 13.11.3 JFE Gas-atomized Titanium Powder Sales, Revenue, Price and Gross Margin (2019-2024)
  - 13.11.4 JFE Main Business Overview
  - 13.11.5 JFE Latest Developments
- 13.12 Gripm
  - 13.12.1 Gripm Company Information
  - 13.12.2 Gripm Gas-atomized Titanium Powder Product Portfolios and Specifications
- 13.12.3 Gripm Gas-atomized Titanium Powder Sales, Revenue, Price and Gross

#### Margin (2019-2024)

- 13.12.4 Gripm Main Business Overview
- 13.12.5 Gripm Latest Developments
- 13.13 Kobelco
  - 13.13.1 Kobelco Company Information
  - 13.13.2 Kobelco Gas-atomized Titanium Powder Product Portfolios and Specifications
- 13.13.3 Kobelco Gas-atomized Titanium Powder Sales, Revenue, Price and Gross
- Margin (2019-2024)
  - 13.13.4 Kobelco Main Business Overview
  - 13.13.5 Kobelco Latest Developments



- 13.14 Platt Metall GmbH
  - 13.14.1 Platt Metall GmbH Company Information
- 13.14.2 Platt Metall GmbH Gas-atomized Titanium Powder Product Portfolios and Specifications
- 13.14.3 Platt Metall GmbH Gas-atomized Titanium Powder Sales, Revenue, Price and Gross Margin (2019-2024)
  - 13.14.4 Platt Metall GmbH Main Business Overview
  - 13.14.5 Platt Metall GmbH Latest Developments
- 13.15 JSC POLEMA
  - 13.15.1 JSC POLEMA Company Information
- 13.15.2 JSC POLEMA Gas-atomized Titanium Powder Product Portfolios and Specifications
- 13.15.3 JSC POLEMA Gas-atomized Titanium Powder Sales, Revenue, Price and Gross Margin (2019-2024)
  - 13.15.4 JSC POLEMA Main Business Overview
  - 13.15.5 JSC POLEMA Latest Developments
- 13.16 Mitsui Kinzoku
  - 13.16.1 Mitsui Kinzoku Company Information
- 13.16.2 Mitsui Kinzoku Gas-atomized Titanium Powder Product Portfolios and Specifications
- 13.16.3 Mitsui Kinzoku Gas-atomized Titanium Powder Sales, Revenue, Price and Gross Margin (2019-2024)
  - 13.16.4 Mitsui Kinzoku Main Business Overview
  - 13.16.5 Mitsui Kinzoku Latest Developments
- **13.17 NIPPON** 
  - 13.17.1 NIPPON Company Information
  - 13.17.2 NIPPON Gas-atomized Titanium Powder Product Portfolios and Specifications
- 13.17.3 NIPPON Gas-atomized Titanium Powder Sales, Revenue, Price and Gross Margin (2019-2024)
  - 13.17.4 NIPPON Main Business Overview
  - 13.17.5 NIPPON Latest Developments
- 13.18 Kymera International
  - 13.18.1 Kymera International Company Information
- 13.18.2 Kymera International Gas-atomized Titanium Powder Product Portfolios and Specifications
- 13.18.3 Kymera International Gas-atomized Titanium Powder Sales, Revenue, Price and Gross Margin (2019-2024)
  - 13.18.4 Kymera International Main Business Overview
  - 13.18.5 Kymera International Latest Developments



- 13.19 SAFINA Materials
  - 13.19.1 SAFINA Materials Company Information
- 13.19.2 SAFINA Materials Gas-atomized Titanium Powder Product Portfolios and Specifications
- 13.19.3 SAFINA Materials Gas-atomized Titanium Powder Sales, Revenue, Price and Gross Margin (2019-2024)
  - 13.19.4 SAFINA Materials Main Business Overview
  - 13.19.5 SAFINA Materials Latest Developments
- 13.20 Norsk Titanium
  - 13.20.1 Norsk Titanium Company Information
- 13.20.2 Norsk Titanium Gas-atomized Titanium Powder Product Portfolios and Specifications
- 13.20.3 Norsk Titanium Gas-atomized Titanium Powder Sales, Revenue, Price and Gross Margin (2019-2024)
  - 13.20.4 Norsk Titanium Main Business Overview
  - 13.20.5 Norsk Titanium Latest Developments
- 13.21 H.C. Starck
  - 13.21.1 H.C. Starck Company Information
- 13.21.2 H.C. Starck Gas-atomized Titanium Powder Product Portfolios and Specifications
- 13.21.3 H.C. Starck Gas-atomized Titanium Powder Sales, Revenue, Price and Gross Margin (2019-2024)
  - 13.21.4 H.C. Starck Main Business Overview
  - 13.21.5 H.C. Starck Latest Developments

#### 14 RESEARCH FINDINGS AND CONCLUSION



#### **List Of Tables**

#### LIST OF TABLES

- Table 1. Gas-atomized Titanium Powder Annual Sales CAGR by Geographic Region (2019, 2023 & 2030) & (\$ millions)
- Table 2. Gas-atomized Titanium Powder Annual Sales CAGR by Country/Region (2019, 2023 & 2030) & (\$ millions)
- Table 3. Major Players of Atomized Pure Titanium Powder
- Table 4. Major Players of Atomized Alloy Titanium Powder
- Table 5. Global Gas-atomized Titanium Powder Sales by Type (2019-2024) & (kg)
- Table 6. Global Gas-atomized Titanium Powder Sales Market Share by Type (2019-2024)
- Table 7. Global Gas-atomized Titanium Powder Revenue by Type (2019-2024) & (\$ million)
- Table 8. Global Gas-atomized Titanium Powder Revenue Market Share by Type (2019-2024)
- Table 9. Global Gas-atomized Titanium Powder Sale Price by Type (2019-2024) & (US\$/kg)
- Table 10. Global Gas-atomized Titanium Powder Sale by Application (2019-2024) & (kg)
- Table 11. Global Gas-atomized Titanium Powder Sale Market Share by Application (2019-2024)
- Table 12. Global Gas-atomized Titanium Powder Revenue by Application (2019-2024) & (\$ million)
- Table 13. Global Gas-atomized Titanium Powder Revenue Market Share by Application (2019-2024)
- Table 14. Global Gas-atomized Titanium Powder Sale Price by Application (2019-2024) & (US\$/kg)
- Table 15. Global Gas-atomized Titanium Powder Sales by Company (2019-2024) & (kg)
- Table 16. Global Gas-atomized Titanium Powder Sales Market Share by Company (2019-2024)
- Table 17. Global Gas-atomized Titanium Powder Revenue by Company (2019-2024) & (\$ millions)
- Table 18. Global Gas-atomized Titanium Powder Revenue Market Share by Company (2019-2024)
- Table 19. Global Gas-atomized Titanium Powder Sale Price by Company (2019-2024) & (US\$/kg)
- Table 20. Key Manufacturers Gas-atomized Titanium Powder Producing Area



Distribution and Sales Area

Table 21. Players Gas-atomized Titanium Powder Products Offered

Table 22. Gas-atomized Titanium Powder Concentration Ratio (CR3, CR5 and CR10) & (2019-2024)

Table 23. New Products and Potential Entrants

Table 24. Market M&A Activity & Strategy

Table 25. Global Gas-atomized Titanium Powder Sales by Geographic Region (2019-2024) & (kg)

Table 26. Global Gas-atomized Titanium Powder Sales Market Share Geographic Region (2019-2024)

Table 27. Global Gas-atomized Titanium Powder Revenue by Geographic Region (2019-2024) & (\$ millions)

Table 28. Global Gas-atomized Titanium Powder Revenue Market Share by Geographic Region (2019-2024)

Table 29. Global Gas-atomized Titanium Powder Sales by Country/Region (2019-2024) & (kg)

Table 30. Global Gas-atomized Titanium Powder Sales Market Share by Country/Region (2019-2024)

Table 31. Global Gas-atomized Titanium Powder Revenue by Country/Region (2019-2024) & (\$ millions)

Table 32. Global Gas-atomized Titanium Powder Revenue Market Share by Country/Region (2019-2024)

Table 33. Americas Gas-atomized Titanium Powder Sales by Country (2019-2024) & (kg)

Table 34. Americas Gas-atomized Titanium Powder Sales Market Share by Country (2019-2024)

Table 35. Americas Gas-atomized Titanium Powder Revenue by Country (2019-2024) & (\$ millions)

Table 36. Americas Gas-atomized Titanium Powder Sales by Type (2019-2024) & (kg)

Table 37. Americas Gas-atomized Titanium Powder Sales by Application (2019-2024) & (kg)

Table 38. APAC Gas-atomized Titanium Powder Sales by Region (2019-2024) & (kg)

Table 39. APAC Gas-atomized Titanium Powder Sales Market Share by Region (2019-2024)

Table 40. APAC Gas-atomized Titanium Powder Revenue by Region (2019-2024) & (\$ millions)

Table 41. APAC Gas-atomized Titanium Powder Sales by Type (2019-2024) & (kg)

Table 42. APAC Gas-atomized Titanium Powder Sales by Application (2019-2024) & (kg)



- Table 43. Europe Gas-atomized Titanium Powder Sales by Country (2019-2024) & (kg)
- Table 44. Europe Gas-atomized Titanium Powder Revenue by Country (2019-2024) & (\$ millions)
- Table 45. Europe Gas-atomized Titanium Powder Sales by Type (2019-2024) & (kg)
- Table 46. Europe Gas-atomized Titanium Powder Sales by Application (2019-2024) & (kg)
- Table 47. Middle East & Africa Gas-atomized Titanium Powder Sales by Country (2019-2024) & (kg)
- Table 48. Middle East & Africa Gas-atomized Titanium Powder Revenue Market Share by Country (2019-2024)
- Table 49. Middle East & Africa Gas-atomized Titanium Powder Sales by Type (2019-2024) & (kg)
- Table 50. Middle East & Africa Gas-atomized Titanium Powder Sales by Application (2019-2024) & (kg)
- Table 51. Key Market Drivers & Growth Opportunities of Gas-atomized Titanium Powder
- Table 52. Key Market Challenges & Risks of Gas-atomized Titanium Powder
- Table 53. Key Industry Trends of Gas-atomized Titanium Powder
- Table 54. Gas-atomized Titanium Powder Raw Material
- Table 55. Key Suppliers of Raw Materials
- Table 56. Gas-atomized Titanium Powder Distributors List
- Table 57. Gas-atomized Titanium Powder Customer List
- Table 58. Global Gas-atomized Titanium Powder Sales Forecast by Region (2025-2030) & (kg)
- Table 59. Global Gas-atomized Titanium Powder Revenue Forecast by Region (2025-2030) & (\$ millions)
- Table 60. Americas Gas-atomized Titanium Powder Sales Forecast by Country (2025-2030) & (kg)
- Table 61. Americas Gas-atomized Titanium Powder Annual Revenue Forecast by Country (2025-2030) & (\$ millions)
- Table 62. APAC Gas-atomized Titanium Powder Sales Forecast by Region (2025-2030) & (kg)
- Table 63. APAC Gas-atomized Titanium Powder Annual Revenue Forecast by Region (2025-2030) & (\$ millions)
- Table 64. Europe Gas-atomized Titanium Powder Sales Forecast by Country (2025-2030) & (kg)
- Table 65. Europe Gas-atomized Titanium Powder Revenue Forecast by Country (2025-2030) & (\$ millions)
- Table 66. Middle East & Africa Gas-atomized Titanium Powder Sales Forecast by



Country (2025-2030) & (kg)

Table 67. Middle East & Africa Gas-atomized Titanium Powder Revenue Forecast by Country (2025-2030) & (\$ millions)

Table 68. Global Gas-atomized Titanium Powder Sales Forecast by Type (2025-2030) & (kg)

Table 69. Global Gas-atomized Titanium Powder Revenue Forecast by Type (2025-2030) & (\$ millions)

Table 70. Global Gas-atomized Titanium Powder Sales Forecast by Application (2025-2030) & (kg)

Table 71. Global Gas-atomized Titanium Powder Revenue Forecast by Application (2025-2030) & (\$ millions)

Table 72. ATI Basic Information, Gas-atomized Titanium Powder Manufacturing Base, Sales Area and Its Competitors

Table 73. ATI Gas-atomized Titanium Powder Product Portfolios and Specifications

Table 74. ATI Gas-atomized Titanium Powder Sales (kg), Revenue (\$ Million), Price (US\$/kg) and Gross Margin (2019-2024)

Table 75. ATI Main Business

Table 76. ATI Latest Developments

Table 77. Praxair Basic Information, Gas-atomized Titanium Powder Manufacturing Base, Sales Area and Its Competitors

Table 78. Praxair Gas-atomized Titanium Powder Product Portfolios and Specifications

Table 79. Praxair Gas-atomized Titanium Powder Sales (kg), Revenue (\$ Million), Price (US\$/kg) and Gross Margin (2019-2024)

Table 80. Praxair Main Business

Table 81. Praxair Latest Developments

Table 82. Sandvik AB Basic Information, Gas-atomized Titanium Powder Manufacturing Base, Sales Area and Its Competitors

Table 83. Sandvik AB Gas-atomized Titanium Powder Product Portfolios and Specifications

Table 84. Sandvik AB Gas-atomized Titanium Powder Sales (kg), Revenue (\$ Million), Price (US\$/kg) and Gross Margin (2019-2024)

Table 85. Sandvik AB Main Business

Table 86. Sandvik AB Latest Developments

Table 87. Carpenter Basic Information, Gas-atomized Titanium Powder Manufacturing Base, Sales Area and Its Competitors

Table 88. Carpenter Gas-atomized Titanium Powder Product Portfolios and Specifications

Table 89. Carpenter Gas-atomized Titanium Powder Sales (kg), Revenue (\$ Million), Price (US\$/kg) and Gross Margin (2019-2024)



Table 90. Carpenter Main Business

Table 91. Carpenter Latest Developments

Table 92. OSAKA Titanium technologies Basic Information, Gas-atomized Titanium

Powder Manufacturing Base, Sales Area and Its Competitors

Table 93. OSAKA Titanium technologies Gas-atomized Titanium Powder Product

Portfolios and Specifications

Table 94. OSAKA Titanium technologies Gas-atomized Titanium Powder Sales (kg),

Revenue (\$ Million), Price (US\$/kg) and Gross Margin (2019-2024)

Table 95. OSAKA Titanium technologies Main Business

Table 96. OSAKA Titanium technologies Latest Developments

Table 97. AMETEK Basic Information, Gas-atomized Titanium Powder Manufacturing

Base, Sales Area and Its Competitors

Table 98. AMETEK Gas-atomized Titanium Powder Product Portfolios and

Specifications

Table 99. AMETEK Gas-atomized Titanium Powder Sales (kg), Revenue (\$ Million),

Price (US\$/kg) and Gross Margin (2019-2024)

Table 100. AMETEK Main Business

Table 101. AMETEK Latest Developments

Table 102. Hoganas AB Basic Information, Gas-atomized Titanium Powder

Manufacturing Base, Sales Area and Its Competitors

Table 103. Hoganas AB Gas-atomized Titanium Powder Product Portfolios and

Specifications

Table 104. Hoganas AB Gas-atomized Titanium Powder Sales (kg), Revenue (\$

Million), Price (US\$/kg) and Gross Margin (2019-2024)

Table 105. Hoganas AB Main Business

Table 106. Hoganas AB Latest Developments

Table 107. Miba AG Basic Information, Gas-atomized Titanium Powder Manufacturing

Base, Sales Area and Its Competitors

Table 108. Miba AG Gas-atomized Titanium Powder Product Portfolios and

**Specifications** 

Table 109. Miba AG Gas-atomized Titanium Powder Sales (kg), Revenue (\$ Million),

Price (US\$/kg) and Gross Margin (2019-2024)

Table 110. Miba AG Main Business

Table 111. Miba AG Latest Developments

Table 112. SCHLENK Basic Information, Gas-atomized Titanium Powder Manufacturing

Base, Sales Area and Its Competitors

Table 113. SCHLENK Gas-atomized Titanium Powder Product Portfolios and

**Specifications** 

Table 114. SCHLENK Gas-atomized Titanium Powder Sales (kg), Revenue (\$ Million),



Price (US\$/kg) and Gross Margin (2019-2024)

Table 115. SCHLENK Main Business

Table 116. SCHLENK Latest Developments

Table 117. AP&C(GE) Basic Information, Gas-atomized Titanium Powder

Manufacturing Base, Sales Area and Its Competitors

Table 118. AP&C(GE) Gas-atomized Titanium Powder Product Portfolios and Specifications

Table 119. AP&C(GE) Gas-atomized Titanium Powder Sales (kg), Revenue (\$ Million),

Price (US\$/kg) and Gross Margin (2019-2024)

Table 120. AP&C(GE) Main Business

Table 121. AP&C(GE) Latest Developments

Table 122. JFE Basic Information, Gas-atomized Titanium Powder Manufacturing Base,

Sales Area and Its Competitors

Table 123. JFE Gas-atomized Titanium Powder Product Portfolios and Specifications

Table 124. JFE Gas-atomized Titanium Powder Sales (kg), Revenue (\$ Million), Price (US\$/kg) and Gross Margin (2019-2024)

Table 125. JFE Main Business

Table 126. JFE Latest Developments

Table 127. Gripm Basic Information, Gas-atomized Titanium Powder Manufacturing

Base, Sales Area and Its Competitors

Table 128. Gripm Gas-atomized Titanium Powder Product Portfolios and Specifications

Table 129. Gripm Gas-atomized Titanium Powder Sales (kg), Revenue (\$ Million), Price

(US\$/kg) and Gross Margin (2019-2024)

Table 130. Gripm Main Business

Table 131. Gripm Latest Developments

Table 132. Kobelco Basic Information, Gas-atomized Titanium Powder Manufacturing

Base, Sales Area and Its Competitors

Table 133. Kobelco Gas-atomized Titanium Powder Product Portfolios and

**Specifications** 

Table 134. Kobelco Gas-atomized Titanium Powder Sales (kg), Revenue (\$ Million),

Price (US\$/kg) and Gross Margin (2019-2024)

Table 135. Kobelco Main Business

Table 136. Kobelco Latest Developments

Table 137. Platt Metall GmbH Basic Information, Gas-atomized Titanium Powder

Manufacturing Base, Sales Area and Its Competitors

Table 138. Platt Metall GmbH Gas-atomized Titanium Powder Product Portfolios and

**Specifications** 

Table 139. Platt Metall GmbH Gas-atomized Titanium Powder Sales (kg), Revenue (\$

Million), Price (US\$/kg) and Gross Margin (2019-2024)



Table 140. Platt Metall GmbH Main Business

Table 141. Platt Metall GmbH Latest Developments

Table 142. JSC POLEMA Basic Information, Gas-atomized Titanium Powder

Manufacturing Base, Sales Area and Its Competitors

Table 143. JSC POLEMA Gas-atomized Titanium Powder Product Portfolios and Specifications

Table 144. JSC POLEMA Gas-atomized Titanium Powder Sales (kg), Revenue (\$

Million), Price (US\$/kg) and Gross Margin (2019-2024)

Table 145. JSC POLEMA Main Business

Table 146. JSC POLEMA Latest Developments

Table 147. Mitsui Kinzoku Basic Information, Gas-atomized Titanium Powder

Manufacturing Base, Sales Area and Its Competitors

Table 148. Mitsui Kinzoku Gas-atomized Titanium Powder Product Portfolios and Specifications

Table 149. Mitsui Kinzoku Gas-atomized Titanium Powder Sales (kg), Revenue (\$

Million), Price (US\$/kg) and Gross Margin (2019-2024)

Table 150. Mitsui Kinzoku Main Business

Table 151. Mitsui Kinzoku Latest Developments

Table 152. NIPPON Basic Information, Gas-atomized Titanium Powder Manufacturing

Base, Sales Area and Its Competitors

Table 153. NIPPON Gas-atomized Titanium Powder Product Portfolios and

Specifications

Table 154. NIPPON Gas-atomized Titanium Powder Sales (kg), Revenue (\$ Million),

Price (US\$/kg) and Gross Margin (2019-2024)

Table 155. NIPPON Main Business

Table 156. NIPPON Latest Developments

Table 157. Kymera International Basic Information, Gas-atomized Titanium Powder

Manufacturing Base, Sales Area and Its Competitors

Table 158. Kymera International Gas-atomized Titanium Powder Product Portfolios and Specifications

Table 159. Kymera International Gas-atomized Titanium Powder Sales (kg), Revenue

(\$ Million), Price (US\$/kg) and Gross Margin (2019-2024)

Table 160. Kymera International Main Business

Table 161. Kymera International Latest Developments

Table 162. SAFINA Materials Basic Information, Gas-atomized Titanium Powder

Manufacturing Base, Sales Area and Its Competitors

Table 163. SAFINA Materials Gas-atomized Titanium Powder Product Portfolios and Specifications

Table 164. SAFINA Materials Gas-atomized Titanium Powder Sales (kg), Revenue (\$



Million), Price (US\$/kg) and Gross Margin (2019-2024)

Table 165. SAFINA Materials Main Business

Table 166. SAFINA Materials Latest Developments

Table 167. Norsk Titanium Basic Information, Gas-atomized Titanium Powder

Manufacturing Base, Sales Area and Its Competitors

Table 168. Norsk Titanium Gas-atomized Titanium Powder Product Portfolios and Specifications

Table 169. Norsk Titanium Gas-atomized Titanium Powder Sales (kg), Revenue (\$

Million), Price (US\$/kg) and Gross Margin (2019-2024)

Table 170. Norsk Titanium Main Business

Table 171. Norsk Titanium Latest Developments

Table 172. H.C. Starck Basic Information, Gas-atomized Titanium Powder

Manufacturing Base, Sales Area and Its Competitors

Table 173. H.C. Starck Gas-atomized Titanium Powder Product Portfolios and Specifications

Table 174. H.C. Starck Gas-atomized Titanium Powder Sales (kg), Revenue (\$ Million),

Price (US\$/kg) and Gross Margin (2019-2024)

Table 175. H.C. Starck Main Business

Table 176. H.C. Starck Latest Developments



# **List Of Figures**

#### LIST OF FIGURES

- Figure 1. Picture of Gas-atomized Titanium Powder
- Figure 2. Gas-atomized Titanium Powder Report Years Considered
- Figure 3. Research Objectives
- Figure 4. Research Methodology
- Figure 5. Research Process and Data Source
- Figure 6. Global Gas-atomized Titanium Powder Sales Growth Rate 2019-2030 (kg)
- Figure 7. Global Gas-atomized Titanium Powder Revenue Growth Rate 2019-2030 (\$ millions)
- Figure 8. Gas-atomized Titanium Powder Sales by Geographic Region (2019, 2023 & 2030) & (\$ millions)
- Figure 9. Gas-atomized Titanium Powder Sales Market Share by Country/Region (2023)
- Figure 10. Gas-atomized Titanium Powder Sales Market Share by Country/Region (2019, 2023 & 2030)
- Figure 11. Product Picture of Atomized Pure Titanium Powder
- Figure 12. Product Picture of Atomized Alloy Titanium Powder
- Figure 13. Global Gas-atomized Titanium Powder Sales Market Share by Type in 2023
- Figure 14. Global Gas-atomized Titanium Powder Revenue Market Share by Type (2019-2024)
- Figure 15. Gas-atomized Titanium Powder Consumed in Metal Powders
- Figure 16. Global Gas-atomized Titanium Powder Market: Metal Powders (2019-2024) & (kg)
- Figure 17. Gas-atomized Titanium Powder Consumed in Aerospace
- Figure 18. Global Gas-atomized Titanium Powder Market: Aerospace (2019-2024) & (kg)
- Figure 19. Gas-atomized Titanium Powder Consumed in Automotive
- Figure 20. Global Gas-atomized Titanium Powder Market: Automotive (2019-2024) & (kg)
- Figure 21. Gas-atomized Titanium Powder Consumed in Medical Devices
- Figure 22. Global Gas-atomized Titanium Powder Market: Medical Devices (2019-2024) & (kg)
- Figure 23. Gas-atomized Titanium Powder Consumed in Shipbuilding
- Figure 24. Global Gas-atomized Titanium Powder Market: Shipbuilding (2019-2024) & (kg)
- Figure 25. Gas-atomized Titanium Powder Consumed in Others



- Figure 26. Global Gas-atomized Titanium Powder Market: Others (2019-2024) & (kg)
- Figure 27. Global Gas-atomized Titanium Powder Sale Market Share by Application (2023)
- Figure 28. Global Gas-atomized Titanium Powder Revenue Market Share by Application in 2023
- Figure 29. Gas-atomized Titanium Powder Sales by Company in 2023 (kg)
- Figure 30. Global Gas-atomized Titanium Powder Sales Market Share by Company in 2023
- Figure 31. Gas-atomized Titanium Powder Revenue by Company in 2023 (\$ millions)
- Figure 32. Global Gas-atomized Titanium Powder Revenue Market Share by Company in 2023
- Figure 33. Global Gas-atomized Titanium Powder Sales Market Share by Geographic Region (2019-2024)
- Figure 34. Global Gas-atomized Titanium Powder Revenue Market Share by Geographic Region in 2023
- Figure 35. Americas Gas-atomized Titanium Powder Sales 2019-2024 (kg)
- Figure 36. Americas Gas-atomized Titanium Powder Revenue 2019-2024 (\$ millions)
- Figure 37. APAC Gas-atomized Titanium Powder Sales 2019-2024 (kg)
- Figure 38. APAC Gas-atomized Titanium Powder Revenue 2019-2024 (\$ millions)
- Figure 39. Europe Gas-atomized Titanium Powder Sales 2019-2024 (kg)
- Figure 40. Europe Gas-atomized Titanium Powder Revenue 2019-2024 (\$ millions)
- Figure 41. Middle East & Africa Gas-atomized Titanium Powder Sales 2019-2024 (kg)
- Figure 42. Middle East & Africa Gas-atomized Titanium Powder Revenue 2019-2024 (\$ millions)
- Figure 43. Americas Gas-atomized Titanium Powder Sales Market Share by Country in 2023
- Figure 44. Americas Gas-atomized Titanium Powder Revenue Market Share by Country (2019-2024)
- Figure 45. Americas Gas-atomized Titanium Powder Sales Market Share by Type (2019-2024)
- Figure 46. Americas Gas-atomized Titanium Powder Sales Market Share by Application (2019-2024)
- Figure 47. United States Gas-atomized Titanium Powder Revenue Growth 2019-2024 (\$ millions)
- Figure 48. Canada Gas-atomized Titanium Powder Revenue Growth 2019-2024 (\$ millions)
- Figure 49. Mexico Gas-atomized Titanium Powder Revenue Growth 2019-2024 (\$ millions)
- Figure 50. Brazil Gas-atomized Titanium Powder Revenue Growth 2019-2024 (\$



millions)

Figure 51. APAC Gas-atomized Titanium Powder Sales Market Share by Region in 2023

Figure 52. APAC Gas-atomized Titanium Powder Revenue Market Share by Region (2019-2024)

Figure 53. APAC Gas-atomized Titanium Powder Sales Market Share by Type (2019-2024)

Figure 54. APAC Gas-atomized Titanium Powder Sales Market Share by Application (2019-2024)

Figure 55. China Gas-atomized Titanium Powder Revenue Growth 2019-2024 (\$ millions)

Figure 56. Japan Gas-atomized Titanium Powder Revenue Growth 2019-2024 (\$ millions)

Figure 57. South Korea Gas-atomized Titanium Powder Revenue Growth 2019-2024 (\$ millions)

Figure 58. Southeast Asia Gas-atomized Titanium Powder Revenue Growth 2019-2024 (\$ millions)

Figure 59. India Gas-atomized Titanium Powder Revenue Growth 2019-2024 (\$ millions)

Figure 60. Australia Gas-atomized Titanium Powder Revenue Growth 2019-2024 (\$ millions)

Figure 61. China Taiwan Gas-atomized Titanium Powder Revenue Growth 2019-2024 (\$ millions)

Figure 62. Europe Gas-atomized Titanium Powder Sales Market Share by Country in 2023

Figure 63. Europe Gas-atomized Titanium Powder Revenue Market Share by Country (2019-2024)

Figure 64. Europe Gas-atomized Titanium Powder Sales Market Share by Type (2019-2024)

Figure 65. Europe Gas-atomized Titanium Powder Sales Market Share by Application (2019-2024)

Figure 66. Germany Gas-atomized Titanium Powder Revenue Growth 2019-2024 (\$ millions)

Figure 67. France Gas-atomized Titanium Powder Revenue Growth 2019-2024 (\$ millions)

Figure 68. UK Gas-atomized Titanium Powder Revenue Growth 2019-2024 (\$ millions)

Figure 69. Italy Gas-atomized Titanium Powder Revenue Growth 2019-2024 (\$ millions)

Figure 70. Russia Gas-atomized Titanium Powder Revenue Growth 2019-2024 (\$ millions)



- Figure 71. Middle East & Africa Gas-atomized Titanium Powder Sales Market Share by Country (2019-2024)
- Figure 72. Middle East & Africa Gas-atomized Titanium Powder Sales Market Share by Type (2019-2024)
- Figure 73. Middle East & Africa Gas-atomized Titanium Powder Sales Market Share by Application (2019-2024)
- Figure 74. Egypt Gas-atomized Titanium Powder Revenue Growth 2019-2024 (\$ millions)
- Figure 75. South Africa Gas-atomized Titanium Powder Revenue Growth 2019-2024 (\$ millions)
- Figure 76. Israel Gas-atomized Titanium Powder Revenue Growth 2019-2024 (\$ millions)
- Figure 77. Turkey Gas-atomized Titanium Powder Revenue Growth 2019-2024 (\$ millions)
- Figure 78. GCC Countries Gas-atomized Titanium Powder Revenue Growth 2019-2024 (\$ millions)
- Figure 79. Manufacturing Cost Structure Analysis of Gas-atomized Titanium Powder in 2023
- Figure 80. Manufacturing Process Analysis of Gas-atomized Titanium Powder
- Figure 81. Industry Chain Structure of Gas-atomized Titanium Powder
- Figure 82. Channels of Distribution
- Figure 83. Global Gas-atomized Titanium Powder Sales Market Forecast by Region (2025-2030)
- Figure 84. Global Gas-atomized Titanium Powder Revenue Market Share Forecast by Region (2025-2030)
- Figure 85. Global Gas-atomized Titanium Powder Sales Market Share Forecast by Type (2025-2030)
- Figure 86. Global Gas-atomized Titanium Powder Revenue Market Share Forecast by Type (2025-2030)
- Figure 87. Global Gas-atomized Titanium Powder Sales Market Share Forecast by Application (2025-2030)
- Figure 88. Global Gas-atomized Titanium Powder Revenue Market Share Forecast by Application (2025-2030)



#### I would like to order

Product name: Global Gas-atomized Titanium Powder Market Growth 2024-2030

Product link: https://marketpublishers.com/r/G11BFEE0FD01EN.html

Price: US\$ 3,660.00 (Single User License / Electronic Delivery)

If you want to order Corporate License or Hard Copy, please, contact our Customer

Service:

info@marketpublishers.com

## **Payment**

First name: Last name:

To pay by Credit Card (Visa, MasterCard, American Express, PayPal), please, click button on product page <a href="https://marketpublishers.com/r/G11BFEE0FD01EN.html">https://marketpublishers.com/r/G11BFEE0FD01EN.html</a>

To pay by Wire Transfer, please, fill in your contact details in the form below:

Email:	
Company:	
Address:	
City:	
Zip code:	
Country:	
Tel:	
Fax:	
Your message:	
	**All fields are required
	Custumer signature

To place an order via fax simply print this form, fill in the information below and fax the completed form to +44 20 7900 3970

& Conditions at https://marketpublishers.com/docs/terms.html

Please, note that by ordering from marketpublishers.com you are agreeing to our Terms