

Global Garden Pruning Tools Market Growth 2024-2030

https://marketpublishers.com/r/GF021D5C5A40EN.html

Date: March 2024

Pages: 133

Price: US\$ 3,660.00 (Single User License)

ID: GF021D5C5A40EN

Abstracts

The report requires updating with new data and is sent in 48 hours after order is placed.

According to our LPI (LP Information) latest study, the global Garden Pruning Tools market size was valued at US\$ million in 2023. With growing demand in downstream market, the Garden Pruning Tools is forecast to a readjusted size of US\$ million by 2030 with a CAGR of % during review period.

The research report highlights the growth potential of the global Garden Pruning Tools market. Garden Pruning Tools are expected to show stable growth in the future market. However, product differentiation, reducing costs, and supply chain optimization remain crucial for the widespread adoption of Garden Pruning Tools. Market players need to invest in research and development, forge strategic partnerships, and align their offerings with evolving consumer preferences to capitalize on the immense opportunities presented by the Garden Pruning Tools market.

Key Features:

The report on Garden Pruning Tools market reflects various aspects and provide valuable insights into the industry.

Market Size and Growth: The research report provide an overview of the current size and growth of the Garden Pruning Tools market. It may include historical data, market segmentation by Type (e.g., Power Hand Tools, Manual Hand Tools), and regional breakdowns.

Market Drivers and Challenges: The report can identify and analyse the factors driving



the growth of the Garden Pruning Tools market, such as government regulations, environmental concerns, technological advancements, and changing consumer preferences. It can also highlight the challenges faced by the industry, including infrastructure limitations, range anxiety, and high upfront costs.

Competitive Landscape: The research report provides analysis of the competitive landscape within the Garden Pruning Tools market. It includes profiles of key players, their market share, strategies, and product offerings. The report can also highlight emerging players and their potential impact on the market.

Technological Developments: The research report can delve into the latest technological developments in the Garden Pruning Tools industry. This include advancements in Garden Pruning Tools technology, Garden Pruning Tools new entrants, Garden Pruning Tools new investment, and other innovations that are shaping the future of Garden Pruning Tools.

Downstream Procumbent Preference: The report can shed light on customer procumbent behaviour and adoption trends in the Garden Pruning Tools market. It includes factors influencing customer ' purchasing decisions, preferences for Garden Pruning Tools product.

Government Policies and Incentives: The research report analyse the impact of government policies and incentives on the Garden Pruning Tools market. This may include an assessment of regulatory frameworks, subsidies, tax incentives, and other measures aimed at promoting Garden Pruning Tools market. The report also evaluates the effectiveness of these policies in driving market growth.

Environmental Impact and Sustainability: The research report assess the environmental impact and sustainability aspects of the Garden Pruning Tools market.

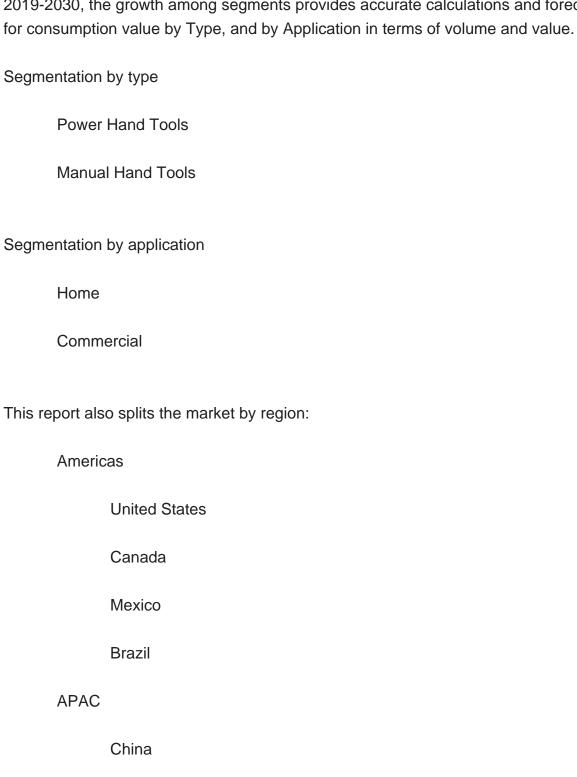
Market Forecasts and Future Outlook: Based on the analysis conducted, the research report provide market forecasts and outlook for the Garden Pruning Tools industry. This includes projections of market size, growth rates, regional trends, and predictions on technological advancements and policy developments.

Recommendations and Opportunities: The report conclude with recommendations for industry stakeholders, policymakers, and investors. It highlights potential opportunities for market players to capitalize on emerging trends, overcome challenges, and contribute to the growth and development of the Garden Pruning Tools market.



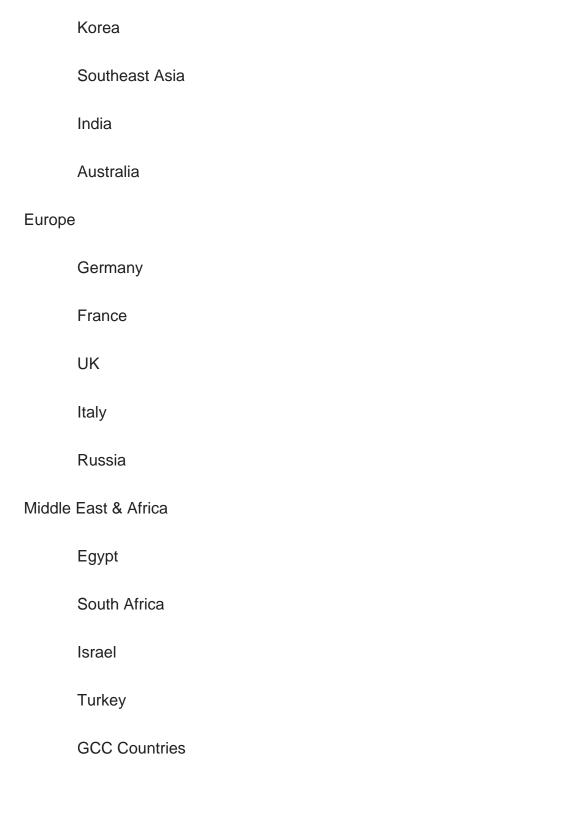
Market Segmentation:

Garden Pruning Tools market is split by Type and by Application. For the period 2019-2030, the growth among segments provides accurate calculations and forecasts



Japan






The below companies that are profiled have been selected based on inputs gathered from primary experts and analyzing the company's coverage, product portfolio, its market penetration.

Ariens





Which technologies are poised for the fastest growth by market and region?



How do Garden Pruning Tools market opportunities vary by end market size?

How does Garden Pruning Tools break out type, application?



Contents

1 SCOPE OF THE REPORT

- 1.1 Market Introduction
- 1.2 Years Considered
- 1.3 Research Objectives
- 1.4 Market Research Methodology
- 1.5 Research Process and Data Source
- 1.6 Economic Indicators
- 1.7 Currency Considered
- 1.8 Market Estimation Caveats

2 EXECUTIVE SUMMARY

- 2.1 World Market Overview
- 2.1.1 Global Garden Pruning Tools Annual Sales 2019-2030
- 2.1.2 World Current & Future Analysis for Garden Pruning Tools by Geographic Region, 2019, 2023 & 2030
- 2.1.3 World Current & Future Analysis for Garden Pruning Tools by Country/Region, 2019, 2023 & 2030
- 2.2 Garden Pruning Tools Segment by Type
 - 2.2.1 Power Hand Tools
 - 2.2.2 Manual Hand Tools
- 2.3 Garden Pruning Tools Sales by Type
 - 2.3.1 Global Garden Pruning Tools Sales Market Share by Type (2019-2024)
 - 2.3.2 Global Garden Pruning Tools Revenue and Market Share by Type (2019-2024)
- 2.3.3 Global Garden Pruning Tools Sale Price by Type (2019-2024)
- 2.4 Garden Pruning Tools Segment by Application
 - 2.4.1 Home
 - 2.4.2 Commercial
- 2.5 Garden Pruning Tools Sales by Application
 - 2.5.1 Global Garden Pruning Tools Sale Market Share by Application (2019-2024)
- 2.5.2 Global Garden Pruning Tools Revenue and Market Share by Application (2019-2024)
 - 2.5.3 Global Garden Pruning Tools Sale Price by Application (2019-2024)

3 GLOBAL GARDEN PRUNING TOOLS BY COMPANY



- 3.1 Global Garden Pruning Tools Breakdown Data by Company
 - 3.1.1 Global Garden Pruning Tools Annual Sales by Company (2019-2024)
 - 3.1.2 Global Garden Pruning Tools Sales Market Share by Company (2019-2024)
- 3.2 Global Garden Pruning Tools Annual Revenue by Company (2019-2024)
 - 3.2.1 Global Garden Pruning Tools Revenue by Company (2019-2024)
 - 3.2.2 Global Garden Pruning Tools Revenue Market Share by Company (2019-2024)
- 3.3 Global Garden Pruning Tools Sale Price by Company
- 3.4 Key Manufacturers Garden Pruning Tools Producing Area Distribution, Sales Area, Product Type
 - 3.4.1 Key Manufacturers Garden Pruning Tools Product Location Distribution
 - 3.4.2 Players Garden Pruning Tools Products Offered
- 3.5 Market Concentration Rate Analysis
 - 3.5.1 Competition Landscape Analysis
 - 3.5.2 Concentration Ratio (CR3, CR5 and CR10) & (2019-2024)
- 3.6 New Products and Potential Entrants
- 3.7 Mergers & Acquisitions, Expansion

4 WORLD HISTORIC REVIEW FOR GARDEN PRUNING TOOLS BY GEOGRAPHIC REGION

- 4.1 World Historic Garden Pruning Tools Market Size by Geographic Region (2019-2024)
 - 4.1.1 Global Garden Pruning Tools Annual Sales by Geographic Region (2019-2024)
- 4.1.2 Global Garden Pruning Tools Annual Revenue by Geographic Region (2019-2024)
- 4.2 World Historic Garden Pruning Tools Market Size by Country/Region (2019-2024)
 - 4.2.1 Global Garden Pruning Tools Annual Sales by Country/Region (2019-2024)
 - 4.2.2 Global Garden Pruning Tools Annual Revenue by Country/Region (2019-2024)
- 4.3 Americas Garden Pruning Tools Sales Growth
- 4.4 APAC Garden Pruning Tools Sales Growth
- 4.5 Europe Garden Pruning Tools Sales Growth
- 4.6 Middle East & Africa Garden Pruning Tools Sales Growth

5 AMERICAS

- 5.1 Americas Garden Pruning Tools Sales by Country
 - 5.1.1 Americas Garden Pruning Tools Sales by Country (2019-2024)
 - 5.1.2 Americas Garden Pruning Tools Revenue by Country (2019-2024)
- 5.2 Americas Garden Pruning Tools Sales by Type



- 5.3 Americas Garden Pruning Tools Sales by Application
- 5.4 United States
- 5.5 Canada
- 5.6 Mexico
- 5.7 Brazil

6 APAC

- 6.1 APAC Garden Pruning Tools Sales by Region
 - 6.1.1 APAC Garden Pruning Tools Sales by Region (2019-2024)
 - 6.1.2 APAC Garden Pruning Tools Revenue by Region (2019-2024)
- 6.2 APAC Garden Pruning Tools Sales by Type
- 6.3 APAC Garden Pruning Tools Sales by Application
- 6.4 China
- 6.5 Japan
- 6.6 South Korea
- 6.7 Southeast Asia
- 6.8 India
- 6.9 Australia
- 6.10 China Taiwan

7 EUROPE

- 7.1 Europe Garden Pruning Tools by Country
- 7.1.1 Europe Garden Pruning Tools Sales by Country (2019-2024)
- 7.1.2 Europe Garden Pruning Tools Revenue by Country (2019-2024)
- 7.2 Europe Garden Pruning Tools Sales by Type
- 7.3 Europe Garden Pruning Tools Sales by Application
- 7.4 Germany
- 7.5 France
- 7.6 UK
- 7.7 Italy
- 7.8 Russia

8 MIDDLE EAST & AFRICA

- 8.1 Middle East & Africa Garden Pruning Tools by Country
- 8.1.1 Middle East & Africa Garden Pruning Tools Sales by Country (2019-2024)
- 8.1.2 Middle East & Africa Garden Pruning Tools Revenue by Country (2019-2024)



- 8.2 Middle East & Africa Garden Pruning Tools Sales by Type
- 8.3 Middle East & Africa Garden Pruning Tools Sales by Application
- 8.4 Egypt
- 8.5 South Africa
- 8.6 Israel
- 8.7 Turkey
- 8.8 GCC Countries

9 MARKET DRIVERS, CHALLENGES AND TRENDS

- 9.1 Market Drivers & Growth Opportunities
- 9.2 Market Challenges & Risks
- 9.3 Industry Trends

10 MANUFACTURING COST STRUCTURE ANALYSIS

- 10.1 Raw Material and Suppliers
- 10.2 Manufacturing Cost Structure Analysis of Garden Pruning Tools
- 10.3 Manufacturing Process Analysis of Garden Pruning Tools
- 10.4 Industry Chain Structure of Garden Pruning Tools

11 MARKETING, DISTRIBUTORS AND CUSTOMER

- 11.1 Sales Channel
 - 11.1.1 Direct Channels
 - 11.1.2 Indirect Channels
- 11.2 Garden Pruning Tools Distributors
- 11.3 Garden Pruning Tools Customer

12 WORLD FORECAST REVIEW FOR GARDEN PRUNING TOOLS BY GEOGRAPHIC REGION

- 12.1 Global Garden Pruning Tools Market Size Forecast by Region
 - 12.1.1 Global Garden Pruning Tools Forecast by Region (2025-2030)
 - 12.1.2 Global Garden Pruning Tools Annual Revenue Forecast by Region (2025-2030)
- 12.2 Americas Forecast by Country
- 12.3 APAC Forecast by Region
- 12.4 Europe Forecast by Country
- 12.5 Middle East & Africa Forecast by Country



- 12.6 Global Garden Pruning Tools Forecast by Type
- 12.7 Global Garden Pruning Tools Forecast by Application

13 KEY PLAYERS ANALYSIS

- 13.1 Ariens
 - 13.1.1 Ariens Company Information
 - 13.1.2 Ariens Garden Pruning Tools Product Portfolios and Specifications
- 13.1.3 Ariens Garden Pruning Tools Sales, Revenue, Price and Gross Margin (2019-2024)
 - 13.1.4 Ariens Main Business Overview
 - 13.1.5 Ariens Latest Developments
- 13.2 Black & Decker
- 13.2.1 Black & Decker Company Information
- 13.2.2 Black & Decker Garden Pruning Tools Product Portfolios and Specifications
- 13.2.3 Black & Decker Garden Pruning Tools Sales, Revenue, Price and Gross Margin (2019-2024)
 - 13.2.4 Black & Decker Main Business Overview
 - 13.2.5 Black & Decker Latest Developments
- 13.3 Blount
 - 13.3.1 Blount Company Information
 - 13.3.2 Blount Garden Pruning Tools Product Portfolios and Specifications
- 13.3.3 Blount Garden Pruning Tools Sales, Revenue, Price and Gross Margin (2019-2024)
 - 13.3.4 Blount Main Business Overview
 - 13.3.5 Blount Latest Developments
- **13.4 BOSCH**
 - 13.4.1 BOSCH Company Information
 - 13.4.2 BOSCH Garden Pruning Tools Product Portfolios and Specifications
- 13.4.3 BOSCH Garden Pruning Tools Sales, Revenue, Price and Gross Margin (2019-2024)
 - 13.4.4 BOSCH Main Business Overview
 - 13.4.5 BOSCH Latest Developments
- 13.5 Emak
 - 13.5.1 Emak Company Information
 - 13.5.2 Emak Garden Pruning Tools Product Portfolios and Specifications
- 13.5.3 Emak Garden Pruning Tools Sales, Revenue, Price and Gross Margin (2019-2024)
 - 13.5.4 Emak Main Business Overview



13.5.5 Emak Latest Developments

13.6 Fiskars

- 13.6.1 Fiskars Company Information
- 13.6.2 Fiskars Garden Pruning Tools Product Portfolios and Specifications
- 13.6.3 Fiskars Garden Pruning Tools Sales, Revenue, Price and Gross Margin (2019-2024)
 - 13.6.4 Fiskars Main Business Overview
 - 13.6.5 Fiskars Latest Developments
- 13.7 Gardena
 - 13.7.1 Gardena Company Information
 - 13.7.2 Gardena Garden Pruning Tools Product Portfolios and Specifications
- 13.7.3 Gardena Garden Pruning Tools Sales, Revenue, Price and Gross Margin (2019-2024)
 - 13.7.4 Gardena Main Business Overview
 - 13.7.5 Gardena Latest Developments
- 13.8 Husqvarna
 - 13.8.1 Husqvarna Company Information
 - 13.8.2 Husqvarna Garden Pruning Tools Product Portfolios and Specifications
- 13.8.3 Husqvarna Garden Pruning Tools Sales, Revenue, Price and Gross Margin (2019-2024)
 - 13.8.4 Husqvarna Main Business Overview
 - 13.8.5 Husqvarna Latest Developments
- 13.9 Kubota
 - 13.9.1 Kubota Company Information
 - 13.9.2 Kubota Garden Pruning Tools Product Portfolios and Specifications
- 13.9.3 Kubota Garden Pruning Tools Sales, Revenue, Price and Gross Margin (2019-2024)
 - 13.9.4 Kubota Main Business Overview
 - 13.9.5 Kubota Latest Developments
- 13.10 Makita
 - 13.10.1 Makita Company Information
 - 13.10.2 Makita Garden Pruning Tools Product Portfolios and Specifications
- 13.10.3 Makita Garden Pruning Tools Sales, Revenue, Price and Gross Margin (2019-2024)
 - 13.10.4 Makita Main Business Overview
 - 13.10.5 Makita Latest Developments
- 13.11 MTD
- 13.11.1 MTD Company Information
- 13.11.2 MTD Garden Pruning Tools Product Portfolios and Specifications



- 13.11.3 MTD Garden Pruning Tools Sales, Revenue, Price and Gross Margin (2019-2024)
 - 13.11.4 MTD Main Business Overview
 - 13.11.5 MTD Latest Developments
- 13.12 Poulan Pro
 - 13.12.1 Poulan Pro Company Information
 - 13.12.2 Poulan Pro Garden Pruning Tools Product Portfolios and Specifications
- 13.12.3 Poulan Pro Garden Pruning Tools Sales, Revenue, Price and Gross Margin (2019-2024)
 - 13.12.4 Poulan Pro Main Business Overview
 - 13.12.5 Poulan Pro Latest Developments
- 13.13 STIHL
 - 13.13.1 STIHL Company Information
 - 13.13.2 STIHL Garden Pruning Tools Product Portfolios and Specifications
- 13.13.3 STIHL Garden Pruning Tools Sales, Revenue, Price and Gross Margin (2019-2024)
 - 13.13.4 STIHL Main Business Overview
 - 13.13.5 STIHL Latest Developments
- 13.14 TORO
- 13.14.1 TORO Company Information
- 13.14.2 TORO Garden Pruning Tools Product Portfolios and Specifications
- 13.14.3 TORO Garden Pruning Tools Sales, Revenue, Price and Gross Margin (2019-2024)
 - 13.14.4 TORO Main Business Overview
 - 13.14.5 TORO Latest Developments
- 13.15 Victa
 - 13.15.1 Victa Company Information
 - 13.15.2 Victa Garden Pruning Tools Product Portfolios and Specifications
- 13.15.3 Victa Garden Pruning Tools Sales, Revenue, Price and Gross Margin (2019-2024)
 - 13.15.4 Victa Main Business Overview
 - 13.15.5 Victa Latest Developments
- 13.16 Worx
 - 13.16.1 Worx Company Information
 - 13.16.2 Worx Garden Pruning Tools Product Portfolios and Specifications
- 13.16.3 Worx Garden Pruning Tools Sales, Revenue, Price and Gross Margin (2019-2024)
 - 13.16.4 Worx Main Business Overview
 - 13.16.5 Worx Latest Developments



14 RESEARCH FINDINGS AND CONCLUSION



List Of Tables

LIST OF TABLES

- Table 1. Garden Pruning Tools Annual Sales CAGR by Geographic Region (2019, 2023 & 2030) & (\$ millions)
- Table 2. Garden Pruning Tools Annual Sales CAGR by Country/Region (2019, 2023 & 2030) & (\$ millions)
- Table 3. Major Players of Power Hand Tools
- Table 4. Major Players of Manual Hand Tools
- Table 5. Global Garden Pruning Tools Sales by Type (2019-2024) & (K Units)
- Table 6. Global Garden Pruning Tools Sales Market Share by Type (2019-2024)
- Table 7. Global Garden Pruning Tools Revenue by Type (2019-2024) & (\$ million)
- Table 8. Global Garden Pruning Tools Revenue Market Share by Type (2019-2024)
- Table 9. Global Garden Pruning Tools Sale Price by Type (2019-2024) & (USD/Unit)
- Table 10. Global Garden Pruning Tools Sales by Application (2019-2024) & (K Units)
- Table 11. Global Garden Pruning Tools Sales Market Share by Application (2019-2024)
- Table 12. Global Garden Pruning Tools Revenue by Application (2019-2024)
- Table 13. Global Garden Pruning Tools Revenue Market Share by Application (2019-2024)
- Table 14. Global Garden Pruning Tools Sale Price by Application (2019-2024) & (USD/Unit)
- Table 15. Global Garden Pruning Tools Sales by Company (2019-2024) & (K Units)
- Table 16. Global Garden Pruning Tools Sales Market Share by Company (2019-2024)
- Table 17. Global Garden Pruning Tools Revenue by Company (2019-2024) (\$ Millions)
- Table 18. Global Garden Pruning Tools Revenue Market Share by Company (2019-2024)
- Table 19. Global Garden Pruning Tools Sale Price by Company (2019-2024) & (USD/Unit)
- Table 20. Key Manufacturers Garden Pruning Tools Producing Area Distribution and Sales Area
- Table 21. Players Garden Pruning Tools Products Offered
- Table 22. Garden Pruning Tools Concentration Ratio (CR3, CR5 and CR10) & (2019-2024)
- Table 23. New Products and Potential Entrants
- Table 24. Mergers & Acquisitions, Expansion
- Table 25. Global Garden Pruning Tools Sales by Geographic Region (2019-2024) & (K Units)
- Table 26. Global Garden Pruning Tools Sales Market Share Geographic Region



(2019-2024)

- Table 27. Global Garden Pruning Tools Revenue by Geographic Region (2019-2024) & (\$ millions)
- Table 28. Global Garden Pruning Tools Revenue Market Share by Geographic Region (2019-2024)
- Table 29. Global Garden Pruning Tools Sales by Country/Region (2019-2024) & (K Units)
- Table 30. Global Garden Pruning Tools Sales Market Share by Country/Region (2019-2024)
- Table 31. Global Garden Pruning Tools Revenue by Country/Region (2019-2024) & (\$ millions)
- Table 32. Global Garden Pruning Tools Revenue Market Share by Country/Region (2019-2024)
- Table 33. Americas Garden Pruning Tools Sales by Country (2019-2024) & (K Units)
- Table 34. Americas Garden Pruning Tools Sales Market Share by Country (2019-2024)
- Table 35. Americas Garden Pruning Tools Revenue by Country (2019-2024) & (\$ Millions)
- Table 36. Americas Garden Pruning Tools Revenue Market Share by Country (2019-2024)
- Table 37. Americas Garden Pruning Tools Sales by Type (2019-2024) & (K Units)
- Table 38. Americas Garden Pruning Tools Sales by Application (2019-2024) & (K Units)
- Table 39. APAC Garden Pruning Tools Sales by Region (2019-2024) & (K Units)
- Table 40. APAC Garden Pruning Tools Sales Market Share by Region (2019-2024)
- Table 41. APAC Garden Pruning Tools Revenue by Region (2019-2024) & (\$ Millions)
- Table 42. APAC Garden Pruning Tools Revenue Market Share by Region (2019-2024)
- Table 43. APAC Garden Pruning Tools Sales by Type (2019-2024) & (K Units)
- Table 44. APAC Garden Pruning Tools Sales by Application (2019-2024) & (K Units)
- Table 45. Europe Garden Pruning Tools Sales by Country (2019-2024) & (K Units)
- Table 46. Europe Garden Pruning Tools Sales Market Share by Country (2019-2024)
- Table 47. Europe Garden Pruning Tools Revenue by Country (2019-2024) & (\$ Millions)
- Table 48. Europe Garden Pruning Tools Revenue Market Share by Country (2019-2024)
- Table 49. Europe Garden Pruning Tools Sales by Type (2019-2024) & (K Units)
- Table 50. Europe Garden Pruning Tools Sales by Application (2019-2024) & (K Units)
- Table 51. Middle East & Africa Garden Pruning Tools Sales by Country (2019-2024) & (K Units)
- Table 52. Middle East & Africa Garden Pruning Tools Sales Market Share by Country (2019-2024)
- Table 53. Middle East & Africa Garden Pruning Tools Revenue by Country (2019-2024)



- & (\$ Millions)
- Table 54. Middle East & Africa Garden Pruning Tools Revenue Market Share by Country (2019-2024)
- Table 55. Middle East & Africa Garden Pruning Tools Sales by Type (2019-2024) & (K Units)
- Table 56. Middle East & Africa Garden Pruning Tools Sales by Application (2019-2024) & (K Units)
- Table 57. Key Market Drivers & Growth Opportunities of Garden Pruning Tools
- Table 58. Key Market Challenges & Risks of Garden Pruning Tools
- Table 59. Key Industry Trends of Garden Pruning Tools
- Table 60. Garden Pruning Tools Raw Material
- Table 61. Key Suppliers of Raw Materials
- Table 62. Garden Pruning Tools Distributors List
- Table 63. Garden Pruning Tools Customer List
- Table 64. Global Garden Pruning Tools Sales Forecast by Region (2025-2030) & (K Units)
- Table 65. Global Garden Pruning Tools Revenue Forecast by Region (2025-2030) & (\$ millions)
- Table 66. Americas Garden Pruning Tools Sales Forecast by Country (2025-2030) & (K Units)
- Table 67. Americas Garden Pruning Tools Revenue Forecast by Country (2025-2030) & (\$ millions)
- Table 68. APAC Garden Pruning Tools Sales Forecast by Region (2025-2030) & (K Units)
- Table 69. APAC Garden Pruning Tools Revenue Forecast by Region (2025-2030) & (\$ millions)
- Table 70. Europe Garden Pruning Tools Sales Forecast by Country (2025-2030) & (K Units)
- Table 71. Europe Garden Pruning Tools Revenue Forecast by Country (2025-2030) & (\$ millions)
- Table 72. Middle East & Africa Garden Pruning Tools Sales Forecast by Country (2025-2030) & (K Units)
- Table 73. Middle East & Africa Garden Pruning Tools Revenue Forecast by Country (2025-2030) & (\$ millions)
- Table 74. Global Garden Pruning Tools Sales Forecast by Type (2025-2030) & (K Units)
- Table 75. Global Garden Pruning Tools Revenue Forecast by Type (2025-2030) & (\$ Millions)
- Table 76. Global Garden Pruning Tools Sales Forecast by Application (2025-2030) & (K



Units)

Table 77. Global Garden Pruning Tools Revenue Forecast by Application (2025-2030) & (\$ Millions)

Table 78. Ariens Basic Information, Garden Pruning Tools Manufacturing Base, Sales Area and Its Competitors

Table 79. Ariens Garden Pruning Tools Product Portfolios and Specifications

Table 80. Ariens Garden Pruning Tools Sales (K Units), Revenue (\$ Million), Price (USD/Unit) and Gross Margin (2019-2024)

Table 81. Ariens Main Business

Table 82. Ariens Latest Developments

Table 83. Black & Decker Basic Information, Garden Pruning Tools Manufacturing

Base, Sales Area and Its Competitors

Table 84. Black & Decker Garden Pruning Tools Product Portfolios and Specifications

Table 85. Black & Decker Garden Pruning Tools Sales (K Units), Revenue (\$ Million),

Price (USD/Unit) and Gross Margin (2019-2024)

Table 86. Black & Decker Main Business

Table 87. Black & Decker Latest Developments

Table 88. Blount Basic Information, Garden Pruning Tools Manufacturing Base, Sales Area and Its Competitors

Table 89. Blount Garden Pruning Tools Product Portfolios and Specifications

Table 90. Blount Garden Pruning Tools Sales (K Units), Revenue (\$ Million), Price (USD/Unit) and Gross Margin (2019-2024)

Table 91. Blount Main Business

Table 92. Blount Latest Developments

Table 93. BOSCH Basic Information, Garden Pruning Tools Manufacturing Base, Sales Area and Its Competitors

Table 94. BOSCH Garden Pruning Tools Product Portfolios and Specifications

Table 95. BOSCH Garden Pruning Tools Sales (K Units), Revenue (\$ Million), Price (USD/Unit) and Gross Margin (2019-2024)

Table 96. BOSCH Main Business

Table 97. BOSCH Latest Developments

Table 98. Emak Basic Information, Garden Pruning Tools Manufacturing Base, Sales Area and Its Competitors

Table 99. Emak Garden Pruning Tools Product Portfolios and Specifications

Table 100. Emak Garden Pruning Tools Sales (K Units), Revenue (\$ Million), Price (USD/Unit) and Gross Margin (2019-2024)

Table 101. Emak Main Business

Table 102. Emak Latest Developments

Table 103. Fiskars Basic Information, Garden Pruning Tools Manufacturing Base, Sales



Area and Its Competitors

Table 104. Fiskars Garden Pruning Tools Product Portfolios and Specifications

Table 105. Fiskars Garden Pruning Tools Sales (K Units), Revenue (\$ Million), Price

(USD/Unit) and Gross Margin (2019-2024)

Table 106. Fiskars Main Business

Table 107. Fiskars Latest Developments

Table 108. Gardena Basic Information, Garden Pruning Tools Manufacturing Base,

Sales Area and Its Competitors

Table 109. Gardena Garden Pruning Tools Product Portfolios and Specifications

Table 110. Gardena Garden Pruning Tools Sales (K Units), Revenue (\$ Million), Price

(USD/Unit) and Gross Margin (2019-2024)

Table 111. Gardena Main Business

Table 112. Gardena Latest Developments

Table 113. Husqvarna Basic Information, Garden Pruning Tools Manufacturing Base,

Sales Area and Its Competitors

Table 114. Husqvarna Garden Pruning Tools Product Portfolios and Specifications

Table 115. Husqvarna Garden Pruning Tools Sales (K Units), Revenue (\$ Million), Price

(USD/Unit) and Gross Margin (2019-2024)

Table 116. Husqvarna Main Business

Table 117. Husqvarna Latest Developments

Table 118. Kubota Basic Information, Garden Pruning Tools Manufacturing Base, Sales

Area and Its Competitors

Table 119. Kubota Garden Pruning Tools Product Portfolios and Specifications

Table 120. Kubota Garden Pruning Tools Sales (K Units), Revenue (\$ Million), Price

(USD/Unit) and Gross Margin (2019-2024)

Table 121. Kubota Main Business

Table 122. Kubota Latest Developments

Table 123. Makita Basic Information, Garden Pruning Tools Manufacturing Base, Sales

Area and Its Competitors

Table 124. Makita Garden Pruning Tools Product Portfolios and Specifications

Table 125. Makita Garden Pruning Tools Sales (K Units), Revenue (\$ Million), Price

(USD/Unit) and Gross Margin (2019-2024)

Table 126. Makita Main Business

Table 127. Makita Latest Developments

Table 128. MTD Basic Information, Garden Pruning Tools Manufacturing Base, Sales

Area and Its Competitors

Table 129. MTD Garden Pruning Tools Product Portfolios and Specifications

Table 130. MTD Garden Pruning Tools Sales (K Units), Revenue (\$ Million), Price

(USD/Unit) and Gross Margin (2019-2024)



Table 131. MTD Main Business

Table 132. MTD Latest Developments

Table 133. Poulan Pro Basic Information, Garden Pruning Tools Manufacturing Base,

Sales Area and Its Competitors

Table 134. Poulan Pro Garden Pruning Tools Product Portfolios and Specifications

Table 135. Poulan Pro Garden Pruning Tools Sales (K Units), Revenue (\$ Million), Price

(USD/Unit) and Gross Margin (2019-2024)

Table 136. Poulan Pro Main Business

Table 137. Poulan Pro Latest Developments

Table 138. STIHL Basic Information, Garden Pruning Tools Manufacturing Base, Sales

Area and Its Competitors

Table 139. STIHL Garden Pruning Tools Product Portfolios and Specifications

Table 140. STIHL Garden Pruning Tools Sales (K Units), Revenue (\$ Million), Price

(USD/Unit) and Gross Margin (2019-2024)

Table 141. STIHL Main Business

Table 142. STIHL Latest Developments

Table 143. TORO Basic Information, Garden Pruning Tools Manufacturing Base, Sales

Area and Its Competitors

Table 144. TORO Garden Pruning Tools Product Portfolios and Specifications

Table 145. TORO Garden Pruning Tools Sales (K Units), Revenue (\$ Million), Price

(USD/Unit) and Gross Margin (2019-2024)

Table 146. TORO Main Business

Table 147. TORO Latest Developments

Table 148. Victa Basic Information, Garden Pruning Tools Manufacturing Base, Sales

Area and Its Competitors

Table 149. Victa Garden Pruning Tools Product Portfolios and Specifications

Table 150. Victa Garden Pruning Tools Sales (K Units), Revenue (\$ Million), Price

(USD/Unit) and Gross Margin (2019-2024)

Table 151. Victa Main Business

Table 152. Victa Latest Developments

Table 153. Worx Basic Information, Garden Pruning Tools Manufacturing Base, Sales

Area and Its Competitors

Table 154. Worx Garden Pruning Tools Product Portfolios and Specifications

Table 155. Worx Garden Pruning Tools Sales (K Units), Revenue (\$ Million), Price

(USD/Unit) and Gross Margin (2019-2024)

Table 156. Worx Main Business

Table 157. Worx Latest Developments



List Of Figures

LIST OF FIGURES

- Figure 1. Picture of Garden Pruning Tools
- Figure 2. Garden Pruning Tools Report Years Considered
- Figure 3. Research Objectives
- Figure 4. Research Methodology
- Figure 5. Research Process and Data Source
- Figure 6. Global Garden Pruning Tools Sales Growth Rate 2019-2030 (K Units)
- Figure 7. Global Garden Pruning Tools Revenue Growth Rate 2019-2030 (\$ Millions)
- Figure 8. Garden Pruning Tools Sales by Region (2019, 2023 & 2030) & (\$ Millions)
- Figure 9. Product Picture of Power Hand Tools
- Figure 10. Product Picture of Manual Hand Tools
- Figure 11. Global Garden Pruning Tools Sales Market Share by Type in 2023
- Figure 12. Global Garden Pruning Tools Revenue Market Share by Type (2019-2024)
- Figure 13. Garden Pruning Tools Consumed in Home
- Figure 14. Global Garden Pruning Tools Market: Home (2019-2024) & (K Units)
- Figure 15. Garden Pruning Tools Consumed in Commercial
- Figure 16. Global Garden Pruning Tools Market: Commercial (2019-2024) & (K Units)
- Figure 17. Global Garden Pruning Tools Sales Market Share by Application (2023)
- Figure 18. Global Garden Pruning Tools Revenue Market Share by Application in 2023
- Figure 19. Garden Pruning Tools Sales Market by Company in 2023 (K Units)
- Figure 20. Global Garden Pruning Tools Sales Market Share by Company in 2023
- Figure 21. Garden Pruning Tools Revenue Market by Company in 2023 (\$ Million)
- Figure 22. Global Garden Pruning Tools Revenue Market Share by Company in 2023
- Figure 23. Global Garden Pruning Tools Sales Market Share by Geographic Region (2019-2024)
- Figure 24. Global Garden Pruning Tools Revenue Market Share by Geographic Region in 2023
- Figure 25. Americas Garden Pruning Tools Sales 2019-2024 (K Units)
- Figure 26. Americas Garden Pruning Tools Revenue 2019-2024 (\$ Millions)
- Figure 27. APAC Garden Pruning Tools Sales 2019-2024 (K Units)
- Figure 28. APAC Garden Pruning Tools Revenue 2019-2024 (\$ Millions)
- Figure 29. Europe Garden Pruning Tools Sales 2019-2024 (K Units)
- Figure 30. Europe Garden Pruning Tools Revenue 2019-2024 (\$ Millions)
- Figure 31. Middle East & Africa Garden Pruning Tools Sales 2019-2024 (K Units)
- Figure 32. Middle East & Africa Garden Pruning Tools Revenue 2019-2024 (\$ Millions)
- Figure 33. Americas Garden Pruning Tools Sales Market Share by Country in 2023



- Figure 34. Americas Garden Pruning Tools Revenue Market Share by Country in 2023
- Figure 35. Americas Garden Pruning Tools Sales Market Share by Type (2019-2024)
- Figure 36. Americas Garden Pruning Tools Sales Market Share by Application (2019-2024)
- Figure 37. United States Garden Pruning Tools Revenue Growth 2019-2024 (\$ Millions)
- Figure 38. Canada Garden Pruning Tools Revenue Growth 2019-2024 (\$ Millions)
- Figure 39. Mexico Garden Pruning Tools Revenue Growth 2019-2024 (\$ Millions)
- Figure 40. Brazil Garden Pruning Tools Revenue Growth 2019-2024 (\$ Millions)
- Figure 41. APAC Garden Pruning Tools Sales Market Share by Region in 2023
- Figure 42. APAC Garden Pruning Tools Revenue Market Share by Regions in 2023
- Figure 43. APAC Garden Pruning Tools Sales Market Share by Type (2019-2024)
- Figure 44. APAC Garden Pruning Tools Sales Market Share by Application (2019-2024)
- Figure 45. China Garden Pruning Tools Revenue Growth 2019-2024 (\$ Millions)
- Figure 46. Japan Garden Pruning Tools Revenue Growth 2019-2024 (\$ Millions)
- Figure 47. South Korea Garden Pruning Tools Revenue Growth 2019-2024 (\$ Millions)
- Figure 48. Southeast Asia Garden Pruning Tools Revenue Growth 2019-2024 (\$ Millions)
- Figure 49. India Garden Pruning Tools Revenue Growth 2019-2024 (\$ Millions)
- Figure 50. Australia Garden Pruning Tools Revenue Growth 2019-2024 (\$ Millions)
- Figure 51. China Taiwan Garden Pruning Tools Revenue Growth 2019-2024 (\$ Millions)
- Figure 52. Europe Garden Pruning Tools Sales Market Share by Country in 2023
- Figure 53. Europe Garden Pruning Tools Revenue Market Share by Country in 2023
- Figure 54. Europe Garden Pruning Tools Sales Market Share by Type (2019-2024)
- Figure 55. Europe Garden Pruning Tools Sales Market Share by Application (2019-2024)
- Figure 56. Germany Garden Pruning Tools Revenue Growth 2019-2024 (\$ Millions)
- Figure 57. France Garden Pruning Tools Revenue Growth 2019-2024 (\$ Millions)
- Figure 58. UK Garden Pruning Tools Revenue Growth 2019-2024 (\$ Millions)
- Figure 59. Italy Garden Pruning Tools Revenue Growth 2019-2024 (\$ Millions)
- Figure 60. Russia Garden Pruning Tools Revenue Growth 2019-2024 (\$ Millions)
- Figure 61. Middle East & Africa Garden Pruning Tools Sales Market Share by Country in 2023
- Figure 62. Middle East & Africa Garden Pruning Tools Revenue Market Share by Country in 2023
- Figure 63. Middle East & Africa Garden Pruning Tools Sales Market Share by Type (2019-2024)
- Figure 64. Middle East & Africa Garden Pruning Tools Sales Market Share by Application (2019-2024)
- Figure 65. Egypt Garden Pruning Tools Revenue Growth 2019-2024 (\$ Millions)



- Figure 66. South Africa Garden Pruning Tools Revenue Growth 2019-2024 (\$ Millions)
- Figure 67. Israel Garden Pruning Tools Revenue Growth 2019-2024 (\$ Millions)
- Figure 68. Turkey Garden Pruning Tools Revenue Growth 2019-2024 (\$ Millions)
- Figure 69. GCC Country Garden Pruning Tools Revenue Growth 2019-2024 (\$ Millions)
- Figure 70. Manufacturing Cost Structure Analysis of Garden Pruning Tools in 2023
- Figure 71. Manufacturing Process Analysis of Garden Pruning Tools
- Figure 72. Industry Chain Structure of Garden Pruning Tools
- Figure 73. Channels of Distribution
- Figure 74. Global Garden Pruning Tools Sales Market Forecast by Region (2025-2030)
- Figure 75. Global Garden Pruning Tools Revenue Market Share Forecast by Region (2025-2030)
- Figure 76. Global Garden Pruning Tools Sales Market Share Forecast by Type (2025-2030)
- Figure 77. Global Garden Pruning Tools Revenue Market Share Forecast by Type (2025-2030)
- Figure 78. Global Garden Pruning Tools Sales Market Share Forecast by Application (2025-2030)
- Figure 79. Global Garden Pruning Tools Revenue Market Share Forecast by Application (2025-2030)



I would like to order

Product name: Global Garden Pruning Tools Market Growth 2024-2030 Product link: https://marketpublishers.com/r/GF021D5C5A40EN.html

Price: US\$ 3,660.00 (Single User License / Electronic Delivery)

If you want to order Corporate License or Hard Copy, please, contact our Customer

Service:

info@marketpublishers.com

Payment

To pay by Credit Card (Visa, MasterCard, American Express, PayPal), please, click button on product page https://marketpublishers.com/r/GF021D5C5A40EN.html

To pay by Wire Transfer, please, fill in your contact details in the form below:

First name:	
Last name:	
Email:	
Company:	
Address:	
City:	
Zip code:	
Country:	
Tel:	
Fax:	
Your message:	
	**All fields are required
	Custumer signature

Please, note that by ordering from marketpublishers.com you are agreeing to our Terms & Conditions at https://marketpublishers.com/docs/terms.html

To place an order via fax simply print this form, fill in the information below and fax the completed form to +44 20 7900 3970