

# Global Fused Silica Diffuser Market Growth 2024-2030

https://marketpublishers.com/r/G67024CD48CDEN.html

Date: June 2024

Pages: 120

Price: US\$ 3,660.00 (Single User License)

ID: G67024CD48CDEN

## **Abstracts**

The report requires updating with new data and is sent in 48 hours after order is placed.

According to our LPI (LP Information) latest study, the global Fused Silica Diffuser market size was valued at US\$ million in 2023. With growing demand in downstream market, the Fused Silica Diffuser is forecast to a readjusted size of US\$ million by 2030 with a CAGR of % during review period.

The research report highlights the growth potential of the global Fused Silica Diffuser market. Fused Silica Diffuser are expected to show stable growth in the future market. However, product differentiation, reducing costs, and supply chain optimization remain crucial for the widespread adoption of Fused Silica Diffuser. Market players need to invest in research and development, forge strategic partnerships, and align their offerings with evolving consumer preferences to capitalize on the immense opportunities presented by the Fused Silica Diffuser market.

## Key Features:

The report on Fused Silica Diffuser market reflects various aspects and provide valuable insights into the industry.

Market Size and Growth: The research report provide an overview of the current size and growth of the Fused Silica Diffuser market. It may include historical data, market segmentation by Type (e.g., 120 Grit, 220 Grit), and regional breakdowns.

Market Drivers and Challenges: The report can identify and analyse the factors driving the growth of the Fused Silica Diffuser market, such as government regulations, environmental concerns, technological advancements, and changing consumer preferences. It can also highlight the challenges faced by the industry, including



infrastructure limitations, range anxiety, and high upfront costs.

Competitive Landscape: The research report provides analysis of the competitive landscape within the Fused Silica Diffuser market. It includes profiles of key players, their market share, strategies, and product offerings. The report can also highlight emerging players and their potential impact on the market.

Technological Developments: The research report can delve into the latest technological developments in the Fused Silica Diffuser industry. This include advancements in Fused Silica Diffuser technology, Fused Silica Diffuser new entrants, Fused Silica Diffuser new investment, and other innovations that are shaping the future of Fused Silica Diffuser.

Downstream Procumbent Preference: The report can shed light on customer procumbent behaviour and adoption trends in the Fused Silica Diffuser market. It includes factors influencing customer 'purchasing decisions, preferences for Fused Silica Diffuser product.

Government Policies and Incentives: The research report analyse the impact of government policies and incentives on the Fused Silica Diffuser market. This may include an assessment of regulatory frameworks, subsidies, tax incentives, and other measures aimed at promoting Fused Silica Diffuser market. The report also evaluates the effectiveness of these policies in driving market growth.

Environmental Impact and Sustainability: The research report assess the environmental impact and sustainability aspects of the Fused Silica Diffuser market.

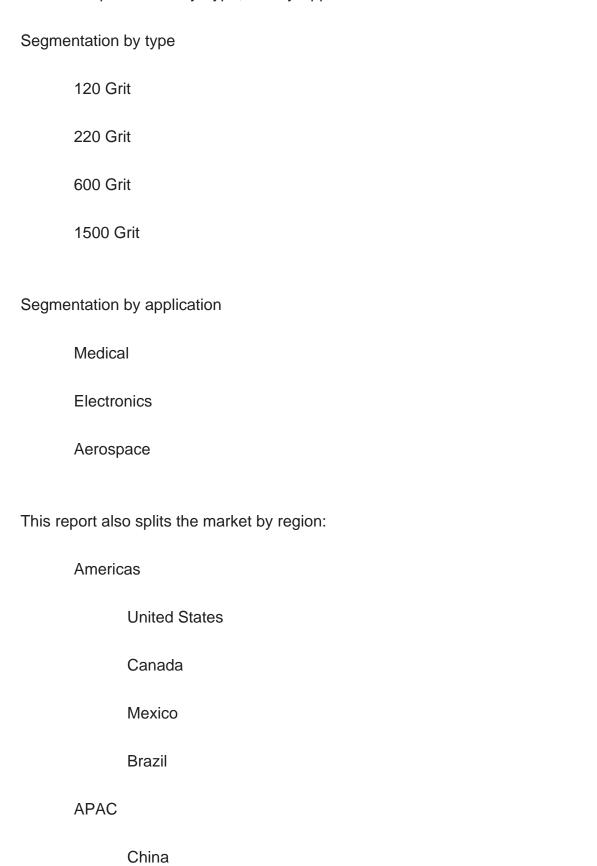
Market Forecasts and Future Outlook: Based on the analysis conducted, the research report provide market forecasts and outlook for the Fused Silica Diffuser industry. This includes projections of market size, growth rates, regional trends, and predictions on technological advancements and policy developments.

Recommendations and Opportunities: The report conclude with recommendations for industry stakeholders, policymakers, and investors. It highlights potential opportunities for market players to capitalize on emerging trends, overcome challenges, and contribute to the growth and development of the Fused Silica Diffuser market.

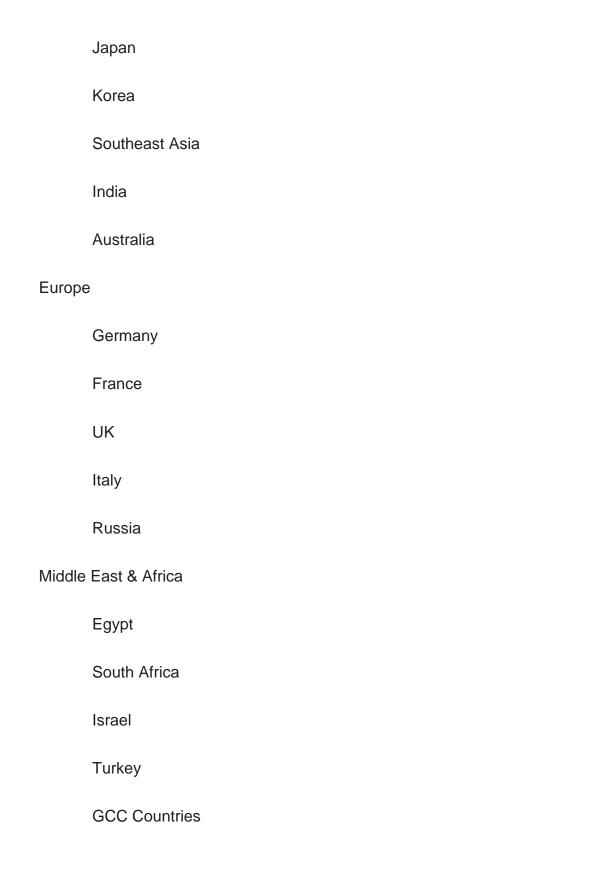
Market Segmentation:



Fused Silica Diffuser market is split by Type and by Application. For the period 2019-2030, the growth among segments provides accurate calculations and forecasts for consumption value by Type, and by Application in terms of volume and value.

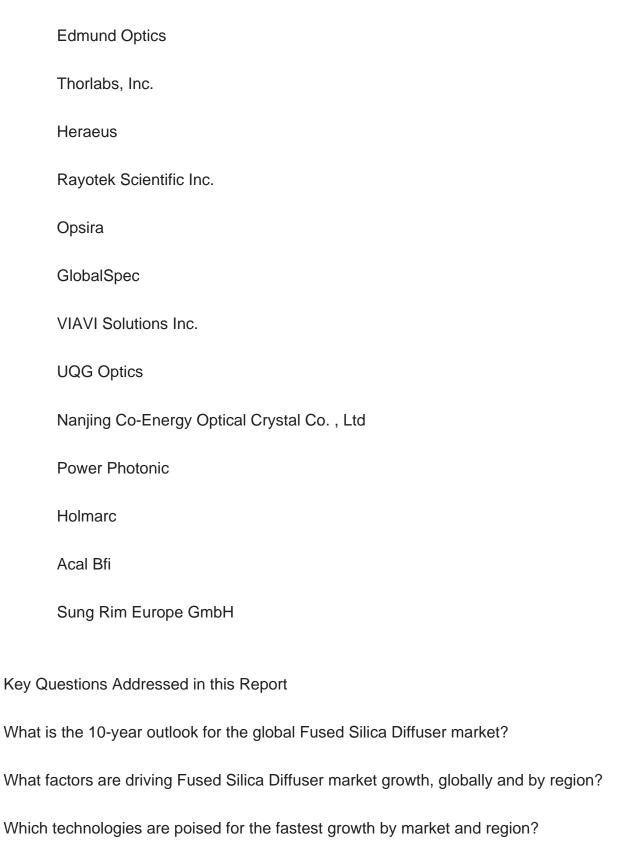






The below companies that are profiled have been selected based on inputs gathered from primary experts and analyzing the company's coverage, product portfolio, its market penetration.





How do Fused Silica Diffuser market opportunities vary by end market size?

How does Fused Silica Diffuser break out type, application?



## **Contents**

#### 1 SCOPE OF THE REPORT

- 1.1 Market Introduction
- 1.2 Years Considered
- 1.3 Research Objectives
- 1.4 Market Research Methodology
- 1.5 Research Process and Data Source
- 1.6 Economic Indicators
- 1.7 Currency Considered
- 1.8 Market Estimation Caveats

### **2 EXECUTIVE SUMMARY**

- 2.1 World Market Overview
  - 2.1.1 Global Fused Silica Diffuser Annual Sales 2019-2030
- 2.1.2 World Current & Future Analysis for Fused Silica Diffuser by Geographic Region, 2019, 2023 & 2030
- 2.1.3 World Current & Future Analysis for Fused Silica Diffuser by Country/Region, 2019, 2023 & 2030
- 2.2 Fused Silica Diffuser Segment by Type
  - 2.2.1 120 Grit
  - 2.2.2 220 Grit
  - 2.2.3 600 Grit
  - 2.2.4 1500 Grit
- 2.3 Fused Silica Diffuser Sales by Type
  - 2.3.1 Global Fused Silica Diffuser Sales Market Share by Type (2019-2024)
  - 2.3.2 Global Fused Silica Diffuser Revenue and Market Share by Type (2019-2024)
  - 2.3.3 Global Fused Silica Diffuser Sale Price by Type (2019-2024)
- 2.4 Fused Silica Diffuser Segment by Application
  - 2.4.1 Medical
  - 2.4.2 Electronics
  - 2.4.3 Aerospace
- 2.5 Fused Silica Diffuser Sales by Application
  - 2.5.1 Global Fused Silica Diffuser Sale Market Share by Application (2019-2024)
- 2.5.2 Global Fused Silica Diffuser Revenue and Market Share by Application (2019-2024)
  - 2.5.3 Global Fused Silica Diffuser Sale Price by Application (2019-2024)



#### 3 GLOBAL FUSED SILICA DIFFUSER BY COMPANY

- 3.1 Global Fused Silica Diffuser Breakdown Data by Company
  - 3.1.1 Global Fused Silica Diffuser Annual Sales by Company (2019-2024)
  - 3.1.2 Global Fused Silica Diffuser Sales Market Share by Company (2019-2024)
- 3.2 Global Fused Silica Diffuser Annual Revenue by Company (2019-2024)
  - 3.2.1 Global Fused Silica Diffuser Revenue by Company (2019-2024)
  - 3.2.2 Global Fused Silica Diffuser Revenue Market Share by Company (2019-2024)
- 3.3 Global Fused Silica Diffuser Sale Price by Company
- 3.4 Key Manufacturers Fused Silica Diffuser Producing Area Distribution, Sales Area, Product Type
  - 3.4.1 Key Manufacturers Fused Silica Diffuser Product Location Distribution
- 3.4.2 Players Fused Silica Diffuser Products Offered
- 3.5 Market Concentration Rate Analysis
  - 3.5.1 Competition Landscape Analysis
  - 3.5.2 Concentration Ratio (CR3, CR5 and CR10) & (2019-2024)
- 3.6 New Products and Potential Entrants
- 3.7 Mergers & Acquisitions, Expansion

# 4 WORLD HISTORIC REVIEW FOR FUSED SILICA DIFFUSER BY GEOGRAPHIC REGION

- 4.1 World Historic Fused Silica Diffuser Market Size by Geographic Region (2019-2024)
- 4.1.1 Global Fused Silica Diffuser Annual Sales by Geographic Region (2019-2024)
- 4.1.2 Global Fused Silica Diffuser Annual Revenue by Geographic Region (2019-2024)
- 4.2 World Historic Fused Silica Diffuser Market Size by Country/Region (2019-2024)
- 4.2.1 Global Fused Silica Diffuser Annual Sales by Country/Region (2019-2024)
- 4.2.2 Global Fused Silica Diffuser Annual Revenue by Country/Region (2019-2024)
- 4.3 Americas Fused Silica Diffuser Sales Growth
- 4.4 APAC Fused Silica Diffuser Sales Growth
- 4.5 Europe Fused Silica Diffuser Sales Growth
- 4.6 Middle East & Africa Fused Silica Diffuser Sales Growth

#### **5 AMERICAS**

- 5.1 Americas Fused Silica Diffuser Sales by Country
  - 5.1.1 Americas Fused Silica Diffuser Sales by Country (2019-2024)



- 5.1.2 Americas Fused Silica Diffuser Revenue by Country (2019-2024)
- 5.2 Americas Fused Silica Diffuser Sales by Type
- 5.3 Americas Fused Silica Diffuser Sales by Application
- 5.4 United States
- 5.5 Canada
- 5.6 Mexico
- 5.7 Brazil

#### 6 APAC

- 6.1 APAC Fused Silica Diffuser Sales by Region
  - 6.1.1 APAC Fused Silica Diffuser Sales by Region (2019-2024)
  - 6.1.2 APAC Fused Silica Diffuser Revenue by Region (2019-2024)
- 6.2 APAC Fused Silica Diffuser Sales by Type
- 6.3 APAC Fused Silica Diffuser Sales by Application
- 6.4 China
- 6.5 Japan
- 6.6 South Korea
- 6.7 Southeast Asia
- 6.8 India
- 6.9 Australia
- 6.10 China Taiwan

#### **7 EUROPE**

- 7.1 Europe Fused Silica Diffuser by Country
  - 7.1.1 Europe Fused Silica Diffuser Sales by Country (2019-2024)
  - 7.1.2 Europe Fused Silica Diffuser Revenue by Country (2019-2024)
- 7.2 Europe Fused Silica Diffuser Sales by Type
- 7.3 Europe Fused Silica Diffuser Sales by Application
- 7.4 Germany
- 7.5 France
- 7.6 UK
- 7.7 Italy
- 7.8 Russia

### **8 MIDDLE EAST & AFRICA**

8.1 Middle East & Africa Fused Silica Diffuser by Country



- 8.1.1 Middle East & Africa Fused Silica Diffuser Sales by Country (2019-2024)
- 8.1.2 Middle East & Africa Fused Silica Diffuser Revenue by Country (2019-2024)
- 8.2 Middle East & Africa Fused Silica Diffuser Sales by Type
- 8.3 Middle East & Africa Fused Silica Diffuser Sales by Application
- 8.4 Egypt
- 8.5 South Africa
- 8.6 Israel
- 8.7 Turkey
- 8.8 GCC Countries

## 9 MARKET DRIVERS, CHALLENGES AND TRENDS

- 9.1 Market Drivers & Growth Opportunities
- 9.2 Market Challenges & Risks
- 9.3 Industry Trends

#### 10 MANUFACTURING COST STRUCTURE ANALYSIS

- 10.1 Raw Material and Suppliers
- 10.2 Manufacturing Cost Structure Analysis of Fused Silica Diffuser
- 10.3 Manufacturing Process Analysis of Fused Silica Diffuser
- 10.4 Industry Chain Structure of Fused Silica Diffuser

## 11 MARKETING, DISTRIBUTORS AND CUSTOMER

- 11.1 Sales Channel
  - 11.1.1 Direct Channels
  - 11.1.2 Indirect Channels
- 11.2 Fused Silica Diffuser Distributors
- 11.3 Fused Silica Diffuser Customer

# 12 WORLD FORECAST REVIEW FOR FUSED SILICA DIFFUSER BY GEOGRAPHIC REGION

- 12.1 Global Fused Silica Diffuser Market Size Forecast by Region
  - 12.1.1 Global Fused Silica Diffuser Forecast by Region (2025-2030)
  - 12.1.2 Global Fused Silica Diffuser Annual Revenue Forecast by Region (2025-2030)
- 12.2 Americas Forecast by Country
- 12.3 APAC Forecast by Region



- 12.4 Europe Forecast by Country
- 12.5 Middle East & Africa Forecast by Country
- 12.6 Global Fused Silica Diffuser Forecast by Type
- 12.7 Global Fused Silica Diffuser Forecast by Application

#### 13 KEY PLAYERS ANALYSIS

- 13.1 Edmund Optics
  - 13.1.1 Edmund Optics Company Information
  - 13.1.2 Edmund Optics Fused Silica Diffuser Product Portfolios and Specifications
- 13.1.3 Edmund Optics Fused Silica Diffuser Sales, Revenue, Price and Gross Margin (2019-2024)
  - 13.1.4 Edmund Optics Main Business Overview
  - 13.1.5 Edmund Optics Latest Developments
- 13.2 Thorlabs, Inc.
  - 13.2.1 Thorlabs, Inc. Company Information
  - 13.2.2 Thorlabs, Inc. Fused Silica Diffuser Product Portfolios and Specifications
- 13.2.3 Thorlabs, Inc. Fused Silica Diffuser Sales, Revenue, Price and Gross Margin (2019-2024)
  - 13.2.4 Thorlabs, Inc. Main Business Overview
  - 13.2.5 Thorlabs, Inc. Latest Developments
- 13.3 Heraeus
  - 13.3.1 Heraeus Company Information
  - 13.3.2 Heraeus Fused Silica Diffuser Product Portfolios and Specifications
- 13.3.3 Heraeus Fused Silica Diffuser Sales, Revenue, Price and Gross Margin (2019-2024)
  - 13.3.4 Heraeus Main Business Overview
  - 13.3.5 Heraeus Latest Developments
- 13.4 Rayotek Scientific Inc.
  - 13.4.1 Rayotek Scientific Inc. Company Information
- 13.4.2 Rayotek Scientific Inc. Fused Silica Diffuser Product Portfolios and

## **Specifications**

- 13.4.3 Rayotek Scientific Inc. Fused Silica Diffuser Sales, Revenue, Price and Gross Margin (2019-2024)
  - 13.4.4 Rayotek Scientific Inc. Main Business Overview
  - 13.4.5 Rayotek Scientific Inc. Latest Developments
- 13.5 Opsira
  - 13.5.1 Opsira Company Information
  - 13.5.2 Opsira Fused Silica Diffuser Product Portfolios and Specifications



- 13.5.3 Opsira Fused Silica Diffuser Sales, Revenue, Price and Gross Margin (2019-2024)
  - 13.5.4 Opsira Main Business Overview
  - 13.5.5 Opsira Latest Developments
- 13.6 GlobalSpec
  - 13.6.1 GlobalSpec Company Information
  - 13.6.2 GlobalSpec Fused Silica Diffuser Product Portfolios and Specifications
- 13.6.3 GlobalSpec Fused Silica Diffuser Sales, Revenue, Price and Gross Margin (2019-2024)
  - 13.6.4 GlobalSpec Main Business Overview
  - 13.6.5 GlobalSpec Latest Developments
- 13.7 VIAVI Solutions Inc.
  - 13.7.1 VIAVI Solutions Inc. Company Information
  - 13.7.2 VIAVI Solutions Inc. Fused Silica Diffuser Product Portfolios and Specifications
- 13.7.3 VIAVI Solutions Inc. Fused Silica Diffuser Sales, Revenue, Price and Gross Margin (2019-2024)
  - 13.7.4 VIAVI Solutions Inc. Main Business Overview
  - 13.7.5 VIAVI Solutions Inc. Latest Developments
- 13.8 UQG Optics
  - 13.8.1 UQG Optics Company Information
  - 13.8.2 UQG Optics Fused Silica Diffuser Product Portfolios and Specifications
- 13.8.3 UQG Optics Fused Silica Diffuser Sales, Revenue, Price and Gross Margin (2019-2024)
  - 13.8.4 UQG Optics Main Business Overview
  - 13.8.5 UQG Optics Latest Developments
- 13.9 Nanjing Co-Energy Optical Crystal Co., Ltd
  - 13.9.1 Nanjing Co-Energy Optical Crystal Co., Ltd Company Information
- 13.9.2 Nanjing Co-Energy Optical Crystal Co. , Ltd Fused Silica Diffuser Product Portfolios and Specifications
- 13.9.3 Nanjing Co-Energy Optical Crystal Co., Ltd Fused Silica Diffuser Sales, Revenue, Price and Gross Margin (2019-2024)
  - 13.9.4 Nanjing Co-Energy Optical Crystal Co., Ltd Main Business Overview
  - 13.9.5 Nanjing Co-Energy Optical Crystal Co., Ltd Latest Developments
- 13.10 Power Photonic
  - 13.10.1 Power Photonic Company Information
  - 13.10.2 Power Photonic Fused Silica Diffuser Product Portfolios and Specifications
- 13.10.3 Power Photonic Fused Silica Diffuser Sales, Revenue, Price and Gross Margin (2019-2024)
  - 13.10.4 Power Photonic Main Business Overview



- 13.10.5 Power Photonic Latest Developments
- 13.11 Holmarc
- 13.11.1 Holmarc Company Information
- 13.11.2 Holmarc Fused Silica Diffuser Product Portfolios and Specifications
- 13.11.3 Holmarc Fused Silica Diffuser Sales, Revenue, Price and Gross Margin (2019-2024)
  - 13.11.4 Holmarc Main Business Overview
  - 13.11.5 Holmarc Latest Developments
- 13.12 Acal Bfi
  - 13.12.1 Acal Bfi Company Information
  - 13.12.2 Acal Bfi Fused Silica Diffuser Product Portfolios and Specifications
- 13.12.3 Acal Bfi Fused Silica Diffuser Sales, Revenue, Price and Gross Margin (2019-2024)
  - 13.12.4 Acal Bfi Main Business Overview
  - 13.12.5 Acal Bfi Latest Developments
- 13.13 Sung Rim Europe GmbH
  - 13.13.1 Sung Rim Europe GmbH Company Information
- 13.13.2 Sung Rim Europe GmbH Fused Silica Diffuser Product Portfolios and Specifications
- 13.13.3 Sung Rim Europe GmbH Fused Silica Diffuser Sales, Revenue, Price and Gross Margin (2019-2024)
  - 13.13.4 Sung Rim Europe GmbH Main Business Overview
  - 13.13.5 Sung Rim Europe GmbH Latest Developments

### 14 RESEARCH FINDINGS AND CONCLUSION



## **List Of Tables**

### LIST OF TABLES

- Table 1. Fused Silica Diffuser Annual Sales CAGR by Geographic Region (2019, 2023
- & 2030) & (\$ millions)
- Table 2. Fused Silica Diffuser Annual Sales CAGR by Country/Region (2019, 2023 &
- 2030) & (\$ millions)
- Table 3. Major Players of 120 Grit
- Table 4. Major Players of 220 Grit
- Table 5. Major Players of 600 Grit
- Table 6. Major Players of 1500 Grit
- Table 7. Global Fused Silica Diffuser Sales by Type (2019-2024) & (K Units)
- Table 8. Global Fused Silica Diffuser Sales Market Share by Type (2019-2024)
- Table 9. Global Fused Silica Diffuser Revenue by Type (2019-2024) & (\$ million)
- Table 10. Global Fused Silica Diffuser Revenue Market Share by Type (2019-2024)
- Table 11. Global Fused Silica Diffuser Sale Price by Type (2019-2024) & (US\$/Unit)
- Table 12. Global Fused Silica Diffuser Sales by Application (2019-2024) & (K Units)
- Table 13. Global Fused Silica Diffuser Sales Market Share by Application (2019-2024)
- Table 14. Global Fused Silica Diffuser Revenue by Application (2019-2024)
- Table 15. Global Fused Silica Diffuser Revenue Market Share by Application (2019-2024)
- Table 16. Global Fused Silica Diffuser Sale Price by Application (2019-2024) & (US\$/Unit)
- Table 17. Global Fused Silica Diffuser Sales by Company (2019-2024) & (K Units)
- Table 18. Global Fused Silica Diffuser Sales Market Share by Company (2019-2024)
- Table 19. Global Fused Silica Diffuser Revenue by Company (2019-2024) (\$ Millions)
- Table 20. Global Fused Silica Diffuser Revenue Market Share by Company (2019-2024)
- Table 21. Global Fused Silica Diffuser Sale Price by Company (2019-2024) & (US\$/Unit)
- Table 22. Key Manufacturers Fused Silica Diffuser Producing Area Distribution and Sales Area
- Table 23. Players Fused Silica Diffuser Products Offered
- Table 24. Fused Silica Diffuser Concentration Ratio (CR3, CR5 and CR10) & (2019-2024)
- Table 25. New Products and Potential Entrants
- Table 26. Mergers & Acquisitions, Expansion
- Table 27. Global Fused Silica Diffuser Sales by Geographic Region (2019-2024) & (K Units)



- Table 28. Global Fused Silica Diffuser Sales Market Share Geographic Region (2019-2024)
- Table 29. Global Fused Silica Diffuser Revenue by Geographic Region (2019-2024) & (\$ millions)
- Table 30. Global Fused Silica Diffuser Revenue Market Share by Geographic Region (2019-2024)
- Table 31. Global Fused Silica Diffuser Sales by Country/Region (2019-2024) & (K Units)
- Table 32. Global Fused Silica Diffuser Sales Market Share by Country/Region (2019-2024)
- Table 33. Global Fused Silica Diffuser Revenue by Country/Region (2019-2024) & (\$ millions)
- Table 34. Global Fused Silica Diffuser Revenue Market Share by Country/Region (2019-2024)
- Table 35. Americas Fused Silica Diffuser Sales by Country (2019-2024) & (K Units)
- Table 36. Americas Fused Silica Diffuser Sales Market Share by Country (2019-2024)
- Table 37. Americas Fused Silica Diffuser Revenue by Country (2019-2024) & (\$ Millions)
- Table 38. Americas Fused Silica Diffuser Revenue Market Share by Country (2019-2024)
- Table 39. Americas Fused Silica Diffuser Sales by Type (2019-2024) & (K Units)
- Table 40. Americas Fused Silica Diffuser Sales by Application (2019-2024) & (K Units)
- Table 41. APAC Fused Silica Diffuser Sales by Region (2019-2024) & (K Units)
- Table 42. APAC Fused Silica Diffuser Sales Market Share by Region (2019-2024)
- Table 43. APAC Fused Silica Diffuser Revenue by Region (2019-2024) & (\$ Millions)
- Table 44. APAC Fused Silica Diffuser Revenue Market Share by Region (2019-2024)
- Table 45. APAC Fused Silica Diffuser Sales by Type (2019-2024) & (K Units)
- Table 46. APAC Fused Silica Diffuser Sales by Application (2019-2024) & (K Units)
- Table 47. Europe Fused Silica Diffuser Sales by Country (2019-2024) & (K Units)
- Table 48. Europe Fused Silica Diffuser Sales Market Share by Country (2019-2024)
- Table 49. Europe Fused Silica Diffuser Revenue by Country (2019-2024) & (\$ Millions)
- Table 50. Europe Fused Silica Diffuser Revenue Market Share by Country (2019-2024)
- Table 51. Europe Fused Silica Diffuser Sales by Type (2019-2024) & (K Units)
- Table 52. Europe Fused Silica Diffuser Sales by Application (2019-2024) & (K Units)
- Table 53. Middle East & Africa Fused Silica Diffuser Sales by Country (2019-2024) & (K Units)
- Table 54. Middle East & Africa Fused Silica Diffuser Sales Market Share by Country (2019-2024)
- Table 55. Middle East & Africa Fused Silica Diffuser Revenue by Country (2019-2024) & (\$ Millions)



- Table 56. Middle East & Africa Fused Silica Diffuser Revenue Market Share by Country (2019-2024)
- Table 57. Middle East & Africa Fused Silica Diffuser Sales by Type (2019-2024) & (K Units)
- Table 58. Middle East & Africa Fused Silica Diffuser Sales by Application (2019-2024) & (K Units)
- Table 59. Key Market Drivers & Growth Opportunities of Fused Silica Diffuser
- Table 60. Key Market Challenges & Risks of Fused Silica Diffuser
- Table 61. Key Industry Trends of Fused Silica Diffuser
- Table 62. Fused Silica Diffuser Raw Material
- Table 63. Key Suppliers of Raw Materials
- Table 64. Fused Silica Diffuser Distributors List
- Table 65. Fused Silica Diffuser Customer List
- Table 66. Global Fused Silica Diffuser Sales Forecast by Region (2025-2030) & (K Units)
- Table 67. Global Fused Silica Diffuser Revenue Forecast by Region (2025-2030) & (\$ millions)
- Table 68. Americas Fused Silica Diffuser Sales Forecast by Country (2025-2030) & (K Units)
- Table 69. Americas Fused Silica Diffuser Revenue Forecast by Country (2025-2030) & (\$ millions)
- Table 70. APAC Fused Silica Diffuser Sales Forecast by Region (2025-2030) & (K Units)
- Table 71. APAC Fused Silica Diffuser Revenue Forecast by Region (2025-2030) & (\$ millions)
- Table 72. Europe Fused Silica Diffuser Sales Forecast by Country (2025-2030) & (K Units)
- Table 73. Europe Fused Silica Diffuser Revenue Forecast by Country (2025-2030) & (\$ millions)
- Table 74. Middle East & Africa Fused Silica Diffuser Sales Forecast by Country (2025-2030) & (K Units)
- Table 75. Middle East & Africa Fused Silica Diffuser Revenue Forecast by Country (2025-2030) & (\$ millions)
- Table 76. Global Fused Silica Diffuser Sales Forecast by Type (2025-2030) & (K Units)
- Table 77. Global Fused Silica Diffuser Revenue Forecast by Type (2025-2030) & (\$ Millions)
- Table 78. Global Fused Silica Diffuser Sales Forecast by Application (2025-2030) & (K Units)
- Table 79. Global Fused Silica Diffuser Revenue Forecast by Application (2025-2030) &



## (\$ Millions)

Table 80. Edmund Optics Basic Information, Fused Silica Diffuser Manufacturing Base, Sales Area and Its Competitors

Table 81. Edmund Optics Fused Silica Diffuser Product Portfolios and Specifications

Table 82. Edmund Optics Fused Silica Diffuser Sales (K Units), Revenue (\$ Million),

Price (US\$/Unit) and Gross Margin (2019-2024)

Table 83. Edmund Optics Main Business

Table 84. Edmund Optics Latest Developments

Table 85. Thorlabs, Inc. Basic Information, Fused Silica Diffuser Manufacturing Base, Sales Area and Its Competitors

Table 86. Thorlabs, Inc. Fused Silica Diffuser Product Portfolios and Specifications

Table 87. Thorlabs, Inc. Fused Silica Diffuser Sales (K Units), Revenue (\$ Million), Price (US\$/Unit) and Gross Margin (2019-2024)

Table 88. Thorlabs, Inc. Main Business

Table 89. Thorlabs, Inc. Latest Developments

Table 90. Heraeus Basic Information, Fused Silica Diffuser Manufacturing Base, Sales Area and Its Competitors

Table 91. Heraeus Fused Silica Diffuser Product Portfolios and Specifications

Table 92. Heraeus Fused Silica Diffuser Sales (K Units), Revenue (\$ Million), Price (US\$/Unit) and Gross Margin (2019-2024)

Table 93. Heraeus Main Business

Table 94. Heraeus Latest Developments

Table 95. Rayotek Scientific Inc. Basic Information, Fused Silica Diffuser Manufacturing Base, Sales Area and Its Competitors

Table 96. Rayotek Scientific Inc. Fused Silica Diffuser Product Portfolios and Specifications

Table 97. Rayotek Scientific Inc. Fused Silica Diffuser Sales (K Units), Revenue (\$ Million), Price (US\$/Unit) and Gross Margin (2019-2024)

Table 98. Rayotek Scientific Inc. Main Business

Table 99. Rayotek Scientific Inc. Latest Developments

Table 100. Opsira Basic Information, Fused Silica Diffuser Manufacturing Base, Sales Area and Its Competitors

Table 101. Opsira Fused Silica Diffuser Product Portfolios and Specifications

Table 102. Opsira Fused Silica Diffuser Sales (K Units), Revenue (\$ Million), Price (US\$/Unit) and Gross Margin (2019-2024)

Table 103. Opsira Main Business

Table 104. Opsira Latest Developments

Table 105. GlobalSpec Basic Information, Fused Silica Diffuser Manufacturing Base,

Sales Area and Its Competitors



Table 106. GlobalSpec Fused Silica Diffuser Product Portfolios and Specifications

Table 107. GlobalSpec Fused Silica Diffuser Sales (K Units), Revenue (\$ Million), Price

(US\$/Unit) and Gross Margin (2019-2024)

Table 108. GlobalSpec Main Business

Table 109. GlobalSpec Latest Developments

Table 110. VIAVI Solutions Inc. Basic Information, Fused Silica Diffuser Manufacturing

Base, Sales Area and Its Competitors

Table 111. VIAVI Solutions Inc. Fused Silica Diffuser Product Portfolios and

**Specifications** 

Table 112. VIAVI Solutions Inc. Fused Silica Diffuser Sales (K Units), Revenue (\$

Million), Price (US\$/Unit) and Gross Margin (2019-2024)

Table 113. VIAVI Solutions Inc. Main Business

Table 114. VIAVI Solutions Inc. Latest Developments

Table 115. UQG Optics Basic Information, Fused Silica Diffuser Manufacturing Base,

Sales Area and Its Competitors

Table 116. UQG Optics Fused Silica Diffuser Product Portfolios and Specifications

Table 117. UQG Optics Fused Silica Diffuser Sales (K Units), Revenue (\$ Million), Price

(US\$/Unit) and Gross Margin (2019-2024)

Table 118. UQG Optics Main Business

Table 119. UQG Optics Latest Developments

Table 120. Nanjing Co-Energy Optical Crystal Co., Ltd Basic Information, Fused Silica

Diffuser Manufacturing Base, Sales Area and Its Competitors

Table 121. Nanjing Co-Energy Optical Crystal Co. , Ltd Fused Silica Diffuser Product

Portfolios and Specifications

Table 122. Nanjing Co-Energy Optical Crystal Co., Ltd Fused Silica Diffuser Sales (K.

Units), Revenue (\$ Million), Price (US\$/Unit) and Gross Margin (2019-2024)

Table 123. Nanjing Co-Energy Optical Crystal Co., Ltd Main Business

Table 124. Nanjing Co-Energy Optical Crystal Co., Ltd Latest Developments

Table 125. Power Photonic Basic Information, Fused Silica Diffuser Manufacturing

Base, Sales Area and Its Competitors

Table 126. Power Photonic Fused Silica Diffuser Product Portfolios and Specifications

Table 127. Power Photonic Fused Silica Diffuser Sales (K Units), Revenue (\$ Million),

Price (US\$/Unit) and Gross Margin (2019-2024)

Table 128. Power Photonic Main Business

Table 129. Power Photonic Latest Developments

Table 130. Holmarc Basic Information, Fused Silica Diffuser Manufacturing Base, Sales

Area and Its Competitors

Table 131. Holmarc Fused Silica Diffuser Product Portfolios and Specifications

Table 132. Holmarc Fused Silica Diffuser Sales (K Units), Revenue (\$ Million), Price



(US\$/Unit) and Gross Margin (2019-2024)

Table 133. Holmarc Main Business

Table 134. Holmarc Latest Developments

Table 135. Acal Bfi Basic Information, Fused Silica Diffuser Manufacturing Base, Sales Area and Its Competitors

Table 136. Acal Bfi Fused Silica Diffuser Product Portfolios and Specifications

Table 137. Acal Bfi Fused Silica Diffuser Sales (K Units), Revenue (\$ Million), Price

(US\$/Unit) and Gross Margin (2019-2024)

Table 138. Acal Bfi Main Business

Table 139. Acal Bfi Latest Developments

Table 140. Sung Rim Europe GmbH Basic Information, Fused Silica Diffuser

Manufacturing Base, Sales Area and Its Competitors

Table 141. Sung Rim Europe GmbH Fused Silica Diffuser Product Portfolios and Specifications

Table 142. Sung Rim Europe GmbH Fused Silica Diffuser Sales (K Units), Revenue (\$ Million), Price (US\$/Unit) and Gross Margin (2019-2024)

Table 143. Sung Rim Europe GmbH Main Business

Table 144. Sung Rim Europe GmbH Latest Developments



# **List Of Figures**

### LIST OF FIGURES

- Figure 1. Picture of Fused Silica Diffuser
- Figure 2. Fused Silica Diffuser Report Years Considered
- Figure 3. Research Objectives
- Figure 4. Research Methodology
- Figure 5. Research Process and Data Source
- Figure 6. Global Fused Silica Diffuser Sales Growth Rate 2019-2030 (K Units)
- Figure 7. Global Fused Silica Diffuser Revenue Growth Rate 2019-2030 (\$ Millions)
- Figure 8. Fused Silica Diffuser Sales by Region (2019, 2023 & 2030) & (\$ Millions)
- Figure 9. Product Picture of 120 Grit
- Figure 10. Product Picture of 220 Grit
- Figure 11. Product Picture of 600 Grit
- Figure 12. Product Picture of 1500 Grit
- Figure 13. Global Fused Silica Diffuser Sales Market Share by Type in 2023
- Figure 14. Global Fused Silica Diffuser Revenue Market Share by Type (2019-2024)
- Figure 15. Fused Silica Diffuser Consumed in Medical
- Figure 16. Global Fused Silica Diffuser Market: Medical (2019-2024) & (K Units)
- Figure 17. Fused Silica Diffuser Consumed in Electronics
- Figure 18. Global Fused Silica Diffuser Market: Electronics (2019-2024) & (K Units)
- Figure 19. Fused Silica Diffuser Consumed in Aerospace
- Figure 20. Global Fused Silica Diffuser Market: Aerospace (2019-2024) & (K Units)
- Figure 21. Global Fused Silica Diffuser Sales Market Share by Application (2023)
- Figure 22. Global Fused Silica Diffuser Revenue Market Share by Application in 2023
- Figure 23. Fused Silica Diffuser Sales Market by Company in 2023 (K Units)
- Figure 24. Global Fused Silica Diffuser Sales Market Share by Company in 2023
- Figure 25. Fused Silica Diffuser Revenue Market by Company in 2023 (\$ Million)
- Figure 26. Global Fused Silica Diffuser Revenue Market Share by Company in 2023
- Figure 27. Global Fused Silica Diffuser Sales Market Share by Geographic Region (2019-2024)
- Figure 28. Global Fused Silica Diffuser Revenue Market Share by Geographic Region in 2023
- Figure 29. Americas Fused Silica Diffuser Sales 2019-2024 (K Units)
- Figure 30. Americas Fused Silica Diffuser Revenue 2019-2024 (\$ Millions)
- Figure 31. APAC Fused Silica Diffuser Sales 2019-2024 (K Units)
- Figure 32. APAC Fused Silica Diffuser Revenue 2019-2024 (\$ Millions)
- Figure 33. Europe Fused Silica Diffuser Sales 2019-2024 (K Units)



- Figure 34. Europe Fused Silica Diffuser Revenue 2019-2024 (\$ Millions)
- Figure 35. Middle East & Africa Fused Silica Diffuser Sales 2019-2024 (K Units)
- Figure 36. Middle East & Africa Fused Silica Diffuser Revenue 2019-2024 (\$ Millions)
- Figure 37. Americas Fused Silica Diffuser Sales Market Share by Country in 2023
- Figure 38. Americas Fused Silica Diffuser Revenue Market Share by Country in 2023
- Figure 39. Americas Fused Silica Diffuser Sales Market Share by Type (2019-2024)
- Figure 40. Americas Fused Silica Diffuser Sales Market Share by Application (2019-2024)
- Figure 41. United States Fused Silica Diffuser Revenue Growth 2019-2024 (\$ Millions)
- Figure 42. Canada Fused Silica Diffuser Revenue Growth 2019-2024 (\$ Millions)
- Figure 43. Mexico Fused Silica Diffuser Revenue Growth 2019-2024 (\$ Millions)
- Figure 44. Brazil Fused Silica Diffuser Revenue Growth 2019-2024 (\$ Millions)
- Figure 45. APAC Fused Silica Diffuser Sales Market Share by Region in 2023
- Figure 46. APAC Fused Silica Diffuser Revenue Market Share by Regions in 2023
- Figure 47. APAC Fused Silica Diffuser Sales Market Share by Type (2019-2024)
- Figure 48. APAC Fused Silica Diffuser Sales Market Share by Application (2019-2024)
- Figure 49. China Fused Silica Diffuser Revenue Growth 2019-2024 (\$ Millions)
- Figure 50. Japan Fused Silica Diffuser Revenue Growth 2019-2024 (\$ Millions)
- Figure 51. South Korea Fused Silica Diffuser Revenue Growth 2019-2024 (\$ Millions)
- Figure 52. Southeast Asia Fused Silica Diffuser Revenue Growth 2019-2024 (\$ Millions)
- Figure 53. India Fused Silica Diffuser Revenue Growth 2019-2024 (\$ Millions)
- Figure 54. Australia Fused Silica Diffuser Revenue Growth 2019-2024 (\$ Millions)
- Figure 55. China Taiwan Fused Silica Diffuser Revenue Growth 2019-2024 (\$ Millions)
- Figure 56. Europe Fused Silica Diffuser Sales Market Share by Country in 2023
- Figure 57. Europe Fused Silica Diffuser Revenue Market Share by Country in 2023
- Figure 58. Europe Fused Silica Diffuser Sales Market Share by Type (2019-2024)
- Figure 59. Europe Fused Silica Diffuser Sales Market Share by Application (2019-2024)
- Figure 60. Germany Fused Silica Diffuser Revenue Growth 2019-2024 (\$ Millions)
- Figure 61. France Fused Silica Diffuser Revenue Growth 2019-2024 (\$ Millions)
- Figure 62. UK Fused Silica Diffuser Revenue Growth 2019-2024 (\$ Millions)
- Figure 63. Italy Fused Silica Diffuser Revenue Growth 2019-2024 (\$ Millions)
- Figure 64. Russia Fused Silica Diffuser Revenue Growth 2019-2024 (\$ Millions)
- Figure 65. Middle East & Africa Fused Silica Diffuser Sales Market Share by Country in 2023
- Figure 66. Middle East & Africa Fused Silica Diffuser Revenue Market Share by Country in 2023
- Figure 67. Middle East & Africa Fused Silica Diffuser Sales Market Share by Type (2019-2024)
- Figure 68. Middle East & Africa Fused Silica Diffuser Sales Market Share by Application



(2019-2024)

Figure 69. Egypt Fused Silica Diffuser Revenue Growth 2019-2024 (\$ Millions)

Figure 70. South Africa Fused Silica Diffuser Revenue Growth 2019-2024 (\$ Millions)

Figure 71. Israel Fused Silica Diffuser Revenue Growth 2019-2024 (\$ Millions)

Figure 72. Turkey Fused Silica Diffuser Revenue Growth 2019-2024 (\$ Millions)

Figure 73. GCC Country Fused Silica Diffuser Revenue Growth 2019-2024 (\$ Millions)

Figure 74. Manufacturing Cost Structure Analysis of Fused Silica Diffuser in 2023

Figure 75. Manufacturing Process Analysis of Fused Silica Diffuser

Figure 76. Industry Chain Structure of Fused Silica Diffuser

Figure 77. Channels of Distribution

Figure 78. Global Fused Silica Diffuser Sales Market Forecast by Region (2025-2030)

Figure 79. Global Fused Silica Diffuser Revenue Market Share Forecast by Region (2025-2030)

Figure 80. Global Fused Silica Diffuser Sales Market Share Forecast by Type (2025-2030)

Figure 81. Global Fused Silica Diffuser Revenue Market Share Forecast by Type (2025-2030)

Figure 82. Global Fused Silica Diffuser Sales Market Share Forecast by Application (2025-2030)

Figure 83. Global Fused Silica Diffuser Revenue Market Share Forecast by Application (2025-2030)



## I would like to order

Product name: Global Fused Silica Diffuser Market Growth 2024-2030
Product link: <a href="https://marketpublishers.com/r/G67024CD48CDEN.html">https://marketpublishers.com/r/G67024CD48CDEN.html</a>

Price: US\$ 3,660.00 (Single User License / Electronic Delivery)

If you want to order Corporate License or Hard Copy, please, contact our Customer

Service:

info@marketpublishers.com

## **Payment**

To pay by Credit Card (Visa, MasterCard, American Express, PayPal), please, click button on product page <a href="https://marketpublishers.com/r/G67024CD48CDEN.html">https://marketpublishers.com/r/G67024CD48CDEN.html</a>

To pay by Wire Transfer, please, fill in your contact details in the form below:

First name:		
Last name:		
Email:		
Company:		
Address:		
City:		
Zip code:		
Country:		
Tel:		
Fax:		
Your message:		
	**All fields are required	
	Custumer signature	

Please, note that by ordering from marketpublishers.com you are agreeing to our Terms & Conditions at <a href="https://marketpublishers.com/docs/terms.html">https://marketpublishers.com/docs/terms.html</a>

To place an order via fax simply print this form, fill in the information below and fax the completed form to +44 20 7900 3970