

Global Furniture Sealing Strips Market Growth 2024-2030

https://marketpublishers.com/r/G696B36EE32EN.html

Date: February 2024

Pages: 153

Price: US\$ 3,660.00 (Single User License)

ID: G696B36EE32EN

Abstracts

The report requires updating with new data and is sent in 48 hours after order is placed.

According to our LPI (LP Information) latest study, the global Furniture Sealing Strips market size was valued at US\$ million in 2023. With growing demand in downstream market, the Furniture Sealing Strips is forecast to a readjusted size of US\$ million by 2030 with a CAGR of % during review period.

The research report highlights the growth potential of the global Furniture Sealing Strips market. Furniture Sealing Strips are expected to show stable growth in the future market. However, product differentiation, reducing costs, and supply chain optimization remain crucial for the widespread adoption of Furniture Sealing Strips. Market players need to invest in research and development, forge strategic partnerships, and align their offerings with evolving consumer preferences to capitalize on the immense opportunities presented by the Furniture Sealing Strips market.

Furniture Sealing Strips are strips used to sealing the Furniture.

Key Features:

The report on Furniture Sealing Strips market reflects various aspects and provide valuable insights into the industry.

Market Size and Growth: The research report provide an overview of the current size and growth of the Furniture Sealing Strips market. It may include historical data, market segmentation by Type (e.g., PVC Strips, EPDM Strips), and regional breakdowns.



Market Drivers and Challenges: The report can identify and analyse the factors driving the growth of the Furniture Sealing Strips market, such as government regulations, environmental concerns, technological advancements, and changing consumer preferences. It can also highlight the challenges faced by the industry, including infrastructure limitations, range anxiety, and high upfront costs.

Competitive Landscape: The research report provides analysis of the competitive landscape within the Furniture Sealing Strips market. It includes profiles of key players, their market share, strategies, and product offerings. The report can also highlight emerging players and their potential impact on the market.

Technological Developments: The research report can delve into the latest technological developments in the Furniture Sealing Strips industry. This include advancements in Furniture Sealing Strips technology, Furniture Sealing Strips new entrants, Furniture Sealing Strips new investment, and other innovations that are shaping the future of Furniture Sealing Strips.

Downstream Procumbent Preference: The report can shed light on customer procumbent behaviour and adoption trends in the Furniture Sealing Strips market. It includes factors influencing customer 'purchasing decisions, preferences for Furniture Sealing Strips product.

Government Policies and Incentives: The research report analyse the impact of government policies and incentives on the Furniture Sealing Strips market. This may include an assessment of regulatory frameworks, subsidies, tax incentives, and other measures aimed at promoting Furniture Sealing Strips market. The report also evaluates the effectiveness of these policies in driving market growth.

Environmental Impact and Sustainability: The research report assess the environmental impact and sustainability aspects of the Furniture Sealing Strips market.

Market Forecasts and Future Outlook: Based on the analysis conducted, the research report provide market forecasts and outlook for the Furniture Sealing Strips industry. This includes projections of market size, growth rates, regional trends, and predictions on technological advancements and policy developments.

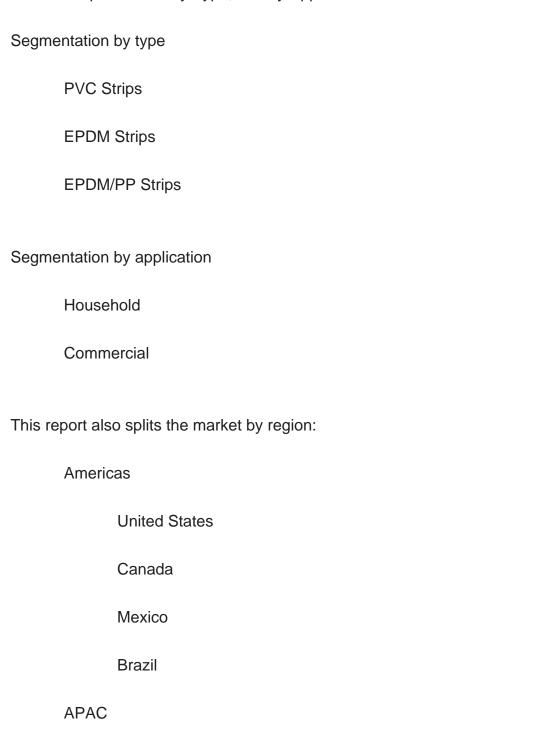
Recommendations and Opportunities: The report conclude with recommendations for industry stakeholders, policymakers, and investors. It highlights potential opportunities for market players to capitalize on emerging trends, overcome challenges, and



contribute to the growth and development of the Furniture Sealing Strips market.

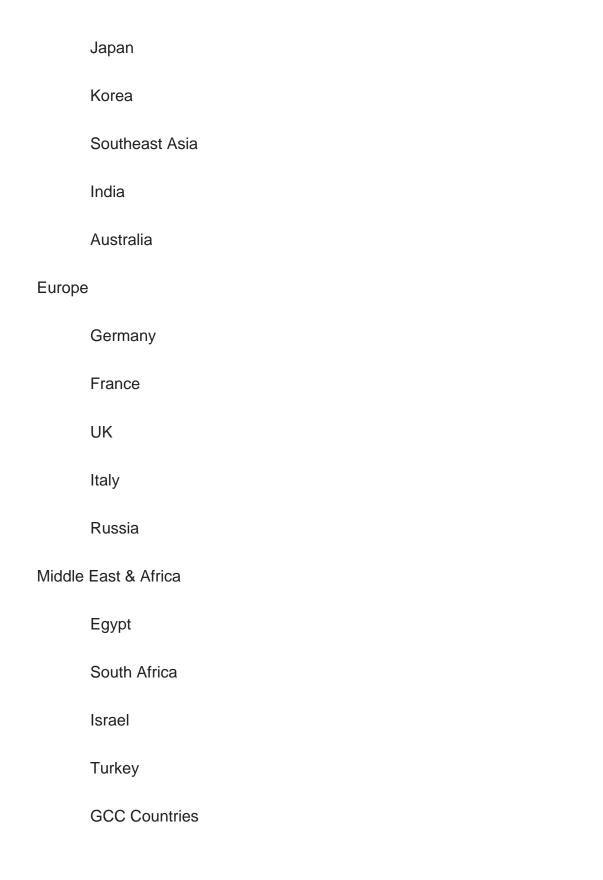
Market Segmentation:

Furniture Sealing Strips market is split by Type and by Application. For the period 2019-2030, the growth among segments provides accurate calculations and forecasts for consumption value by Type, and by Application in terms of volume and value.



China



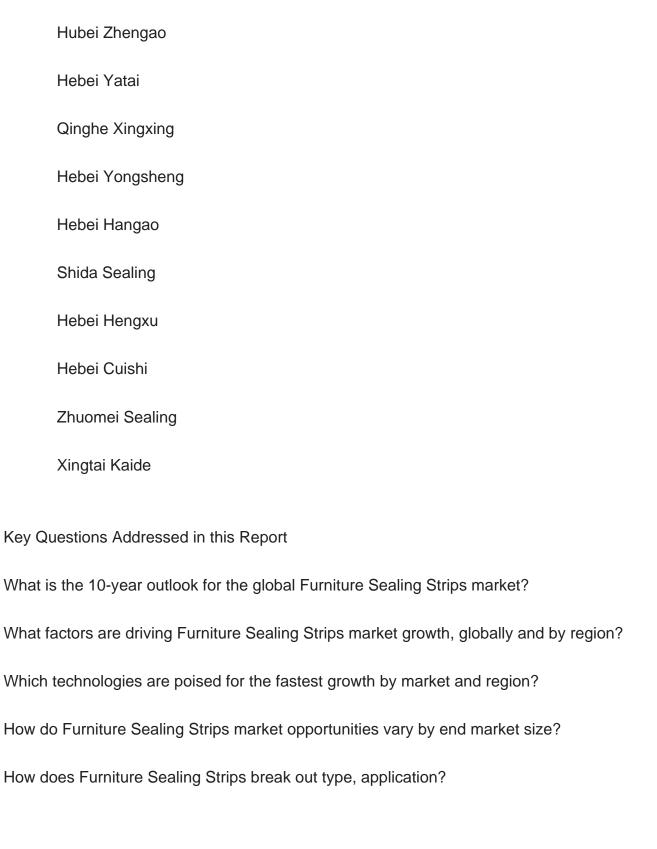


The below companies that are profiled have been selected based on inputs gathered from primary experts and analyzing the company's coverage, product portfolio, its market penetration.



Cooper	
Henniges	
Toyoda Gosei	
Meteor	
Nishikawa	
Hutchinson	
SaarGummi	
Tokai Kogyo	
Hokusay	
KISO	
Guihang Hongyang	
Shenya Sealing	
Toyoda Gosei (CN)	
Shanghai Dongming	
Henniges (CN)	
Qinghe Huifeng	
Zhongding Group	
Qinghe Lefei	
Hebei Longzhi	
Qinghe Yongxin	







Contents

1 SCOPE OF THE REPORT

- 1.1 Market Introduction
- 1.2 Years Considered
- 1.3 Research Objectives
- 1.4 Market Research Methodology
- 1.5 Research Process and Data Source
- 1.6 Economic Indicators
- 1.7 Currency Considered
- 1.8 Market Estimation Caveats

2 EXECUTIVE SUMMARY

- 2.1 World Market Overview
 - 2.1.1 Global Furniture Sealing Strips Annual Sales 2019-2030
- 2.1.2 World Current & Future Analysis for Furniture Sealing Strips by Geographic Region, 2019, 2023 & 2030
- 2.1.3 World Current & Future Analysis for Furniture Sealing Strips by Country/Region, 2019, 2023 & 2030
- 2.2 Furniture Sealing Strips Segment by Type
 - 2.2.1 PVC Strips
 - 2.2.2 EPDM Strips
 - 2.2.3 EPDM/PP Strips
- 2.3 Furniture Sealing Strips Sales by Type
- 2.3.1 Global Furniture Sealing Strips Sales Market Share by Type (2019-2024)
- 2.3.2 Global Furniture Sealing Strips Revenue and Market Share by Type (2019-2024)
- 2.3.3 Global Furniture Sealing Strips Sale Price by Type (2019-2024)
- 2.4 Furniture Sealing Strips Segment by Application
 - 2.4.1 Household
 - 2.4.2 Commercial
- 2.5 Furniture Sealing Strips Sales by Application
 - 2.5.1 Global Furniture Sealing Strips Sale Market Share by Application (2019-2024)
- 2.5.2 Global Furniture Sealing Strips Revenue and Market Share by Application (2019-2024)
 - 2.5.3 Global Furniture Sealing Strips Sale Price by Application (2019-2024)

3 GLOBAL FURNITURE SEALING STRIPS BY COMPANY



- 3.1 Global Furniture Sealing Strips Breakdown Data by Company
 - 3.1.1 Global Furniture Sealing Strips Annual Sales by Company (2019-2024)
- 3.1.2 Global Furniture Sealing Strips Sales Market Share by Company (2019-2024)
- 3.2 Global Furniture Sealing Strips Annual Revenue by Company (2019-2024)
 - 3.2.1 Global Furniture Sealing Strips Revenue by Company (2019-2024)
- 3.2.2 Global Furniture Sealing Strips Revenue Market Share by Company (2019-2024)
- 3.3 Global Furniture Sealing Strips Sale Price by Company
- 3.4 Key Manufacturers Furniture Sealing Strips Producing Area Distribution, Sales Area, Product Type
 - 3.4.1 Key Manufacturers Furniture Sealing Strips Product Location Distribution
 - 3.4.2 Players Furniture Sealing Strips Products Offered
- 3.5 Market Concentration Rate Analysis
 - 3.5.1 Competition Landscape Analysis
 - 3.5.2 Concentration Ratio (CR3, CR5 and CR10) & (2019-2024)
- 3.6 New Products and Potential Entrants
- 3.7 Mergers & Acquisitions, Expansion

4 WORLD HISTORIC REVIEW FOR FURNITURE SEALING STRIPS BY GEOGRAPHIC REGION

- 4.1 World Historic Furniture Sealing Strips Market Size by Geographic Region (2019-2024)
 - 4.1.1 Global Furniture Sealing Strips Annual Sales by Geographic Region (2019-2024)
- 4.1.2 Global Furniture Sealing Strips Annual Revenue by Geographic Region (2019-2024)
- 4.2 World Historic Furniture Sealing Strips Market Size by Country/Region (2019-2024)
 - 4.2.1 Global Furniture Sealing Strips Annual Sales by Country/Region (2019-2024)
 - 4.2.2 Global Furniture Sealing Strips Annual Revenue by Country/Region (2019-2024)
- 4.3 Americas Furniture Sealing Strips Sales Growth
- 4.4 APAC Furniture Sealing Strips Sales Growth
- 4.5 Europe Furniture Sealing Strips Sales Growth
- 4.6 Middle East & Africa Furniture Sealing Strips Sales Growth

5 AMERICAS

- 5.1 Americas Furniture Sealing Strips Sales by Country
- 5.1.1 Americas Furniture Sealing Strips Sales by Country (2019-2024)
- 5.1.2 Americas Furniture Sealing Strips Revenue by Country (2019-2024)



- 5.2 Americas Furniture Sealing Strips Sales by Type
- 5.3 Americas Furniture Sealing Strips Sales by Application
- 5.4 United States
- 5.5 Canada
- 5.6 Mexico
- 5.7 Brazil

6 APAC

- 6.1 APAC Furniture Sealing Strips Sales by Region
 - 6.1.1 APAC Furniture Sealing Strips Sales by Region (2019-2024)
- 6.1.2 APAC Furniture Sealing Strips Revenue by Region (2019-2024)
- 6.2 APAC Furniture Sealing Strips Sales by Type
- 6.3 APAC Furniture Sealing Strips Sales by Application
- 6.4 China
- 6.5 Japan
- 6.6 South Korea
- 6.7 Southeast Asia
- 6.8 India
- 6.9 Australia
- 6.10 China Taiwan

7 EUROPE

- 7.1 Europe Furniture Sealing Strips by Country
- 7.1.1 Europe Furniture Sealing Strips Sales by Country (2019-2024)
- 7.1.2 Europe Furniture Sealing Strips Revenue by Country (2019-2024)
- 7.2 Europe Furniture Sealing Strips Sales by Type
- 7.3 Europe Furniture Sealing Strips Sales by Application
- 7.4 Germany
- 7.5 France
- 7.6 UK
- 7.7 Italy
- 7.8 Russia

8 MIDDLE EAST & AFRICA

- 8.1 Middle East & Africa Furniture Sealing Strips by Country
 - 8.1.1 Middle East & Africa Furniture Sealing Strips Sales by Country (2019-2024)



- 8.1.2 Middle East & Africa Furniture Sealing Strips Revenue by Country (2019-2024)
- 8.2 Middle East & Africa Furniture Sealing Strips Sales by Type
- 8.3 Middle East & Africa Furniture Sealing Strips Sales by Application
- 8.4 Egypt
- 8.5 South Africa
- 8.6 Israel
- 8.7 Turkey
- 8.8 GCC Countries

9 MARKET DRIVERS, CHALLENGES AND TRENDS

- 9.1 Market Drivers & Growth Opportunities
- 9.2 Market Challenges & Risks
- 9.3 Industry Trends

10 MANUFACTURING COST STRUCTURE ANALYSIS

- 10.1 Raw Material and Suppliers
- 10.2 Manufacturing Cost Structure Analysis of Furniture Sealing Strips
- 10.3 Manufacturing Process Analysis of Furniture Sealing Strips
- 10.4 Industry Chain Structure of Furniture Sealing Strips

11 MARKETING, DISTRIBUTORS AND CUSTOMER

- 11.1 Sales Channel
 - 11.1.1 Direct Channels
 - 11.1.2 Indirect Channels
- 11.2 Furniture Sealing Strips Distributors
- 11.3 Furniture Sealing Strips Customer

12 WORLD FORECAST REVIEW FOR FURNITURE SEALING STRIPS BY GEOGRAPHIC REGION

- 12.1 Global Furniture Sealing Strips Market Size Forecast by Region
 - 12.1.1 Global Furniture Sealing Strips Forecast by Region (2025-2030)
- 12.1.2 Global Furniture Sealing Strips Annual Revenue Forecast by Region (2025-2030)
- 12.2 Americas Forecast by Country
- 12.3 APAC Forecast by Region



- 12.4 Europe Forecast by Country
- 12.5 Middle East & Africa Forecast by Country
- 12.6 Global Furniture Sealing Strips Forecast by Type
- 12.7 Global Furniture Sealing Strips Forecast by Application

13 KEY PLAYERS ANALYSIS

- 13.1 Cooper
 - 13.1.1 Cooper Company Information
 - 13.1.2 Cooper Furniture Sealing Strips Product Portfolios and Specifications
- 13.1.3 Cooper Furniture Sealing Strips Sales, Revenue, Price and Gross Margin (2019-2024)
 - 13.1.4 Cooper Main Business Overview
 - 13.1.5 Cooper Latest Developments
- 13.2 Henniges
 - 13.2.1 Henniges Company Information
 - 13.2.2 Henniges Furniture Sealing Strips Product Portfolios and Specifications
- 13.2.3 Henniges Furniture Sealing Strips Sales, Revenue, Price and Gross Margin (2019-2024)
 - 13.2.4 Henniges Main Business Overview
 - 13.2.5 Henniges Latest Developments
- 13.3 Toyoda Gosei
 - 13.3.1 Toyoda Gosei Company Information
 - 13.3.2 Toyoda Gosei Furniture Sealing Strips Product Portfolios and Specifications
- 13.3.3 Toyoda Gosei Furniture Sealing Strips Sales, Revenue, Price and Gross Margin (2019-2024)
 - 13.3.4 Toyoda Gosei Main Business Overview
 - 13.3.5 Toyoda Gosei Latest Developments
- 13.4 Meteor
 - 13.4.1 Meteor Company Information
 - 13.4.2 Meteor Furniture Sealing Strips Product Portfolios and Specifications
- 13.4.3 Meteor Furniture Sealing Strips Sales, Revenue, Price and Gross Margin (2019-2024)
 - 13.4.4 Meteor Main Business Overview
 - 13.4.5 Meteor Latest Developments
- 13.5 Nishikawa
- 13.5.1 Nishikawa Company Information
- 13.5.2 Nishikawa Furniture Sealing Strips Product Portfolios and Specifications
- 13.5.3 Nishikawa Furniture Sealing Strips Sales, Revenue, Price and Gross Margin



(2019-2024)

- 13.5.4 Nishikawa Main Business Overview
- 13.5.5 Nishikawa Latest Developments
- 13.6 Hutchinson
 - 13.6.1 Hutchinson Company Information
 - 13.6.2 Hutchinson Furniture Sealing Strips Product Portfolios and Specifications
- 13.6.3 Hutchinson Furniture Sealing Strips Sales, Revenue, Price and Gross Margin (2019-2024)
 - 13.6.4 Hutchinson Main Business Overview
 - 13.6.5 Hutchinson Latest Developments
- 13.7 SaarGummi
 - 13.7.1 SaarGummi Company Information
- 13.7.2 SaarGummi Furniture Sealing Strips Product Portfolios and Specifications
- 13.7.3 SaarGummi Furniture Sealing Strips Sales, Revenue, Price and Gross Margin (2019-2024)
 - 13.7.4 SaarGummi Main Business Overview
 - 13.7.5 SaarGummi Latest Developments
- 13.8 Tokai Kogyo
 - 13.8.1 Tokai Kogyo Company Information
 - 13.8.2 Tokai Kogyo Furniture Sealing Strips Product Portfolios and Specifications
- 13.8.3 Tokai Kogyo Furniture Sealing Strips Sales, Revenue, Price and Gross Margin (2019-2024)
 - 13.8.4 Tokai Kogyo Main Business Overview
 - 13.8.5 Tokai Kogyo Latest Developments
- 13.9 Hokusay
 - 13.9.1 Hokusay Company Information
 - 13.9.2 Hokusay Furniture Sealing Strips Product Portfolios and Specifications
- 13.9.3 Hokusay Furniture Sealing Strips Sales, Revenue, Price and Gross Margin (2019-2024)
 - 13.9.4 Hokusay Main Business Overview
 - 13.9.5 Hokusay Latest Developments
- 13.10 KISO
 - 13.10.1 KISO Company Information
 - 13.10.2 KISO Furniture Sealing Strips Product Portfolios and Specifications
- 13.10.3 KISO Furniture Sealing Strips Sales, Revenue, Price and Gross Margin (2019-2024)
 - 13.10.4 KISO Main Business Overview
 - 13.10.5 KISO Latest Developments
- 13.11 Guihang Hongyang



- 13.11.1 Guihang Hongyang Company Information
- 13.11.2 Guihang Hongyang Furniture Sealing Strips Product Portfolios and Specifications
- 13.11.3 Guihang Hongyang Furniture Sealing Strips Sales, Revenue, Price and Gross Margin (2019-2024)
 - 13.11.4 Guihang Hongyang Main Business Overview
 - 13.11.5 Guihang Hongyang Latest Developments
- 13.12 Shenya Sealing
 - 13.12.1 Shenya Sealing Company Information
 - 13.12.2 Shenya Sealing Furniture Sealing Strips Product Portfolios and Specifications
- 13.12.3 Shenya Sealing Furniture Sealing Strips Sales, Revenue, Price and Gross Margin (2019-2024)
- 13.12.4 Shenya Sealing Main Business Overview
- 13.12.5 Shenya Sealing Latest Developments
- 13.13 Toyoda Gosei (CN)
- 13.13.1 Toyoda Gosei (CN) Company Information
- 13.13.2 Toyoda Gosei (CN) Furniture Sealing Strips Product Portfolios and Specifications
- 13.13.3 Toyoda Gosei (CN) Furniture Sealing Strips Sales, Revenue, Price and Gross Margin (2019-2024)
 - 13.13.4 Toyoda Gosei (CN) Main Business Overview
 - 13.13.5 Toyoda Gosei (CN) Latest Developments
- 13.14 Shanghai Dongming
 - 13.14.1 Shanghai Dongming Company Information
- 13.14.2 Shanghai Dongming Furniture Sealing Strips Product Portfolios and Specifications
- 13.14.3 Shanghai Dongming Furniture Sealing Strips Sales, Revenue, Price and Gross Margin (2019-2024)
 - 13.14.4 Shanghai Dongming Main Business Overview
 - 13.14.5 Shanghai Dongming Latest Developments
- 13.15 Henniges (CN)
 - 13.15.1 Henniges (CN) Company Information
 - 13.15.2 Henniges (CN) Furniture Sealing Strips Product Portfolios and Specifications
- 13.15.3 Henniges (CN) Furniture Sealing Strips Sales, Revenue, Price and Gross Margin (2019-2024)
 - 13.15.4 Henniges (CN) Main Business Overview
 - 13.15.5 Henniges (CN) Latest Developments
- 13.16 Qinghe Huifeng
- 13.16.1 Qinghe Huifeng Company Information



- 13.16.2 Qinghe Huifeng Furniture Sealing Strips Product Portfolios and Specifications
- 13.16.3 Qinghe Huifeng Furniture Sealing Strips Sales, Revenue, Price and Gross Margin (2019-2024)
 - 13.16.4 Qinghe Huifeng Main Business Overview
 - 13.16.5 Qinghe Huifeng Latest Developments
- 13.17 Zhongding Group
 - 13.17.1 Zhongding Group Company Information
- 13.17.2 Zhongding Group Furniture Sealing Strips Product Portfolios and Specifications
- 13.17.3 Zhongding Group Furniture Sealing Strips Sales, Revenue, Price and Gross Margin (2019-2024)
 - 13.17.4 Zhongding Group Main Business Overview
 - 13.17.5 Zhongding Group Latest Developments
- 13.18 Qinghe Lefei
 - 13.18.1 Qinghe Lefei Company Information
- 13.18.2 Qinghe Lefei Furniture Sealing Strips Product Portfolios and Specifications
- 13.18.3 Qinghe Lefei Furniture Sealing Strips Sales, Revenue, Price and Gross Margin (2019-2024)
 - 13.18.4 Qinghe Lefei Main Business Overview
 - 13.18.5 Qinghe Lefei Latest Developments
- 13.19 Hebei Longzhi
 - 13.19.1 Hebei Longzhi Company Information
- 13.19.2 Hebei Longzhi Furniture Sealing Strips Product Portfolios and Specifications
- 13.19.3 Hebei Longzhi Furniture Sealing Strips Sales, Revenue, Price and Gross Margin (2019-2024)
 - 13.19.4 Hebei Longzhi Main Business Overview
 - 13.19.5 Hebei Longzhi Latest Developments
- 13.20 Qinghe Yongxin
 - 13.20.1 Qinghe Yongxin Company Information
 - 13.20.2 Qinghe Yongxin Furniture Sealing Strips Product Portfolios and Specifications
- 13.20.3 Qinghe Yongxin Furniture Sealing Strips Sales, Revenue, Price and Gross Margin (2019-2024)
 - 13.20.4 Qinghe Yongxin Main Business Overview
 - 13.20.5 Qinghe Yongxin Latest Developments
- 13.21 Hubei Zhengao
- 13.21.1 Hubei Zhengao Company Information
- 13.21.2 Hubei Zhengao Furniture Sealing Strips Product Portfolios and Specifications
- 13.21.3 Hubei Zhengao Furniture Sealing Strips Sales, Revenue, Price and Gross Margin (2019-2024)



- 13.21.4 Hubei Zhengao Main Business Overview
- 13.21.5 Hubei Zhengao Latest Developments
- 13.22 Hebei Yatai
 - 13.22.1 Hebei Yatai Company Information
- 13.22.2 Hebei Yatai Furniture Sealing Strips Product Portfolios and Specifications
- 13.22.3 Hebei Yatai Furniture Sealing Strips Sales, Revenue, Price and Gross Margin (2019-2024)
 - 13.22.4 Hebei Yatai Main Business Overview
 - 13.22.5 Hebei Yatai Latest Developments
- 13.23 Qinghe Xingxing
- 13.23.1 Qinghe Xingxing Company Information
- 13.23.2 Qinghe Xingxing Furniture Sealing Strips Product Portfolios and Specifications
- 13.23.3 Qinghe Xingxing Furniture Sealing Strips Sales, Revenue, Price and Gross Margin (2019-2024)
 - 13.23.4 Qinghe Xingxing Main Business Overview
 - 13.23.5 Qinghe Xingxing Latest Developments
- 13.24 Hebei Yongsheng
 - 13.24.1 Hebei Yongsheng Company Information
- 13.24.2 Hebei Yongsheng Furniture Sealing Strips Product Portfolios and

Specifications

- 13.24.3 Hebei Yongsheng Furniture Sealing Strips Sales, Revenue, Price and Gross Margin (2019-2024)
 - 13.24.4 Hebei Yongsheng Main Business Overview
 - 13.24.5 Hebei Yongsheng Latest Developments
- 13.25 Hebei Hangao
 - 13.25.1 Hebei Hangao Company Information
 - 13.25.2 Hebei Hangao Furniture Sealing Strips Product Portfolios and Specifications
- 13.25.3 Hebei Hangao Furniture Sealing Strips Sales, Revenue, Price and Gross Margin (2019-2024)
- 13.25.4 Hebei Hangao Main Business Overview
- 13.25.5 Hebei Hangao Latest Developments
- 13.26 Shida Sealing
 - 13.26.1 Shida Sealing Company Information
 - 13.26.2 Shida Sealing Furniture Sealing Strips Product Portfolios and Specifications
- 13.26.3 Shida Sealing Furniture Sealing Strips Sales, Revenue, Price and Gross
- Margin (2019-2024)
 - 13.26.4 Shida Sealing Main Business Overview
 - 13.26.5 Shida Sealing Latest Developments
- 13.27 Hebei Hengxu



- 13.27.1 Hebei Hengxu Company Information
- 13.27.2 Hebei Hengxu Furniture Sealing Strips Product Portfolios and Specifications
- 13.27.3 Hebei Hengxu Furniture Sealing Strips Sales, Revenue, Price and Gross Margin (2019-2024)
 - 13.27.4 Hebei Hengxu Main Business Overview
 - 13.27.5 Hebei Hengxu Latest Developments
- 13.28 Hebei Cuishi
 - 13.28.1 Hebei Cuishi Company Information
 - 13.28.2 Hebei Cuishi Furniture Sealing Strips Product Portfolios and Specifications
- 13.28.3 Hebei Cuishi Furniture Sealing Strips Sales, Revenue, Price and Gross Margin (2019-2024)
 - 13.28.4 Hebei Cuishi Main Business Overview
 - 13.28.5 Hebei Cuishi Latest Developments
- 13.29 Zhuomei Sealing
 - 13.29.1 Zhuomei Sealing Company Information
 - 13.29.2 Zhuomei Sealing Furniture Sealing Strips Product Portfolios and Specifications
- 13.29.3 Zhuomei Sealing Furniture Sealing Strips Sales, Revenue, Price and Gross Margin (2019-2024)
 - 13.29.4 Zhuomei Sealing Main Business Overview
 - 13.29.5 Zhuomei Sealing Latest Developments
- 13.30 Xingtai Kaide
 - 13.30.1 Xingtai Kaide Company Information
 - 13.30.2 Xingtai Kaide Furniture Sealing Strips Product Portfolios and Specifications
- 13.30.3 Xingtai Kaide Furniture Sealing Strips Sales, Revenue, Price and Gross Margin (2019-2024)
 - 13.30.4 Xingtai Kaide Main Business Overview
 - 13.30.5 Xingtai Kaide Latest Developments

14 RESEARCH FINDINGS AND CONCLUSION



List Of Tables

LIST OF TABLES

- Table 1. Furniture Sealing Strips Annual Sales CAGR by Geographic Region (2019, 2023 & 2030) & (\$ millions)
- Table 2. Furniture Sealing Strips Annual Sales CAGR by Country/Region (2019, 2023 & 2030) & (\$ millions)
- Table 3. Major Players of PVC Strips
- Table 4. Major Players of EPDM Strips
- Table 5. Major Players of EPDM/PP Strips
- Table 6. Global Furniture Sealing Strips Sales by Type (2019-2024) & (K Meter)
- Table 7. Global Furniture Sealing Strips Sales Market Share by Type (2019-2024)
- Table 8. Global Furniture Sealing Strips Revenue by Type (2019-2024) & (\$ million)
- Table 9. Global Furniture Sealing Strips Revenue Market Share by Type (2019-2024)
- Table 10. Global Furniture Sealing Strips Sale Price by Type (2019-2024) & (USD/Meter)
- Table 11. Global Furniture Sealing Strips Sales by Application (2019-2024) & (K Meter)
- Table 12. Global Furniture Sealing Strips Sales Market Share by Application (2019-2024)
- Table 13. Global Furniture Sealing Strips Revenue by Application (2019-2024)
- Table 14. Global Furniture Sealing Strips Revenue Market Share by Application (2019-2024)
- Table 15. Global Furniture Sealing Strips Sale Price by Application (2019-2024) & (USD/Meter)
- Table 16. Global Furniture Sealing Strips Sales by Company (2019-2024) & (K Meter)
- Table 17. Global Furniture Sealing Strips Sales Market Share by Company (2019-2024)
- Table 18. Global Furniture Sealing Strips Revenue by Company (2019-2024) (\$ Millions)
- Table 19. Global Furniture Sealing Strips Revenue Market Share by Company (2019-2024)
- Table 20. Global Furniture Sealing Strips Sale Price by Company (2019-2024) & (USD/Meter)
- Table 21. Key Manufacturers Furniture Sealing Strips Producing Area Distribution and Sales Area
- Table 22. Players Furniture Sealing Strips Products Offered
- Table 23. Furniture Sealing Strips Concentration Ratio (CR3, CR5 and CR10) & (2019-2024)
- Table 24. New Products and Potential Entrants



- Table 25. Mergers & Acquisitions, Expansion
- Table 26. Global Furniture Sealing Strips Sales by Geographic Region (2019-2024) & (K Meter)
- Table 27. Global Furniture Sealing Strips Sales Market Share Geographic Region (2019-2024)
- Table 28. Global Furniture Sealing Strips Revenue by Geographic Region (2019-2024) & (\$ millions)
- Table 29. Global Furniture Sealing Strips Revenue Market Share by Geographic Region (2019-2024)
- Table 30. Global Furniture Sealing Strips Sales by Country/Region (2019-2024) & (K Meter)
- Table 31. Global Furniture Sealing Strips Sales Market Share by Country/Region (2019-2024)
- Table 32. Global Furniture Sealing Strips Revenue by Country/Region (2019-2024) & (\$ millions)
- Table 33. Global Furniture Sealing Strips Revenue Market Share by Country/Region (2019-2024)
- Table 34. Americas Furniture Sealing Strips Sales by Country (2019-2024) & (K Meter)
- Table 35. Americas Furniture Sealing Strips Sales Market Share by Country (2019-2024)
- Table 36. Americas Furniture Sealing Strips Revenue by Country (2019-2024) & (\$ Millions)
- Table 37. Americas Furniture Sealing Strips Revenue Market Share by Country (2019-2024)
- Table 38. Americas Furniture Sealing Strips Sales by Type (2019-2024) & (K Meter)
- Table 39. Americas Furniture Sealing Strips Sales by Application (2019-2024) & (K Meter)
- Table 40. APAC Furniture Sealing Strips Sales by Region (2019-2024) & (K Meter)
- Table 41. APAC Furniture Sealing Strips Sales Market Share by Region (2019-2024)
- Table 42. APAC Furniture Sealing Strips Revenue by Region (2019-2024) & (\$ Millions)
- Table 43. APAC Furniture Sealing Strips Revenue Market Share by Region (2019-2024)
- Table 44. APAC Furniture Sealing Strips Sales by Type (2019-2024) & (K Meter)
- Table 45. APAC Furniture Sealing Strips Sales by Application (2019-2024) & (K Meter)
- Table 46. Europe Furniture Sealing Strips Sales by Country (2019-2024) & (K Meter)
- Table 47. Europe Furniture Sealing Strips Sales Market Share by Country (2019-2024)
- Table 48. Europe Furniture Sealing Strips Revenue by Country (2019-2024) & (\$ Millions)
- Table 49. Europe Furniture Sealing Strips Revenue Market Share by Country (2019-2024)



- Table 50. Europe Furniture Sealing Strips Sales by Type (2019-2024) & (K Meter)
- Table 51. Europe Furniture Sealing Strips Sales by Application (2019-2024) & (K Meter)
- Table 52. Middle East & Africa Furniture Sealing Strips Sales by Country (2019-2024) & (K Meter)
- Table 53. Middle East & Africa Furniture Sealing Strips Sales Market Share by Country (2019-2024)
- Table 54. Middle East & Africa Furniture Sealing Strips Revenue by Country (2019-2024) & (\$ Millions)
- Table 55. Middle East & Africa Furniture Sealing Strips Revenue Market Share by Country (2019-2024)
- Table 56. Middle East & Africa Furniture Sealing Strips Sales by Type (2019-2024) & (K Meter)
- Table 57. Middle East & Africa Furniture Sealing Strips Sales by Application (2019-2024) & (K Meter)
- Table 58. Key Market Drivers & Growth Opportunities of Furniture Sealing Strips
- Table 59. Key Market Challenges & Risks of Furniture Sealing Strips
- Table 60. Key Industry Trends of Furniture Sealing Strips
- Table 61. Furniture Sealing Strips Raw Material
- Table 62. Key Suppliers of Raw Materials
- Table 63. Furniture Sealing Strips Distributors List
- Table 64. Furniture Sealing Strips Customer List
- Table 65. Global Furniture Sealing Strips Sales Forecast by Region (2025-2030) & (K Meter)
- Table 66. Global Furniture Sealing Strips Revenue Forecast by Region (2025-2030) & (\$ millions)
- Table 67. Americas Furniture Sealing Strips Sales Forecast by Country (2025-2030) & (K Meter)
- Table 68. Americas Furniture Sealing Strips Revenue Forecast by Country (2025-2030) & (\$ millions)
- Table 69. APAC Furniture Sealing Strips Sales Forecast by Region (2025-2030) & (K Meter)
- Table 70. APAC Furniture Sealing Strips Revenue Forecast by Region (2025-2030) & (\$ millions)
- Table 71. Europe Furniture Sealing Strips Sales Forecast by Country (2025-2030) & (K Meter)
- Table 72. Europe Furniture Sealing Strips Revenue Forecast by Country (2025-2030) & (\$ millions)
- Table 73. Middle East & Africa Furniture Sealing Strips Sales Forecast by Country (2025-2030) & (K Meter)



Table 74. Middle East & Africa Furniture Sealing Strips Revenue Forecast by Country (2025-2030) & (\$ millions)

Table 75. Global Furniture Sealing Strips Sales Forecast by Type (2025-2030) & (K Meter)

Table 76. Global Furniture Sealing Strips Revenue Forecast by Type (2025-2030) & (\$ Millions)

Table 77. Global Furniture Sealing Strips Sales Forecast by Application (2025-2030) & (K Meter)

Table 78. Global Furniture Sealing Strips Revenue Forecast by Application (2025-2030) & (\$ Millions)

Table 79. Cooper Basic Information, Furniture Sealing Strips Manufacturing Base, Sales Area and Its Competitors

Table 80. Cooper Furniture Sealing Strips Product Portfolios and Specifications

Table 81. Cooper Furniture Sealing Strips Sales (K Meter), Revenue (\$ Million), Price (USD/Meter) and Gross Margin (2019-2024)

Table 82. Cooper Main Business

Table 83. Cooper Latest Developments

Table 84. Henniges Basic Information, Furniture Sealing Strips Manufacturing Base, Sales Area and Its Competitors

Table 85. Henniges Furniture Sealing Strips Product Portfolios and Specifications

Table 86. Henniges Furniture Sealing Strips Sales (K Meter), Revenue (\$ Million), Price (USD/Meter) and Gross Margin (2019-2024)

Table 87. Henniges Main Business

Table 88. Henniges Latest Developments

Table 89. Toyoda Gosei Basic Information, Furniture Sealing Strips Manufacturing

Base, Sales Area and Its Competitors

Table 90. Toyoda Gosei Furniture Sealing Strips Product Portfolios and Specifications

Table 91. Toyoda Gosei Furniture Sealing Strips Sales (K Meter), Revenue (\$ Million),

Price (USD/Meter) and Gross Margin (2019-2024)

Table 92. Toyoda Gosei Main Business

Table 93. Toyoda Gosei Latest Developments

Table 94. Meteor Basic Information, Furniture Sealing Strips Manufacturing Base, Sales Area and Its Competitors

Table 95. Meteor Furniture Sealing Strips Product Portfolios and Specifications

Table 96. Meteor Furniture Sealing Strips Sales (K Meter), Revenue (\$ Million), Price (USD/Meter) and Gross Margin (2019-2024)

Table 97. Meteor Main Business

Table 98. Meteor Latest Developments

Table 99. Nishikawa Basic Information, Furniture Sealing Strips Manufacturing Base,



Sales Area and Its Competitors

Table 100. Nishikawa Furniture Sealing Strips Product Portfolios and Specifications

Table 101. Nishikawa Furniture Sealing Strips Sales (K Meter), Revenue (\$ Million),

Price (USD/Meter) and Gross Margin (2019-2024)

Table 102. Nishikawa Main Business

Table 103. Nishikawa Latest Developments

Table 104. Hutchinson Basic Information, Furniture Sealing Strips Manufacturing Base,

Sales Area and Its Competitors

Table 105. Hutchinson Furniture Sealing Strips Product Portfolios and Specifications

Table 106. Hutchinson Furniture Sealing Strips Sales (K Meter), Revenue (\$ Million),

Price (USD/Meter) and Gross Margin (2019-2024)

Table 107. Hutchinson Main Business

Table 108. Hutchinson Latest Developments

Table 109. SaarGummi Basic Information, Furniture Sealing Strips Manufacturing Base,

Sales Area and Its Competitors

Table 110. SaarGummi Furniture Sealing Strips Product Portfolios and Specifications

Table 111. SaarGummi Furniture Sealing Strips Sales (K Meter), Revenue (\$ Million),

Price (USD/Meter) and Gross Margin (2019-2024)

Table 112. SaarGummi Main Business

Table 113. SaarGummi Latest Developments

Table 114. Tokai Kogyo Basic Information, Furniture Sealing Strips Manufacturing

Base, Sales Area and Its Competitors

Table 115. Tokai Kogyo Furniture Sealing Strips Product Portfolios and Specifications

Table 116. Tokai Kogyo Furniture Sealing Strips Sales (K Meter), Revenue (\$ Million),

Price (USD/Meter) and Gross Margin (2019-2024)

Table 117. Tokai Kogyo Main Business

Table 118. Tokai Kogyo Latest Developments

Table 119. Hokusay Basic Information, Furniture Sealing Strips Manufacturing Base,

Sales Area and Its Competitors

Table 120. Hokusay Furniture Sealing Strips Product Portfolios and Specifications

Table 121. Hokusay Furniture Sealing Strips Sales (K Meter), Revenue (\$ Million), Price

(USD/Meter) and Gross Margin (2019-2024)

Table 122. Hokusay Main Business

Table 123. Hokusay Latest Developments

Table 124. KISO Basic Information, Furniture Sealing Strips Manufacturing Base, Sales

Area and Its Competitors

Table 125. KISO Furniture Sealing Strips Product Portfolios and Specifications

Table 126. KISO Furniture Sealing Strips Sales (K Meter), Revenue (\$ Million), Price

(USD/Meter) and Gross Margin (2019-2024)



Table 127. KISO Main Business

Table 128. KISO Latest Developments

Table 129. Guihang Hongyang Basic Information, Furniture Sealing Strips

Manufacturing Base, Sales Area and Its Competitors

Table 130. Guihang Hongyang Furniture Sealing Strips Product Portfolios and Specifications

Table 131. Guihang Hongyang Furniture Sealing Strips Sales (K Meter), Revenue (\$

Million), Price (USD/Meter) and Gross Margin (2019-2024)

Table 132. Guihang Hongyang Main Business

Table 133. Guihang Hongyang Latest Developments

Table 134. Shenya Sealing Basic Information, Furniture Sealing Strips Manufacturing

Base, Sales Area and Its Competitors

Table 135. Shenya Sealing Furniture Sealing Strips Product Portfolios and Specifications

Table 136. Shenya Sealing Furniture Sealing Strips Sales (K Meter), Revenue (\$

Million), Price (USD/Meter) and Gross Margin (2019-2024)

Table 137. Shenya Sealing Main Business

Table 138. Shenya Sealing Latest Developments

Table 139. Toyoda Gosei (CN) Basic Information, Furniture Sealing Strips

Manufacturing Base, Sales Area and Its Competitors

Table 140. Toyoda Gosei (CN) Furniture Sealing Strips Product Portfolios and Specifications

Table 141. Toyoda Gosei (CN) Furniture Sealing Strips Sales (K Meter), Revenue (\$

Million), Price (USD/Meter) and Gross Margin (2019-2024)

Table 142. Toyoda Gosei (CN) Main Business

Table 143. Toyoda Gosei (CN) Latest Developments

Table 144. Shanghai Dongming Basic Information, Furniture Sealing Strips

Manufacturing Base, Sales Area and Its Competitors

Table 145. Shanghai Dongming Furniture Sealing Strips Product Portfolios and Specifications

Table 146. Shanghai Dongming Furniture Sealing Strips Sales (K Meter), Revenue (\$

Million), Price (USD/Meter) and Gross Margin (2019-2024)

Table 147. Shanghai Dongming Main Business

Table 148. Shanghai Dongming Latest Developments

Table 149. Henniges (CN) Basic Information, Furniture Sealing Strips Manufacturing

Base, Sales Area and Its Competitors

Table 150. Henniges (CN) Furniture Sealing Strips Product Portfolios and Specifications

Table 151. Henniges (CN) Furniture Sealing Strips Sales (K Meter), Revenue (\$

Million), Price (USD/Meter) and Gross Margin (2019-2024)



Table 152. Henniges (CN) Main Business

Table 153. Henniges (CN) Latest Developments

Table 154. Qinghe Huifeng Basic Information, Furniture Sealing Strips Manufacturing

Base, Sales Area and Its Competitors

Table 155. Qinghe Huifeng Furniture Sealing Strips Product Portfolios and Specifications

Table 156. Qinghe Huifeng Furniture Sealing Strips Sales (K Meter), Revenue (\$

Million), Price (USD/Meter) and Gross Margin (2019-2024)

Table 157. Qinghe Huifeng Main Business

Table 158. Qinghe Huifeng Latest Developments

Table 159. Zhongding Group Basic Information, Furniture Sealing Strips Manufacturing

Base, Sales Area and Its Competitors

Table 160. Zhongding Group Furniture Sealing Strips Product Portfolios and Specifications

Table 161. Zhongding Group Furniture Sealing Strips Sales (K Meter), Revenue (\$

Million), Price (USD/Meter) and Gross Margin (2019-2024)

Table 162. Zhongding Group Main Business

Table 163. Zhongding Group Latest Developments

Table 164. Qinghe Lefei Basic Information, Furniture Sealing Strips Manufacturing

Base, Sales Area and Its Competitors

Table 165. Qinghe Lefei Furniture Sealing Strips Product Portfolios and Specifications

Table 166. Qinghe Lefei Furniture Sealing Strips Sales (K Meter), Revenue (\$ Million),

Price (USD/Meter) and Gross Margin (2019-2024)

Table 167. Qinghe Lefei Main Business

Table 168. Qinghe Lefei Latest Developments

Table 169. Hebei Longzhi Basic Information, Furniture Sealing Strips Manufacturing

Base, Sales Area and Its Competitors

Table 170. Hebei Longzhi Furniture Sealing Strips Product Portfolios and Specifications

Table 171. Hebei Longzhi Furniture Sealing Strips Sales (K Meter), Revenue (\$ Million),

Price (USD/Meter) and Gross Margin (2019-2024)

Table 172. Hebei Longzhi Main Business

Table 173. Hebei Longzhi Latest Developments

Table 174. Qinghe Yongxin Basic Information, Furniture Sealing Strips Manufacturing

Base, Sales Area and Its Competitors

Table 175. Qinghe Yongxin Furniture Sealing Strips Product Portfolios and

Specifications

Table 176. Qinghe Yongxin Furniture Sealing Strips Sales (K Meter), Revenue (\$

Million), Price (USD/Meter) and Gross Margin (2019-2024)

Table 177. Qinghe Yongxin Main Business



Table 178. Qinghe Yongxin Latest Developments

Table 179. Hubei Zhengao Basic Information, Furniture Sealing Strips Manufacturing

Base, Sales Area and Its Competitors

Table 180. Hubei Zhengao Furniture Sealing Strips Product Portfolios and Specifications

Table 181. Hubei Zhengao Furniture Sealing Strips Sales (K Meter), Revenue (\$

Million), Price (USD/Meter) and Gross Margin (2019-2024)

Table 182. Hubei Zhengao Main Business

Table 183. Hubei Zhengao Latest Developments

Table 184. Hebei Yatai Basic Information, Furniture Sealing Strips Manufacturing Base,

Sales Area and Its Competitors

Table 185. Hebei Yatai Furniture Sealing Strips Product Portfolios and Specifications

Table 186. Hebei Yatai Furniture Sealing Strips Sales (K Meter), Revenue (\$ Million),

Price (USD/Meter) and Gross Margin (2019-2024)

Table 187. Hebei Yatai Main Business

Table 188. Hebei Yatai Latest Developments

Table 189. Qinghe Xingxing Basic Information, Furniture Sealing Strips Manufacturing

Base, Sales Area and Its Competitors

Table 190. Qinghe Xingxing Furniture Sealing Strips Product Portfolios and

Specifications

Table 191. Qinghe Xingxing Furniture Sealing Strips Sales (K Meter), Revenue (\$

Million), Price (USD/Meter) and Gross Margin (2019-2024)

Table 192. Qinghe Xingxing Main Business

Table 193. Qinghe Xingxing Latest Developments

Table 194. Hebei Yongsheng Basic Information, Furniture Sealing Strips Manufacturing

Base, Sales Area and Its Competitors

Table 195. Hebei Yongsheng Furniture Sealing Strips Product Portfolios and

Specifications

Table 196. Hebei Yongsheng Furniture Sealing Strips Sales (K Meter), Revenue (\$

Million), Price (USD/Meter) and Gross Margin (2019-2024)

Table 197. Hebei Yongsheng Main Business

Table 198. Hebei Yongsheng Latest Developments

Table 199. Hebei Hangao Basic Information, Furniture Sealing Strips Manufacturing

Base, Sales Area and Its Competitors

Table 200. Hebei Hangao Furniture Sealing Strips Product Portfolios and Specifications

Table 201. Hebei Hangao Furniture Sealing Strips Sales (K Meter), Revenue (\$ Million),

Price (USD/Meter) and Gross Margin (2019-2024)

Table 202. Hebei Hangao Main Business

Table 203. Hebei Hangao Latest Developments



Table 204. Shida Sealing Basic Information, Furniture Sealing Strips Manufacturing

Base, Sales Area and Its Competitors

Table 205. Shida Sealing Furniture Sealing Strips Product Portfolios and Specifications

Table 206. Shida Sealing Furniture Sealing Strips Sales (K Meter), Revenue (\$ Million),

Price (USD/Meter) and Gross Margin (2019-2024)

Table 207. Shida Sealing Main Business

Table 208. Shida Sealing Latest Developments

Table 209. Hebei Hengxu Basic Information, Furniture Sealing Strips Manufacturing

Base, Sales Area and Its Competitors

Table 210. Hebei Hengxu Furniture Sealing Strips Product Portfolios and Specifications

Table 211. Hebei Hengxu Furniture Sealing Strips Sales (K Meter), Revenue (\$ Million),

Price (USD/Meter) and Gross Margin (2019-2024)

Table 212. Hebei Hengxu Main Business

Table 213. Hebei Hengxu Latest Developments

Table 214. Hebei Cuishi Basic Information, Furniture Sealing Strips Manufacturing

Base, Sales Area and Its Competitors

Table 215. Hebei Cuishi Furniture Sealing Strips Product Portfolios and Specifications

Table 216. Hebei Cuishi Furniture Sealing Strips Sales (K Meter), Revenue (\$ Million),

Price (USD/Meter) and Gross Margin (2019-2024)

Table 217. Hebei Cuishi Main Business

Table 218. Hebei Cuishi Latest Developments

Table 219. Zhuomei Sealing Basic Information, Furniture Sealing Strips Manufacturing

Base, Sales Area and Its Competitors

Table 220. Zhuomei Sealing Furniture Sealing Strips Product Portfolios and

Specifications

Table 221. Zhuomei Sealing Furniture Sealing Strips Sales (K Meter), Revenue (\$

Million), Price (USD/Meter) and Gross Margin (2019-2024)

Table 222. Zhuomei Sealing Main Business

Table 223. Zhuomei Sealing Latest Developments

Table 224. Xingtai Kaide Basic Information, Furniture Sealing Strips Manufacturing

Base, Sales Area and Its Competitors

Table 225. Xingtai Kaide Furniture Sealing Strips Product Portfolios and Specifications

Table 226. Xingtai Kaide Furniture Sealing Strips Sales (K Meter), Revenue (\$ Million),

Price (USD/Meter) and Gross Margin (2019-2024)

Table 227. Xingtai Kaide Main Business

Table 228. Xingtai Kaide Latest Developments



List Of Figures

LIST OF FIGURES

- Figure 1. Picture of Furniture Sealing Strips
- Figure 2. Furniture Sealing Strips Report Years Considered
- Figure 3. Research Objectives
- Figure 4. Research Methodology
- Figure 5. Research Process and Data Source
- Figure 6. Global Furniture Sealing Strips Sales Growth Rate 2019-2030 (K Meter)
- Figure 7. Global Furniture Sealing Strips Revenue Growth Rate 2019-2030 (\$ Millions)
- Figure 8. Furniture Sealing Strips Sales by Region (2019, 2023 & 2030) & (\$ Millions)
- Figure 9. Product Picture of PVC Strips
- Figure 10. Product Picture of EPDM Strips
- Figure 11. Product Picture of EPDM/PP Strips
- Figure 12. Global Furniture Sealing Strips Sales Market Share by Type in 2023
- Figure 13. Global Furniture Sealing Strips Revenue Market Share by Type (2019-2024)
- Figure 14. Furniture Sealing Strips Consumed in Household
- Figure 15. Global Furniture Sealing Strips Market: Household (2019-2024) & (K Meter)
- Figure 16. Furniture Sealing Strips Consumed in Commercial
- Figure 17. Global Furniture Sealing Strips Market: Commercial (2019-2024) & (K Meter)
- Figure 18. Global Furniture Sealing Strips Sales Market Share by Application (2023)
- Figure 19. Global Furniture Sealing Strips Revenue Market Share by Application in 2023
- Figure 20. Furniture Sealing Strips Sales Market by Company in 2023 (K Meter)
- Figure 21. Global Furniture Sealing Strips Sales Market Share by Company in 2023
- Figure 22. Furniture Sealing Strips Revenue Market by Company in 2023 (\$ Million)
- Figure 23. Global Furniture Sealing Strips Revenue Market Share by Company in 2023
- Figure 24. Global Furniture Sealing Strips Sales Market Share by Geographic Region (2019-2024)
- Figure 25. Global Furniture Sealing Strips Revenue Market Share by Geographic Region in 2023
- Figure 26. Americas Furniture Sealing Strips Sales 2019-2024 (K Meter)
- Figure 27. Americas Furniture Sealing Strips Revenue 2019-2024 (\$ Millions)
- Figure 28. APAC Furniture Sealing Strips Sales 2019-2024 (K Meter)
- Figure 29. APAC Furniture Sealing Strips Revenue 2019-2024 (\$ Millions)
- Figure 30. Europe Furniture Sealing Strips Sales 2019-2024 (K Meter)
- Figure 31. Europe Furniture Sealing Strips Revenue 2019-2024 (\$ Millions)
- Figure 32. Middle East & Africa Furniture Sealing Strips Sales 2019-2024 (K Meter)



- Figure 33. Middle East & Africa Furniture Sealing Strips Revenue 2019-2024 (\$ Millions)
- Figure 34. Americas Furniture Sealing Strips Sales Market Share by Country in 2023
- Figure 35. Americas Furniture Sealing Strips Revenue Market Share by Country in 2023
- Figure 36. Americas Furniture Sealing Strips Sales Market Share by Type (2019-2024)
- Figure 37. Americas Furniture Sealing Strips Sales Market Share by Application (2019-2024)
- Figure 38. United States Furniture Sealing Strips Revenue Growth 2019-2024 (\$ Millions)
- Figure 39. Canada Furniture Sealing Strips Revenue Growth 2019-2024 (\$ Millions)
- Figure 40. Mexico Furniture Sealing Strips Revenue Growth 2019-2024 (\$ Millions)
- Figure 41. Brazil Furniture Sealing Strips Revenue Growth 2019-2024 (\$ Millions)
- Figure 42. APAC Furniture Sealing Strips Sales Market Share by Region in 2023
- Figure 43. APAC Furniture Sealing Strips Revenue Market Share by Regions in 2023
- Figure 44. APAC Furniture Sealing Strips Sales Market Share by Type (2019-2024)
- Figure 45. APAC Furniture Sealing Strips Sales Market Share by Application (2019-2024)
- Figure 46. China Furniture Sealing Strips Revenue Growth 2019-2024 (\$ Millions)
- Figure 47. Japan Furniture Sealing Strips Revenue Growth 2019-2024 (\$ Millions)
- Figure 48. South Korea Furniture Sealing Strips Revenue Growth 2019-2024 (\$ Millions)
- Figure 49. Southeast Asia Furniture Sealing Strips Revenue Growth 2019-2024 (\$ Millions)
- Figure 50. India Furniture Sealing Strips Revenue Growth 2019-2024 (\$ Millions)
- Figure 51. Australia Furniture Sealing Strips Revenue Growth 2019-2024 (\$ Millions)
- Figure 52. China Taiwan Furniture Sealing Strips Revenue Growth 2019-2024 (\$ Millions)
- Figure 53. Europe Furniture Sealing Strips Sales Market Share by Country in 2023
- Figure 54. Europe Furniture Sealing Strips Revenue Market Share by Country in 2023
- Figure 55. Europe Furniture Sealing Strips Sales Market Share by Type (2019-2024)
- Figure 56. Europe Furniture Sealing Strips Sales Market Share by Application (2019-2024)
- Figure 57. Germany Furniture Sealing Strips Revenue Growth 2019-2024 (\$ Millions)
- Figure 58. France Furniture Sealing Strips Revenue Growth 2019-2024 (\$ Millions)
- Figure 59. UK Furniture Sealing Strips Revenue Growth 2019-2024 (\$ Millions)
- Figure 60. Italy Furniture Sealing Strips Revenue Growth 2019-2024 (\$ Millions)
- Figure 61. Russia Furniture Sealing Strips Revenue Growth 2019-2024 (\$ Millions)
- Figure 62. Middle East & Africa Furniture Sealing Strips Sales Market Share by Country in 2023
- Figure 63. Middle East & Africa Furniture Sealing Strips Revenue Market Share by



Country in 2023

Figure 64. Middle East & Africa Furniture Sealing Strips Sales Market Share by Type (2019-2024)

Figure 65. Middle East & Africa Furniture Sealing Strips Sales Market Share by Application (2019-2024)

Figure 66. Egypt Furniture Sealing Strips Revenue Growth 2019-2024 (\$ Millions)

Figure 67. South Africa Furniture Sealing Strips Revenue Growth 2019-2024 (\$ Millions)

Figure 68. Israel Furniture Sealing Strips Revenue Growth 2019-2024 (\$ Millions)

Figure 69. Turkey Furniture Sealing Strips Revenue Growth 2019-2024 (\$ Millions)

Figure 70. GCC Country Furniture Sealing Strips Revenue Growth 2019-2024 (\$ Millions)

Figure 71. Manufacturing Cost Structure Analysis of Furniture Sealing Strips in 2023

Figure 72. Manufacturing Process Analysis of Furniture Sealing Strips

Figure 73. Industry Chain Structure of Furniture Sealing Strips

Figure 74. Channels of Distribution

Figure 75. Global Furniture Sealing Strips Sales Market Forecast by Region (2025-2030)

Figure 76. Global Furniture Sealing Strips Revenue Market Share Forecast by Region (2025-2030)

Figure 77. Global Furniture Sealing Strips Sales Market Share Forecast by Type (2025-2030)

Figure 78. Global Furniture Sealing Strips Revenue Market Share Forecast by Type (2025-2030)

Figure 79. Global Furniture Sealing Strips Sales Market Share Forecast by Application (2025-2030)

Figure 80. Global Furniture Sealing Strips Revenue Market Share Forecast by Application (2025-2030)



I would like to order

Product name: Global Furniture Sealing Strips Market Growth 2024-2030

Product link: https://marketpublishers.com/r/G696B36EE32EN.html

Price: US\$ 3,660.00 (Single User License / Electronic Delivery)

If you want to order Corporate License or Hard Copy, please, contact our Customer

Service:

info@marketpublishers.com

Payment

To pay by Credit Card (Visa, MasterCard, American Express, PayPal), please, click button on product page https://marketpublishers.com/r/G696B36EE32EN.html

To pay by Wire Transfer, please, fill in your contact details in the form below:

First name:	
Last name:	
Email:	
Company:	
Address:	
City:	
Zip code:	
Country:	
Tel:	
Fax:	
Your message:	
	**All fields are required
	Custumer signature

Please, note that by ordering from marketpublishers.com you are agreeing to our Terms & Conditions at https://marketpublishers.com/docs/terms.html

To place an order via fax simply print this form, fill in the information below and fax the completed form to +44 20 7900 3970