

# Global Fully Automatic Medical Hair Removal Laser Market Growth 2023-2029

https://marketpublishers.com/r/GEA4EA789518EN.html

Date: August 2023

Pages: 124

Price: US\$ 3,660.00 (Single User License)

ID: GEA4EA789518EN

#### **Abstracts**

The report requires updating with new data and is sent in 48 hours after order is placed.

According to our (LP Info Research) latest study, the global Fully Automatic Medical Hair Removal Laser market size was valued at US\$ million in 2022. With growing demand in downstream market and recovery from influence of COVID-19 and the Russia-Ukraine War, the Fully Automatic Medical Hair Removal Laser is forecast to a readjusted size of US\$ million by 2029 with a CAGR of % during review period.

The research report highlights the growth potential of the global Fully Automatic Medical Hair Removal Laser market. With recovery from influence of COVID-19 and the Russia-Ukraine War, Fully Automatic Medical Hair Removal Laser are expected to show stable growth in the future market. However, product differentiation, reducing costs, and supply chain optimization remain crucial for the widespread adoption of Fully Automatic Medical Hair Removal Laser. Market players need to invest in research and development, forge strategic partnerships, and align their offerings with evolving consumer preferences to capitalize on the immense opportunities presented by the Fully Automatic Medical Hair Removal Laser market.

#### Key Features:

The report on Fully Automatic Medical Hair Removal Laser market reflects various aspects and provide valuable insights into the industry.

Market Size and Growth: The research report provide an overview of the current size and growth of the Fully Automatic Medical Hair Removal Laser market. It may include historical data, market segmentation by Type (e.g., Fixed, Mobile), and regional



#### breakdowns.

Market Drivers and Challenges: The report can identify and analyse the factors driving the growth of the Fully Automatic Medical Hair Removal Laser market, such as government regulations, environmental concerns, technological advancements, and changing consumer preferences. It can also highlight the challenges faced by the industry, including infrastructure limitations, range anxiety, and high upfront costs.

Competitive Landscape: The research report provides analysis of the competitive landscape within the Fully Automatic Medical Hair Removal Laser market. It includes profiles of key players, their market share, strategies, and product offerings. The report can also highlight emerging players and their potential impact on the market.

Technological Developments: The research report can delve into the latest technological developments in the Fully Automatic Medical Hair Removal Laser industry. This include advancements in Fully Automatic Medical Hair Removal Laser technology, Fully Automatic Medical Hair Removal Laser new entrants, Fully Automatic Medical Hair Removal Laser new investment, and other innovations that are shaping the future of Fully Automatic Medical Hair Removal Laser.

Downstream Procumbent Preference: The report can shed light on customer procumbent behaviour and adoption trends in the Fully Automatic Medical Hair Removal Laser market. It includes factors influencing customer ' purchasing decisions, preferences for Fully Automatic Medical Hair Removal Laser product.

Government Policies and Incentives: The research report analyse the impact of government policies and incentives on the Fully Automatic Medical Hair Removal Laser market. This may include an assessment of regulatory frameworks, subsidies, tax incentives, and other measures aimed at promoting Fully Automatic Medical Hair Removal Laser market. The report also evaluates the effectiveness of these policies in driving market growth.

Environmental Impact and Sustainability: The research report assess the environmental impact and sustainability aspects of the Fully Automatic Medical Hair Removal Laser market.

Market Forecasts and Future Outlook: Based on the analysis conducted, the research report provide market forecasts and outlook for the Fully Automatic Medical Hair Removal Laser industry. This includes projections of market size, growth rates, regional

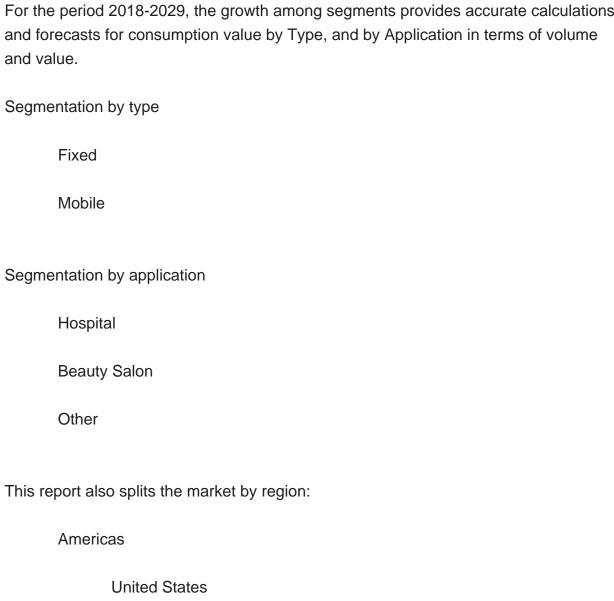


trends, and predictions on technological advancements and policy developments.

Recommendations and Opportunities: The report conclude with recommendations for industry stakeholders, policymakers, and investors. It highlights potential opportunities for market players to capitalize on emerging trends, overcome challenges, and contribute to the growth and development of the Fully Automatic Medical Hair Removal Laser market.

#### Market Segmentation:

Fully Automatic Medical Hair Removal Laser market is split by Type and by Application. For the period 2018-2029, the growth among segments provides accurate calculations and forecasts for consumption value by Type, and by Application in terms of volume



Canada

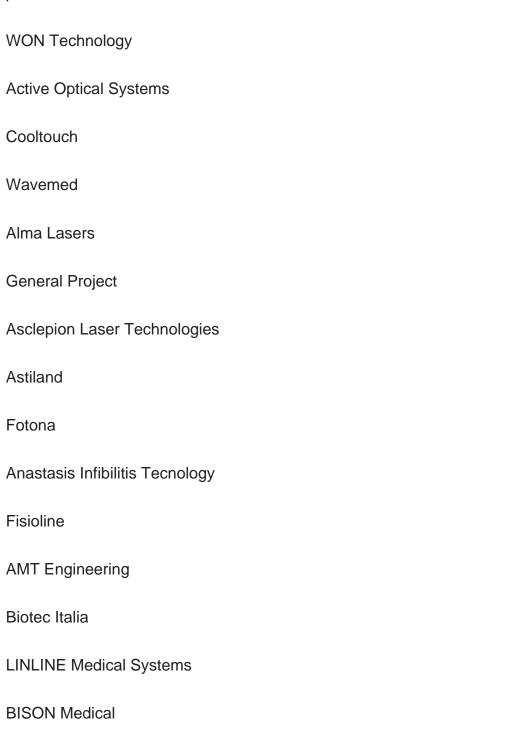


	Mexico	
	Brazil	
APAC		
	China	
	Japan	
	Korea	
	Southeast Asia	
	India	
	Australia	
Europe		
	Germany	
	France	
	UK	
	Italy	
	Russia	
Middle East & Africa		
	Egypt	
	South Africa	
	Israel	
	Turkey	



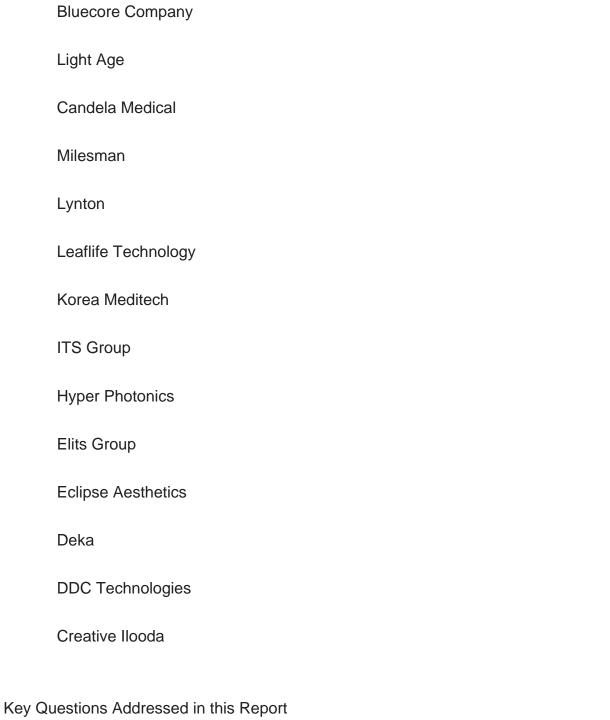
#### **GCC** Countries

The below companies that are profiled have been selected based on inputs gathered from primary experts and analyzing the company's coverage, product portfolio, its market penetration.



MANTIS S.R.L





What is the 10-year outlook for the global Fully Automatic Medical Hair Removal Laser market?

What factors are driving Fully Automatic Medical Hair Removal Laser market growth, globally and by region?

Which technologies are poised for the fastest growth by market and region?



How do Fully Automatic Medical Hair Removal Laser market opportunities vary by end market size?

How does Fully Automatic Medical Hair Removal Laser break out type, application?

What are the influences of COVID-19 and Russia-Ukraine war?



#### **Contents**

#### 1 SCOPE OF THE REPORT

- 1.1 Market Introduction
- 1.2 Years Considered
- 1.3 Research Objectives
- 1.4 Market Research Methodology
- 1.5 Research Process and Data Source
- 1.6 Economic Indicators
- 1.7 Currency Considered
- 1.8 Market Estimation Caveats

#### **2 EXECUTIVE SUMMARY**

- 2.1 World Market Overview
  - 2.1.1 Global Fully Automatic Medical Hair Removal Laser Annual Sales 2018-2029
- 2.1.2 World Current & Future Analysis for Fully Automatic Medical Hair Removal Laser by Geographic Region, 2018, 2022 & 2029
- 2.1.3 World Current & Future Analysis for Fully Automatic Medical Hair Removal Laser by Country/Region, 2018, 2022 & 2029
- 2.2 Fully Automatic Medical Hair Removal Laser Segment by Type
  - 2.2.1 Fixed
  - 2.2.2 Mobile
- 2.3 Fully Automatic Medical Hair Removal Laser Sales by Type
- 2.3.1 Global Fully Automatic Medical Hair Removal Laser Sales Market Share by Type (2018-2023)
- 2.3.2 Global Fully Automatic Medical Hair Removal Laser Revenue and Market Share by Type (2018-2023)
- 2.3.3 Global Fully Automatic Medical Hair Removal Laser Sale Price by Type (2018-2023)
- 2.4 Fully Automatic Medical Hair Removal Laser Segment by Application
  - 2.4.1 Hospital
  - 2.4.2 Beauty Salon
  - 2.4.3 Other
- 2.5 Fully Automatic Medical Hair Removal Laser Sales by Application
- 2.5.1 Global Fully Automatic Medical Hair Removal Laser Sale Market Share by Application (2018-2023)
- 2.5.2 Global Fully Automatic Medical Hair Removal Laser Revenue and Market Share



by Application (2018-2023)

2.5.3 Global Fully Automatic Medical Hair Removal Laser Sale Price by Application (2018-2023)

#### 3 GLOBAL FULLY AUTOMATIC MEDICAL HAIR REMOVAL LASER BY COMPANY

- 3.1 Global Fully Automatic Medical Hair Removal Laser Breakdown Data by Company
- 3.1.1 Global Fully Automatic Medical Hair Removal Laser Annual Sales by Company (2018-2023)
- 3.1.2 Global Fully Automatic Medical Hair Removal Laser Sales Market Share by Company (2018-2023)
- 3.2 Global Fully Automatic Medical Hair Removal Laser Annual Revenue by Company (2018-2023)
- 3.2.1 Global Fully Automatic Medical Hair Removal Laser Revenue by Company (2018-2023)
- 3.2.2 Global Fully Automatic Medical Hair Removal Laser Revenue Market Share by Company (2018-2023)
- 3.3 Global Fully Automatic Medical Hair Removal Laser Sale Price by Company
- 3.4 Key Manufacturers Fully Automatic Medical Hair Removal Laser Producing Area Distribution, Sales Area, Product Type
- 3.4.1 Key Manufacturers Fully Automatic Medical Hair Removal Laser Product Location Distribution
  - 3.4.2 Players Fully Automatic Medical Hair Removal Laser Products Offered
- 3.5 Market Concentration Rate Analysis
  - 3.5.1 Competition Landscape Analysis
  - 3.5.2 Concentration Ratio (CR3, CR5 and CR10) & (2018-2023)
- 3.6 New Products and Potential Entrants
- 3.7 Mergers & Acquisitions, Expansion

# 4 WORLD HISTORIC REVIEW FOR FULLY AUTOMATIC MEDICAL HAIR REMOVAL LASER BY GEOGRAPHIC REGION

- 4.1 World Historic Fully Automatic Medical Hair Removal Laser Market Size by Geographic Region (2018-2023)
- 4.1.1 Global Fully Automatic Medical Hair Removal Laser Annual Sales by Geographic Region (2018-2023)
- 4.1.2 Global Fully Automatic Medical Hair Removal Laser Annual Revenue by Geographic Region (2018-2023)
- 4.2 World Historic Fully Automatic Medical Hair Removal Laser Market Size by



#### Country/Region (2018-2023)

- 4.2.1 Global Fully Automatic Medical Hair Removal Laser Annual Sales by Country/Region (2018-2023)
- 4.2.2 Global Fully Automatic Medical Hair Removal Laser Annual Revenue by Country/Region (2018-2023)
- 4.3 Americas Fully Automatic Medical Hair Removal Laser Sales Growth
- 4.4 APAC Fully Automatic Medical Hair Removal Laser Sales Growth
- 4.5 Europe Fully Automatic Medical Hair Removal Laser Sales Growth
- 4.6 Middle East & Africa Fully Automatic Medical Hair Removal Laser Sales Growth

#### **5 AMERICAS**

- 5.1 Americas Fully Automatic Medical Hair Removal Laser Sales by Country
- 5.1.1 Americas Fully Automatic Medical Hair Removal Laser Sales by Country (2018-2023)
- 5.1.2 Americas Fully Automatic Medical Hair Removal Laser Revenue by Country (2018-2023)
- 5.2 Americas Fully Automatic Medical Hair Removal Laser Sales by Type
- 5.3 Americas Fully Automatic Medical Hair Removal Laser Sales by Application
- 5.4 United States
- 5.5 Canada
- 5.6 Mexico
- 5.7 Brazil

#### 6 APAC

- 6.1 APAC Fully Automatic Medical Hair Removal Laser Sales by Region
- 6.1.1 APAC Fully Automatic Medical Hair Removal Laser Sales by Region (2018-2023)
- 6.1.2 APAC Fully Automatic Medical Hair Removal Laser Revenue by Region (2018-2023)
- 6.2 APAC Fully Automatic Medical Hair Removal Laser Sales by Type
- 6.3 APAC Fully Automatic Medical Hair Removal Laser Sales by Application
- 6.4 China
- 6.5 Japan
- 6.6 South Korea
- 6.7 Southeast Asia
- 6.8 India
- 6.9 Australia



#### 6.10 China Taiwan

#### **7 EUROPE**

- 7.1 Europe Fully Automatic Medical Hair Removal Laser by Country
- 7.1.1 Europe Fully Automatic Medical Hair Removal Laser Sales by Country (2018-2023)
- 7.1.2 Europe Fully Automatic Medical Hair Removal Laser Revenue by Country (2018-2023)
- 7.2 Europe Fully Automatic Medical Hair Removal Laser Sales by Type
- 7.3 Europe Fully Automatic Medical Hair Removal Laser Sales by Application
- 7.4 Germany
- 7.5 France
- 7.6 UK
- 7.7 Italy
- 7.8 Russia

#### **8 MIDDLE EAST & AFRICA**

- 8.1 Middle East & Africa Fully Automatic Medical Hair Removal Laser by Country
- 8.1.1 Middle East & Africa Fully Automatic Medical Hair Removal Laser Sales by Country (2018-2023)
- 8.1.2 Middle East & Africa Fully Automatic Medical Hair Removal Laser Revenue by Country (2018-2023)
- 8.2 Middle East & Africa Fully Automatic Medical Hair Removal Laser Sales by Type
- 8.3 Middle East & Africa Fully Automatic Medical Hair Removal Laser Sales by Application
- 8.4 Egypt
- 8.5 South Africa
- 8.6 Israel
- 8.7 Turkey
- 8.8 GCC Countries

#### 9 MARKET DRIVERS, CHALLENGES AND TRENDS

- 9.1 Market Drivers & Growth Opportunities
- 9.2 Market Challenges & Risks
- 9.3 Industry Trends



#### 10 MANUFACTURING COST STRUCTURE ANALYSIS

- 10.1 Raw Material and Suppliers
- 10.2 Manufacturing Cost Structure Analysis of Fully Automatic Medical Hair Removal Laser
- 10.3 Manufacturing Process Analysis of Fully Automatic Medical Hair Removal Laser
- 10.4 Industry Chain Structure of Fully Automatic Medical Hair Removal Laser

#### 11 MARKETING, DISTRIBUTORS AND CUSTOMER

- 11.1 Sales Channel
  - 11.1.1 Direct Channels
- 11.1.2 Indirect Channels
- 11.2 Fully Automatic Medical Hair Removal Laser Distributors
- 11.3 Fully Automatic Medical Hair Removal Laser Customer

# 12 WORLD FORECAST REVIEW FOR FULLY AUTOMATIC MEDICAL HAIR REMOVAL LASER BY GEOGRAPHIC REGION

- 12.1 Global Fully Automatic Medical Hair Removal Laser Market Size Forecast by Region
- 12.1.1 Global Fully Automatic Medical Hair Removal Laser Forecast by Region (2024-2029)
- 12.1.2 Global Fully Automatic Medical Hair Removal Laser Annual Revenue Forecast by Region (2024-2029)
- 12.2 Americas Forecast by Country
- 12.3 APAC Forecast by Region
- 12.4 Europe Forecast by Country
- 12.5 Middle East & Africa Forecast by Country
- 12.6 Global Fully Automatic Medical Hair Removal Laser Forecast by Type
- 12.7 Global Fully Automatic Medical Hair Removal Laser Forecast by Application

#### 13 KEY PLAYERS ANALYSIS

- 13.1 WON Technology
  - 13.1.1 WON Technology Company Information
- 13.1.2 WON Technology Fully Automatic Medical Hair Removal Laser Product Portfolios and Specifications
  - 13.1.3 WON Technology Fully Automatic Medical Hair Removal Laser Sales,



- Revenue, Price and Gross Margin (2018-2023)
  - 13.1.4 WON Technology Main Business Overview
  - 13.1.5 WON Technology Latest Developments
- 13.2 Active Optical Systems
  - 13.2.1 Active Optical Systems Company Information
- 13.2.2 Active Optical Systems Fully Automatic Medical Hair Removal Laser Product Portfolios and Specifications
- 13.2.3 Active Optical Systems Fully Automatic Medical Hair Removal Laser Sales, Revenue, Price and Gross Margin (2018-2023)
  - 13.2.4 Active Optical Systems Main Business Overview
  - 13.2.5 Active Optical Systems Latest Developments
- 13.3 Cooltouch
  - 13.3.1 Cooltouch Company Information
- 13.3.2 Cooltouch Fully Automatic Medical Hair Removal Laser Product Portfolios and Specifications
- 13.3.3 Cooltouch Fully Automatic Medical Hair Removal Laser Sales, Revenue, Price and Gross Margin (2018-2023)
  - 13.3.4 Cooltouch Main Business Overview
  - 13.3.5 Cooltouch Latest Developments
- 13.4 Wavemed
  - 13.4.1 Wavemed Company Information
- 13.4.2 Wavemed Fully Automatic Medical Hair Removal Laser Product Portfolios and Specifications
- 13.4.3 Wavemed Fully Automatic Medical Hair Removal Laser Sales, Revenue, Price and Gross Margin (2018-2023)
  - 13.4.4 Wavemed Main Business Overview
  - 13.4.5 Wavemed Latest Developments
- 13.5 Alma Lasers
  - 13.5.1 Alma Lasers Company Information
- 13.5.2 Alma Lasers Fully Automatic Medical Hair Removal Laser Product Portfolios and Specifications
- 13.5.3 Alma Lasers Fully Automatic Medical Hair Removal Laser Sales, Revenue, Price and Gross Margin (2018-2023)
  - 13.5.4 Alma Lasers Main Business Overview
  - 13.5.5 Alma Lasers Latest Developments
- 13.6 General Project
  - 13.6.1 General Project Company Information
- 13.6.2 General Project Fully Automatic Medical Hair Removal Laser Product Portfolios and Specifications



- 13.6.3 General Project Fully Automatic Medical Hair Removal Laser Sales, Revenue, Price and Gross Margin (2018-2023)
  - 13.6.4 General Project Main Business Overview
  - 13.6.5 General Project Latest Developments
- 13.7 Asclepion Laser Technologies
  - 13.7.1 Asclepion Laser Technologies Company Information
- 13.7.2 Asclepion Laser Technologies Fully Automatic Medical Hair Removal Laser Product Portfolios and Specifications
- 13.7.3 Asclepion Laser Technologies Fully Automatic Medical Hair Removal Laser Sales, Revenue, Price and Gross Margin (2018-2023)
  - 13.7.4 Asclepion Laser Technologies Main Business Overview
  - 13.7.5 Asclepion Laser Technologies Latest Developments
- 13.8 Astiland
  - 13.8.1 Astiland Company Information
- 13.8.2 Astiland Fully Automatic Medical Hair Removal Laser Product Portfolios and Specifications
- 13.8.3 Astiland Fully Automatic Medical Hair Removal Laser Sales, Revenue, Price and Gross Margin (2018-2023)
  - 13.8.4 Astiland Main Business Overview
  - 13.8.5 Astiland Latest Developments
- 13.9 Fotona
  - 13.9.1 Fotona Company Information
- 13.9.2 Fotona Fully Automatic Medical Hair Removal Laser Product Portfolios and Specifications
- 13.9.3 Fotona Fully Automatic Medical Hair Removal Laser Sales, Revenue, Price and Gross Margin (2018-2023)
  - 13.9.4 Fotona Main Business Overview
  - 13.9.5 Fotona Latest Developments
- 13.10 Anastasis Infibilitis Tecnology
  - 13.10.1 Anastasis Infibilitis Tecnology Company Information
- 13.10.2 Anastasis Infibilitis Tecnology Fully Automatic Medical Hair Removal Laser Product Portfolios and Specifications
- 13.10.3 Anastasis Infibilitis Tecnology Fully Automatic Medical Hair Removal Laser Sales, Revenue, Price and Gross Margin (2018-2023)
  - 13.10.4 Anastasis Infibilitis Tecnology Main Business Overview
  - 13.10.5 Anastasis Infibilitis Tecnology Latest Developments
- 13.11 Fisioline
- 13.11.1 Fisioline Company Information
- 13.11.2 Fisioline Fully Automatic Medical Hair Removal Laser Product Portfolios and



#### **Specifications**

- 13.11.3 Fisioline Fully Automatic Medical Hair Removal Laser Sales, Revenue, Price and Gross Margin (2018-2023)
  - 13.11.4 Fisioline Main Business Overview
  - 13.11.5 Fisioline Latest Developments
- 13.12 AMT Engineering
  - 13.12.1 AMT Engineering Company Information
- 13.12.2 AMT Engineering Fully Automatic Medical Hair Removal Laser Product Portfolios and Specifications
- 13.12.3 AMT Engineering Fully Automatic Medical Hair Removal Laser Sales,

Revenue, Price and Gross Margin (2018-2023)

- 13.12.4 AMT Engineering Main Business Overview
- 13.12.5 AMT Engineering Latest Developments
- 13.13 Biotec Italia
  - 13.13.1 Biotec Italia Company Information
- 13.13.2 Biotec Italia Fully Automatic Medical Hair Removal Laser Product Portfolios and Specifications
- 13.13.3 Biotec Italia Fully Automatic Medical Hair Removal Laser Sales, Revenue, Price and Gross Margin (2018-2023)
  - 13.13.4 Biotec Italia Main Business Overview
  - 13.13.5 Biotec Italia Latest Developments
- 13.14 LINLINE Medical Systems
  - 13.14.1 LINLINE Medical Systems Company Information
- 13.14.2 LINLINE Medical Systems Fully Automatic Medical Hair Removal Laser

**Product Portfolios and Specifications** 

- 13.14.3 LINLINE Medical Systems Fully Automatic Medical Hair Removal Laser Sales, Revenue, Price and Gross Margin (2018-2023)
- 13.14.4 LINLINE Medical Systems Main Business Overview
- 13.14.5 LINLINE Medical Systems Latest Developments
- 13.15 BISON Medical
  - 13.15.1 BISON Medical Company Information
- 13.15.2 BISON Medical Fully Automatic Medical Hair Removal Laser Product

Portfolios and Specifications

- 13.15.3 BISON Medical Fully Automatic Medical Hair Removal Laser Sales, Revenue,
- Price and Gross Margin (2018-2023)
  - 13.15.4 BISON Medical Main Business Overview
  - 13.15.5 BISON Medical Latest Developments
- 13.16 MANTIS S.R.L
- 13.16.1 MANTIS S.R.L Company Information



- 13.16.2 MANTIS S.R.L Fully Automatic Medical Hair Removal Laser Product Portfolios and Specifications
- 13.16.3 MANTIS S.R.L Fully Automatic Medical Hair Removal Laser Sales, Revenue, Price and Gross Margin (2018-2023)
  - 13.16.4 MANTIS S.R.L Main Business Overview
  - 13.16.5 MANTIS S.R.L Latest Developments
- 13.17 Bluecore Company
  - 13.17.1 Bluecore Company Company Information
- 13.17.2 Bluecore Company Fully Automatic Medical Hair Removal Laser Product Portfolios and Specifications
- 13.17.3 Bluecore Company Fully Automatic Medical Hair Removal Laser Sales,

Revenue, Price and Gross Margin (2018-2023)

- 13.17.4 Bluecore Company Main Business Overview
- 13.17.5 Bluecore Company Latest Developments
- 13.18 Light Age
  - 13.18.1 Light Age Company Information
- 13.18.2 Light Age Fully Automatic Medical Hair Removal Laser Product Portfolios and Specifications
- 13.18.3 Light Age Fully Automatic Medical Hair Removal Laser Sales, Revenue, Price and Gross Margin (2018-2023)
  - 13.18.4 Light Age Main Business Overview
  - 13.18.5 Light Age Latest Developments
- 13.19 Candela Medical
  - 13.19.1 Candela Medical Company Information
- 13.19.2 Candela Medical Fully Automatic Medical Hair Removal Laser Product Portfolios and Specifications
  - 13.19.3 Candela Medical Fully Automatic Medical Hair Removal Laser Sales,

Revenue, Price and Gross Margin (2018-2023)

- 13.19.4 Candela Medical Main Business Overview
- 13.19.5 Candela Medical Latest Developments
- 13.20 Milesman
  - 13.20.1 Milesman Company Information
- 13.20.2 Milesman Fully Automatic Medical Hair Removal Laser Product Portfolios and Specifications
- 13.20.3 Milesman Fully Automatic Medical Hair Removal Laser Sales, Revenue, Price and Gross Margin (2018-2023)
  - 13.20.4 Milesman Main Business Overview
  - 13.20.5 Milesman Latest Developments
- 13.21 Lynton



- 13.21.1 Lynton Company Information
- 13.21.2 Lynton Fully Automatic Medical Hair Removal Laser Product Portfolios and Specifications
- 13.21.3 Lynton Fully Automatic Medical Hair Removal Laser Sales, Revenue, Price and Gross Margin (2018-2023)
  - 13.21.4 Lynton Main Business Overview
  - 13.21.5 Lynton Latest Developments
- 13.22 Leaflife Technology
  - 13.22.1 Leaflife Technology Company Information
- 13.22.2 Leaflife Technology Fully Automatic Medical Hair Removal Laser Product Portfolios and Specifications
- 13.22.3 Leaflife Technology Fully Automatic Medical Hair Removal Laser Sales,
- Revenue, Price and Gross Margin (2018-2023)
- 13.22.4 Leaflife Technology Main Business Overview
- 13.22.5 Leaflife Technology Latest Developments
- 13.23 Korea Meditech
  - 13.23.1 Korea Meditech Company Information
- 13.23.2 Korea Meditech Fully Automatic Medical Hair Removal Laser Product
- Portfolios and Specifications
- 13.23.3 Korea Meditech Fully Automatic Medical Hair Removal Laser Sales, Revenue, Price and Gross Margin (2018-2023)
  - 13.23.4 Korea Meditech Main Business Overview
  - 13.23.5 Korea Meditech Latest Developments
- 13.24 ITS Group
  - 13.24.1 ITS Group Company Information
- 13.24.2 ITS Group Fully Automatic Medical Hair Removal Laser Product Portfolios and Specifications
- 13.24.3 ITS Group Fully Automatic Medical Hair Removal Laser Sales, Revenue, Price and Gross Margin (2018-2023)
  - 13.24.4 ITS Group Main Business Overview
  - 13.24.5 ITS Group Latest Developments
- 13.25 Hyper Photonics
  - 13.25.1 Hyper Photonics Company Information
- 13.25.2 Hyper Photonics Fully Automatic Medical Hair Removal Laser Product Portfolios and Specifications
  - 13.25.3 Hyper Photonics Fully Automatic Medical Hair Removal Laser Sales,
- Revenue, Price and Gross Margin (2018-2023)
  - 13.25.4 Hyper Photonics Main Business Overview
  - 13.25.5 Hyper Photonics Latest Developments



13.26 Elits Group

13.26.1 Elits Group Company Information

13.26.2 Elits Group Fully Automatic Medical Hair Removal Laser Product Portfolios and Specifications

13.26.3 Elits Group Fully Automatic Medical Hair Removal Laser Sales, Revenue, Price and Gross Margin (2018-2023)

13.26.4 Elits Group Main Business Overview

13.26.5 Elits Group Latest Developments

13.27 Eclipse Aesthetics

13.27.1 Eclipse Aesthetics Company Information

13.27.2 Eclipse Aesthetics Fully Automatic Medical Hair Removal Laser Product Portfolios and Specifications

13.27.3 Eclipse Aesthetics Fully Automatic Medical Hair Removal Laser Sales,

Revenue, Price and Gross Margin (2018-2023)

13.27.4 Eclipse Aesthetics Main Business Overview

13.27.5 Eclipse Aesthetics Latest Developments

13.28 Deka

13.28.1 Deka Company Information

13.28.2 Deka Fully Automatic Medical Hair Removal Laser Product Portfolios and Specifications

13.28.3 Deka Fully Automatic Medical Hair Removal Laser Sales, Revenue, Price and Gross Margin (2018-2023)

13.28.4 Deka Main Business Overview

13.28.5 Deka Latest Developments

13.29 DDC Technologies

13.29.1 DDC Technologies Company Information

13.29.2 DDC Technologies Fully Automatic Medical Hair Removal Laser Product Portfolios and Specifications

13.29.3 DDC Technologies Fully Automatic Medical Hair Removal Laser Sales,

Revenue, Price and Gross Margin (2018-2023)

13.29.4 DDC Technologies Main Business Overview

13.29.5 DDC Technologies Latest Developments

13.30 Creative Ilooda

13.30.1 Creative Ilooda Company Information

13.30.2 Creative Ilooda Fully Automatic Medical Hair Removal Laser Product

Portfolios and Specifications

13.30.3 Creative Ilooda Fully Automatic Medical Hair Removal Laser Sales, Revenue,

Price and Gross Margin (2018-2023)

13.30.4 Creative Ilooda Main Business Overview



13.30.5 Creative Ilooda Latest Developments

#### 14 RESEARCH FINDINGS AND CONCLUSION



#### **List Of Tables**

#### LIST OF TABLES

Table 1. Fully Automatic Medical Hair Removal Laser Annual Sales CAGR by Geographic Region (2018, 2022 & 2029) & (\$ millions)

Table 2. Fully Automatic Medical Hair Removal Laser Annual Sales CAGR by Country/Region (2018, 2022 & 2029) & (\$ millions)

Table 3. Major Players of Fixed

Table 4. Major Players of Mobile

Table 5. Global Fully Automatic Medical Hair Removal Laser Sales by Type (2018-2023) & (K Units)

Table 6. Global Fully Automatic Medical Hair Removal Laser Sales Market Share by Type (2018-2023)

Table 7. Global Fully Automatic Medical Hair Removal Laser Revenue by Type (2018-2023) & (\$ million)

Table 8. Global Fully Automatic Medical Hair Removal Laser Revenue Market Share by Type (2018-2023)

Table 9. Global Fully Automatic Medical Hair Removal Laser Sale Price by Type (2018-2023) & (US\$/Unit)

Table 10. Global Fully Automatic Medical Hair Removal Laser Sales by Application (2018-2023) & (K Units)

Table 11. Global Fully Automatic Medical Hair Removal Laser Sales Market Share by Application (2018-2023)

Table 12. Global Fully Automatic Medical Hair Removal Laser Revenue by Application (2018-2023)

Table 13. Global Fully Automatic Medical Hair Removal Laser Revenue Market Share by Application (2018-2023)

Table 14. Global Fully Automatic Medical Hair Removal Laser Sale Price by Application (2018-2023) & (US\$/Unit)

Table 15. Global Fully Automatic Medical Hair Removal Laser Sales by Company (2018-2023) & (K Units)

Table 16. Global Fully Automatic Medical Hair Removal Laser Sales Market Share by Company (2018-2023)

Table 17. Global Fully Automatic Medical Hair Removal Laser Revenue by Company (2018-2023) (\$ Millions)

Table 18. Global Fully Automatic Medical Hair Removal Laser Revenue Market Share by Company (2018-2023)

Table 19. Global Fully Automatic Medical Hair Removal Laser Sale Price by Company



(2018-2023) & (US\$/Unit)

Table 20. Key Manufacturers Fully Automatic Medical Hair Removal Laser Producing Area Distribution and Sales Area

Table 21. Players Fully Automatic Medical Hair Removal Laser Products Offered

Table 22. Fully Automatic Medical Hair Removal Laser Concentration Ratio (CR3, CR5 and CR10) & (2018-2023)

Table 23. New Products and Potential Entrants

Table 24. Mergers & Acquisitions, Expansion

Table 25. Global Fully Automatic Medical Hair Removal Laser Sales by Geographic Region (2018-2023) & (K Units)

Table 26. Global Fully Automatic Medical Hair Removal Laser Sales Market Share Geographic Region (2018-2023)

Table 27. Global Fully Automatic Medical Hair Removal Laser Revenue by Geographic Region (2018-2023) & (\$ millions)

Table 28. Global Fully Automatic Medical Hair Removal Laser Revenue Market Share by Geographic Region (2018-2023)

Table 29. Global Fully Automatic Medical Hair Removal Laser Sales by Country/Region (2018-2023) & (K Units)

Table 30. Global Fully Automatic Medical Hair Removal Laser Sales Market Share by Country/Region (2018-2023)

Table 31. Global Fully Automatic Medical Hair Removal Laser Revenue by Country/Region (2018-2023) & (\$ millions)

Table 32. Global Fully Automatic Medical Hair Removal Laser Revenue Market Share by Country/Region (2018-2023)

Table 33. Americas Fully Automatic Medical Hair Removal Laser Sales by Country (2018-2023) & (K Units)

Table 34. Americas Fully Automatic Medical Hair Removal Laser Sales Market Share by Country (2018-2023)

Table 35. Americas Fully Automatic Medical Hair Removal Laser Revenue by Country (2018-2023) & (\$ Millions)

Table 36. Americas Fully Automatic Medical Hair Removal Laser Revenue Market Share by Country (2018-2023)

Table 37. Americas Fully Automatic Medical Hair Removal Laser Sales by Type (2018-2023) & (K Units)

Table 38. Americas Fully Automatic Medical Hair Removal Laser Sales by Application (2018-2023) & (K Units)

Table 39. APAC Fully Automatic Medical Hair Removal Laser Sales by Region (2018-2023) & (K Units)

Table 40. APAC Fully Automatic Medical Hair Removal Laser Sales Market Share by



Region (2018-2023)

Table 41. APAC Fully Automatic Medical Hair Removal Laser Revenue by Region (2018-2023) & (\$ Millions)

Table 42. APAC Fully Automatic Medical Hair Removal Laser Revenue Market Share by Region (2018-2023)

Table 43. APAC Fully Automatic Medical Hair Removal Laser Sales by Type (2018-2023) & (K Units)

Table 44. APAC Fully Automatic Medical Hair Removal Laser Sales by Application (2018-2023) & (K Units)

Table 45. Europe Fully Automatic Medical Hair Removal Laser Sales by Country (2018-2023) & (K Units)

Table 46. Europe Fully Automatic Medical Hair Removal Laser Sales Market Share by Country (2018-2023)

Table 47. Europe Fully Automatic Medical Hair Removal Laser Revenue by Country (2018-2023) & (\$ Millions)

Table 48. Europe Fully Automatic Medical Hair Removal Laser Revenue Market Share by Country (2018-2023)

Table 49. Europe Fully Automatic Medical Hair Removal Laser Sales by Type (2018-2023) & (K Units)

Table 50. Europe Fully Automatic Medical Hair Removal Laser Sales by Application (2018-2023) & (K Units)

Table 51. Middle East & Africa Fully Automatic Medical Hair Removal Laser Sales by Country (2018-2023) & (K Units)

Table 52. Middle East & Africa Fully Automatic Medical Hair Removal Laser Sales Market Share by Country (2018-2023)

Table 53. Middle East & Africa Fully Automatic Medical Hair Removal Laser Revenue by Country (2018-2023) & (\$ Millions)

Table 54. Middle East & Africa Fully Automatic Medical Hair Removal Laser Revenue Market Share by Country (2018-2023)

Table 55. Middle East & Africa Fully Automatic Medical Hair Removal Laser Sales by Type (2018-2023) & (K Units)

Table 56. Middle East & Africa Fully Automatic Medical Hair Removal Laser Sales by Application (2018-2023) & (K Units)

Table 57. Key Market Drivers & Growth Opportunities of Fully Automatic Medical Hair Removal Laser

Table 58. Key Market Challenges & Risks of Fully Automatic Medical Hair Removal Laser

Table 59. Key Industry Trends of Fully Automatic Medical Hair Removal Laser

Table 60. Fully Automatic Medical Hair Removal Laser Raw Material



- Table 61. Key Suppliers of Raw Materials
- Table 62. Fully Automatic Medical Hair Removal Laser Distributors List
- Table 63. Fully Automatic Medical Hair Removal Laser Customer List
- Table 64. Global Fully Automatic Medical Hair Removal Laser Sales Forecast by Region (2024-2029) & (K Units)
- Table 65. Global Fully Automatic Medical Hair Removal Laser Revenue Forecast by Region (2024-2029) & (\$ millions)
- Table 66. Americas Fully Automatic Medical Hair Removal Laser Sales Forecast by Country (2024-2029) & (K Units)
- Table 67. Americas Fully Automatic Medical Hair Removal Laser Revenue Forecast by Country (2024-2029) & (\$ millions)
- Table 68. APAC Fully Automatic Medical Hair Removal Laser Sales Forecast by Region (2024-2029) & (K Units)
- Table 69. APAC Fully Automatic Medical Hair Removal Laser Revenue Forecast by Region (2024-2029) & (\$ millions)
- Table 70. Europe Fully Automatic Medical Hair Removal Laser Sales Forecast by Country (2024-2029) & (K Units)
- Table 71. Europe Fully Automatic Medical Hair Removal Laser Revenue Forecast by Country (2024-2029) & (\$ millions)
- Table 72. Middle East & Africa Fully Automatic Medical Hair Removal Laser Sales Forecast by Country (2024-2029) & (K Units)
- Table 73. Middle East & Africa Fully Automatic Medical Hair Removal Laser Revenue Forecast by Country (2024-2029) & (\$ millions)
- Table 74. Global Fully Automatic Medical Hair Removal Laser Sales Forecast by Type (2024-2029) & (K Units)
- Table 75. Global Fully Automatic Medical Hair Removal Laser Revenue Forecast by Type (2024-2029) & (\$ Millions)
- Table 76. Global Fully Automatic Medical Hair Removal Laser Sales Forecast by Application (2024-2029) & (K Units)
- Table 77. Global Fully Automatic Medical Hair Removal Laser Revenue Forecast by Application (2024-2029) & (\$ Millions)
- Table 78. WON Technology Basic Information, Fully Automatic Medical Hair Removal Laser Manufacturing Base, Sales Area and Its Competitors
- Table 79. WON Technology Fully Automatic Medical Hair Removal Laser Product Portfolios and Specifications
- Table 80. WON Technology Fully Automatic Medical Hair Removal Laser Sales (K Units), Revenue (\$ Million), Price (US\$/Unit) and Gross Margin (2018-2023)
- Table 81. WON Technology Main Business
- Table 82. WON Technology Latest Developments



Table 83. Active Optical Systems Basic Information, Fully Automatic Medical Hair Removal Laser Manufacturing Base, Sales Area and Its Competitors

Table 84. Active Optical Systems Fully Automatic Medical Hair Removal Laser Product Portfolios and Specifications

Table 85. Active Optical Systems Fully Automatic Medical Hair Removal Laser Sales (K Units), Revenue (\$ Million), Price (US\$/Unit) and Gross Margin (2018-2023)

Table 86. Active Optical Systems Main Business

Table 87. Active Optical Systems Latest Developments

Table 88. Cooltouch Basic Information, Fully Automatic Medical Hair Removal Laser Manufacturing Base, Sales Area and Its Competitors

Table 89. Cooltouch Fully Automatic Medical Hair Removal Laser Product Portfolios and Specifications

Table 90. Cooltouch Fully Automatic Medical Hair Removal Laser Sales (K Units),

Revenue (\$ Million), Price (US\$/Unit) and Gross Margin (2018-2023)

Table 91. Cooltouch Main Business

Table 92. Cooltouch Latest Developments

Table 93. Wavemed Basic Information, Fully Automatic Medical Hair Removal Laser Manufacturing Base, Sales Area and Its Competitors

Table 94. Wavemed Fully Automatic Medical Hair Removal Laser Product Portfolios and Specifications

Table 95. Wavemed Fully Automatic Medical Hair Removal Laser Sales (K Units),

Revenue (\$ Million), Price (US\$/Unit) and Gross Margin (2018-2023)

Table 96. Wavemed Main Business

Table 97. Wavemed Latest Developments

Table 98. Alma Lasers Basic Information, Fully Automatic Medical Hair Removal Laser Manufacturing Base, Sales Area and Its Competitors

Table 99. Alma Lasers Fully Automatic Medical Hair Removal Laser Product Portfolios and Specifications

Table 100. Alma Lasers Fully Automatic Medical Hair Removal Laser Sales (K Units), Revenue (\$ Million), Price (US\$/Unit) and Gross Margin (2018-2023)

Table 101. Alma Lasers Main Business

Table 102. Alma Lasers Latest Developments

Table 103. General Project Basic Information, Fully Automatic Medical Hair Removal Laser Manufacturing Base, Sales Area and Its Competitors

Table 104. General Project Fully Automatic Medical Hair Removal Laser Product Portfolios and Specifications

Table 105. General Project Fully Automatic Medical Hair Removal Laser Sales (K Units), Revenue (\$ Million), Price (US\$/Unit) and Gross Margin (2018-2023)

Table 106. General Project Main Business



Table 107. General Project Latest Developments

Table 108. Asclepion Laser Technologies Basic Information, Fully Automatic Medical Hair Removal Laser Manufacturing Base, Sales Area and Its Competitors

Table 109. Asclepion Laser Technologies Fully Automatic Medical Hair Removal Laser Product Portfolios and Specifications

Table 110. Asclepion Laser Technologies Fully Automatic Medical Hair Removal Laser

Sales (K Units), Revenue (\$ Million), Price (US\$/Unit) and Gross Margin (2018-2023)

Table 111. Asclepion Laser Technologies Main Business

Table 112. Asclepion Laser Technologies Latest Developments

Table 113. Astiland Basic Information, Fully Automatic Medical Hair Removal Laser Manufacturing Base, Sales Area and Its Competitors

Table 114. Astiland Fully Automatic Medical Hair Removal Laser Product Portfolios and Specifications

Table 115. Astiland Fully Automatic Medical Hair Removal Laser Sales (K Units),

Revenue (\$ Million), Price (US\$/Unit) and Gross Margin (2018-2023)

Table 116. Astiland Main Business

Table 117. Astiland Latest Developments

Table 118. Fotona Basic Information, Fully Automatic Medical Hair Removal Laser Manufacturing Base, Sales Area and Its Competitors

Table 119. Fotona Fully Automatic Medical Hair Removal Laser Product Portfolios and Specifications

Table 120. Fotona Fully Automatic Medical Hair Removal Laser Sales (K Units),

Revenue (\$ Million), Price (US\$/Unit) and Gross Margin (2018-2023)

Table 121. Fotona Main Business

Table 122. Fotona Latest Developments

Table 123. Anastasis Infibilitis Tecnology Basic Information, Fully Automatic Medical Hair Removal Laser Manufacturing Base, Sales Area and Its Competitors

Table 124. Anastasis Infibilitis Tecnology Fully Automatic Medical Hair Removal Laser Product Portfolios and Specifications

Table 125. Anastasis Infibilitis Tecnology Fully Automatic Medical Hair Removal Laser

Sales (K Units), Revenue (\$ Million), Price (US\$/Unit) and Gross Margin (2018-2023)

Table 126. Anastasis Infibilitis Tecnology Main Business

Table 127. Anastasis Infibilitis Tecnology Latest Developments

Table 128. Fisioline Basic Information, Fully Automatic Medical Hair Removal Laser Manufacturing Base, Sales Area and Its Competitors

Table 129. Fisioline Fully Automatic Medical Hair Removal Laser Product Portfolios and Specifications

Table 130. Fisioline Fully Automatic Medical Hair Removal Laser Sales (K Units), Revenue (\$ Million), Price (US\$/Unit) and Gross Margin (2018-2023)



Table 131. Fisioline Main Business

Table 132. Fisioline Latest Developments

Table 133. AMT Engineering Basic Information, Fully Automatic Medical Hair Removal

Laser Manufacturing Base, Sales Area and Its Competitors

Table 134. AMT Engineering Fully Automatic Medical Hair Removal Laser Product Portfolios and Specifications

Table 135. AMT Engineering Fully Automatic Medical Hair Removal Laser Sales (K

Units), Revenue (\$ Million), Price (US\$/Unit) and Gross Margin (2018-2023)

Table 136. AMT Engineering Main Business

Table 137. AMT Engineering Latest Developments

Table 138. Biotec Italia Basic Information, Fully Automatic Medical Hair Removal Laser Manufacturing Base, Sales Area and Its Competitors

Table 139. Biotec Italia Fully Automatic Medical Hair Removal Laser Product Portfolios and Specifications

Table 140. Biotec Italia Fully Automatic Medical Hair Removal Laser Sales (K Units),

Revenue (\$ Million), Price (US\$/Unit) and Gross Margin (2018-2023)

Table 141. Biotec Italia Main Business

Table 142. Biotec Italia Latest Developments

Table 143. LINLINE Medical Systems Basic Information, Fully Automatic Medical Hair

Removal Laser Manufacturing Base, Sales Area and Its Competitors

Table 144. LINLINE Medical Systems Fully Automatic Medical Hair Removal Laser Product Portfolios and Specifications

Table 145. LINLINE Medical Systems Fully Automatic Medical Hair Removal Laser

Sales (K Units), Revenue (\$ Million), Price (US\$/Unit) and Gross Margin (2018-2023)

Table 146. LINLINE Medical Systems Main Business

Table 147. LINLINE Medical Systems Latest Developments

Table 148. BISON Medical Basic Information, Fully Automatic Medical Hair Removal

Laser Manufacturing Base, Sales Area and Its Competitors

Table 149. BISON Medical Fully Automatic Medical Hair Removal Laser Product Portfolios and Specifications

Table 150. BISON Medical Fully Automatic Medical Hair Removal Laser Sales (K

Units), Revenue (\$ Million), Price (US\$/Unit) and Gross Margin (2018-2023)

Table 151. BISON Medical Main Business

Table 152. BISON Medical Latest Developments

Table 153. MANTIS S.R.L Basic Information, Fully Automatic Medical Hair Removal

Laser Manufacturing Base, Sales Area and Its Competitors

Table 154. MANTIS S.R.L Fully Automatic Medical Hair Removal Laser Product Portfolios and Specifications

Table 155. MANTIS S.R.L Fully Automatic Medical Hair Removal Laser Sales (K Units),



Revenue (\$ Million), Price (US\$/Unit) and Gross Margin (2018-2023)

Table 156. MANTIS S.R.L Main Business

Table 157. MANTIS S.R.L Latest Developments

Table 158. Bluecore Company Basic Information, Fully Automatic Medical Hair Removal Laser Manufacturing Base, Sales Area and Its Competitors

Table 159. Bluecore Company Fully Automatic Medical Hair Removal Laser Product Portfolios and Specifications

Table 160. Bluecore Company Fully Automatic Medical Hair Removal Laser Sales (K Units), Revenue (\$ Million), Price (US\$/Unit) and Gross Margin (2018-2023)

Table 161. Bluecore Company Main Business

Table 162. Bluecore Company Latest Developments

Table 163. Light Age Basic Information, Fully Automatic Medical Hair Removal Laser Manufacturing Base, Sales Area and Its Competitors

Table 164. Light Age Fully Automatic Medical Hair Removal Laser Product Portfolios and Specifications

Table 165. Light Age Fully Automatic Medical Hair Removal Laser Sales (K Units),

Revenue (\$ Million), Price (US\$/Unit) and Gross Margin (2018-2023)

Table 166. Light Age Main Business

Table 167. Light Age Latest Developments

Table 168. Candela Medical Basic Information, Fully Automatic Medical Hair Removal Laser Manufacturing Base, Sales Area and Its Competitors

Table 169. Candela Medical Fully Automatic Medical Hair Removal Laser Product Portfolios and Specifications

Table 170. Candela Medical Fully Automatic Medical Hair Removal Laser Sales (K Units), Revenue (\$ Million), Price (US\$/Unit) and Gross Margin (2018-2023)

Table 171. Candela Medical Main Business

Table 172. Candela Medical Latest Developments

Table 173. Milesman Basic Information, Fully Automatic Medical Hair Removal Laser Manufacturing Base, Sales Area and Its Competitors

Table 174. Milesman Fully Automatic Medical Hair Removal Laser Product Portfolios and Specifications

Table 175. Milesman Fully Automatic Medical Hair Removal Laser Sales (K Units),

Revenue (\$ Million), Price (US\$/Unit) and Gross Margin (2018-2023)

Table 176. Milesman Main Business

Table 177. Milesman Latest Developments

Table 178. Lynton Basic Information, Fully Automatic Medical Hair Removal Laser Manufacturing Base, Sales Area and Its Competitors

Table 179. Lynton Fully Automatic Medical Hair Removal Laser Product Portfolios and Specifications



Table 180. Lynton Fully Automatic Medical Hair Removal Laser Sales (K Units),

Revenue (\$ Million), Price (US\$/Unit) and Gross Margin (2018-2023)

Table 181. Lynton Main Business

Table 182. Lynton Latest Developments

Table 183. Leaflife Technology Basic Information, Fully Automatic Medical Hair

Removal Laser Manufacturing Base, Sales Area and Its Competitors

Table 184. Leaflife Technology Fully Automatic Medical Hair Removal Laser Product Portfolios and Specifications

Table 185. Leaflife Technology Fully Automatic Medical Hair Removal Laser Sales (K

Units), Revenue (\$ Million), Price (US\$/Unit) and Gross Margin (2018-2023)

Table 186. Leaflife Technology Main Business

Table 187. Leaflife Technology Latest Developments

Table 188. Korea Meditech Basic Information, Fully Automatic Medical Hair Removal

Laser Manufacturing Base, Sales Area and Its Competitors

Table 189. Korea Meditech Fully Automatic Medical Hair Removal Laser Product

Portfolios and Specifications

Table 190. Korea Meditech Fully Automatic Medical Hair Removal Laser Sales (K

Units), Revenue (\$ Million), Price (US\$/Unit) and Gross Margin (2018-2023)

Table 191. Korea Meditech Main Business

Table 192. Korea Meditech Latest Developments

Table 193. ITS Group Basic Information, Fully Automatic Medical Hair Removal Laser Manufacturing Base, Sales Area and Its Competitors

Table 194. ITS Group Fully Automatic Medical Hair Removal Laser Product Portfolios and Specifications

Table 195. ITS Group Fully Automatic Medical Hair Removal Laser Sales (K Units),

Revenue (\$ Million), Price (US\$/Unit) and Gross Margin (2018-2023)

Table 196. ITS Group Main Business

Table 197. ITS Group Latest Developments

Table 198. Hyper Photonics Basic Information, Fully Automatic Medical Hair Removal

Laser Manufacturing Base, Sales Area and Its Competitors

Table 199. Hyper Photonics Fully Automatic Medical Hair Removal Laser Product

Portfolios and Specifications

Table 200. Hyper Photonics Fully Automatic Medical Hair Removal Laser Sales (K

Units), Revenue (\$ Million), Price (US\$/Unit) and Gross Margin (2018-2023)

Table 201. Hyper Photonics Main Business

Table 202. Hyper Photonics Latest Developments

Table 203. Elits Group Basic Information, Fully Automatic Medical Hair Removal Laser

Manufacturing Base, Sales Area and Its Competitors

Table 204. Elits Group Fully Automatic Medical Hair Removal Laser Product Portfolios



and Specifications

Table 205. Elits Group Fully Automatic Medical Hair Removal Laser Sales (K Units),

Revenue (\$ Million), Price (US\$/Unit) and Gross Margin (2018-2023)

Table 206. Elits Group Main Business

Table 207. Elits Group Latest Developments

Table 208. Eclipse Aesthetics Basic Information, Fully Automatic Medical Hair Removal

Laser Manufacturing Base, Sales Area and Its Competitors

Table 209. Eclipse Aesthetics Fully Automatic Medical Hair Removal Laser Product

Portfolios and Specifications

Table 210. Eclipse Aesthetics Fully Automatic Medical Hair Removal Laser Sales (K

Units), Revenue (\$ Million), Price (US\$/Unit) and Gross Margin (2018-2023)

Table 211. Eclipse Aesthetics Main Business

Table 212. Eclipse Aesthetics Latest Developments

Table 213. Deka Basic Information, Fully Automatic Medical Hair Removal Laser

Manufacturing Base, Sales Area and Its Competitors

Table 214. Deka Fully Automatic Medical Hair Removal Laser Product Portfolios and

Specifications

Table 215. Deka Fully Automatic Medical Hair Removal Laser Sales (K Units), Revenue

(\$ Million), Price (US\$/Unit) and Gross Margin (2018-2023)

Table 216. Deka Main Business

Table 217. Deka Latest Developments

Table 218. DDC Technologies Basic Information, Fully Automatic Medical Hair Removal

Laser Manufacturing Base, Sales Area and Its Competitors

Table 219. DDC Technologies Fully Automatic Medical Hair Removal Laser Product

Portfolios and Specifications

Table 220. DDC Technologies Fully Automatic Medical Hair Removal Laser Sales (K

Units), Revenue (\$ Million), Price (US\$/Unit) and Gross Margin (2018-2023)

Table 221. DDC Technologies Main Business

Table 222. DDC Technologies Latest Developments

Table 223. Creative Ilooda Basic Information, Fully Automatic Medical Hair Removal

Laser Manufacturing Base, Sales Area and Its Competitors

Table 224. Creative Ilooda Fully Automatic Medical Hair Removal Laser Product

Portfolios and Specifications

Table 225. Creative Ilooda Fully Automatic Medical Hair Removal Laser Sales (K Units),

Revenue (\$ Million), Price (US\$/Unit) and Gross Margin (2018-2023)

Table 226. Creative Ilooda Main Business

Table 227. Creative Ilooda Latest Developments



### **List Of Figures**

#### LIST OF FIGURES

- Figure 1. Picture of Fully Automatic Medical Hair Removal Laser
- Figure 2. Fully Automatic Medical Hair Removal Laser Report Years Considered
- Figure 3. Research Objectives
- Figure 4. Research Methodology
- Figure 5. Research Process and Data Source
- Figure 6. Global Fully Automatic Medical Hair Removal Laser Sales Growth Rate 2018-2029 (K Units)
- Figure 7. Global Fully Automatic Medical Hair Removal Laser Revenue Growth Rate 2018-2029 (\$ Millions)
- Figure 8. Fully Automatic Medical Hair Removal Laser Sales by Region (2018, 2022 & 2029) & (\$ Millions)
- Figure 9. Product Picture of Fixed
- Figure 10. Product Picture of Mobile
- Figure 11. Global Fully Automatic Medical Hair Removal Laser Sales Market Share by Type in 2022
- Figure 12. Global Fully Automatic Medical Hair Removal Laser Revenue Market Share by Type (2018-2023)
- Figure 13. Fully Automatic Medical Hair Removal Laser Consumed in Hospital
- Figure 14. Global Fully Automatic Medical Hair Removal Laser Market: Hospital (2018-2023) & (K Units)
- Figure 15. Fully Automatic Medical Hair Removal Laser Consumed in Beauty Salon
- Figure 16. Global Fully Automatic Medical Hair Removal Laser Market: Beauty Salon (2018-2023) & (K Units)
- Figure 17. Fully Automatic Medical Hair Removal Laser Consumed in Other
- Figure 18. Global Fully Automatic Medical Hair Removal Laser Market: Other (2018-2023) & (K Units)
- Figure 19. Global Fully Automatic Medical Hair Removal Laser Sales Market Share by Application (2022)
- Figure 20. Global Fully Automatic Medical Hair Removal Laser Revenue Market Share by Application in 2022
- Figure 21. Fully Automatic Medical Hair Removal Laser Sales Market by Company in 2022 (K Units)
- Figure 22. Global Fully Automatic Medical Hair Removal Laser Sales Market Share by Company in 2022
- Figure 23. Fully Automatic Medical Hair Removal Laser Revenue Market by Company



in 2022 (\$ Million)

Figure 24. Global Fully Automatic Medical Hair Removal Laser Revenue Market Share by Company in 2022

Figure 25. Global Fully Automatic Medical Hair Removal Laser Sales Market Share by Geographic Region (2018-2023)

Figure 26. Global Fully Automatic Medical Hair Removal Laser Revenue Market Share by Geographic Region in 2022

Figure 27. Americas Fully Automatic Medical Hair Removal Laser Sales 2018-2023 (K Units)

Figure 28. Americas Fully Automatic Medical Hair Removal Laser Revenue 2018-2023 (\$ Millions)

Figure 29. APAC Fully Automatic Medical Hair Removal Laser Sales 2018-2023 (K Units)

Figure 30. APAC Fully Automatic Medical Hair Removal Laser Revenue 2018-2023 (\$ Millions)

Figure 31. Europe Fully Automatic Medical Hair Removal Laser Sales 2018-2023 (K Units)

Figure 32. Europe Fully Automatic Medical Hair Removal Laser Revenue 2018-2023 (\$ Millions)

Figure 33. Middle East & Africa Fully Automatic Medical Hair Removal Laser Sales 2018-2023 (K Units)

Figure 34. Middle East & Africa Fully Automatic Medical Hair Removal Laser Revenue 2018-2023 (\$ Millions)

Figure 35. Americas Fully Automatic Medical Hair Removal Laser Sales Market Share by Country in 2022

Figure 36. Americas Fully Automatic Medical Hair Removal Laser Revenue Market Share by Country in 2022

Figure 37. Americas Fully Automatic Medical Hair Removal Laser Sales Market Share by Type (2018-2023)

Figure 38. Americas Fully Automatic Medical Hair Removal Laser Sales Market Share by Application (2018-2023)

Figure 39. United States Fully Automatic Medical Hair Removal Laser Revenue Growth 2018-2023 (\$ Millions)

Figure 40. Canada Fully Automatic Medical Hair Removal Laser Revenue Growth 2018-2023 (\$ Millions)

Figure 41. Mexico Fully Automatic Medical Hair Removal Laser Revenue Growth 2018-2023 (\$ Millions)

Figure 42. Brazil Fully Automatic Medical Hair Removal Laser Revenue Growth 2018-2023 (\$ Millions)



Figure 43. APAC Fully Automatic Medical Hair Removal Laser Sales Market Share by Region in 2022

Figure 44. APAC Fully Automatic Medical Hair Removal Laser Revenue Market Share by Regions in 2022

Figure 45. APAC Fully Automatic Medical Hair Removal Laser Sales Market Share by Type (2018-2023)

Figure 46. APAC Fully Automatic Medical Hair Removal Laser Sales Market Share by Application (2018-2023)

Figure 47. China Fully Automatic Medical Hair Removal Laser Revenue Growth 2018-2023 (\$ Millions)

Figure 48. Japan Fully Automatic Medical Hair Removal Laser Revenue Growth 2018-2023 (\$ Millions)

Figure 49. South Korea Fully Automatic Medical Hair Removal Laser Revenue Growth 2018-2023 (\$ Millions)

Figure 50. Southeast Asia Fully Automatic Medical Hair Removal Laser Revenue Growth 2018-2023 (\$ Millions)

Figure 51. India Fully Automatic Medical Hair Removal Laser Revenue Growth 2018-2023 (\$ Millions)

Figure 52. Australia Fully Automatic Medical Hair Removal Laser Revenue Growth 2018-2023 (\$ Millions)

Figure 53. China Taiwan Fully Automatic Medical Hair Removal Laser Revenue Growth 2018-2023 (\$ Millions)

Figure 54. Europe Fully Automatic Medical Hair Removal Laser Sales Market Share by Country in 2022

Figure 55. Europe Fully Automatic Medical Hair Removal Laser Revenue Market Share by Country in 2022

Figure 56. Europe Fully Automatic Medical Hair Removal Laser Sales Market Share by Type (2018-2023)

Figure 57. Europe Fully Automatic Medical Hair Removal Laser Sales Market Share by Application (2018-2023)

Figure 58. Germany Fully Automatic Medical Hair Removal Laser Revenue Growth 2018-2023 (\$ Millions)

Figure 59. France Fully Automatic Medical Hair Removal Laser Revenue Growth 2018-2023 (\$ Millions)

Figure 60. UK Fully Automatic Medical Hair Removal Laser Revenue Growth 2018-2023 (\$ Millions)

Figure 61. Italy Fully Automatic Medical Hair Removal Laser Revenue Growth 2018-2023 (\$ Millions)

Figure 62. Russia Fully Automatic Medical Hair Removal Laser Revenue Growth



2018-2023 (\$ Millions)

Figure 63. Middle East & Africa Fully Automatic Medical Hair Removal Laser Sales Market Share by Country in 2022

Figure 64. Middle East & Africa Fully Automatic Medical Hair Removal Laser Revenue Market Share by Country in 2022

Figure 65. Middle East & Africa Fully Automatic Medical Hair Removal Laser Sales Market Share by Type (2018-2023)

Figure 66. Middle East & Africa Fully Automatic Medical Hair Removal Laser Sales Market Share by Application (2018-2023)

Figure 67. Egypt Fully Automatic Medical Hair Removal Laser Revenue Growth 2018-2023 (\$ Millions)

Figure 68. South Africa Fully Automatic Medical Hair Removal Laser Revenue Growth 2018-2023 (\$ Millions)

Figure 69. Israel Fully Automatic Medical Hair Removal Laser Revenue Growth 2018-2023 (\$ Millions)

Figure 70. Turkey Fully Automatic Medical Hair Removal Laser Revenue Growth 2018-2023 (\$ Millions)

Figure 71. GCC Country Fully Automatic Medical Hair Removal Laser Revenue Growth 2018-2023 (\$ Millions)

Figure 72. Manufacturing Cost Structure Analysis of Fully Automatic Medical Hair Removal Laser in 2022

Figure 73. Manufacturing Process Analysis of Fully Automatic Medical Hair Removal Laser

Figure 74. Industry Chain Structure of Fully Automatic Medical Hair Removal Laser

Figure 75. Channels of Distribution

Figure 76. Global Fully Automatic Medical Hair Removal Laser Sales Market Forecast by Region (2024-2



#### I would like to order

Product name: Global Fully Automatic Medical Hair Removal Laser Market Growth 2023-2029

Product link: <a href="https://marketpublishers.com/r/GEA4EA789518EN.html">https://marketpublishers.com/r/GEA4EA789518EN.html</a>

Price: US\$ 3,660.00 (Single User License / Electronic Delivery)

If you want to order Corporate License or Hard Copy, please, contact our Customer

Service:

info@marketpublishers.com

### **Payment**

To pay by Credit Card (Visa, MasterCard, American Express, PayPal), please, click button on product page <a href="https://marketpublishers.com/r/GEA4EA789518EN.html">https://marketpublishers.com/r/GEA4EA789518EN.html</a>

To pay by Wire Transfer, please, fill in your contact details in the form below:

First name:	
Last name:	
Email:	
Company:	
Address:	
City:	
Zip code:	
Country:	
Tel:	
Fax:	
Your message:	
	**All fields are required
	Custumer signature

Please, note that by ordering from marketpublishers.com you are agreeing to our Terms & Conditions at <a href="https://marketpublishers.com/docs/terms.html">https://marketpublishers.com/docs/terms.html</a>

To place an order via fax simply print this form, fill in the information below and fax the completed form to +44 20 7900 3970