

Global Fuel Consumption Sensor Market Growth 2024-2030

https://marketpublishers.com/r/G04A0E537C40EN.html

Date: October 2024

Pages: 117

Price: US\$ 3,660.00 (Single User License)

ID: G04A0E537C40EN

Abstracts

The report requires updating with new data and is sent in 48 hours after order is placed.

According to our LPI (LP Information) latest study, the global Fuel Consumption Sensor market size was valued at US\$ million in 2023. With growing demand in downstream market, the Fuel Consumption Sensor is forecast to a readjusted size of US\$ million by 2030 with a CAGR of % during review period.

The research report highlights the growth potential of the global Fuel Consumption Sensor market. Fuel Consumption Sensor are expected to show stable growth in the future market. However, product differentiation, reducing costs, and supply chain optimization remain crucial for the widespread adoption of Fuel Consumption Sensor. Market players need to invest in research and development, forge strategic partnerships, and align their offerings with evolving consumer preferences to capitalize on the immense opportunities presented by the Fuel Consumption Sensor market.

Key Features:

The report on Fuel Consumption Sensor market reflects various aspects and provide valuable insights into the industry.

Market Size and Growth: The research report provide an overview of the current size and growth of the Fuel Consumption Sensor market. It may include historical data, market segmentation by Type (e.g., Pointer Dashboard, Digital Display Instrument panel), and regional breakdowns.

Market Drivers and Challenges: The report can identify and analyse the factors driving



the growth of the Fuel Consumption Sensor market, such as government regulations, environmental concerns, technological advancements, and changing consumer preferences. It can also highlight the challenges faced by the industry, including infrastructure limitations, range anxiety, and high upfront costs.

Competitive Landscape: The research report provides analysis of the competitive landscape within the Fuel Consumption Sensor market. It includes profiles of key players, their market share, strategies, and product offerings. The report can also highlight emerging players and their potential impact on the market.

Technological Developments: The research report can delve into the latest technological developments in the Fuel Consumption Sensor industry. This include advancements in Fuel Consumption Sensor technology, Fuel Consumption Sensor new entrants, Fuel Consumption Sensor new investment, and other innovations that are shaping the future of Fuel Consumption Sensor.

Downstream Procumbent Preference: The report can shed light on customer procumbent behaviour and adoption trends in the Fuel Consumption Sensor market. It includes factors influencing customer 'purchasing decisions, preferences for Fuel Consumption Sensor product.

Government Policies and Incentives: The research report analyse the impact of government policies and incentives on the Fuel Consumption Sensor market. This may include an assessment of regulatory frameworks, subsidies, tax incentives, and other measures aimed at promoting Fuel Consumption Sensor market. The report also evaluates the effectiveness of these policies in driving market growth.

Environmental Impact and Sustainability: The research report assess the environmental impact and sustainability aspects of the Fuel Consumption Sensor market.

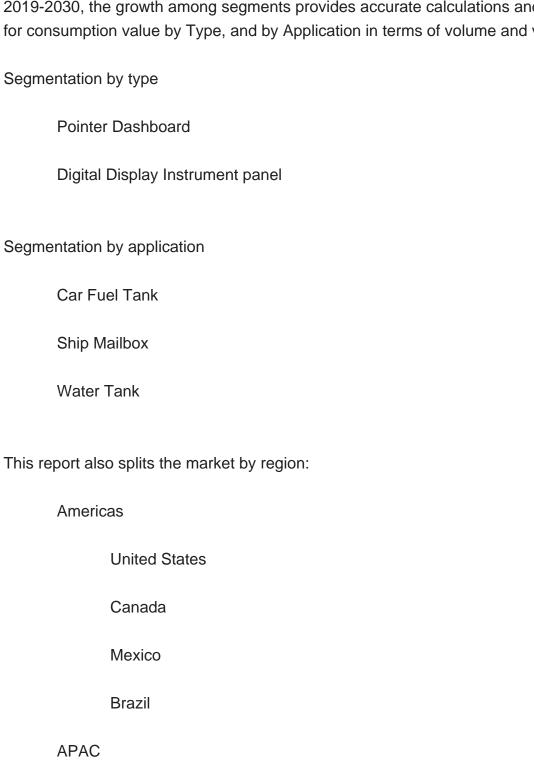
Market Forecasts and Future Outlook: Based on the analysis conducted, the research report provide market forecasts and outlook for the Fuel Consumption Sensor industry. This includes projections of market size, growth rates, regional trends, and predictions on technological advancements and policy developments.

Recommendations and Opportunities: The report conclude with recommendations for industry stakeholders, policymakers, and investors. It highlights potential opportunities for market players to capitalize on emerging trends, overcome challenges, and contribute to the growth and development of the Fuel Consumption Sensor market.



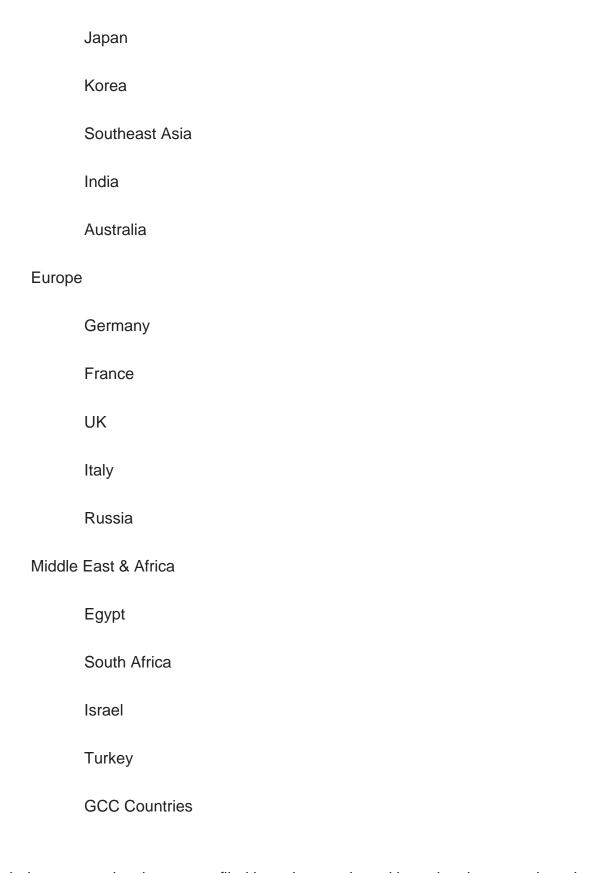
Market Segmentation:

Fuel Consumption Sensor market is split by Type and by Application. For the period 2019-2030, the growth among segments provides accurate calculations and forecasts for consumption value by Type, and by Application in terms of volume and value.



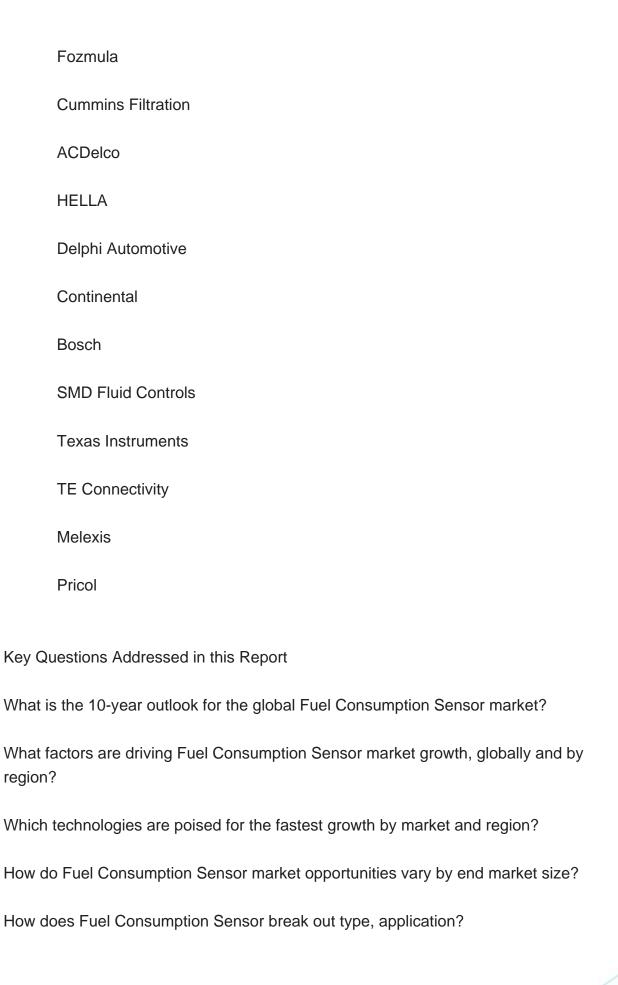
China





The below companies that are profiled have been selected based on inputs gathered from primary experts and analyzing the company's coverage, product portfolio, its market penetration.







Contents

1 SCOPE OF THE REPORT

- 1.1 Market Introduction
- 1.2 Years Considered
- 1.3 Research Objectives
- 1.4 Market Research Methodology
- 1.5 Research Process and Data Source
- 1.6 Economic Indicators
- 1.7 Currency Considered
- 1.8 Market Estimation Caveats

2 EXECUTIVE SUMMARY

- 2.1 World Market Overview
- 2.1.1 Global Fuel Consumption Sensor Annual Sales 2019-2030
- 2.1.2 World Current & Future Analysis for Fuel Consumption Sensor by Geographic Region, 2019, 2023 & 2030
- 2.1.3 World Current & Future Analysis for Fuel Consumption Sensor by Country/Region, 2019, 2023 & 2030
- 2.2 Fuel Consumption Sensor Segment by Type
 - 2.2.1 Pointer Dashboard
 - 2.2.2 Digital Display Instrument panel
- 2.3 Fuel Consumption Sensor Sales by Type
 - 2.3.1 Global Fuel Consumption Sensor Sales Market Share by Type (2019-2024)
- 2.3.2 Global Fuel Consumption Sensor Revenue and Market Share by Type (2019-2024)
- 2.3.3 Global Fuel Consumption Sensor Sale Price by Type (2019-2024)
- 2.4 Fuel Consumption Sensor Segment by Application
 - 2.4.1 Car Fuel Tank
 - 2.4.2 Ship Mailbox
 - 2.4.3 Water Tank
- 2.5 Fuel Consumption Sensor Sales by Application
 - 2.5.1 Global Fuel Consumption Sensor Sale Market Share by Application (2019-2024)
- 2.5.2 Global Fuel Consumption Sensor Revenue and Market Share by Application (2019-2024)
- 2.5.3 Global Fuel Consumption Sensor Sale Price by Application (2019-2024)



3 GLOBAL FUEL CONSUMPTION SENSOR BY COMPANY

- 3.1 Global Fuel Consumption Sensor Breakdown Data by Company
 - 3.1.1 Global Fuel Consumption Sensor Annual Sales by Company (2019-2024)
 - 3.1.2 Global Fuel Consumption Sensor Sales Market Share by Company (2019-2024)
- 3.2 Global Fuel Consumption Sensor Annual Revenue by Company (2019-2024)
 - 3.2.1 Global Fuel Consumption Sensor Revenue by Company (2019-2024)
- 3.2.2 Global Fuel Consumption Sensor Revenue Market Share by Company (2019-2024)
- 3.3 Global Fuel Consumption Sensor Sale Price by Company
- 3.4 Key Manufacturers Fuel Consumption Sensor Producing Area Distribution, Sales Area, Product Type
 - 3.4.1 Key Manufacturers Fuel Consumption Sensor Product Location Distribution
 - 3.4.2 Players Fuel Consumption Sensor Products Offered
- 3.5 Market Concentration Rate Analysis
 - 3.5.1 Competition Landscape Analysis
 - 3.5.2 Concentration Ratio (CR3, CR5 and CR10) & (2019-2024)
- 3.6 New Products and Potential Entrants
- 3.7 Mergers & Acquisitions, Expansion

4 WORLD HISTORIC REVIEW FOR FUEL CONSUMPTION SENSOR BY GEOGRAPHIC REGION

- 4.1 World Historic Fuel Consumption Sensor Market Size by Geographic Region (2019-2024)
- 4.1.1 Global Fuel Consumption Sensor Annual Sales by Geographic Region (2019-2024)
- 4.1.2 Global Fuel Consumption Sensor Annual Revenue by Geographic Region (2019-2024)
- 4.2 World Historic Fuel Consumption Sensor Market Size by Country/Region (2019-2024)
 - 4.2.1 Global Fuel Consumption Sensor Annual Sales by Country/Region (2019-2024)
- 4.2.2 Global Fuel Consumption Sensor Annual Revenue by Country/Region (2019-2024)
- 4.3 Americas Fuel Consumption Sensor Sales Growth
- 4.4 APAC Fuel Consumption Sensor Sales Growth
- 4.5 Europe Fuel Consumption Sensor Sales Growth
- 4.6 Middle East & Africa Fuel Consumption Sensor Sales Growth



5 AMERICAS

- 5.1 Americas Fuel Consumption Sensor Sales by Country
 - 5.1.1 Americas Fuel Consumption Sensor Sales by Country (2019-2024)
 - 5.1.2 Americas Fuel Consumption Sensor Revenue by Country (2019-2024)
- 5.2 Americas Fuel Consumption Sensor Sales by Type
- 5.3 Americas Fuel Consumption Sensor Sales by Application
- 5.4 United States
- 5.5 Canada
- 5.6 Mexico
- 5.7 Brazil

6 APAC

- 6.1 APAC Fuel Consumption Sensor Sales by Region
 - 6.1.1 APAC Fuel Consumption Sensor Sales by Region (2019-2024)
 - 6.1.2 APAC Fuel Consumption Sensor Revenue by Region (2019-2024)
- 6.2 APAC Fuel Consumption Sensor Sales by Type
- 6.3 APAC Fuel Consumption Sensor Sales by Application
- 6.4 China
- 6.5 Japan
- 6.6 South Korea
- 6.7 Southeast Asia
- 6.8 India
- 6.9 Australia
- 6.10 China Taiwan

7 EUROPE

- 7.1 Europe Fuel Consumption Sensor by Country
 - 7.1.1 Europe Fuel Consumption Sensor Sales by Country (2019-2024)
 - 7.1.2 Europe Fuel Consumption Sensor Revenue by Country (2019-2024)
- 7.2 Europe Fuel Consumption Sensor Sales by Type
- 7.3 Europe Fuel Consumption Sensor Sales by Application
- 7.4 Germany
- 7.5 France
- 7.6 UK
- 7.7 Italy
- 7.8 Russia



8 MIDDLE EAST & AFRICA

- 8.1 Middle East & Africa Fuel Consumption Sensor by Country
 - 8.1.1 Middle East & Africa Fuel Consumption Sensor Sales by Country (2019-2024)
- 8.1.2 Middle East & Africa Fuel Consumption Sensor Revenue by Country (2019-2024)
- 8.2 Middle East & Africa Fuel Consumption Sensor Sales by Type
- 8.3 Middle East & Africa Fuel Consumption Sensor Sales by Application
- 8.4 Egypt
- 8.5 South Africa
- 8.6 Israel
- 8.7 Turkey
- 8.8 GCC Countries

9 MARKET DRIVERS, CHALLENGES AND TRENDS

- 9.1 Market Drivers & Growth Opportunities
- 9.2 Market Challenges & Risks
- 9.3 Industry Trends

10 MANUFACTURING COST STRUCTURE ANALYSIS

- 10.1 Raw Material and Suppliers
- 10.2 Manufacturing Cost Structure Analysis of Fuel Consumption Sensor
- 10.3 Manufacturing Process Analysis of Fuel Consumption Sensor
- 10.4 Industry Chain Structure of Fuel Consumption Sensor

11 MARKETING, DISTRIBUTORS AND CUSTOMER

- 11.1 Sales Channel
 - 11.1.1 Direct Channels
 - 11.1.2 Indirect Channels
- 11.2 Fuel Consumption Sensor Distributors
- 11.3 Fuel Consumption Sensor Customer

12 WORLD FORECAST REVIEW FOR FUEL CONSUMPTION SENSOR BY GEOGRAPHIC REGION



- 12.1 Global Fuel Consumption Sensor Market Size Forecast by Region
 - 12.1.1 Global Fuel Consumption Sensor Forecast by Region (2025-2030)
- 12.1.2 Global Fuel Consumption Sensor Annual Revenue Forecast by Region (2025-2030)
- 12.2 Americas Forecast by Country
- 12.3 APAC Forecast by Region
- 12.4 Europe Forecast by Country
- 12.5 Middle East & Africa Forecast by Country
- 12.6 Global Fuel Consumption Sensor Forecast by Type
- 12.7 Global Fuel Consumption Sensor Forecast by Application

13 KEY PLAYERS ANALYSIS

- 13.1 Fozmula
 - 13.1.1 Fozmula Company Information
 - 13.1.2 Fozmula Fuel Consumption Sensor Product Portfolios and Specifications
- 13.1.3 Fozmula Fuel Consumption Sensor Sales, Revenue, Price and Gross Margin (2019-2024)
 - 13.1.4 Fozmula Main Business Overview
 - 13.1.5 Fozmula Latest Developments
- 13.2 Cummins Filtration
- 13.2.1 Cummins Filtration Company Information
- 13.2.2 Cummins Filtration Fuel Consumption Sensor Product Portfolios and Specifications
- 13.2.3 Cummins Filtration Fuel Consumption Sensor Sales, Revenue, Price and Gross Margin (2019-2024)
 - 13.2.4 Cummins Filtration Main Business Overview
 - 13.2.5 Cummins Filtration Latest Developments
- 13.3 ACDelco
 - 13.3.1 ACDelco Company Information
 - 13.3.2 ACDelco Fuel Consumption Sensor Product Portfolios and Specifications
- 13.3.3 ACDelco Fuel Consumption Sensor Sales, Revenue, Price and Gross Margin (2019-2024)
 - 13.3.4 ACDelco Main Business Overview
 - 13.3.5 ACDelco Latest Developments
- **13.4 HELLA**
 - 13.4.1 HELLA Company Information
 - 13.4.2 HELLA Fuel Consumption Sensor Product Portfolios and Specifications
- 13.4.3 HELLA Fuel Consumption Sensor Sales, Revenue, Price and Gross Margin



(2019-2024)

- 13.4.4 HELLA Main Business Overview
- 13.4.5 HELLA Latest Developments
- 13.5 Delphi Automotive
- 13.5.1 Delphi Automotive Company Information
- 13.5.2 Delphi Automotive Fuel Consumption Sensor Product Portfolios and

Specifications

- 13.5.3 Delphi Automotive Fuel Consumption Sensor Sales, Revenue, Price and Gross Margin (2019-2024)
 - 13.5.4 Delphi Automotive Main Business Overview
 - 13.5.5 Delphi Automotive Latest Developments
- 13.6 Continental
- 13.6.1 Continental Company Information
- 13.6.2 Continental Fuel Consumption Sensor Product Portfolios and Specifications
- 13.6.3 Continental Fuel Consumption Sensor Sales, Revenue, Price and Gross Margin (2019-2024)
 - 13.6.4 Continental Main Business Overview
 - 13.6.5 Continental Latest Developments
- 13.7 Bosch
 - 13.7.1 Bosch Company Information
 - 13.7.2 Bosch Fuel Consumption Sensor Product Portfolios and Specifications
- 13.7.3 Bosch Fuel Consumption Sensor Sales, Revenue, Price and Gross Margin (2019-2024)
 - 13.7.4 Bosch Main Business Overview
 - 13.7.5 Bosch Latest Developments
- 13.8 SMD Fluid Controls
 - 13.8.1 SMD Fluid Controls Company Information
- 13.8.2 SMD Fluid Controls Fuel Consumption Sensor Product Portfolios and Specifications
- 13.8.3 SMD Fluid Controls Fuel Consumption Sensor Sales, Revenue, Price and Gross Margin (2019-2024)
 - 13.8.4 SMD Fluid Controls Main Business Overview
 - 13.8.5 SMD Fluid Controls Latest Developments
- 13.9 Texas Instruments
 - 13.9.1 Texas Instruments Company Information
- 13.9.2 Texas Instruments Fuel Consumption Sensor Product Portfolios and Specifications
- 13.9.3 Texas Instruments Fuel Consumption Sensor Sales, Revenue, Price and Gross Margin (2019-2024)



- 13.9.4 Texas Instruments Main Business Overview
- 13.9.5 Texas Instruments Latest Developments
- 13.10 TE Connectivity
 - 13.10.1 TE Connectivity Company Information
- 13.10.2 TE Connectivity Fuel Consumption Sensor Product Portfolios and Specifications
- 13.10.3 TE Connectivity Fuel Consumption Sensor Sales, Revenue, Price and Gross Margin (2019-2024)
 - 13.10.4 TE Connectivity Main Business Overview
 - 13.10.5 TE Connectivity Latest Developments
- 13.11 Melexis
 - 13.11.1 Melexis Company Information
 - 13.11.2 Melexis Fuel Consumption Sensor Product Portfolios and Specifications
- 13.11.3 Melexis Fuel Consumption Sensor Sales, Revenue, Price and Gross Margin (2019-2024)
 - 13.11.4 Melexis Main Business Overview
 - 13.11.5 Melexis Latest Developments
- 13.12 Pricol
 - 13.12.1 Pricol Company Information
 - 13.12.2 Pricol Fuel Consumption Sensor Product Portfolios and Specifications
- 13.12.3 Pricol Fuel Consumption Sensor Sales, Revenue, Price and Gross Margin (2019-2024)
 - 13.12.4 Pricol Main Business Overview
 - 13.12.5 Pricol Latest Developments

14 RESEARCH FINDINGS AND CONCLUSION

LIST OFTABLES

- Table 1.Fuel Consumption Sensor Annual Sales CAGR by Geographic Region (2019, 2023 & 2030) & (\$ millions)
- Table 2.Fuel Consumption Sensor Annual Sales CAGR by Country/Region (2019, 2023 & 2030) & (\$ millions)
- Table 3. Major Players of Pointer Dashboard
- Table 4. Major Players of Digital Display Instrument panel
- Table 5. GlobalFuel Consumption Sensor Sales byType (2019-2024) & (K Units)
- Table 6. GlobalFuel Consumption Sensor Sales Market Share byType (2019-2024)
- Table 7. GlobalFuel Consumption Sensor Revenue byType (2019-2024) & (\$ million)



- Table 8. GlobalFuel Consumption Sensor Revenue Market Share byType (2019-2024)
- Table 9. GlobalFuel Consumption Sensor Sale Price byType (2019-2024) & (US\$/Unit)
- Table 10. GlobalFuel Consumption Sensor Sales by Application (2019-2024) & (K Units)
- Table 11. GlobalFuel Consumption Sensor Sales Market Share by Application (2019-2024)
- Table 12. GlobalFuel Consumption Sensor Revenue by Application (2019-2024)
- Table 13. GlobalFuel Consumption Sensor Revenue Market Share by Application (2019-2024)
- Table 14. GlobalFuel Consumption Sensor Sale Price by Application (2019-2024) & (US\$/Unit)
- Table 15. GlobalFuel Consumption Sensor Sales by Company (2019-2024) & (K Units)
- Table 16. GlobalFuel Consumption Sensor Sales Market Share by Company (2019-2024)
- Table 17. GlobalFuel Consumption Sensor Revenue by Company (2019-2024) (\$ Millions)
- Table 18. GlobalFuel Consumption Sensor Revenue Market Share by Company (2019-2024)
- Table 19. GlobalFuel Consumption Sensor Sale Price by Company (2019-2024) & (US\$/Unit)
- Table 20. Key ManufacturersFuel Consumption Sensor Producing Area Distribution and Sales Area
- Table 21. PlayersFuel Consumption Sensor Products Offered
- Table 22.Fuel Consumption Sensor Concentration Ratio (CR3, CR5 and CR10) & (2019-2024)
- Table 23. New Products and Potential Entrants
- Table 24. Mergers & Acquisitions, Expansion
- Table 25. GlobalFuel Consumption Sensor Sales by Geographic Region (2019-2024) & (K Units)
- Table 26. GlobalFuel Consumption Sensor Sales Market Share Geographic Region (2019-2024)
- Table 27. GlobalFuel Consumption Sensor Revenue by Geographic Region (2019-2024) & (\$ millions)
- Table 28. GlobalFuel Consumption Sensor Revenue Market Share by Geographic Region (2019-2024)
- Table 29. GlobalFuel Consumption Sensor Sales by Country/Region (2019-2024) & (K Units)
- Table 30. GlobalFuel Consumption Sensor Sales Market Share by Country/Region (2019-2024)



- Table 31. GlobalFuel Consumption Sensor Revenue by Country/Region (2019-2024) & (\$ millions)
- Table 32. GlobalFuel Consumption Sensor Revenue Market Share by Country/Region (2019-2024)
- Table 33. Americas Fuel Consumption Sensor Sales by Country (2019-2024) & (K Units)
- Table 34. AmericasFuel Consumption Sensor Sales Market Share by Country (2019-2024)
- Table 35. AmericasFuel Consumption Sensor Revenue by Country (2019-2024) & (\$ Millions)
- Table 36. AmericasFuel Consumption Sensor Revenue Market Share by Country (2019-2024)
- Table 37. AmericasFuel Consumption Sensor Sales byType (2019-2024) & (K Units)
- Table 38. AmericasFuel Consumption Sensor Sales by Application (2019-2024) & (K Units)
- Table 39. APACFuel Consumption Sensor Sales by Region (2019-2024) & (K Units)
- Table 40. APACFuel Consumption Sensor Sales Market Share by Region (2019-2024)
- Table 41. APACFuel Consumption Sensor Revenue by Region (2019-2024) & (\$ Millions)
- Table 42. APACFuel Consumption Sensor Revenue Market Share by Region (2019-2024)
- Table 43. APACFuel Consumption Sensor Sales by Type (2019-2024) & (K Units)
- Table 44. APACFuel Consumption Sensor Sales by Application (2019-2024) & (K Units)
- Table 45. EuropeFuel Consumption Sensor Sales by Country (2019-2024) & (K Units)
- Table 46. EuropeFuel Consumption Sensor Sales Market Share by Country (2019-2024)
- Table 47. EuropeFuel Consumption Sensor Revenue by Country (2019-2024) & (\$ Millions)
- Table 48. EuropeFuel Consumption Sensor Revenue Market Share by Country (2019-2024)
- Table 49. EuropeFuel Consumption Sensor Sales byType (2019-2024) & (K Units)
- Table 50. EuropeFuel Consumption Sensor Sales by Application (2019-2024) & (K Units)
- Table 51. Middle East & AfricaFuel Consumption Sensor Sales by Country (2019-2024) & (K Units)
- Table 52. Middle East & AfricaFuel Consumption Sensor Sales Market Share by Country (2019-2024)
- Table 53. Middle East & AfricaFuel Consumption Sensor Revenue by Country (2019-2024) & (\$ Millions)
- Table 54. Middle East & AfricaFuel Consumption Sensor Revenue Market Share by



Country (2019-2024)

Table 55. Middle East & AfricaFuel Consumption Sensor Sales byType (2019-2024) & (K Units)

Table 56. Middle East & AfricaFuel Consumption Sensor Sales by Application (2019-2024) & (K Units)

Table 57. Key Market Drivers & Growth Opportunities of Fuel Consumption Sensor

Table 58. Key Market Challenges & Risks ofFuel Consumption Sensor

Table 59. Key IndustryTrends ofFuel Consumption Sensor

Table 60.Fuel Consumption Sensor Raw Material

Table 61. Key Suppliers of Raw Materials

Table 62. Fuel Consumption Sensor Distributors List

Table 63. Fuel Consumption Sensor Customer List

Table 64. GlobalFuel Consumption Sensor SalesForecast by Region (2025-2030) & (K Units)

Table 65. GlobalFuel Consumption Sensor RevenueForecast by Region (2025-2030) & (\$ millions)

Table 66. AmericasFuel Consumption Sensor SalesForecast by Country (2025-2030) & (K Units)

Table 67. AmericasFuel Consumption Sensor RevenueForecast by Country (2025-2030) & (\$ millions)

Table 68. APACFuel Consumption Sensor SalesForecast by Region (2025-2030) & (K Units)

Table 69. APACFuel Consumption Sensor RevenueForecast by Region (2025-2030) & (\$ millions)

Table 70. EuropeFuel Consumption Sensor SalesForecast by Country (2025-2030) & (K Units)

Table 71. EuropeFuel Consumption Sensor RevenueForecast by Country (2025-2030) & (\$ millions)

Table 72. Middle East & AfricaFuel Consumption Sensor SalesForecast by Country (2025-2030) & (K Units)

Table 73. Middle East & AfricaFuel Consumption Sensor RevenueForecast by Country (2025-2030) & (\$ millions)

Table 74. GlobalFuel Consumption Sensor SalesForecast byType (2025-2030) & (K Units)

Table 75. GlobalFuel Consumption Sensor RevenueForecast byType (2025-2030) & (\$ Millions)

Table 76. GlobalFuel Consumption Sensor SalesForecast by Application (2025-2030) & (K Units)

Table 77. GlobalFuel Consumption Sensor RevenueForecast by Application



(2025-2030) & (\$ Millions)

Table 78. Fozmula Basic Information, Fuel Consumption Sensor Manufacturing Base, Sales Area and Its Competitors

Table 79. Fozmula Fuel Consumption Sensor Product Portfolios and Specifications

Table 80.FozmulaFuel Consumption Sensor Sales (K Units), Revenue (\$ Million), Price (US\$/Unit) and Gross Margin (2019-2024)

Table 81. Fozmula Main Business

Table 82. Fozmula Latest Developments

Table 83. CumminsFiltration Basic Information, Fuel Consumption Sensor Manufacturing Base, Sales Area and Its Competitors

Table 84. CumminsFiltrationFuel Consumption Sensor Product Portfolios and

Specifications

Table 85. CumminsFiltrationFuel Consumption Sensor Sales (K Units), Revenue (\$ Million), Price (US\$/Unit) and Gross Margin (2019-2024)

Table 86. CumminsFiltration Main Business

Table 87. CumminsFiltration Latest Developments

Table 88. ACDelco Basic Information, Fuel Consumption Sensor Manufacturing Base,

Sales Area and Its Competitors

Table 89. ACDelcoFuel Consumption Sensor Product Portfolios and Specifications

Table 90. ACDelcoFuel Consumption Sensor Sales (K Units), Revenue (\$ Million), Price (US\$/Unit) and Gross Margin (2019-2024)

Table 91. ACDelco Main Business

Table 92. ACDelco Latest Developments

Table 93. HELLA Basic Information, Fuel Consumption Sensor Manufacturing Base,

Sales Area and Its Competitors

Table 94. HELLAFuel Consumption Sensor Product Portfolios and Specifications

Table 95. HELLAFuel Consumption Sensor Sales (K Units), Revenue (\$ Million), Price (US\$/Unit) and Gross Margin (2019-2024)

Table 96. HELLA Main Business

Table 97. HELLA Latest Developments

Table 98. Delphi Automotive Basic Information, Fuel Consumption Sensor

Manufacturing Base, Sales Area and Its Competitors

Table 99. Delphi AutomotiveFuel Consumption Sensor Product Portfolios and Specifications

Table 100. Delphi AutomotiveFuel Consumption Sensor Sales (K Units), Revenue (\$ Million), Price (US\$/Unit) and Gross Margin (2019-2024)

Table 101. Delphi Automotive Main Business

Table 102. Delphi Automotive Latest Developments

Table 103. Continental Basic Information, Fuel Consumption Sensor Manufacturing



Base, Sales Area and Its Competitors

Table 104. ContinentalFuel Consumption Sensor Product Portfolios and Specifications

Table 105. ContinentalFuel Consumption Sensor Sales (K Units), Revenue (\$ Million),

Price (US\$/Unit) and Gross Margin (2019-2024)

Table 106. Continental Main Business

Table 107. Continental Latest Developments

Table 108. Bosch Basic Information, Fuel Consumption Sensor Manufacturing Base,

Sales Area and Its Competitors

Table 109. BoschFuel Consumption Sensor Product Portfolios and Specifications

Table 110. BoschFuel Consumption Sensor Sales (K Units), Revenue (\$ Million), Price

(US\$/Unit) and Gross Margin (2019-2024)

Table 111. Bosch Main Business

Table 112. Bosch Latest Developments

Table 113. SMDFluid Controls Basic Information, Fuel Consumption Sensor

Manufacturing Base, Sales Area and Its Competitors

Table 114. SMDFluid ControlsFuel Consumption Sensor Product Portfolios and Specifications

Table 115. SMDFluid ControlsFuel Consumption Sensor Sales (K Units), Revenue (\$

Million), Price (US\$/Unit) and Gross Margin (2019-2024)

Table 116. SMDFluid Controls Main Business

Table 117. SMDFluid Controls Latest Developments

Table 118. Texas Instruments Basic Information, Fuel Consumption Sensor

Manufacturing Base, Sales Area and Its Competitors

Table 119.Texas InstrumentsFuel Consumption Sensor Product Portfolios and Specifications

Table 120.Texas InstrumentsFuel Consumption Sensor Sales (K Units), Revenue (\$

Million), Price (US\$/Unit) and Gross Margin (2019-2024)

Table 121. Texas Instruments Main Business

Table 122. Texas Instruments Latest Developments

Table 123.TE Connectivity Basic Information, Fuel Consumption Sensor Manufacturing

Base, Sales Area and Its Competitors

Table 124.TE ConnectivityFuel Consumption Sensor Product Portfolios and

Specifications

Table 125.TE ConnectivityFuel Consumption Sensor Sales (K Units), Revenue (\$

Million), Price (US\$/Unit) and Gross Margin (2019-2024)

Table 126.TE Connectivity Main Business

Table 127.TE Connectivity Latest Developments

Table 128. Melexis Basic Information, Fuel Consumption Sensor Manufacturing Base,

Sales Area and Its Competitors



- Table 129. MelexisFuel Consumption Sensor Product Portfolios and Specifications
- Table 130. MelexisFuel Consumption Sensor Sales (K Units), Revenue (\$ Million), Price

(US\$/Unit) and Gross Margin (2019-2024)

- Table 131. Melexis Main Business
- Table 132. Melexis Latest Developments
- Table 133. Pricol Basic Information, Fuel Consumption Sensor Manufacturing Base,

Sales Area and Its Competitors

- Table 134. PricolFuel Consumption Sensor Product Portfolios and Specifications
- Table 135. PricolFuel Consumption Sensor Sales (K Units), Revenue (\$ Million), Price

(US\$/Unit) and Gross Margin (2019-2024)

Table 136. Pricol Main Business

Table 137. Pricol Latest Developments

LIST OFFIGURES

- Figure 1. Picture of Fuel Consumption Sensor
- Figure 2. Fuel Consumption Sensor Report Years Considered
- Figure 3. Research Objectives
- Figure 4. Research Methodology
- Figure 5. Research Process and Data Source
- Figure 6. GlobalFuel Consumption Sensor Sales Growth Rate 2019-2030 (K Units)
- Figure 7. GlobalFuel Consumption Sensor Revenue Growth Rate 2019-2030 (\$ Millions)
- Figure 8.Fuel Consumption Sensor Sales by Region (2019, 2023 & 2030) & (\$ Millions)
- Figure 9. Product Picture of Pointer Dashboard
- Figure 10. Product Picture of Digital Display Instrument panel
- Figure 11. GlobalFuel Consumption Sensor Sales Market Share by Type in 2023
- Figure 12. GlobalFuel Consumption Sensor Revenue Market Share byType (2019-2024)
- Figure 13. Fuel Consumption Sensor Consumed in CarFuelTank
- Figure 14. GlobalFuel Consumption Sensor Market: CarFuelTank (2019-2024) & (K Units)
- Figure 15. Fuel Consumption Sensor Consumed in Ship Mailbox
- Figure 16. GlobalFuel Consumption Sensor Market: Ship Mailbox (2019-2024) & (K Units)
- Figure 17. Fuel Consumption Sensor Consumed in WaterTank
- Figure 18. GlobalFuel Consumption Sensor Market: WaterTank (2019-2024) & (K Units)
- Figure 19. GlobalFuel Consumption Sensor Sales Market Share by Application (2023)
- Figure 20. GlobalFuel Consumption Sensor Revenue Market Share by Application in



2023

- Figure 21. Fuel Consumption Sensor Sales Market by Company in 2023 (K Units)
- Figure 22. GlobalFuel Consumption Sensor Sales Market Share by Company in 2023
- Figure 23. Fuel Consumption Sensor Revenue Market by Company in 2023 (\$ Million)
- Figure 24. GlobalFuel Consumption Sensor Revenue Market Share by Company in 2023
- Figure 25. GlobalFuel Consumption Sensor Sales Market Share by Geographic Region (2019-2024)
- Figure 26. GlobalFuel Consumption Sensor Revenue Market Share by Geographic Region in 2023
- Figure 27. Americas Fuel Consumption Sensor Sales 2019-2024 (K Units)
- Figure 28. Americas Fuel Consumption Sensor Revenue 2019-2024 (\$ Millions)
- Figure 29. APACFuel Consumption Sensor Sales 2019-2024 (K Units)
- Figure 30. APACFuel Consumption Sensor Revenue 2019-2024 (\$ Millions)
- Figure 31. EuropeFuel Consumption Sensor Sales 2019-2024 (K Units)
- Figure 32. EuropeFuel Consumption Sensor Revenue 2019-2024 (\$ Millions)
- Figure 33. Middle East & AfricaFuel Consumption Sensor Sales 2019-2024 (K Units)
- Figure 34. Middle East & AfricaFuel Consumption Sensor Revenue 2019-2024 (\$ Millions)
- Figure 35. AmericasFuel Consumption Sensor Sales Market Share by Country in 2023
- Figure 36. AmericasFuel Consumption Sensor Revenue Market Share by Country in 2023
- Figure 37. AmericasFuel Consumption Sensor Sales Market Share byType (2019-2024)
- Figure 38. AmericasFuel Consumption Sensor Sales Market Share by Application (2019-2024)
- Figure 39. United StatesFuel Consumption Sensor Revenue Growth 2019-2024 (\$ Millions)
- Figure 40. CanadaFuel Consumption Sensor Revenue Growth 2019-2024 (\$ Millions)
- Figure 41. MexicoFuel Consumption Sensor Revenue Growth 2019-2024 (\$ Millions)
- Figure 42. BrazilFuel Consumption Sensor Revenue Growth 2019-2024 (\$ Millions)
- Figure 43. APACFuel Consumption Sensor Sales Market Share by Region in 2023
- Figure 44. APACFuel Consumption Sensor Revenue Market Share by Regions in 2023
- Figure 45. APACFuel Consumption Sensor Sales Market Share by Type (2019-2024)
- Figure 46. APACFuel Consumption Sensor Sales Market Share by Application (2019-2024)
- Figure 47. ChinaFuel Consumption Sensor Revenue Growth 2019-2024 (\$ Millions)
- Figure 48. JapanFuel Consumption Sensor Revenue Growth 2019-2024 (\$ Millions)
- Figure 49. South KoreaFuel Consumption Sensor Revenue Growth 2019-2024 (\$ Millions)



- Figure 50. Southeast AsiaFuel Consumption Sensor Revenue Growth 2019-2024 (\$ Millions)
- Figure 51. IndiaFuel Consumption Sensor Revenue Growth 2019-2024 (\$ Millions)
- Figure 52. AustraliaFuel Consumption Sensor Revenue Growth 2019-2024 (\$ Millions)
- Figure 53. ChinaTaiwanFuel Consumption Sensor Revenue Growth 2019-2024 (\$ Millions)
- Figure 54. EuropeFuel Consumption Sensor Sales Market Share by Country in 2023
- Figure 55. EuropeFuel Consumption Sensor Revenue Market Share by Country in 2023
- Figure 56. EuropeFuel Consumption Sensor Sales Market Share byType (2019-2024)
- Figure 57. EuropeFuel Consumption Sensor Sales Market Share by Application (2019-2024)
- Figure 58. GermanyFuel Consumption Sensor Revenue Growth 2019-2024 (\$ Millions)
- Figure 59.FranceFuel Consumption Sensor Revenue Growth 2019-2024 (\$ Millions)
- Figure 60. UKFuel Consumption Sensor Revenue Growth 2019-2024 (\$ Millions)
- Figure 61. ItalyFuel Consumption Sensor Revenue Growth 2019-2024 (\$ Millions)
- Figure 62. RussiaFuel Consumption Sensor Revenue Growth 2019-2024 (\$ Millions)
- Figure 63. Middle East & AfricaFuel Consumption Sensor Sales Market Share by Country in 2023
- Figure 64. Middle East & AfricaFuel Consumption Sensor Revenue Market Share by Country in 2023
- Figure 65. Middle East & AfricaFuel Consumption Sensor Sales Market Share byType (2019-2024)
- Figure 66. Middle East & AfricaFuel Consumption Sensor Sales Market Share by Application (2019-2024)
- Figure 67. EgyptFuel Consumption Sensor Revenue Growth 2019-2024 (\$ Millions)
- Figure 68. South AfricaFuel Consumption Sensor Revenue Growth 2019-2024 (\$ Millions)
- Figure 69. IsraelFuel Consumption Sensor Revenue Growth 2019-2024 (\$ Millions)
- Figure 70. TurkeyFuel Consumption Sensor Revenue Growth 2019-2024 (\$ Millions)
- Figure 71. GCC CountryFuel Consumption Sensor Revenue Growth 2019-2024 (\$ Millions)
- Figure 72. Manufacturing Cost Structure Analysis of Fuel Consumption Sensor in 2023
- Figure 73. Manufacturing Process Analysis of Fuel Consumption Sensor
- Figure 74. Industry Chain Structure of Fuel Consumption Sensor
- Figure 75. Channels of Distribution
- Figure 76. GlobalFuel Consumption Sensor Sales MarketForecast by Region (2025-2030)
- Figure 77. GlobalFuel Consumption Sensor Revenue Market ShareForecast by Region (2025-2030)



Figure 78. GlobalFuel Consumption Sensor Sales Market ShareForecast byType (2025-2030)

Figure 79. GlobalFuel Consumption Sensor Revenue Market ShareForecast byType (2025-2030)

Figure 80. GlobalFuel Consumption Sensor Sales Market ShareForecast by Application (2025-2030)

Figure 81. GlobalFuel Consumption Sensor Revenue Market ShareForecast by Application (2025-2030)



I would like to order

Product name: Global Fuel Consumption Sensor Market Growth 2024-2030

Product link: https://marketpublishers.com/r/G04A0E537C40EN.html

Price: US\$ 3,660.00 (Single User License / Electronic Delivery)

If you want to order Corporate License or Hard Copy, please, contact our Customer

Service:

info@marketpublishers.com

Payment

To pay by Credit Card (Visa, MasterCard, American Express, PayPal), please, click button on product page https://marketpublishers.com/r/G04A0E537C40EN.html

To pay by Wire Transfer, please, fill in your contact details in the form below:

First name:	
Last name:	
Email:	
Company:	
Address:	
City:	
Zip code:	
Country:	
Tel:	
Fax:	
Your message:	
	**All fields are required
	Custumer signature

Please, note that by ordering from marketpublishers.com you are agreeing to our Terms & Conditions at https://marketpublishers.com/docs/terms.html

To place an order via fax simply print this form, fill in the information below and fax the completed form to +44 20 7900 3970