

Global FRP Pultruded Grating Market Growth 2024-2030

https://marketpublishers.com/r/GD9606DB3CB6EN.html

Date: July 2024

Pages: 138

Price: US\$ 3,660.00 (Single User License)

ID: GD9606DB3CB6EN

Abstracts

The report requires updating with new data and is sent in 48 hours after order is placed.

FRP pultruded grating, or Fiberglass Reinforced Plastic Pultruded Grating, is a grating product manufactured through a pultrusion process, where fiberglass strands are pulled through a resin matrix. This grating type offers excellent strength-to-weight ratio, corrosion resistance, and durability, making it suitable for demanding environments.

The global FRP Pultruded Grating market size is projected to grow from US\$ million in 2024 to US\$ million in 2030; it is expected to grow at a CAGR of %from 2024 to 2030.

LP Information, Inc. (LPI) 'newest research report, the "FRP Pultruded Grating Industry Forecast" looks at past sales and reviews total world FRP Pultruded Grating sales in 2023, providing a comprehensive analysis by region and market sector of projected FRP Pultruded Grating sales for 2024 through 2030. With FRP Pultruded Grating sales broken down by region, market sector and sub-sector, this report provides a detailed analysis in US\$ millions of the world FRP Pultruded Grating industry.

This Insight Report provides a comprehensive analysis of the global FRP Pultruded Grating landscape and highlights key trends related to product segmentation, company formation, revenue, and market share, latest development, and M&A activity. This report also analyzes the strategies of leading global companies with a focus on FRP Pultruded Grating portfolios and capabilities, market entry strategies, market positions, and geographic footprints, to better understand these firms' unique position in an accelerating global FRP Pultruded Grating market.

This Insight Report evaluates the key market trends, drivers, and affecting factors



shaping the global outlook for FRP Pultruded Grating and breaks down the forecast by Type, by Application, geography, and market size to highlight emerging pockets of opportunity. With a transparent methodology based on hundreds of bottom-up qualitative and quantitative market inputs, this study forecast offers a highly nuanced view of the current state and future trajectory in the global FRP Pultruded Grating.

United States market for FRP Pultruded Grating is estimated to increase from US\$ million in 2023 to US\$ million by 2030, at a CAGR of % from 2024 through 2030.

China market for FRP Pultruded Grating is estimated to increase from US\$ million in 2023 to US\$ million by 2030, at a CAGR of % from 2024 through 2030.

Europe market for FRP Pultruded Grating is estimated to increase from US\$ million in 2023 to US\$ million by 2030, at a CAGR of % from 2024 through 2030.

Global key FRP Pultruded Grating players cover Fibergrate, McNICHOLS, Grating Pacific, Bedford Reinforced Plastics, American Grating, etc. In terms of revenue, the global two largest companies occupied for a share nearly

% in 2023.

This report presents a comprehensive overview, market shares, and growth opportunities of FRP Pultruded Grating market by product type, application, key manufacturers and key regions and countries.

Segmentation by Type:

Phenolic Resin

Vinyl Ester


Isophthalic Polyester

Others

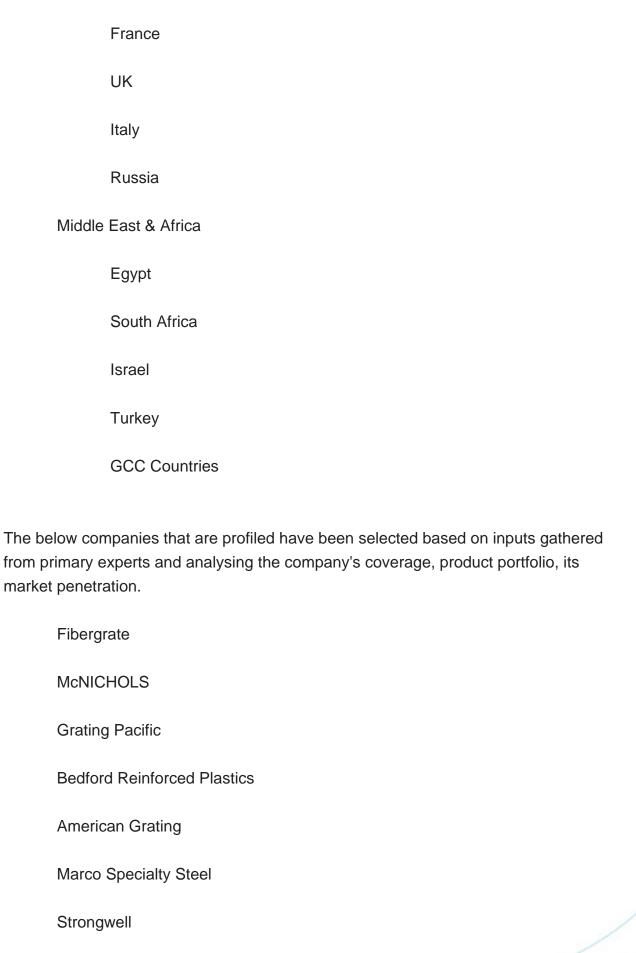
Segmentation by Application:

Industrial

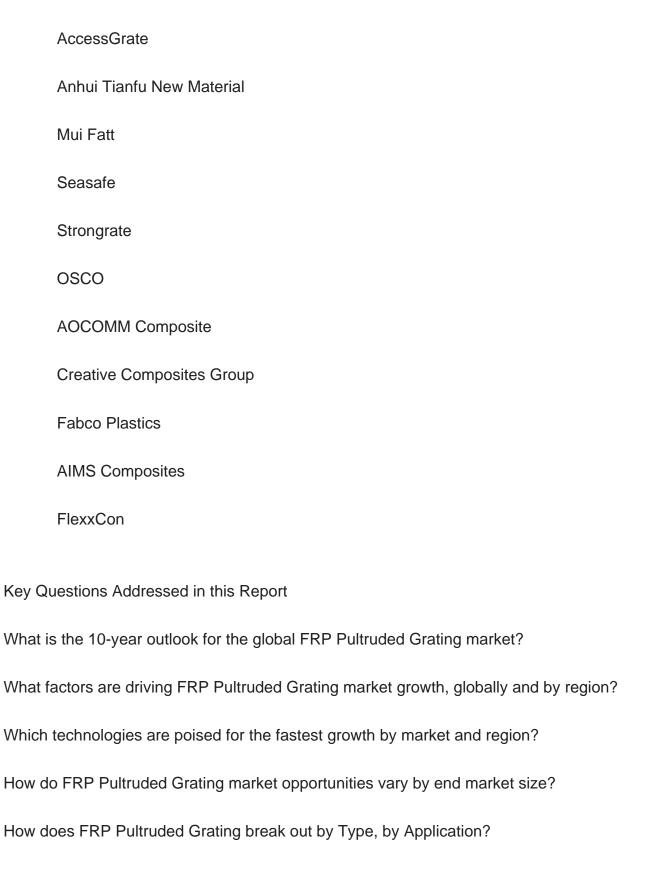














Contents

1 SCOPE OF THE REPORT

- 1.1 Market Introduction
- 1.2 Years Considered
- 1.3 Research Objectives
- 1.4 Market Research Methodology
- 1.5 Research Process and Data Source
- 1.6 Economic Indicators
- 1.7 Currency Considered
- 1.8 Market Estimation Caveats

2 EXECUTIVE SUMMARY

- 2.1 World Market Overview
 - 2.1.1 Global FRP Pultruded Grating Annual Sales 2019-2030
- 2.1.2 World Current & Future Analysis for FRP Pultruded Grating by Geographic Region, 2019, 2023 & 2030
- 2.1.3 World Current & Future Analysis for FRP Pultruded Grating by Country/Region, 2019, 2023 & 2030
- 2.2 FRP Pultruded Grating Segment by Type
 - 2.2.1 Phenolic Resin
 - 2.2.2 Vinyl Ester
 - 2.2.3 Isophthalic Polyester
 - 2.2.4 Others
- 2.3 FRP Pultruded Grating Sales by Type
 - 2.3.1 Global FRP Pultruded Grating Sales Market Share by Type (2019-2024)
 - 2.3.2 Global FRP Pultruded Grating Revenue and Market Share by Type (2019-2024)
 - 2.3.3 Global FRP Pultruded Grating Sale Price by Type (2019-2024)
- 2.4 FRP Pultruded Grating Segment by Application
 - 2.4.1 Industrial
 - 2.4.2 Architecture
 - 2.4.3 Ship
 - 2.4.4 Petrochemical
 - 2.4.5 Others
- 2.5 FRP Pultruded Grating Sales by Application
 - 2.5.1 Global FRP Pultruded Grating Sale Market Share by Application (2019-2024)
 - 2.5.2 Global FRP Pultruded Grating Revenue and Market Share by Application



(2019-2024)

2.5.3 Global FRP Pultruded Grating Sale Price by Application (2019-2024)

3 GLOBAL BY COMPANY

- 3.1 Global FRP Pultruded Grating Breakdown Data by Company
- 3.1.1 Global FRP Pultruded Grating Annual Sales by Company (2019-2024)
- 3.1.2 Global FRP Pultruded Grating Sales Market Share by Company (2019-2024)
- 3.2 Global FRP Pultruded Grating Annual Revenue by Company (2019-2024)
 - 3.2.1 Global FRP Pultruded Grating Revenue by Company (2019-2024)
 - 3.2.2 Global FRP Pultruded Grating Revenue Market Share by Company (2019-2024)
- 3.3 Global FRP Pultruded Grating Sale Price by Company
- 3.4 Key Manufacturers FRP Pultruded Grating Producing Area Distribution, Sales Area, Product Type
 - 3.4.1 Key Manufacturers FRP Pultruded Grating Product Location Distribution
 - 3.4.2 Players FRP Pultruded Grating Products Offered
- 3.5 Market Concentration Rate Analysis
 - 3.5.1 Competition Landscape Analysis
 - 3.5.2 Concentration Ratio (CR3, CR5 and CR10) & (2019-2024)
- 3.6 New Products and Potential Entrants
- 3.7 Market M&A Activity & Strategy

4 WORLD HISTORIC REVIEW FOR FRP PULTRUDED GRATING BY GEOGRAPHIC REGION

- 4.1 World Historic FRP Pultruded Grating Market Size by Geographic Region (2019-2024)
- 4.1.1 Global FRP Pultruded Grating Annual Sales by Geographic Region (2019-2024)
- 4.1.2 Global FRP Pultruded Grating Annual Revenue by Geographic Region (2019-2024)
- 4.2 World Historic FRP Pultruded Grating Market Size by Country/Region (2019-2024)
 - 4.2.1 Global FRP Pultruded Grating Annual Sales by Country/Region (2019-2024)
 - 4.2.2 Global FRP Pultruded Grating Annual Revenue by Country/Region (2019-2024)
- 4.3 Americas FRP Pultruded Grating Sales Growth
- 4.4 APAC FRP Pultruded Grating Sales Growth
- 4.5 Europe FRP Pultruded Grating Sales Growth
- 4.6 Middle East & Africa FRP Pultruded Grating Sales Growth

5 AMERICAS



- 5.1 Americas FRP Pultruded Grating Sales by Country
 - 5.1.1 Americas FRP Pultruded Grating Sales by Country (2019-2024)
 - 5.1.2 Americas FRP Pultruded Grating Revenue by Country (2019-2024)
- 5.2 Americas FRP Pultruded Grating Sales by Type (2019-2024)
- 5.3 Americas FRP Pultruded Grating Sales by Application (2019-2024)
- 5.4 United States
- 5.5 Canada
- 5.6 Mexico
- 5.7 Brazil

6 APAC

- 6.1 APAC FRP Pultruded Grating Sales by Region
- 6.1.1 APAC FRP Pultruded Grating Sales by Region (2019-2024)
- 6.1.2 APAC FRP Pultruded Grating Revenue by Region (2019-2024)
- 6.2 APAC FRP Pultruded Grating Sales by Type (2019-2024)
- 6.3 APAC FRP Pultruded Grating Sales by Application (2019-2024)
- 6.4 China
- 6.5 Japan
- 6.6 South Korea
- 6.7 Southeast Asia
- 6.8 India
- 6.9 Australia
- 6.10 China Taiwan

7 EUROPE

- 7.1 Europe FRP Pultruded Grating by Country
 - 7.1.1 Europe FRP Pultruded Grating Sales by Country (2019-2024)
 - 7.1.2 Europe FRP Pultruded Grating Revenue by Country (2019-2024)
- 7.2 Europe FRP Pultruded Grating Sales by Type (2019-2024)
- 7.3 Europe FRP Pultruded Grating Sales by Application (2019-2024)
- 7.4 Germany
- 7.5 France
- 7.6 UK
- 7.7 Italy
- 7.8 Russia



8 MIDDLE EAST & AFRICA

- 8.1 Middle East & Africa FRP Pultruded Grating by Country
 - 8.1.1 Middle East & Africa FRP Pultruded Grating Sales by Country (2019-2024)
- 8.1.2 Middle East & Africa FRP Pultruded Grating Revenue by Country (2019-2024)
- 8.2 Middle East & Africa FRP Pultruded Grating Sales by Type (2019-2024)
- 8.3 Middle East & Africa FRP Pultruded Grating Sales by Application (2019-2024)
- 8.4 Egypt
- 8.5 South Africa
- 8.6 Israel
- 8.7 Turkey
- 8.8 GCC Countries

9 MARKET DRIVERS, CHALLENGES AND TRENDS

- 9.1 Market Drivers & Growth Opportunities
- 9.2 Market Challenges & Risks
- 9.3 Industry Trends

10 MANUFACTURING COST STRUCTURE ANALYSIS

- 10.1 Raw Material and Suppliers
- 10.2 Manufacturing Cost Structure Analysis of FRP Pultruded Grating
- 10.3 Manufacturing Process Analysis of FRP Pultruded Grating
- 10.4 Industry Chain Structure of FRP Pultruded Grating

11 MARKETING, DISTRIBUTORS AND CUSTOMER

- 11.1 Sales Channel
 - 11.1.1 Direct Channels
 - 11.1.2 Indirect Channels
- 11.2 FRP Pultruded Grating Distributors
- 11.3 FRP Pultruded Grating Customer

12 WORLD FORECAST REVIEW FOR FRP PULTRUDED GRATING BY GEOGRAPHIC REGION

- 12.1 Global FRP Pultruded Grating Market Size Forecast by Region
 - 12.1.1 Global FRP Pultruded Grating Forecast by Region (2025-2030)



- 12.1.2 Global FRP Pultruded Grating Annual Revenue Forecast by Region (2025-2030)
- 12.2 Americas Forecast by Country (2025-2030)
- 12.3 APAC Forecast by Region (2025-2030)
- 12.4 Europe Forecast by Country (2025-2030)
- 12.5 Middle East & Africa Forecast by Country (2025-2030)
- 12.6 Global FRP Pultruded Grating Forecast by Type (2025-2030)
- 12.7 Global FRP Pultruded Grating Forecast by Application (2025-2030)

13 KEY PLAYERS ANALYSIS

- 13.1 Fibergrate
 - 13.1.1 Fibergrate Company Information
 - 13.1.2 Fibergrate FRP Pultruded Grating Product Portfolios and Specifications
- 13.1.3 Fibergrate FRP Pultruded Grating Sales, Revenue, Price and Gross Margin (2019-2024)
 - 13.1.4 Fibergrate Main Business Overview
 - 13.1.5 Fibergrate Latest Developments
- 13.2 McNICHOLS
 - 13.2.1 McNICHOLS Company Information
 - 13.2.2 McNICHOLS FRP Pultruded Grating Product Portfolios and Specifications
- 13.2.3 McNICHOLS FRP Pultruded Grating Sales, Revenue, Price and Gross Margin (2019-2024)
 - 13.2.4 McNICHOLS Main Business Overview
 - 13.2.5 McNICHOLS Latest Developments
- 13.3 Grating Pacific
 - 13.3.1 Grating Pacific Company Information
 - 13.3.2 Grating Pacific FRP Pultruded Grating Product Portfolios and Specifications
- 13.3.3 Grating Pacific FRP Pultruded Grating Sales, Revenue, Price and Gross Margin (2019-2024)
 - 13.3.4 Grating Pacific Main Business Overview
 - 13.3.5 Grating Pacific Latest Developments
- 13.4 Bedford Reinforced Plastics
 - 13.4.1 Bedford Reinforced Plastics Company Information
- 13.4.2 Bedford Reinforced Plastics FRP Pultruded Grating Product Portfolios and Specifications
- 13.4.3 Bedford Reinforced Plastics FRP Pultruded Grating Sales, Revenue, Price and Gross Margin (2019-2024)
 - 13.4.4 Bedford Reinforced Plastics Main Business Overview



- 13.4.5 Bedford Reinforced Plastics Latest Developments
- 13.5 American Grating
- 13.5.1 American Grating Company Information
- 13.5.2 American Grating FRP Pultruded Grating Product Portfolios and Specifications
- 13.5.3 American Grating FRP Pultruded Grating Sales, Revenue, Price and Gross Margin (2019-2024)
 - 13.5.4 American Grating Main Business Overview
 - 13.5.5 American Grating Latest Developments
- 13.6 Marco Specialty Steel
- 13.6.1 Marco Specialty Steel Company Information
- 13.6.2 Marco Specialty Steel FRP Pultruded Grating Product Portfolios and Specifications
- 13.6.3 Marco Specialty Steel FRP Pultruded Grating Sales, Revenue, Price and Gross Margin (2019-2024)
 - 13.6.4 Marco Specialty Steel Main Business Overview
 - 13.6.5 Marco Specialty Steel Latest Developments
- 13.7 Strongwell
 - 13.7.1 Strongwell Company Information
 - 13.7.2 Strongwell FRP Pultruded Grating Product Portfolios and Specifications
- 13.7.3 Strongwell FRP Pultruded Grating Sales, Revenue, Price and Gross Margin (2019-2024)
 - 13.7.4 Strongwell Main Business Overview
 - 13.7.5 Strongwell Latest Developments
- 13.8 AccessGrate
 - 13.8.1 AccessGrate Company Information
 - 13.8.2 AccessGrate FRP Pultruded Grating Product Portfolios and Specifications
- 13.8.3 AccessGrate FRP Pultruded Grating Sales, Revenue, Price and Gross Margin (2019-2024)
 - 13.8.4 AccessGrate Main Business Overview
 - 13.8.5 AccessGrate Latest Developments
- 13.9 Anhui Tianfu New Material
 - 13.9.1 Anhui Tianfu New Material Company Information
- 13.9.2 Anhui Tianfu New Material FRP Pultruded Grating Product Portfolios and Specifications
- 13.9.3 Anhui Tianfu New Material FRP Pultruded Grating Sales, Revenue, Price and Gross Margin (2019-2024)
 - 13.9.4 Anhui Tianfu New Material Main Business Overview
 - 13.9.5 Anhui Tianfu New Material Latest Developments
- 13.10 Mui Fatt



- 13.10.1 Mui Fatt Company Information
- 13.10.2 Mui Fatt FRP Pultruded Grating Product Portfolios and Specifications
- 13.10.3 Mui Fatt FRP Pultruded Grating Sales, Revenue, Price and Gross Margin (2019-2024)
 - 13.10.4 Mui Fatt Main Business Overview
 - 13.10.5 Mui Fatt Latest Developments
- 13.11 Seasafe
 - 13.11.1 Seasafe Company Information
 - 13.11.2 Seasafe FRP Pultruded Grating Product Portfolios and Specifications
- 13.11.3 Seasafe FRP Pultruded Grating Sales, Revenue, Price and Gross Margin (2019-2024)
 - 13.11.4 Seasafe Main Business Overview
- 13.11.5 Seasafe Latest Developments
- 13.12 Strongrate
 - 13.12.1 Strongrate Company Information
- 13.12.2 Strongrate FRP Pultruded Grating Product Portfolios and Specifications
- 13.12.3 Strongrate FRP Pultruded Grating Sales, Revenue, Price and Gross Margin (2019-2024)
 - 13.12.4 Strongrate Main Business Overview
 - 13.12.5 Strongrate Latest Developments
- 13.13 OSCO
 - 13.13.1 OSCO Company Information
 - 13.13.2 OSCO FRP Pultruded Grating Product Portfolios and Specifications
- 13.13.3 OSCO FRP Pultruded Grating Sales, Revenue, Price and Gross Margin (2019-2024)
 - 13.13.4 OSCO Main Business Overview
 - 13.13.5 OSCO Latest Developments
- 13.14 AOCOMM Composite
 - 13.14.1 AOCOMM Composite Company Information
- 13.14.2 AOCOMM Composite FRP Pultruded Grating Product Portfolios and Specifications
- 13.14.3 AOCOMM Composite FRP Pultruded Grating Sales, Revenue, Price and Gross Margin (2019-2024)
 - 13.14.4 AOCOMM Composite Main Business Overview
 - 13.14.5 AOCOMM Composite Latest Developments
- 13.15 Creative Composites Group
 - 13.15.1 Creative Composites Group Company Information
- 13.15.2 Creative Composites Group FRP Pultruded Grating Product Portfolios and Specifications



- 13.15.3 Creative Composites Group FRP Pultruded Grating Sales, Revenue, Price and Gross Margin (2019-2024)
 - 13.15.4 Creative Composites Group Main Business Overview
 - 13.15.5 Creative Composites Group Latest Developments
- 13.16 Fabco Plastics
 - 13.16.1 Fabco Plastics Company Information
 - 13.16.2 Fabco Plastics FRP Pultruded Grating Product Portfolios and Specifications
- 13.16.3 Fabco Plastics FRP Pultruded Grating Sales, Revenue, Price and Gross Margin (2019-2024)
 - 13.16.4 Fabco Plastics Main Business Overview
 - 13.16.5 Fabco Plastics Latest Developments
- 13.17 AIMS Composites
 - 13.17.1 AIMS Composites Company Information
- 13.17.2 AIMS Composites FRP Pultruded Grating Product Portfolios and Specifications
- 13.17.3 AIMS Composites FRP Pultruded Grating Sales, Revenue, Price and Gross Margin (2019-2024)
 - 13.17.4 AIMS Composites Main Business Overview
 - 13.17.5 AIMS Composites Latest Developments
- 13.18 FlexxCon
 - 13.18.1 FlexxCon Company Information
 - 13.18.2 FlexxCon FRP Pultruded Grating Product Portfolios and Specifications
- 13.18.3 FlexxCon FRP Pultruded Grating Sales, Revenue, Price and Gross Margin (2019-2024)
- 13.18.4 FlexxCon Main Business Overview
- 13.18.5 FlexxCon Latest Developments

14 RESEARCH FINDINGS AND CONCLUSION



List Of Tables

LIST OF TABLES

- Table 1. FRP Pultruded Grating Annual Sales CAGR by Geographic Region (2019,
- 2023 & 2030) & (\$ millions)
- Table 2. FRP Pultruded Grating Annual Sales CAGR by Country/Region (2019, 2023 &
- 2030) & (\$ millions)
- Table 3. Major Players of Phenolic Resin
- Table 4. Major Players of Vinyl Ester
- Table 5. Major Players of Isophthalic Polyester
- Table 6. Major Players of Others
- Table 7. Global FRP Pultruded Grating Sales by Type (2019-2024) & (Tons)
- Table 8. Global FRP Pultruded Grating Sales Market Share by Type (2019-2024)
- Table 9. Global FRP Pultruded Grating Revenue by Type (2019-2024) & (\$ million)
- Table 10. Global FRP Pultruded Grating Revenue Market Share by Type (2019-2024)
- Table 11. Global FRP Pultruded Grating Sale Price by Type (2019-2024) & (US\$/Ton)
- Table 12. Global FRP Pultruded Grating Sale by Application (2019-2024) & (Tons)
- Table 13. Global FRP Pultruded Grating Sale Market Share by Application (2019-2024)
- Table 14. Global FRP Pultruded Grating Revenue by Application (2019-2024) & (\$ million)
- Table 15. Global FRP Pultruded Grating Revenue Market Share by Application (2019-2024)
- Table 16. Global FRP Pultruded Grating Sale Price by Application (2019-2024) & (US\$/Ton)
- Table 17. Global FRP Pultruded Grating Sales by Company (2019-2024) & (Tons)
- Table 18. Global FRP Pultruded Grating Sales Market Share by Company (2019-2024)
- Table 19. Global FRP Pultruded Grating Revenue by Company (2019-2024) & (\$ millions)
- Table 20. Global FRP Pultruded Grating Revenue Market Share by Company (2019-2024)
- Table 21. Global FRP Pultruded Grating Sale Price by Company (2019-2024) & (US\$/Ton)
- Table 22. Key Manufacturers FRP Pultruded Grating Producing Area Distribution and Sales Area
- Table 23. Players FRP Pultruded Grating Products Offered
- Table 24. FRP Pultruded Grating Concentration Ratio (CR3, CR5 and CR10) & (2019-2024)
- Table 25. New Products and Potential Entrants



- Table 26. Market M&A Activity & Strategy
- Table 27. Global FRP Pultruded Grating Sales by Geographic Region (2019-2024) & (Tons)
- Table 28. Global FRP Pultruded Grating Sales Market Share Geographic Region (2019-2024)
- Table 29. Global FRP Pultruded Grating Revenue by Geographic Region (2019-2024) & (\$ millions)
- Table 30. Global FRP Pultruded Grating Revenue Market Share by Geographic Region (2019-2024)
- Table 31. Global FRP Pultruded Grating Sales by Country/Region (2019-2024) & (Tons)
- Table 32. Global FRP Pultruded Grating Sales Market Share by Country/Region (2019-2024)
- Table 33. Global FRP Pultruded Grating Revenue by Country/Region (2019-2024) & (\$ millions)
- Table 34. Global FRP Pultruded Grating Revenue Market Share by Country/Region (2019-2024)
- Table 35. Americas FRP Pultruded Grating Sales by Country (2019-2024) & (Tons)
- Table 36. Americas FRP Pultruded Grating Sales Market Share by Country (2019-2024)
- Table 37. Americas FRP Pultruded Grating Revenue by Country (2019-2024) & (\$ millions)
- Table 38. Americas FRP Pultruded Grating Sales by Type (2019-2024) & (Tons)
- Table 39. Americas FRP Pultruded Grating Sales by Application (2019-2024) & (Tons)
- Table 40. APAC FRP Pultruded Grating Sales by Region (2019-2024) & (Tons)
- Table 41. APAC FRP Pultruded Grating Sales Market Share by Region (2019-2024)
- Table 42. APAC FRP Pultruded Grating Revenue by Region (2019-2024) & (\$ millions)
- Table 43. APAC FRP Pultruded Grating Sales by Type (2019-2024) & (Tons)
- Table 44. APAC FRP Pultruded Grating Sales by Application (2019-2024) & (Tons)
- Table 45. Europe FRP Pultruded Grating Sales by Country (2019-2024) & (Tons)
- Table 46. Europe FRP Pultruded Grating Revenue by Country (2019-2024) & (\$ millions)
- Table 47. Europe FRP Pultruded Grating Sales by Type (2019-2024) & (Tons)
- Table 48. Europe FRP Pultruded Grating Sales by Application (2019-2024) & (Tons)
- Table 49. Middle East & Africa FRP Pultruded Grating Sales by Country (2019-2024) & (Tons)
- Table 50. Middle East & Africa FRP Pultruded Grating Revenue Market Share by Country (2019-2024)
- Table 51. Middle East & Africa FRP Pultruded Grating Sales by Type (2019-2024) & (Tons)
- Table 52. Middle East & Africa FRP Pultruded Grating Sales by Application (2019-2024)



- & (Tons)
- Table 53. Key Market Drivers & Growth Opportunities of FRP Pultruded Grating
- Table 54. Key Market Challenges & Risks of FRP Pultruded Grating
- Table 55. Key Industry Trends of FRP Pultruded Grating
- Table 56. FRP Pultruded Grating Raw Material
- Table 57. Key Suppliers of Raw Materials
- Table 58. FRP Pultruded Grating Distributors List
- Table 59. FRP Pultruded Grating Customer List
- Table 60. Global FRP Pultruded Grating Sales Forecast by Region (2025-2030) & (Tons)
- Table 61. Global FRP Pultruded Grating Revenue Forecast by Region (2025-2030) & (\$ millions)
- Table 62. Americas FRP Pultruded Grating Sales Forecast by Country (2025-2030) & (Tons)
- Table 63. Americas FRP Pultruded Grating Annual Revenue Forecast by Country (2025-2030) & (\$ millions)
- Table 64. APAC FRP Pultruded Grating Sales Forecast by Region (2025-2030) & (Tons)
- Table 65. APAC FRP Pultruded Grating Annual Revenue Forecast by Region (2025-2030) & (\$ millions)
- Table 66. Europe FRP Pultruded Grating Sales Forecast by Country (2025-2030) & (Tons)
- Table 67. Europe FRP Pultruded Grating Revenue Forecast by Country (2025-2030) & (\$ millions)
- Table 68. Middle East & Africa FRP Pultruded Grating Sales Forecast by Country (2025-2030) & (Tons)
- Table 69. Middle East & Africa FRP Pultruded Grating Revenue Forecast by Country (2025-2030) & (\$ millions)
- Table 70. Global FRP Pultruded Grating Sales Forecast by Type (2025-2030) & (Tons)
- Table 71. Global FRP Pultruded Grating Revenue Forecast by Type (2025-2030) & (\$ millions)
- Table 72. Global FRP Pultruded Grating Sales Forecast by Application (2025-2030) & (Tons)
- Table 73. Global FRP Pultruded Grating Revenue Forecast by Application (2025-2030) & (\$ millions)
- Table 74. Fibergrate Basic Information, FRP Pultruded Grating Manufacturing Base, Sales Area and Its Competitors
- Table 75. Fibergrate FRP Pultruded Grating Product Portfolios and Specifications
- Table 76. Fibergrate FRP Pultruded Grating Sales (Tons), Revenue (\$ Million), Price



(US\$/Ton) and Gross Margin (2019-2024)

Table 77. Fibergrate Main Business

Table 78. Fibergrate Latest Developments

Table 79. McNICHOLS Basic Information, FRP Pultruded Grating Manufacturing Base,

Sales Area and Its Competitors

Table 80. McNICHOLS FRP Pultruded Grating Product Portfolios and Specifications

Table 81. McNICHOLS FRP Pultruded Grating Sales (Tons), Revenue (\$ Million), Price

(US\$/Ton) and Gross Margin (2019-2024)

Table 82. McNICHOLS Main Business

Table 83. McNICHOLS Latest Developments

Table 84. Grating Pacific Basic Information, FRP Pultruded Grating Manufacturing

Base, Sales Area and Its Competitors

Table 85. Grating Pacific FRP Pultruded Grating Product Portfolios and Specifications

Table 86. Grating Pacific FRP Pultruded Grating Sales (Tons), Revenue (\$ Million),

Price (US\$/Ton) and Gross Margin (2019-2024)

Table 87. Grating Pacific Main Business

Table 88. Grating Pacific Latest Developments

Table 89. Bedford Reinforced Plastics Basic Information, FRP Pultruded Grating

Manufacturing Base, Sales Area and Its Competitors

Table 90. Bedford Reinforced Plastics FRP Pultruded Grating Product Portfolios and

Specifications

Table 91. Bedford Reinforced Plastics FRP Pultruded Grating Sales (Tons), Revenue (\$

Million), Price (US\$/Ton) and Gross Margin (2019-2024)

Table 92. Bedford Reinforced Plastics Main Business

Table 93. Bedford Reinforced Plastics Latest Developments

Table 94. American Grating Basic Information, FRP Pultruded Grating Manufacturing

Base, Sales Area and Its Competitors

Table 95. American Grating FRP Pultruded Grating Product Portfolios and

Specifications

Table 96. American Grating FRP Pultruded Grating Sales (Tons), Revenue (\$ Million),

Price (US\$/Ton) and Gross Margin (2019-2024)

Table 97. American Grating Main Business

Table 98. American Grating Latest Developments

Table 99. Marco Specialty Steel Basic Information, FRP Pultruded Grating

Manufacturing Base, Sales Area and Its Competitors

Table 100. Marco Specialty Steel FRP Pultruded Grating Product Portfolios and

Specifications

Table 101. Marco Specialty Steel FRP Pultruded Grating Sales (Tons), Revenue (\$

Million), Price (US\$/Ton) and Gross Margin (2019-2024)



- Table 102. Marco Specialty Steel Main Business
- Table 103. Marco Specialty Steel Latest Developments
- Table 104. Strongwell Basic Information, FRP Pultruded Grating Manufacturing Base,
- Sales Area and Its Competitors
- Table 105. Strongwell FRP Pultruded Grating Product Portfolios and Specifications
- Table 106. Strongwell FRP Pultruded Grating Sales (Tons), Revenue (\$ Million), Price
- (US\$/Ton) and Gross Margin (2019-2024)
- Table 107. Strongwell Main Business
- Table 108. Strongwell Latest Developments
- Table 109. AccessGrate Basic Information, FRP Pultruded Grating Manufacturing Base,
- Sales Area and Its Competitors
- Table 110. AccessGrate FRP Pultruded Grating Product Portfolios and Specifications
- Table 111. AccessGrate FRP Pultruded Grating Sales (Tons), Revenue (\$ Million),
- Price (US\$/Ton) and Gross Margin (2019-2024)
- Table 112. AccessGrate Main Business
- Table 113. AccessGrate Latest Developments
- Table 114. Anhui Tianfu New Material Basic Information, FRP Pultruded Grating
- Manufacturing Base, Sales Area and Its Competitors
- Table 115. Anhui Tianfu New Material FRP Pultruded Grating Product Portfolios and Specifications
- Table 116. Anhui Tianfu New Material FRP Pultruded Grating Sales (Tons), Revenue (\$
- Million), Price (US\$/Ton) and Gross Margin (2019-2024)
- Table 117. Anhui Tianfu New Material Main Business
- Table 118. Anhui Tianfu New Material Latest Developments
- Table 119. Mui Fatt Basic Information, FRP Pultruded Grating Manufacturing Base,
- Sales Area and Its Competitors
- Table 120. Mui Fatt FRP Pultruded Grating Product Portfolios and Specifications
- Table 121. Mui Fatt FRP Pultruded Grating Sales (Tons), Revenue (\$ Million), Price
- (US\$/Ton) and Gross Margin (2019-2024)
- Table 122. Mui Fatt Main Business
- Table 123. Mui Fatt Latest Developments
- Table 124. Seasafe Basic Information, FRP Pultruded Grating Manufacturing Base,
- Sales Area and Its Competitors
- Table 125. Seasafe FRP Pultruded Grating Product Portfolios and Specifications
- Table 126. Seasafe FRP Pultruded Grating Sales (Tons), Revenue (\$ Million), Price
- (US\$/Ton) and Gross Margin (2019-2024)
- Table 127. Seasafe Main Business
- Table 128. Seasafe Latest Developments
- Table 129. Strongrate Basic Information, FRP Pultruded Grating Manufacturing Base,



Sales Area and Its Competitors

Table 130. Strongrate FRP Pultruded Grating Product Portfolios and Specifications

Table 131. Strongrate FRP Pultruded Grating Sales (Tons), Revenue (\$ Million), Price

(US\$/Ton) and Gross Margin (2019-2024)

Table 132. Strongrate Main Business

Table 133. Strongrate Latest Developments

Table 134. OSCO Basic Information, FRP Pultruded Grating Manufacturing Base, Sales

Area and Its Competitors

Table 135. OSCO FRP Pultruded Grating Product Portfolios and Specifications

Table 136. OSCO FRP Pultruded Grating Sales (Tons), Revenue (\$ Million), Price

(US\$/Ton) and Gross Margin (2019-2024)

Table 137. OSCO Main Business

Table 138. OSCO Latest Developments

Table 139. AOCOMM Composite Basic Information, FRP Pultruded Grating

Manufacturing Base, Sales Area and Its Competitors

Table 140. AOCOMM Composite FRP Pultruded Grating Product Portfolios and

Specifications

Table 141. AOCOMM Composite FRP Pultruded Grating Sales (Tons), Revenue (\$

Million), Price (US\$/Ton) and Gross Margin (2019-2024)

Table 142. AOCOMM Composite Main Business

Table 143. AOCOMM Composite Latest Developments

Table 144. Creative Composites Group Basic Information, FRP Pultruded Grating

Manufacturing Base, Sales Area and Its Competitors

Table 145. Creative Composites Group FRP Pultruded Grating Product Portfolios and

Specifications

Table 146. Creative Composites Group FRP Pultruded Grating Sales (Tons), Revenue

(\$ Million), Price (US\$/Ton) and Gross Margin (2019-2024)

Table 147. Creative Composites Group Main Business

Table 148. Creative Composites Group Latest Developments

Table 149. Fabco Plastics Basic Information, FRP Pultruded Grating Manufacturing

Base, Sales Area and Its Competitors

Table 150. Fabco Plastics FRP Pultruded Grating Product Portfolios and Specifications

Table 151. Fabco Plastics FRP Pultruded Grating Sales (Tons), Revenue (\$ Million),

Price (US\$/Ton) and Gross Margin (2019-2024)

Table 152. Fabco Plastics Main Business

Table 153. Fabco Plastics Latest Developments

Table 154. AIMS Composites Basic Information, FRP Pultruded Grating Manufacturing

Base, Sales Area and Its Competitors

Table 155. AIMS Composites FRP Pultruded Grating Product Portfolios and



Specifications

Table 156. AIMS Composites FRP Pultruded Grating Sales (Tons), Revenue (\$ Million),

Price (US\$/Ton) and Gross Margin (2019-2024)

Table 157. AIMS Composites Main Business

Table 158. AIMS Composites Latest Developments

Table 159. FlexxCon Basic Information, FRP Pultruded Grating Manufacturing Base,

Sales Area and Its Competitors

Table 160. FlexxCon FRP Pultruded Grating Product Portfolios and Specifications

Table 161. FlexxCon FRP Pultruded Grating Sales (Tons), Revenue (\$ Million), Price

(US\$/Ton) and Gross Margin (2019-2024)

Table 162. FlexxCon Main Business

Table 163. FlexxCon Latest Developments



List Of Figures

LIST OF FIGURES

- Figure 1. Picture of FRP Pultruded Grating
- Figure 2. FRP Pultruded Grating Report Years Considered
- Figure 3. Research Objectives
- Figure 4. Research Methodology
- Figure 5. Research Process and Data Source
- Figure 6. Global FRP Pultruded Grating Sales Growth Rate 2019-2030 (Tons)
- Figure 7. Global FRP Pultruded Grating Revenue Growth Rate 2019-2030 (\$ millions)
- Figure 8. FRP Pultruded Grating Sales by Geographic Region (2019, 2023 & 2030) & (\$ millions)
- Figure 9. FRP Pultruded Grating Sales Market Share by Country/Region (2023)
- Figure 10. FRP Pultruded Grating Sales Market Share by Country/Region (2019, 2023 & 2030)
- Figure 11. Product Picture of Phenolic Resin
- Figure 12. Product Picture of Vinyl Ester
- Figure 13. Product Picture of Isophthalic Polyester
- Figure 14. Product Picture of Others
- Figure 15. Global FRP Pultruded Grating Sales Market Share by Type in 2023
- Figure 16. Global FRP Pultruded Grating Revenue Market Share by Type (2019-2024)
- Figure 17. FRP Pultruded Grating Consumed in Industrial
- Figure 18. Global FRP Pultruded Grating Market: Industrial (2019-2024) & (Tons)
- Figure 19. FRP Pultruded Grating Consumed in Architecture
- Figure 20. Global FRP Pultruded Grating Market: Architecture (2019-2024) & (Tons)
- Figure 21. FRP Pultruded Grating Consumed in Ship
- Figure 22. Global FRP Pultruded Grating Market: Ship (2019-2024) & (Tons)
- Figure 23. FRP Pultruded Grating Consumed in Petrochemical
- Figure 24. Global FRP Pultruded Grating Market: Petrochemical (2019-2024) & (Tons)
- Figure 25. FRP Pultruded Grating Consumed in Others
- Figure 26. Global FRP Pultruded Grating Market: Others (2019-2024) & (Tons)
- Figure 27. Global FRP Pultruded Grating Sale Market Share by Application (2023)
- Figure 28. Global FRP Pultruded Grating Revenue Market Share by Application in 2023
- Figure 29. FRP Pultruded Grating Sales by Company in 2023 (Tons)
- Figure 30. Global FRP Pultruded Grating Sales Market Share by Company in 2023
- Figure 31. FRP Pultruded Grating Revenue by Company in 2023 (\$ millions)
- Figure 32. Global FRP Pultruded Grating Revenue Market Share by Company in 2023
- Figure 33. Global FRP Pultruded Grating Sales Market Share by Geographic Region



(2019-2024)

- Figure 34. Global FRP Pultruded Grating Revenue Market Share by Geographic Region in 2023
- Figure 35. Americas FRP Pultruded Grating Sales 2019-2024 (Tons)
- Figure 36. Americas FRP Pultruded Grating Revenue 2019-2024 (\$ millions)
- Figure 37. APAC FRP Pultruded Grating Sales 2019-2024 (Tons)
- Figure 38. APAC FRP Pultruded Grating Revenue 2019-2024 (\$ millions)
- Figure 39. Europe FRP Pultruded Grating Sales 2019-2024 (Tons)
- Figure 40. Europe FRP Pultruded Grating Revenue 2019-2024 (\$ millions)
- Figure 41. Middle East & Africa FRP Pultruded Grating Sales 2019-2024 (Tons)
- Figure 42. Middle East & Africa FRP Pultruded Grating Revenue 2019-2024 (\$ millions)
- Figure 43. Americas FRP Pultruded Grating Sales Market Share by Country in 2023
- Figure 44. Americas FRP Pultruded Grating Revenue Market Share by Country (2019-2024)
- Figure 45. Americas FRP Pultruded Grating Sales Market Share by Type (2019-2024)
- Figure 46. Americas FRP Pultruded Grating Sales Market Share by Application (2019-2024)
- Figure 47. United States FRP Pultruded Grating Revenue Growth 2019-2024 (\$ millions)
- Figure 48. Canada FRP Pultruded Grating Revenue Growth 2019-2024 (\$ millions)
- Figure 49. Mexico FRP Pultruded Grating Revenue Growth 2019-2024 (\$ millions)
- Figure 50. Brazil FRP Pultruded Grating Revenue Growth 2019-2024 (\$ millions)
- Figure 51. APAC FRP Pultruded Grating Sales Market Share by Region in 2023
- Figure 52. APAC FRP Pultruded Grating Revenue Market Share by Region (2019-2024)
- Figure 53. APAC FRP Pultruded Grating Sales Market Share by Type (2019-2024)
- Figure 54. APAC FRP Pultruded Grating Sales Market Share by Application (2019-2024)
- Figure 55. China FRP Pultruded Grating Revenue Growth 2019-2024 (\$ millions)
- Figure 56. Japan FRP Pultruded Grating Revenue Growth 2019-2024 (\$ millions)
- Figure 57. South Korea FRP Pultruded Grating Revenue Growth 2019-2024 (\$ millions)
- Figure 58. Southeast Asia FRP Pultruded Grating Revenue Growth 2019-2024 (\$ millions)
- Figure 59. India FRP Pultruded Grating Revenue Growth 2019-2024 (\$ millions)
- Figure 60. Australia FRP Pultruded Grating Revenue Growth 2019-2024 (\$ millions)
- Figure 61. China Taiwan FRP Pultruded Grating Revenue Growth 2019-2024 (\$ millions)
- Figure 62. Europe FRP Pultruded Grating Sales Market Share by Country in 2023
- Figure 63. Europe FRP Pultruded Grating Revenue Market Share by Country (2019-2024)



- Figure 64. Europe FRP Pultruded Grating Sales Market Share by Type (2019-2024)
- Figure 65. Europe FRP Pultruded Grating Sales Market Share by Application (2019-2024)
- Figure 66. Germany FRP Pultruded Grating Revenue Growth 2019-2024 (\$ millions)
- Figure 67. France FRP Pultruded Grating Revenue Growth 2019-2024 (\$ millions)
- Figure 68. UK FRP Pultruded Grating Revenue Growth 2019-2024 (\$ millions)
- Figure 69. Italy FRP Pultruded Grating Revenue Growth 2019-2024 (\$ millions)
- Figure 70. Russia FRP Pultruded Grating Revenue Growth 2019-2024 (\$ millions)
- Figure 71. Middle East & Africa FRP Pultruded Grating Sales Market Share by Country (2019-2024)
- Figure 72. Middle East & Africa FRP Pultruded Grating Sales Market Share by Type (2019-2024)
- Figure 73. Middle East & Africa FRP Pultruded Grating Sales Market Share by Application (2019-2024)
- Figure 74. Egypt FRP Pultruded Grating Revenue Growth 2019-2024 (\$ millions)
- Figure 75. South Africa FRP Pultruded Grating Revenue Growth 2019-2024 (\$ millions)
- Figure 76. Israel FRP Pultruded Grating Revenue Growth 2019-2024 (\$ millions)
- Figure 77. Turkey FRP Pultruded Grating Revenue Growth 2019-2024 (\$ millions)
- Figure 78. GCC Countries FRP Pultruded Grating Revenue Growth 2019-2024 (\$ millions)
- Figure 79. Manufacturing Cost Structure Analysis of FRP Pultruded Grating in 2023
- Figure 80. Manufacturing Process Analysis of FRP Pultruded Grating
- Figure 81. Industry Chain Structure of FRP Pultruded Grating
- Figure 82. Channels of Distribution
- Figure 83. Global FRP Pultruded Grating Sales Market Forecast by Region (2025-2030)
- Figure 84. Global FRP Pultruded Grating Revenue Market Share Forecast by Region (2025-2030)
- Figure 85. Global FRP Pultruded Grating Sales Market Share Forecast by Type (2025-2030)
- Figure 86. Global FRP Pultruded Grating Revenue Market Share Forecast by Type (2025-2030)
- Figure 87. Global FRP Pultruded Grating Sales Market Share Forecast by Application (2025-2030)
- Figure 88. Global FRP Pultruded Grating Revenue Market Share Forecast by Application (2025-2030)



I would like to order

Product name: Global FRP Pultruded Grating Market Growth 2024-2030 Product link: https://marketpublishers.com/r/GD9606DB3CB6EN.html

Price: US\$ 3,660.00 (Single User License / Electronic Delivery)

If you want to order Corporate License or Hard Copy, please, contact our Customer

Service:

info@marketpublishers.com

Payment

First name:

To pay by Credit Card (Visa, MasterCard, American Express, PayPal), please, click button on product page https://marketpublishers.com/r/GD9606DB3CB6EN.html

To pay by Wire Transfer, please, fill in your contact details in the form below:

Last name:	
Email:	
Company:	
Address:	
City:	
Zip code:	
Country:	
Tel:	
Fax:	
Your message:	
	**All fields are required
	Custumer signature

To place an order via fax simply print this form, fill in the information below and fax the completed form to +44 20 7900 3970

& Conditions at https://marketpublishers.com/docs/terms.html

Please, note that by ordering from marketpublishers.com you are agreeing to our Terms