

Global Frozen Vegan Pizza Market Growth 2023-2029

https://marketpublishers.com/r/GFA7EB2E1ED7EN.html

Date: July 2023

Pages: 119

Price: US\$ 3,660.00 (Single User License)

ID: GFA7EB2E1ED7EN

Abstracts

The report requires updating with new data and is sent in 48 hours after order is placed.

According to our (LP Info Research) latest study, the global Frozen Vegan Pizza market size was valued at US\$ 1129.9 million in 2022. With growing demand in downstream market and recovery from influence of COVID-19 and the Russia-Ukraine War, the Frozen Vegan Pizza is forecast to a readjusted size of US\$ 1921.9 million by 2029 with a CAGR of 7.9% during review period.

The research report highlights the growth potential of the global Frozen Vegan Pizza market. With recovery from influence of COVID-19 and the Russia-Ukraine War, Frozen Vegan Pizza are expected to show stable growth in the future market. However, product differentiation, reducing costs, and supply chain optimization remain crucial for the widespread adoption of Frozen Vegan Pizza. Market players need to invest in research and development, forge strategic partnerships, and align their offerings with evolving consumer preferences to capitalize on the immense opportunities presented by the Frozen Vegan Pizza market.

Key Features:

The report on Frozen Vegan Pizza market reflects various aspects and provide valuable insights into the industry.

Market Size and Growth: The research report provide an overview of the current size and growth of the Frozen Vegan Pizza market. It may include historical data, market segmentation by Type (e.g., Meat Substitute Pizza, Veggie Pizza), and regional breakdowns.

Market Drivers and Challenges: The report can identify and analyse the factors driving



the growth of the Frozen Vegan Pizza market, such as government regulations, environmental concerns, technological advancements, and changing consumer preferences. It can also highlight the challenges faced by the industry, including infrastructure limitations, range anxiety, and high upfront costs.

Competitive Landscape: The research report provides analysis of the competitive landscape within the Frozen Vegan Pizza market. It includes profiles of key players, their market share, strategies, and product offerings. The report can also highlight emerging players and their potential impact on the market.

Technological Developments: The research report can delve into the latest technological developments in the Frozen Vegan Pizza industry. This include advancements in Frozen Vegan Pizza technology, Frozen Vegan Pizza new entrants, Frozen Vegan Pizza new investment, and other innovations that are shaping the future of Frozen Vegan Pizza.

Downstream Procumbent Preference: The report can shed light on customer procumbent behaviour and adoption trends in the Frozen Vegan Pizza market. It includes factors influencing customer ' purchasing decisions, preferences for Frozen Vegan Pizza product.

Government Policies and Incentives: The research report analyse the impact of government policies and incentives on the Frozen Vegan Pizza market. This may include an assessment of regulatory frameworks, subsidies, tax incentives, and other measures aimed at promoting Frozen Vegan Pizza market. The report also evaluates the effectiveness of these policies in driving market growth.

Environmental Impact and Sustainability: The research report assess the environmental impact and sustainability aspects of the Frozen Vegan Pizza market.

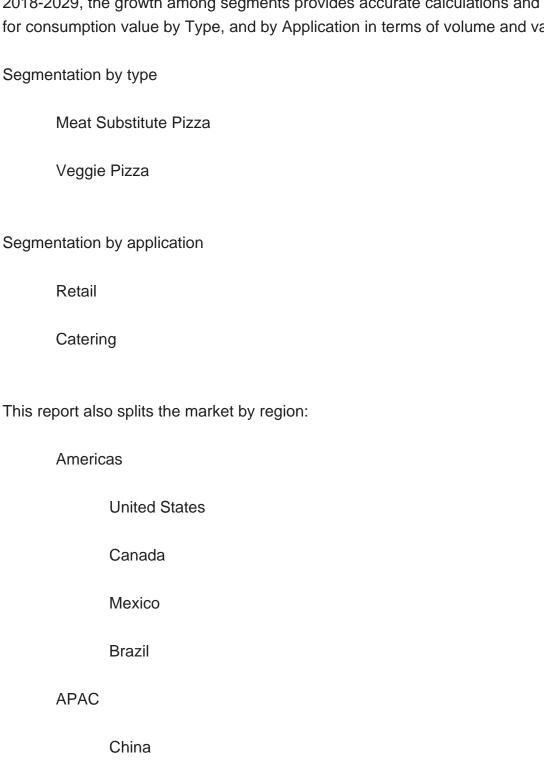
Market Forecasts and Future Outlook: Based on the analysis conducted, the research report provide market forecasts and outlook for the Frozen Vegan Pizza industry. This includes projections of market size, growth rates, regional trends, and predictions on technological advancements and policy developments.

Recommendations and Opportunities: The report conclude with recommendations for industry stakeholders, policymakers, and investors. It highlights potential opportunities for market players to capitalize on emerging trends, overcome challenges, and contribute to the growth and development of the Frozen Vegan Pizza market.



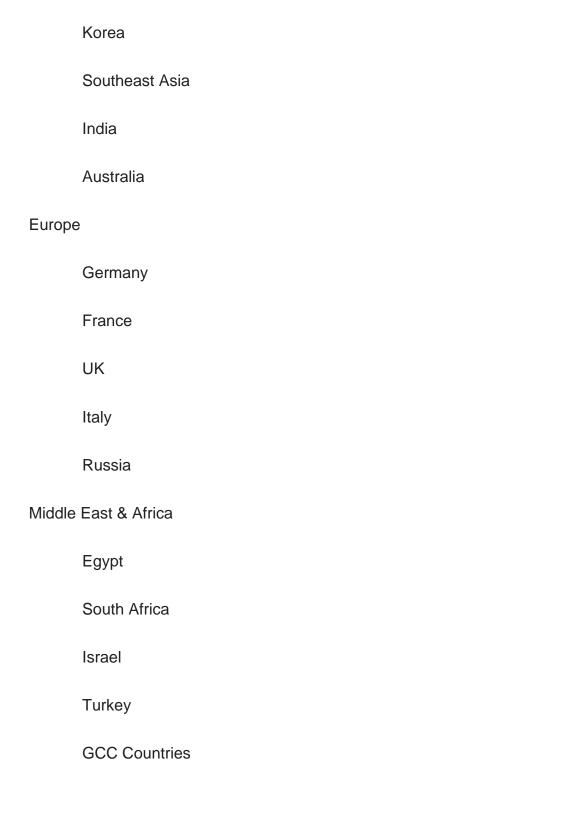
Market Segmentation:

Frozen Vegan Pizza market is split by Type and by Application. For the period 2018-2029, the growth among segments provides accurate calculations and forecasts for consumption value by Type, and by Application in terms of volume and value.



Japan

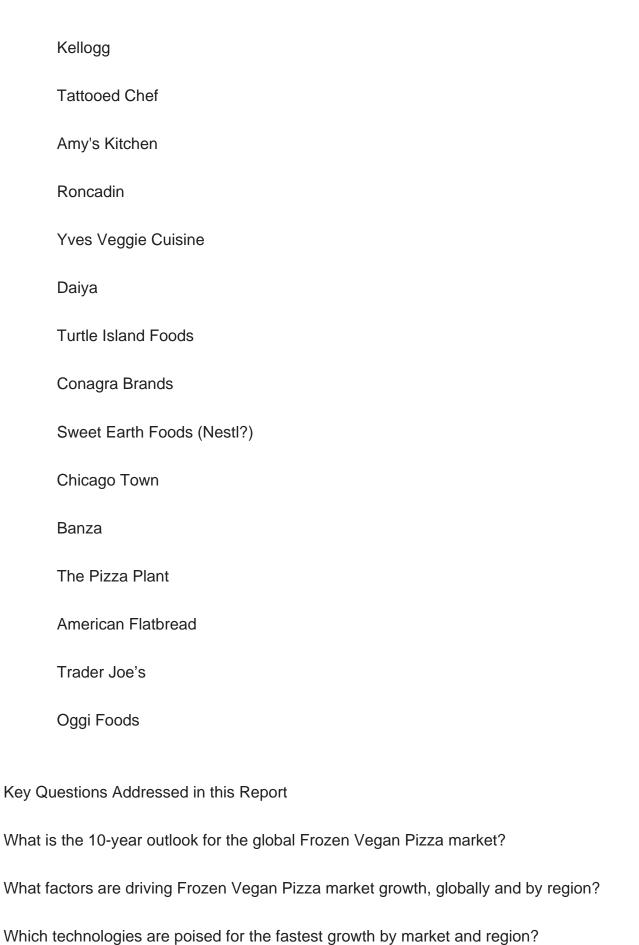




The below companies that are profiled have been selected based on inputs gathered from primary experts and analyzing the company's coverage, product portfolio, its market penetration.

Beyond Meat







How do Frozen Vegan Pizza market opportunities vary by end market size?

How does Frozen Vegan Pizza break out type, application?

What are the influences of COVID-19 and Russia-Ukraine war?



Contents

1 SCOPE OF THE REPORT

- 1.1 Market Introduction
- 1.2 Years Considered
- 1.3 Research Objectives
- 1.4 Market Research Methodology
- 1.5 Research Process and Data Source
- 1.6 Economic Indicators
- 1.7 Currency Considered
- 1.8 Market Estimation Caveats

2 EXECUTIVE SUMMARY

- 2.1 World Market Overview
 - 2.1.1 Global Frozen Vegan Pizza Annual Sales 2018-2029
- 2.1.2 World Current & Future Analysis for Frozen Vegan Pizza by Geographic Region, 2018, 2022 & 2029
- 2.1.3 World Current & Future Analysis for Frozen Vegan Pizza by Country/Region, 2018, 2022 & 2029
- 2.2 Frozen Vegan Pizza Segment by Type
 - 2.2.1 Meat Substitute Pizza
 - 2.2.2 Veggie Pizza
- 2.3 Frozen Vegan Pizza Sales by Type
 - 2.3.1 Global Frozen Vegan Pizza Sales Market Share by Type (2018-2023)
 - 2.3.2 Global Frozen Vegan Pizza Revenue and Market Share by Type (2018-2023)
 - 2.3.3 Global Frozen Vegan Pizza Sale Price by Type (2018-2023)
- 2.4 Frozen Vegan Pizza Segment by Application
 - 2.4.1 Retail
 - 2.4.2 Catering
- 2.5 Frozen Vegan Pizza Sales by Application
 - 2.5.1 Global Frozen Vegan Pizza Sale Market Share by Application (2018-2023)
- 2.5.2 Global Frozen Vegan Pizza Revenue and Market Share by Application (2018-2023)
 - 2.5.3 Global Frozen Vegan Pizza Sale Price by Application (2018-2023)

3 GLOBAL FROZEN VEGAN PIZZA BY COMPANY



- 3.1 Global Frozen Vegan Pizza Breakdown Data by Company
 - 3.1.1 Global Frozen Vegan Pizza Annual Sales by Company (2018-2023)
 - 3.1.2 Global Frozen Vegan Pizza Sales Market Share by Company (2018-2023)
- 3.2 Global Frozen Vegan Pizza Annual Revenue by Company (2018-2023)
 - 3.2.1 Global Frozen Vegan Pizza Revenue by Company (2018-2023)
- 3.2.2 Global Frozen Vegan Pizza Revenue Market Share by Company (2018-2023)
- 3.3 Global Frozen Vegan Pizza Sale Price by Company
- 3.4 Key Manufacturers Frozen Vegan Pizza Producing Area Distribution, Sales Area, Product Type
- 3.4.1 Key Manufacturers Frozen Vegan Pizza Product Location Distribution
- 3.4.2 Players Frozen Vegan Pizza Products Offered
- 3.5 Market Concentration Rate Analysis
 - 3.5.1 Competition Landscape Analysis
 - 3.5.2 Concentration Ratio (CR3, CR5 and CR10) & (2018-2023)
- 3.6 New Products and Potential Entrants
- 3.7 Mergers & Acquisitions, Expansion

4 WORLD HISTORIC REVIEW FOR FROZEN VEGAN PIZZA BY GEOGRAPHIC REGION

- 4.1 World Historic Frozen Vegan Pizza Market Size by Geographic Region (2018-2023)
 - 4.1.1 Global Frozen Vegan Pizza Annual Sales by Geographic Region (2018-2023)
- 4.1.2 Global Frozen Vegan Pizza Annual Revenue by Geographic Region (2018-2023)
- 4.2 World Historic Frozen Vegan Pizza Market Size by Country/Region (2018-2023)
 - 4.2.1 Global Frozen Vegan Pizza Annual Sales by Country/Region (2018-2023)
 - 4.2.2 Global Frozen Vegan Pizza Annual Revenue by Country/Region (2018-2023)
- 4.3 Americas Frozen Vegan Pizza Sales Growth
- 4.4 APAC Frozen Vegan Pizza Sales Growth
- 4.5 Europe Frozen Vegan Pizza Sales Growth
- 4.6 Middle East & Africa Frozen Vegan Pizza Sales Growth

5 AMERICAS

- 5.1 Americas Frozen Vegan Pizza Sales by Country
 - 5.1.1 Americas Frozen Vegan Pizza Sales by Country (2018-2023)
 - 5.1.2 Americas Frozen Vegan Pizza Revenue by Country (2018-2023)
- 5.2 Americas Frozen Vegan Pizza Sales by Type
- 5.3 Americas Frozen Vegan Pizza Sales by Application
- 5.4 United States



- 5.5 Canada
- 5.6 Mexico
- 5.7 Brazil

6 APAC

- 6.1 APAC Frozen Vegan Pizza Sales by Region
 - 6.1.1 APAC Frozen Vegan Pizza Sales by Region (2018-2023)
 - 6.1.2 APAC Frozen Vegan Pizza Revenue by Region (2018-2023)
- 6.2 APAC Frozen Vegan Pizza Sales by Type
- 6.3 APAC Frozen Vegan Pizza Sales by Application
- 6.4 China
- 6.5 Japan
- 6.6 South Korea
- 6.7 Southeast Asia
- 6.8 India
- 6.9 Australia
- 6.10 China Taiwan

7 EUROPE

- 7.1 Europe Frozen Vegan Pizza by Country
 - 7.1.1 Europe Frozen Vegan Pizza Sales by Country (2018-2023)
 - 7.1.2 Europe Frozen Vegan Pizza Revenue by Country (2018-2023)
- 7.2 Europe Frozen Vegan Pizza Sales by Type
- 7.3 Europe Frozen Vegan Pizza Sales by Application
- 7.4 Germany
- 7.5 France
- 7.6 UK
- 7.7 Italy
- 7.8 Russia

8 MIDDLE EAST & AFRICA

- 8.1 Middle East & Africa Frozen Vegan Pizza by Country
 - 8.1.1 Middle East & Africa Frozen Vegan Pizza Sales by Country (2018-2023)
 - 8.1.2 Middle East & Africa Frozen Vegan Pizza Revenue by Country (2018-2023)
- 8.2 Middle East & Africa Frozen Vegan Pizza Sales by Type
- 8.3 Middle East & Africa Frozen Vegan Pizza Sales by Application



- 8.4 Egypt
- 8.5 South Africa
- 8.6 Israel
- 8.7 Turkey
- 8.8 GCC Countries

9 MARKET DRIVERS, CHALLENGES AND TRENDS

- 9.1 Market Drivers & Growth Opportunities
- 9.2 Market Challenges & Risks
- 9.3 Industry Trends

10 MANUFACTURING COST STRUCTURE ANALYSIS

- 10.1 Raw Material and Suppliers
- 10.2 Manufacturing Cost Structure Analysis of Frozen Vegan Pizza
- 10.3 Manufacturing Process Analysis of Frozen Vegan Pizza
- 10.4 Industry Chain Structure of Frozen Vegan Pizza

11 MARKETING, DISTRIBUTORS AND CUSTOMER

- 11.1 Sales Channel
 - 11.1.1 Direct Channels
- 11.1.2 Indirect Channels
- 11.2 Frozen Vegan Pizza Distributors
- 11.3 Frozen Vegan Pizza Customer

12 WORLD FORECAST REVIEW FOR FROZEN VEGAN PIZZA BY GEOGRAPHIC REGION

- 12.1 Global Frozen Vegan Pizza Market Size Forecast by Region
 - 12.1.1 Global Frozen Vegan Pizza Forecast by Region (2024-2029)
 - 12.1.2 Global Frozen Vegan Pizza Annual Revenue Forecast by Region (2024-2029)
- 12.2 Americas Forecast by Country
- 12.3 APAC Forecast by Region
- 12.4 Europe Forecast by Country
- 12.5 Middle East & Africa Forecast by Country
- 12.6 Global Frozen Vegan Pizza Forecast by Type
- 12.7 Global Frozen Vegan Pizza Forecast by Application



13 KEY PLAYERS ANALYSIS

- 13.1 Beyond Meat
 - 13.1.1 Beyond Meat Company Information
 - 13.1.2 Beyond Meat Frozen Vegan Pizza Product Portfolios and Specifications
- 13.1.3 Beyond Meat Frozen Vegan Pizza Sales, Revenue, Price and Gross Margin (2018-2023)
 - 13.1.4 Beyond Meat Main Business Overview
 - 13.1.5 Beyond Meat Latest Developments
- 13.2 Kellogg
 - 13.2.1 Kellogg Company Information
 - 13.2.2 Kellogg Frozen Vegan Pizza Product Portfolios and Specifications
- 13.2.3 Kellogg Frozen Vegan Pizza Sales, Revenue, Price and Gross Margin (2018-2023)
 - 13.2.4 Kellogg Main Business Overview
 - 13.2.5 Kellogg Latest Developments
- 13.3 Tattooed Chef
 - 13.3.1 Tattooed Chef Company Information
 - 13.3.2 Tattooed Chef Frozen Vegan Pizza Product Portfolios and Specifications
- 13.3.3 Tattooed Chef Frozen Vegan Pizza Sales, Revenue, Price and Gross Margin (2018-2023)
 - 13.3.4 Tattooed Chef Main Business Overview
 - 13.3.5 Tattooed Chef Latest Developments
- 13.4 Amy's Kitchen
 - 13.4.1 Amy's Kitchen Company Information
 - 13.4.2 Amy's Kitchen Frozen Vegan Pizza Product Portfolios and Specifications
- 13.4.3 Amy's Kitchen Frozen Vegan Pizza Sales, Revenue, Price and Gross Margin (2018-2023)
 - 13.4.4 Amy's Kitchen Main Business Overview
 - 13.4.5 Amy's Kitchen Latest Developments
- 13.5 Roncadin
 - 13.5.1 Roncadin Company Information
 - 13.5.2 Roncadin Frozen Vegan Pizza Product Portfolios and Specifications
- 13.5.3 Roncadin Frozen Vegan Pizza Sales, Revenue, Price and Gross Margin (2018-2023)
 - 13.5.4 Roncadin Main Business Overview
 - 13.5.5 Roncadin Latest Developments
- 13.6 Yves Veggie Cuisine



- 13.6.1 Yves Veggie Cuisine Company Information
- 13.6.2 Yves Veggie Cuisine Frozen Vegan Pizza Product Portfolios and Specifications
- 13.6.3 Yves Veggie Cuisine Frozen Vegan Pizza Sales, Revenue, Price and Gross Margin (2018-2023)
 - 13.6.4 Yves Veggie Cuisine Main Business Overview
 - 13.6.5 Yves Veggie Cuisine Latest Developments
- 13.7 Daiya
 - 13.7.1 Daiya Company Information
 - 13.7.2 Daiya Frozen Vegan Pizza Product Portfolios and Specifications
- 13.7.3 Daiya Frozen Vegan Pizza Sales, Revenue, Price and Gross Margin (2018-2023)
 - 13.7.4 Daiya Main Business Overview
- 13.7.5 Daiya Latest Developments
- 13.8 Turtle Island Foods
 - 13.8.1 Turtle Island Foods Company Information
 - 13.8.2 Turtle Island Foods Frozen Vegan Pizza Product Portfolios and Specifications
- 13.8.3 Turtle Island Foods Frozen Vegan Pizza Sales, Revenue, Price and Gross Margin (2018-2023)
 - 13.8.4 Turtle Island Foods Main Business Overview
 - 13.8.5 Turtle Island Foods Latest Developments
- 13.9 Conagra Brands
 - 13.9.1 Conagra Brands Company Information
 - 13.9.2 Conagra Brands Frozen Vegan Pizza Product Portfolios and Specifications
- 13.9.3 Conagra Brands Frozen Vegan Pizza Sales, Revenue, Price and Gross Margin (2018-2023)
- 13.9.4 Conagra Brands Main Business Overview
- 13.9.5 Conagra Brands Latest Developments
- 13.10 Sweet Earth Foods (Nestl?)
 - 13.10.1 Sweet Earth Foods (Nestl?) Company Information
- 13.10.2 Sweet Earth Foods (Nestl?) Frozen Vegan Pizza Product Portfolios and Specifications
- 13.10.3 Sweet Earth Foods (Nestl?) Frozen Vegan Pizza Sales, Revenue, Price and Gross Margin (2018-2023)
 - 13.10.4 Sweet Earth Foods (Nestl?) Main Business Overview
 - 13.10.5 Sweet Earth Foods (Nestl?) Latest Developments
- 13.11 Chicago Town
 - 13.11.1 Chicago Town Company Information
 - 13.11.2 Chicago Town Frozen Vegan Pizza Product Portfolios and Specifications
 - 13.11.3 Chicago Town Frozen Vegan Pizza Sales, Revenue, Price and Gross Margin



(2018-2023)

- 13.11.4 Chicago Town Main Business Overview
- 13.11.5 Chicago Town Latest Developments
- 13.12 Banza
 - 13.12.1 Banza Company Information
 - 13.12.2 Banza Frozen Vegan Pizza Product Portfolios and Specifications
- 13.12.3 Banza Frozen Vegan Pizza Sales, Revenue, Price and Gross Margin (2018-2023)
 - 13.12.4 Banza Main Business Overview
 - 13.12.5 Banza Latest Developments
- 13.13 The Pizza Plant
 - 13.13.1 The Pizza Plant Company Information
- 13.13.2 The Pizza Plant Frozen Vegan Pizza Product Portfolios and Specifications
- 13.13.3 The Pizza Plant Frozen Vegan Pizza Sales, Revenue, Price and Gross Margin (2018-2023)
- 13.13.4 The Pizza Plant Main Business Overview
- 13.13.5 The Pizza Plant Latest Developments
- 13.14 American Flatbread
 - 13.14.1 American Flatbread Company Information
 - 13.14.2 American Flatbread Frozen Vegan Pizza Product Portfolios and Specifications
- 13.14.3 American Flatbread Frozen Vegan Pizza Sales, Revenue, Price and Gross Margin (2018-2023)
 - 13.14.4 American Flatbread Main Business Overview
 - 13.14.5 American Flatbread Latest Developments
- 13.15 Trader Joe's
 - 13.15.1 Trader Joe's Company Information
 - 13.15.2 Trader Joe's Frozen Vegan Pizza Product Portfolios and Specifications
- 13.15.3 Trader Joe's Frozen Vegan Pizza Sales, Revenue, Price and Gross Margin (2018-2023)
 - 13.15.4 Trader Joe's Main Business Overview
 - 13.15.5 Trader Joe's Latest Developments
- 13.16 Oggi Foods
 - 13.16.1 Oggi Foods Company Information
 - 13.16.2 Oggi Foods Frozen Vegan Pizza Product Portfolios and Specifications
- 13.16.3 Oggi Foods Frozen Vegan Pizza Sales, Revenue, Price and Gross Margin (2018-2023)
 - 13.16.4 Oggi Foods Main Business Overview
 - 13.16.5 Oggi Foods Latest Developments



14 RESEARCH FINDINGS AND CONCLUSION



List Of Tables

LIST OF TABLES

- Table 1. Frozen Vegan Pizza Annual Sales CAGR by Geographic Region (2018, 2022 & 2029) & (\$ millions)
- Table 2. Frozen Vegan Pizza Annual Sales CAGR by Country/Region (2018, 2022 & 2029) & (\$ millions)
- Table 3. Major Players of Meat Substitute Pizza
- Table 4. Major Players of Veggie Pizza
- Table 5. Global Frozen Vegan Pizza Sales by Type (2018-2023) & (K Units)
- Table 6. Global Frozen Vegan Pizza Sales Market Share by Type (2018-2023)
- Table 7. Global Frozen Vegan Pizza Revenue by Type (2018-2023) & (\$ million)
- Table 8. Global Frozen Vegan Pizza Revenue Market Share by Type (2018-2023)
- Table 9. Global Frozen Vegan Pizza Sale Price by Type (2018-2023) & (US\$/Unit)
- Table 10. Global Frozen Vegan Pizza Sales by Application (2018-2023) & (K Units)
- Table 11. Global Frozen Vegan Pizza Sales Market Share by Application (2018-2023)
- Table 12. Global Frozen Vegan Pizza Revenue by Application (2018-2023)
- Table 13. Global Frozen Vegan Pizza Revenue Market Share by Application (2018-2023)
- Table 14. Global Frozen Vegan Pizza Sale Price by Application (2018-2023) & (US\$/Unit)
- Table 15. Global Frozen Vegan Pizza Sales by Company (2018-2023) & (K Units)
- Table 16. Global Frozen Vegan Pizza Sales Market Share by Company (2018-2023)
- Table 17. Global Frozen Vegan Pizza Revenue by Company (2018-2023) (\$ Millions)
- Table 18. Global Frozen Vegan Pizza Revenue Market Share by Company (2018-2023)
- Table 19. Global Frozen Vegan Pizza Sale Price by Company (2018-2023) & (US\$/Unit)
- Table 20. Key Manufacturers Frozen Vegan Pizza Producing Area Distribution and Sales Area
- Table 21. Players Frozen Vegan Pizza Products Offered
- Table 22. Frozen Vegan Pizza Concentration Ratio (CR3, CR5 and CR10) & (2018-2023)
- Table 23. New Products and Potential Entrants
- Table 24. Mergers & Acquisitions, Expansion
- Table 25. Global Frozen Vegan Pizza Sales by Geographic Region (2018-2023) & (K Units)
- Table 26. Global Frozen Vegan Pizza Sales Market Share Geographic Region (2018-2023)
- Table 27. Global Frozen Vegan Pizza Revenue by Geographic Region (2018-2023) & (\$



millions)

- Table 28. Global Frozen Vegan Pizza Revenue Market Share by Geographic Region (2018-2023)
- Table 29. Global Frozen Vegan Pizza Sales by Country/Region (2018-2023) & (K Units)
- Table 30. Global Frozen Vegan Pizza Sales Market Share by Country/Region (2018-2023)
- Table 31. Global Frozen Vegan Pizza Revenue by Country/Region (2018-2023) & (\$ millions)
- Table 32. Global Frozen Vegan Pizza Revenue Market Share by Country/Region (2018-2023)
- Table 33. Americas Frozen Vegan Pizza Sales by Country (2018-2023) & (K Units)
- Table 34. Americas Frozen Vegan Pizza Sales Market Share by Country (2018-2023)
- Table 35. Americas Frozen Vegan Pizza Revenue by Country (2018-2023) & (\$ Millions)
- Table 36. Americas Frozen Vegan Pizza Revenue Market Share by Country (2018-2023)
- Table 37. Americas Frozen Vegan Pizza Sales by Type (2018-2023) & (K Units)
- Table 38. Americas Frozen Vegan Pizza Sales by Application (2018-2023) & (K Units)
- Table 39. APAC Frozen Vegan Pizza Sales by Region (2018-2023) & (K Units)
- Table 40. APAC Frozen Vegan Pizza Sales Market Share by Region (2018-2023)
- Table 41. APAC Frozen Vegan Pizza Revenue by Region (2018-2023) & (\$ Millions)
- Table 42. APAC Frozen Vegan Pizza Revenue Market Share by Region (2018-2023)
- Table 43. APAC Frozen Vegan Pizza Sales by Type (2018-2023) & (K Units)
- Table 44. APAC Frozen Vegan Pizza Sales by Application (2018-2023) & (K Units)
- Table 45. Europe Frozen Vegan Pizza Sales by Country (2018-2023) & (K Units)
- Table 46. Europe Frozen Vegan Pizza Sales Market Share by Country (2018-2023)
- Table 47. Europe Frozen Vegan Pizza Revenue by Country (2018-2023) & (\$ Millions)
- Table 48. Europe Frozen Vegan Pizza Revenue Market Share by Country (2018-2023)
- Table 49. Europe Frozen Vegan Pizza Sales by Type (2018-2023) & (K Units)
- Table 50. Europe Frozen Vegan Pizza Sales by Application (2018-2023) & (K Units)
- Table 51. Middle East & Africa Frozen Vegan Pizza Sales by Country (2018-2023) & (K Units)
- Table 52. Middle East & Africa Frozen Vegan Pizza Sales Market Share by Country (2018-2023)
- Table 53. Middle East & Africa Frozen Vegan Pizza Revenue by Country (2018-2023) & (\$ Millions)
- Table 54. Middle East & Africa Frozen Vegan Pizza Revenue Market Share by Country (2018-2023)
- Table 55. Middle East & Africa Frozen Vegan Pizza Sales by Type (2018-2023) & (K



Units)

- Table 56. Middle East & Africa Frozen Vegan Pizza Sales by Application (2018-2023) & (K Units)
- Table 57. Key Market Drivers & Growth Opportunities of Frozen Vegan Pizza
- Table 58. Key Market Challenges & Risks of Frozen Vegan Pizza
- Table 59. Key Industry Trends of Frozen Vegan Pizza
- Table 60. Frozen Vegan Pizza Raw Material
- Table 61. Key Suppliers of Raw Materials
- Table 62. Frozen Vegan Pizza Distributors List
- Table 63. Frozen Vegan Pizza Customer List
- Table 64. Global Frozen Vegan Pizza Sales Forecast by Region (2024-2029) & (K Units)
- Table 65. Global Frozen Vegan Pizza Revenue Forecast by Region (2024-2029) & (\$ millions)
- Table 66. Americas Frozen Vegan Pizza Sales Forecast by Country (2024-2029) & (K Units)
- Table 67. Americas Frozen Vegan Pizza Revenue Forecast by Country (2024-2029) & (\$ millions)
- Table 68. APAC Frozen Vegan Pizza Sales Forecast by Region (2024-2029) & (K Units)
- Table 69. APAC Frozen Vegan Pizza Revenue Forecast by Region (2024-2029) & (\$ millions)
- Table 70. Europe Frozen Vegan Pizza Sales Forecast by Country (2024-2029) & (K Units)
- Table 71. Europe Frozen Vegan Pizza Revenue Forecast by Country (2024-2029) & (\$ millions)
- Table 72. Middle East & Africa Frozen Vegan Pizza Sales Forecast by Country (2024-2029) & (K Units)
- Table 73. Middle East & Africa Frozen Vegan Pizza Revenue Forecast by Country (2024-2029) & (\$ millions)
- Table 74. Global Frozen Vegan Pizza Sales Forecast by Type (2024-2029) & (K Units)
- Table 75. Global Frozen Vegan Pizza Revenue Forecast by Type (2024-2029) & (\$ Millions)
- Table 76. Global Frozen Vegan Pizza Sales Forecast by Application (2024-2029) & (K Units)
- Table 77. Global Frozen Vegan Pizza Revenue Forecast by Application (2024-2029) & (\$ Millions)
- Table 78. Beyond Meat Basic Information, Frozen Vegan Pizza Manufacturing Base, Sales Area and Its Competitors



Table 79. Beyond Meat Frozen Vegan Pizza Product Portfolios and Specifications

Table 80. Beyond Meat Frozen Vegan Pizza Sales (K Units), Revenue (\$ Million), Price (US\$/Unit) and Gross Margin (2018-2023)

Table 81. Beyond Meat Main Business

Table 82. Beyond Meat Latest Developments

Table 83. Kellogg Basic Information, Frozen Vegan Pizza Manufacturing Base, Sales Area and Its Competitors

Table 84. Kellogg Frozen Vegan Pizza Product Portfolios and Specifications

Table 85. Kellogg Frozen Vegan Pizza Sales (K Units), Revenue (\$ Million), Price (US\$/Unit) and Gross Margin (2018-2023)

Table 86. Kellogg Main Business

Table 87. Kellogg Latest Developments

Table 88. Tattooed Chef Basic Information, Frozen Vegan Pizza Manufacturing Base, Sales Area and Its Competitors

Table 89. Tattooed Chef Frozen Vegan Pizza Product Portfolios and Specifications

Table 90. Tattooed Chef Frozen Vegan Pizza Sales (K Units), Revenue (\$ Million),

Price (US\$/Unit) and Gross Margin (2018-2023)

Table 91. Tattooed Chef Main Business

Table 92. Tattooed Chef Latest Developments

Table 93. Amy's Kitchen Basic Information, Frozen Vegan Pizza Manufacturing Base,

Sales Area and Its Competitors

Table 94. Amy's Kitchen Frozen Vegan Pizza Product Portfolios and Specifications

Table 95. Amy's Kitchen Frozen Vegan Pizza Sales (K Units), Revenue (\$ Million),

Price (US\$/Unit) and Gross Margin (2018-2023)

Table 96. Amy's Kitchen Main Business

Table 97. Amy's Kitchen Latest Developments

Table 98. Roncadin Basic Information, Frozen Vegan Pizza Manufacturing Base, Sales Area and Its Competitors

Table 99. Roncadin Frozen Vegan Pizza Product Portfolios and Specifications

Table 100. Roncadin Frozen Vegan Pizza Sales (K Units), Revenue (\$ Million), Price (US\$/Unit) and Gross Margin (2018-2023)

Table 101. Roncadin Main Business

Table 102. Roncadin Latest Developments

Table 103. Yves Veggie Cuisine Basic Information, Frozen Vegan Pizza Manufacturing Base, Sales Area and Its Competitors

Table 104. Yves Veggie Cuisine Frozen Vegan Pizza Product Portfolios and Specifications

Table 105. Yves Veggie Cuisine Frozen Vegan Pizza Sales (K Units), Revenue (\$ Million), Price (US\$/Unit) and Gross Margin (2018-2023)



Table 106. Yves Veggie Cuisine Main Business

Table 107. Yves Veggie Cuisine Latest Developments

Table 108. Daiya Basic Information, Frozen Vegan Pizza Manufacturing Base, Sales Area and Its Competitors

Table 109. Daiya Frozen Vegan Pizza Product Portfolios and Specifications

Table 110. Daiya Frozen Vegan Pizza Sales (K Units), Revenue (\$ Million), Price

(US\$/Unit) and Gross Margin (2018-2023)

Table 111. Daiya Main Business

Table 112. Daiya Latest Developments

Table 113. Turtle Island Foods Basic Information, Frozen Vegan Pizza Manufacturing

Base, Sales Area and Its Competitors

Table 114. Turtle Island Foods Frozen Vegan Pizza Product Portfolios and Specifications

Table 115. Turtle Island Foods Frozen Vegan Pizza Sales (K Units), Revenue (\$

Million), Price (US\$/Unit) and Gross Margin (2018-2023)

Table 116. Turtle Island Foods Main Business

Table 117. Turtle Island Foods Latest Developments

Table 118. Conagra Brands Basic Information, Frozen Vegan Pizza Manufacturing

Base, Sales Area and Its Competitors

Table 119. Conagra Brands Frozen Vegan Pizza Product Portfolios and Specifications

Table 120. Conagra Brands Frozen Vegan Pizza Sales (K Units), Revenue (\$ Million),

Price (US\$/Unit) and Gross Margin (2018-2023)

Table 121. Conagra Brands Main Business

Table 122. Conagra Brands Latest Developments

Table 123. Sweet Earth Foods (Nestl?) Basic Information, Frozen Vegan Pizza

Manufacturing Base, Sales Area and Its Competitors

Table 124. Sweet Earth Foods (Nestl?) Frozen Vegan Pizza Product Portfolios and Specifications

Table 125. Sweet Earth Foods (Nestl?) Frozen Vegan Pizza Sales (K Units), Revenue

(\$ Million), Price (US\$/Unit) and Gross Margin (2018-2023)

Table 126. Sweet Earth Foods (Nestl?) Main Business

Table 127. Sweet Earth Foods (Nestl?) Latest Developments

Table 128. Chicago Town Basic Information, Frozen Vegan Pizza Manufacturing Base,

Sales Area and Its Competitors

Table 129. Chicago Town Frozen Vegan Pizza Product Portfolios and Specifications

Table 130. Chicago Town Frozen Vegan Pizza Sales (K Units), Revenue (\$ Million),

Price (US\$/Unit) and Gross Margin (2018-2023)

Table 131. Chicago Town Main Business

Table 132. Chicago Town Latest Developments



Table 133. Banza Basic Information, Frozen Vegan Pizza Manufacturing Base, Sales Area and Its Competitors

Table 134. Banza Frozen Vegan Pizza Product Portfolios and Specifications

Table 135. Banza Frozen Vegan Pizza Sales (K Units), Revenue (\$ Million), Price

(US\$/Unit) and Gross Margin (2018-2023)

Table 136. Banza Main Business

Table 137. Banza Latest Developments

Table 138. The Pizza Plant Basic Information, Frozen Vegan Pizza Manufacturing

Base, Sales Area and Its Competitors

Table 139. The Pizza Plant Frozen Vegan Pizza Product Portfolios and Specifications

Table 140. The Pizza Plant Frozen Vegan Pizza Sales (K Units), Revenue (\$ Million),

Price (US\$/Unit) and Gross Margin (2018-2023)

Table 141. The Pizza Plant Main Business

Table 142. The Pizza Plant Latest Developments

Table 143. American Flatbread Basic Information, Frozen Vegan Pizza Manufacturing

Base, Sales Area and Its Competitors

Table 144. American Flatbread Frozen Vegan Pizza Product Portfolios and Specifications

Table 145. American Flatbread Frozen Vegan Pizza Sales (K Units), Revenue (\$

Million), Price (US\$/Unit) and Gross Margin (2018-2023)

Table 146. American Flatbread Main Business

Table 147. American Flatbread Latest Developments

Table 148. Trader Joe's Basic Information, Frozen Vegan Pizza Manufacturing Base,

Sales Area and Its Competitors

Table 149. Trader Joe's Frozen Vegan Pizza Product Portfolios and Specifications

Table 150. Trader Joe's Frozen Vegan Pizza Sales (K Units), Revenue (\$ Million),

Price (US\$/Unit) and Gross Margin (2018-2023)

Table 151. Trader Joe's Main Business

Table 152. Trader Joe's Latest Developments

Table 153. Oggi Foods Basic Information, Frozen Vegan Pizza Manufacturing Base,

Sales Area and Its Competitors

Table 154. Oggi Foods Frozen Vegan Pizza Product Portfolios and Specifications

Table 155. Oggi Foods Frozen Vegan Pizza Sales (K Units), Revenue (\$ Million), Price

(US\$/Unit) and Gross Margin (2018-2023)

Table 156. Oggi Foods Main Business

Table 157. Oggi Foods Latest Developments



List Of Figures

LIST OF FIGURES

- Figure 1. Picture of Frozen Vegan Pizza
- Figure 2. Frozen Vegan Pizza Report Years Considered
- Figure 3. Research Objectives
- Figure 4. Research Methodology
- Figure 5. Research Process and Data Source
- Figure 6. Global Frozen Vegan Pizza Sales Growth Rate 2018-2029 (K Units)
- Figure 7. Global Frozen Vegan Pizza Revenue Growth Rate 2018-2029 (\$ Millions)
- Figure 8. Frozen Vegan Pizza Sales by Region (2018, 2022 & 2029) & (\$ Millions)
- Figure 9. Product Picture of Meat Substitute Pizza
- Figure 10. Product Picture of Veggie Pizza
- Figure 11. Global Frozen Vegan Pizza Sales Market Share by Type in 2022
- Figure 12. Global Frozen Vegan Pizza Revenue Market Share by Type (2018-2023)
- Figure 13. Frozen Vegan Pizza Consumed in Retail
- Figure 14. Global Frozen Vegan Pizza Market: Retail (2018-2023) & (K Units)
- Figure 15. Frozen Vegan Pizza Consumed in Catering
- Figure 16. Global Frozen Vegan Pizza Market: Catering (2018-2023) & (K Units)
- Figure 17. Global Frozen Vegan Pizza Sales Market Share by Application (2022)
- Figure 18. Global Frozen Vegan Pizza Revenue Market Share by Application in 2022
- Figure 19. Frozen Vegan Pizza Sales Market by Company in 2022 (K Units)
- Figure 20. Global Frozen Vegan Pizza Sales Market Share by Company in 2022
- Figure 21. Frozen Vegan Pizza Revenue Market by Company in 2022 (\$ Million)
- Figure 22. Global Frozen Vegan Pizza Revenue Market Share by Company in 2022
- Figure 23. Global Frozen Vegan Pizza Sales Market Share by Geographic Region (2018-2023)
- Figure 24. Global Frozen Vegan Pizza Revenue Market Share by Geographic Region in 2022
- Figure 25. Americas Frozen Vegan Pizza Sales 2018-2023 (K Units)
- Figure 26. Americas Frozen Vegan Pizza Revenue 2018-2023 (\$ Millions)
- Figure 27. APAC Frozen Vegan Pizza Sales 2018-2023 (K Units)
- Figure 28. APAC Frozen Vegan Pizza Revenue 2018-2023 (\$ Millions)
- Figure 29. Europe Frozen Vegan Pizza Sales 2018-2023 (K Units)
- Figure 30. Europe Frozen Vegan Pizza Revenue 2018-2023 (\$ Millions)
- Figure 31. Middle East & Africa Frozen Vegan Pizza Sales 2018-2023 (K Units)
- Figure 32. Middle East & Africa Frozen Vegan Pizza Revenue 2018-2023 (\$ Millions)
- Figure 33. Americas Frozen Vegan Pizza Sales Market Share by Country in 2022



- Figure 34. Americas Frozen Vegan Pizza Revenue Market Share by Country in 2022
- Figure 35. Americas Frozen Vegan Pizza Sales Market Share by Type (2018-2023)
- Figure 36. Americas Frozen Vegan Pizza Sales Market Share by Application (2018-2023)
- Figure 37. United States Frozen Vegan Pizza Revenue Growth 2018-2023 (\$ Millions)
- Figure 38. Canada Frozen Vegan Pizza Revenue Growth 2018-2023 (\$ Millions)
- Figure 39. Mexico Frozen Vegan Pizza Revenue Growth 2018-2023 (\$ Millions)
- Figure 40. Brazil Frozen Vegan Pizza Revenue Growth 2018-2023 (\$ Millions)
- Figure 41. APAC Frozen Vegan Pizza Sales Market Share by Region in 2022
- Figure 42. APAC Frozen Vegan Pizza Revenue Market Share by Regions in 2022
- Figure 43. APAC Frozen Vegan Pizza Sales Market Share by Type (2018-2023)
- Figure 44. APAC Frozen Vegan Pizza Sales Market Share by Application (2018-2023)
- Figure 45. China Frozen Vegan Pizza Revenue Growth 2018-2023 (\$ Millions)
- Figure 46. Japan Frozen Vegan Pizza Revenue Growth 2018-2023 (\$ Millions)
- Figure 47. South Korea Frozen Vegan Pizza Revenue Growth 2018-2023 (\$ Millions)
- Figure 48. Southeast Asia Frozen Vegan Pizza Revenue Growth 2018-2023 (\$ Millions)
- Figure 49. India Frozen Vegan Pizza Revenue Growth 2018-2023 (\$ Millions)
- Figure 50. Australia Frozen Vegan Pizza Revenue Growth 2018-2023 (\$ Millions)
- Figure 51. China Taiwan Frozen Vegan Pizza Revenue Growth 2018-2023 (\$ Millions)
- Figure 52. Europe Frozen Vegan Pizza Sales Market Share by Country in 2022
- Figure 53. Europe Frozen Vegan Pizza Revenue Market Share by Country in 2022
- Figure 54. Europe Frozen Vegan Pizza Sales Market Share by Type (2018-2023)
- Figure 55. Europe Frozen Vegan Pizza Sales Market Share by Application (2018-2023)
- Figure 56. Germany Frozen Vegan Pizza Revenue Growth 2018-2023 (\$ Millions)
- Figure 57. France Frozen Vegan Pizza Revenue Growth 2018-2023 (\$ Millions)
- Figure 58. UK Frozen Vegan Pizza Revenue Growth 2018-2023 (\$ Millions)
- Figure 59. Italy Frozen Vegan Pizza Revenue Growth 2018-2023 (\$ Millions)
- Figure 60. Russia Frozen Vegan Pizza Revenue Growth 2018-2023 (\$ Millions)
- Figure 61. Middle East & Africa Frozen Vegan Pizza Sales Market Share by Country in 2022
- Figure 62. Middle East & Africa Frozen Vegan Pizza Revenue Market Share by Country in 2022
- Figure 63. Middle East & Africa Frozen Vegan Pizza Sales Market Share by Type (2018-2023)
- Figure 64. Middle East & Africa Frozen Vegan Pizza Sales Market Share by Application (2018-2023)
- Figure 65. Egypt Frozen Vegan Pizza Revenue Growth 2018-2023 (\$ Millions)
- Figure 66. South Africa Frozen Vegan Pizza Revenue Growth 2018-2023 (\$ Millions)
- Figure 67. Israel Frozen Vegan Pizza Revenue Growth 2018-2023 (\$ Millions)



- Figure 68. Turkey Frozen Vegan Pizza Revenue Growth 2018-2023 (\$ Millions)
- Figure 69. GCC Country Frozen Vegan Pizza Revenue Growth 2018-2023 (\$ Millions)
- Figure 70. Manufacturing Cost Structure Analysis of Frozen Vegan Pizza in 2022
- Figure 71. Manufacturing Process Analysis of Frozen Vegan Pizza
- Figure 72. Industry Chain Structure of Frozen Vegan Pizza
- Figure 73. Channels of Distribution
- Figure 74. Global Frozen Vegan Pizza Sales Market Forecast by Region (2024-2029)
- Figure 75. Global Frozen Vegan Pizza Revenue Market Share Forecast by Region (2024-2029)
- Figure 76. Global Frozen Vegan Pizza Sales Market Share Forecast by Type (2024-2029)
- Figure 77. Global Frozen Vegan Pizza Revenue Market Share Forecast by Type (2024-2029)
- Figure 78. Global Frozen Vegan Pizza Sales Market Share Forecast by Application (2024-2029)
- Figure 79. Global Frozen Vegan Pizza Revenue Market Share Forecast by Application (2024-2029)



I would like to order

Product name: Global Frozen Vegan Pizza Market Growth 2023-2029

Product link: https://marketpublishers.com/r/GFA7EB2E1ED7EN.html

Price: US\$ 3,660.00 (Single User License / Electronic Delivery)

If you want to order Corporate License or Hard Copy, please, contact our Customer

Service:

info@marketpublishers.com

Payment

To pay by Credit Card (Visa, MasterCard, American Express, PayPal), please, click button on product page https://marketpublishers.com/r/GFA7EB2E1ED7EN.html

To pay by Wire Transfer, please, fill in your contact details in the form below:

First name:	
Last name:	
Email:	
Company:	
Address:	
City:	
Zip code:	
Country:	
Tel:	
Fax:	
Your message:	
	**All fields are required
	Custumer signature

Please, note that by ordering from marketpublishers.com you are agreeing to our Terms & Conditions at https://marketpublishers.com/docs/terms.html

To place an order via fax simply print this form, fill in the information below and fax the completed form to +44 20 7900 3970