

# Global Freund's Adjuvant Market Growth 2024-2030

https://marketpublishers.com/r/G448F6BDE2C7EN.html

Date: June 2024

Pages: 138

Price: US\$ 3,660.00 (Single User License)

ID: G448F6BDE2C7EN

## **Abstracts**

The report requires updating with new data and is sent in 48 hours after order is placed.

According to our LPI (LP Information) latest study, the global Freund's Adjuvant market size was valued at US\$ million in 2023. With growing demand in downstream market, the Freund's Adjuvant is forecast to a readjusted size of US\$ million by 2030 with a CAGR of % during review period.

The research report highlights the growth potential of the global Freund's Adjuvant market. Freund's Adjuvant are expected to show stable growth in the future market. However, product differentiation, reducing costs, and supply chain optimization remain crucial for the widespread adoption of Freund's Adjuvant. Market players need to invest in research and development, forge strategic partnerships, and align their offerings with evolving consumer preferences to capitalize on the immense opportunities presented by the Freund's Adjuvant market.

Freund's Adjuvant is perhaps one of the most commonly used adjuvants in research today. It is used in animal research to trigger a humoral antibody inflammatory response for the production of high titer antibodies.

### Key Features:

The report on Freund's Adjuvant market reflects various aspects and provide valuable insights into the industry.

Market Size and Growth: The research report provide an overview of the current size and growth of the Freund's Adjuvant market. It may include historical data, market segmentation by Type (e.g., Complete Freund's Adjuvant, Incomplete Freund's Adjuvant), and regional breakdowns.



Market Drivers and Challenges: The report can identify and analyse the factors driving the growth of the Freund's Adjuvant market, such as government regulations, environmental concerns, technological advancements, and changing consumer preferences. It can also highlight the challenges faced by the industry, including infrastructure limitations, range anxiety, and high upfront costs.

Competitive Landscape: The research report provides analysis of the competitive landscape within the Freund's Adjuvant market. It includes profiles of key players, their market share, strategies, and product offerings. The report can also highlight emerging players and their potential impact on the market.

Technological Developments: The research report can delve into the latest technological developments in the Freund's Adjuvant industry. This include advancements in Freund's Adjuvant technology, Freund's Adjuvant new entrants, Freund's Adjuvant new investment, and other innovations that are shaping the future of Freund's Adjuvant.

Downstream Procumbent Preference: The report can shed light on customer procumbent behaviour and adoption trends in the Freund's Adjuvant market. It includes factors influencing customer ' purchasing decisions, preferences for Freund's Adjuvant product.

Government Policies and Incentives: The research report analyse the impact of government policies and incentives on the Freund's Adjuvant market. This may include an assessment of regulatory frameworks, subsidies, tax incentives, and other measures aimed at promoting Freund's Adjuvant market. The report also evaluates the effectiveness of these policies in driving market growth.

Environmental Impact and Sustainability: The research report assess the environmental impact and sustainability aspects of the Freund's Adjuvant market.

Market Forecasts and Future Outlook: Based on the analysis conducted, the research report provide market forecasts and outlook for the Freund's Adjuvant industry. This includes projections of market size, growth rates, regional trends, and predictions on technological advancements and policy developments.

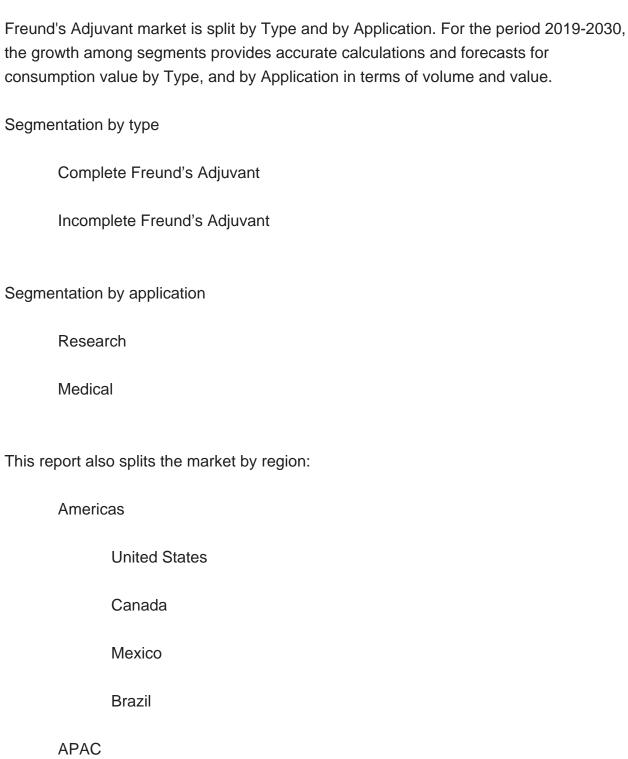
Recommendations and Opportunities: The report conclude with recommendations for industry stakeholders, policymakers, and investors. It highlights potential opportunities



for market players to capitalize on emerging trends, overcome challenges, and contribute to the growth and development of the Freund's Adjuvant market.

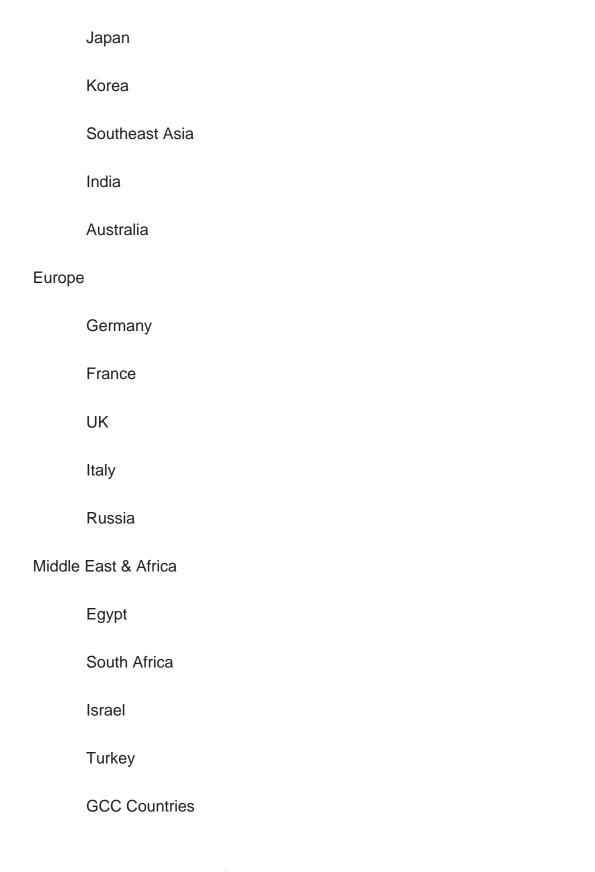
Market Segmentation:

the growth among segments provides accurate calculations and forecasts for consumption value by Type, and by Application in terms of volume and value.



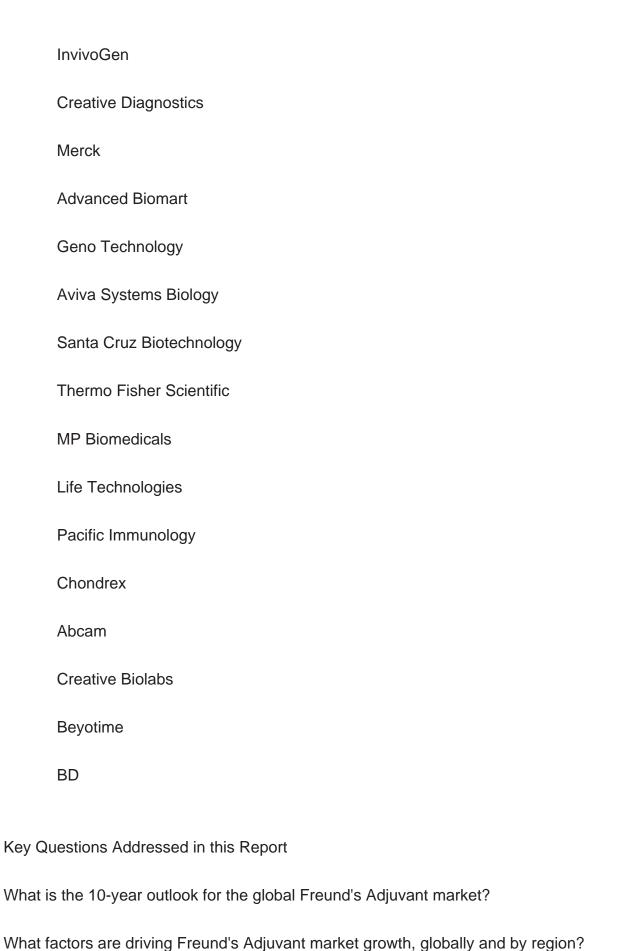
China





The below companies that are profiled have been selected based on inputs gathered from primary experts and analyzing the company's coverage, product portfolio, its market penetration.







Which technologies are poised for the fastest growth by market and region?

How do Freund's Adjuvant market opportunities vary by end market size?

How does Freund's Adjuvant break out type, application?



## **Contents**

#### 1 SCOPE OF THE REPORT

- 1.1 Market Introduction
- 1.2 Years Considered
- 1.3 Research Objectives
- 1.4 Market Research Methodology
- 1.5 Research Process and Data Source
- 1.6 Economic Indicators
- 1.7 Currency Considered
- 1.8 Market Estimation Caveats

#### 2 EXECUTIVE SUMMARY

- 2.1 World Market Overview
  - 2.1.1 Global Freund's Adjuvant Annual Sales 2019-2030
- 2.1.2 World Current & Future Analysis for Freund's Adjuvant by Geographic Region, 2019, 2023 & 2030
- 2.1.3 World Current & Future Analysis for Freund's Adjuvant by Country/Region, 2019, 2023 & 2030
- 2.2 Freund's Adjuvant Segment by Type
  - 2.2.1 Complete Freund's Adjuvant
  - 2.2.2 Incomplete Freund's Adjuvant
- 2.3 Freund's Adjuvant Sales by Type
  - 2.3.1 Global Freund's Adjuvant Sales Market Share by Type (2019-2024)
  - 2.3.2 Global Freund's Adjuvant Revenue and Market Share by Type (2019-2024)
  - 2.3.3 Global Freund's Adjuvant Sale Price by Type (2019-2024)
- 2.4 Freund's Adjuvant Segment by Application
  - 2.4.1 Research
  - 2.4.2 Medical
- 2.5 Freund's Adjuvant Sales by Application
  - 2.5.1 Global Freund's Adjuvant Sale Market Share by Application (2019-2024)
- 2.5.2 Global Freund's Adjuvant Revenue and Market Share by Application (2019-2024)
  - 2.5.3 Global Freund's Adjuvant Sale Price by Application (2019-2024)

#### 3 GLOBAL FREUND'S ADJUVANT BY COMPANY



- 3.1 Global Freund's Adjuvant Breakdown Data by Company
  - 3.1.1 Global Freund's Adjuvant Annual Sales by Company (2019-2024)
  - 3.1.2 Global Freund's Adjuvant Sales Market Share by Company (2019-2024)
- 3.2 Global Freund's Adjuvant Annual Revenue by Company (2019-2024)
  - 3.2.1 Global Freund's Adjuvant Revenue by Company (2019-2024)
- 3.2.2 Global Freund's Adjuvant Revenue Market Share by Company (2019-2024)
- 3.3 Global Freund's Adjuvant Sale Price by Company
- 3.4 Key Manufacturers Freund's Adjuvant Producing Area Distribution, Sales Area, Product Type
  - 3.4.1 Key Manufacturers Freund's Adjuvant Product Location Distribution
- 3.4.2 Players Freund's Adjuvant Products Offered
- 3.5 Market Concentration Rate Analysis
  - 3.5.1 Competition Landscape Analysis
  - 3.5.2 Concentration Ratio (CR3, CR5 and CR10) & (2019-2024)
- 3.6 New Products and Potential Entrants
- 3.7 Mergers & Acquisitions, Expansion

# 4 WORLD HISTORIC REVIEW FOR FREUND'S ADJUVANT BY GEOGRAPHIC REGION

- 4.1 World Historic Freund's Adjuvant Market Size by Geographic Region (2019-2024)
  - 4.1.1 Global Freund's Adjuvant Annual Sales by Geographic Region (2019-2024)
- 4.1.2 Global Freund's Adjuvant Annual Revenue by Geographic Region (2019-2024)
- 4.2 World Historic Freund's Adjuvant Market Size by Country/Region (2019-2024)
  - 4.2.1 Global Freund's Adjuvant Annual Sales by Country/Region (2019-2024)
- 4.2.2 Global Freund's Adjuvant Annual Revenue by Country/Region (2019-2024)
- 4.3 Americas Freund's Adjuvant Sales Growth
- 4.4 APAC Freund's Adjuvant Sales Growth
- 4.5 Europe Freund's Adjuvant Sales Growth
- 4.6 Middle East & Africa Freund's Adjuvant Sales Growth

#### **5 AMERICAS**

- 5.1 Americas Freund's Adjuvant Sales by Country
  - 5.1.1 Americas Freund's Adjuvant Sales by Country (2019-2024)
  - 5.1.2 Americas Freund's Adjuvant Revenue by Country (2019-2024)
- 5.2 Americas Freund's Adjuvant Sales by Type
- 5.3 Americas Freund's Adjuvant Sales by Application
- 5.4 United States



- 5.5 Canada
- 5.6 Mexico
- 5.7 Brazil

#### 6 APAC

- 6.1 APAC Freund's Adjuvant Sales by Region
  - 6.1.1 APAC Freund's Adjuvant Sales by Region (2019-2024)
  - 6.1.2 APAC Freund's Adjuvant Revenue by Region (2019-2024)
- 6.2 APAC Freund's Adjuvant Sales by Type
- 6.3 APAC Freund's Adjuvant Sales by Application
- 6.4 China
- 6.5 Japan
- 6.6 South Korea
- 6.7 Southeast Asia
- 6.8 India
- 6.9 Australia
- 6.10 China Taiwan

#### **7 EUROPE**

- 7.1 Europe Freund's Adjuvant by Country
  - 7.1.1 Europe Freund's Adjuvant Sales by Country (2019-2024)
  - 7.1.2 Europe Freund's Adjuvant Revenue by Country (2019-2024)
- 7.2 Europe Freund's Adjuvant Sales by Type
- 7.3 Europe Freund's Adjuvant Sales by Application
- 7.4 Germany
- 7.5 France
- 7.6 UK
- 7.7 Italy
- 7.8 Russia

#### **8 MIDDLE EAST & AFRICA**

- 8.1 Middle East & Africa Freund's Adjuvant by Country
  - 8.1.1 Middle East & Africa Freund's Adjuvant Sales by Country (2019-2024)
  - 8.1.2 Middle East & Africa Freund's Adjuvant Revenue by Country (2019-2024)
- 8.2 Middle East & Africa Freund's Adjuvant Sales by Type
- 8.3 Middle East & Africa Freund's Adjuvant Sales by Application



- 8.4 Egypt
- 8.5 South Africa
- 8.6 Israel
- 8.7 Turkey
- 8.8 GCC Countries

## 9 MARKET DRIVERS, CHALLENGES AND TRENDS

- 9.1 Market Drivers & Growth Opportunities
- 9.2 Market Challenges & Risks
- 9.3 Industry Trends

#### 10 MANUFACTURING COST STRUCTURE ANALYSIS

- 10.1 Raw Material and Suppliers
- 10.2 Manufacturing Cost Structure Analysis of Freund's Adjuvant
- 10.3 Manufacturing Process Analysis of Freund's Adjuvant
- 10.4 Industry Chain Structure of Freund's Adjuvant

#### 11 MARKETING, DISTRIBUTORS AND CUSTOMER

- 11.1 Sales Channel
  - 11.1.1 Direct Channels
- 11.1.2 Indirect Channels
- 11.2 Freund's Adjuvant Distributors
- 11.3 Freund's Adjuvant Customer

# 12 WORLD FORECAST REVIEW FOR FREUND'S ADJUVANT BY GEOGRAPHIC REGION

- 12.1 Global Freund's Adjuvant Market Size Forecast by Region
  - 12.1.1 Global Freund's Adjuvant Forecast by Region (2025-2030)
  - 12.1.2 Global Freund's Adjuvant Annual Revenue Forecast by Region (2025-2030)
- 12.2 Americas Forecast by Country
- 12.3 APAC Forecast by Region
- 12.4 Europe Forecast by Country
- 12.5 Middle East & Africa Forecast by Country
- 12.6 Global Freund's Adjuvant Forecast by Type
- 12.7 Global Freund's Adjuvant Forecast by Application



#### 13 KEY PLAYERS ANALYSIS

- 13.1 InvivoGen
  - 13.1.1 InvivoGen Company Information
  - 13.1.2 InvivoGen Freund's Adjuvant Product Portfolios and Specifications
- 13.1.3 InvivoGen Freund's Adjuvant Sales, Revenue, Price and Gross Margin (2019-2024)
  - 13.1.4 InvivoGen Main Business Overview
  - 13.1.5 InvivoGen Latest Developments
- 13.2 Creative Diagnostics
- 13.2.1 Creative Diagnostics Company Information
- 13.2.2 Creative Diagnostics Freund's Adjuvant Product Portfolios and Specifications
- 13.2.3 Creative Diagnostics Freund's Adjuvant Sales, Revenue, Price and Gross Margin (2019-2024)
  - 13.2.4 Creative Diagnostics Main Business Overview
  - 13.2.5 Creative Diagnostics Latest Developments
- 13.3 Merck
  - 13.3.1 Merck Company Information
  - 13.3.2 Merck Freund's Adjuvant Product Portfolios and Specifications
  - 13.3.3 Merck Freund's Adjuvant Sales, Revenue, Price and Gross Margin (2019-2024)
  - 13.3.4 Merck Main Business Overview
  - 13.3.5 Merck Latest Developments
- 13.4 Advanced Biomart
- 13.4.1 Advanced Biomart Company Information
- 13.4.2 Advanced Biomart Freund's Adjuvant Product Portfolios and Specifications
- 13.4.3 Advanced Biomart Freund's Adjuvant Sales, Revenue, Price and Gross Margin (2019-2024)
  - 13.4.4 Advanced Biomart Main Business Overview
  - 13.4.5 Advanced Biomart Latest Developments
- 13.5 Geno Technology
  - 13.5.1 Geno Technology Company Information
  - 13.5.2 Geno Technology Freund's Adjuvant Product Portfolios and Specifications
- 13.5.3 Geno Technology Freund's Adjuvant Sales, Revenue, Price and Gross Margin (2019-2024)
  - 13.5.4 Geno Technology Main Business Overview
  - 13.5.5 Geno Technology Latest Developments
- 13.6 Aviva Systems Biology
- 13.6.1 Aviva Systems Biology Company Information



- 13.6.2 Aviva Systems Biology Freund's Adjuvant Product Portfolios and Specifications
- 13.6.3 Aviva Systems Biology Freund's Adjuvant Sales, Revenue, Price and Gross Margin (2019-2024)
  - 13.6.4 Aviva Systems Biology Main Business Overview
  - 13.6.5 Aviva Systems Biology Latest Developments
- 13.7 Santa Cruz Biotechnology
  - 13.7.1 Santa Cruz Biotechnology Company Information
- 13.7.2 Santa Cruz Biotechnology Freund's Adjuvant Product Portfolios and Specifications
- 13.7.3 Santa Cruz Biotechnology Freund's Adjuvant Sales, Revenue, Price and Gross Margin (2019-2024)
  - 13.7.4 Santa Cruz Biotechnology Main Business Overview
  - 13.7.5 Santa Cruz Biotechnology Latest Developments
- 13.8 Thermo Fisher Scientific
  - 13.8.1 Thermo Fisher Scientific Company Information
- 13.8.2 Thermo Fisher Scientific Freund's Adjuvant Product Portfolios and Specifications
- 13.8.3 Thermo Fisher Scientific Freund's Adjuvant Sales, Revenue, Price and Gross Margin (2019-2024)
  - 13.8.4 Thermo Fisher Scientific Main Business Overview
  - 13.8.5 Thermo Fisher Scientific Latest Developments
- 13.9 MP Biomedicals
  - 13.9.1 MP Biomedicals Company Information
  - 13.9.2 MP Biomedicals Freund's Adjuvant Product Portfolios and Specifications
- 13.9.3 MP Biomedicals Freund's Adjuvant Sales, Revenue, Price and Gross Margin (2019-2024)
  - 13.9.4 MP Biomedicals Main Business Overview
  - 13.9.5 MP Biomedicals Latest Developments
- 13.10 Life Technologies
  - 13.10.1 Life Technologies Company Information
  - 13.10.2 Life Technologies Freund's Adjuvant Product Portfolios and Specifications
- 13.10.3 Life Technologies Freund's Adjuvant Sales, Revenue, Price and Gross Margin (2019-2024)
  - 13.10.4 Life Technologies Main Business Overview
  - 13.10.5 Life Technologies Latest Developments
- 13.11 Pacific Immunology
  - 13.11.1 Pacific Immunology Company Information
  - 13.11.2 Pacific Immunology Freund's Adjuvant Product Portfolios and Specifications
- 13.11.3 Pacific Immunology Freund's Adjuvant Sales, Revenue, Price and Gross



# Margin (2019-2024)

- 13.11.4 Pacific Immunology Main Business Overview
- 13.11.5 Pacific Immunology Latest Developments
- 13.12 Chondrex
- 13.12.1 Chondrex Company Information
- 13.12.2 Chondrex Freund's Adjuvant Product Portfolios and Specifications
- 13.12.3 Chondrex Freund's Adjuvant Sales, Revenue, Price and Gross Margin (2019-2024)
  - 13.12.4 Chondrex Main Business Overview
  - 13.12.5 Chondrex Latest Developments
- 13.13 Abcam
  - 13.13.1 Abcam Company Information
  - 13.13.2 Abcam Freund's Adjuvant Product Portfolios and Specifications
- 13.13.3 Abcam Freund's Adjuvant Sales, Revenue, Price and Gross Margin (2019-2024)
  - 13.13.4 Abcam Main Business Overview
  - 13.13.5 Abcam Latest Developments
- 13.14 Creative Biolabs
  - 13.14.1 Creative Biolabs Company Information
  - 13.14.2 Creative Biolabs Freund's Adjuvant Product Portfolios and Specifications
- 13.14.3 Creative Biolabs Freund's Adjuvant Sales, Revenue, Price and Gross Margin (2019-2024)
  - 13.14.4 Creative Biolabs Main Business Overview
  - 13.14.5 Creative Biolabs Latest Developments
- 13.15 Beyotime
  - 13.15.1 Beyotime Company Information
  - 13.15.2 Beyotime Freund's Adjuvant Product Portfolios and Specifications
- 13.15.3 Beyotime Freund's Adjuvant Sales, Revenue, Price and Gross Margin (2019-2024)
  - 13.15.4 Beyotime Main Business Overview
  - 13.15.5 Beyotime Latest Developments
- 13.16 BD
- 13.16.1 BD Company Information
- 13.16.2 BD Freund's Adjuvant Product Portfolios and Specifications
- 13.16.3 BD Freund's Adjuvant Sales, Revenue, Price and Gross Margin (2019-2024)
- 13.16.4 BD Main Business Overview
- 13.16.5 BD Latest Developments

#### 14 RESEARCH FINDINGS AND CONCLUSION







# **List Of Tables**

#### LIST OF TABLES

- Table 1. Freund's Adjuvant Annual Sales CAGR by Geographic Region (2019, 2023 &
- 2030) & (\$ millions)
- Table 2. Freund's Adjuvant Annual Sales CAGR by Country/Region (2019, 2023 &
- 2030) & (\$ millions)
- Table 3. Major Players of Complete Freund's Adjuvant
- Table 4. Major Players of Incomplete Freund's Adjuvant
- Table 5. Global Freund's Adjuvant Sales by Type (2019-2024) & (Kg)
- Table 6. Global Freund's Adjuvant Sales Market Share by Type (2019-2024)
- Table 7. Global Freund's Adjuvant Revenue by Type (2019-2024) & (\$ million)
- Table 8. Global Freund's Adjuvant Revenue Market Share by Type (2019-2024)
- Table 9. Global Freund's Adjuvant Sale Price by Type (2019-2024) & (K USD/Kg)
- Table 10. Global Freund's Adjuvant Sales by Application (2019-2024) & (Kg)
- Table 11. Global Freund's Adjuvant Sales Market Share by Application (2019-2024)
- Table 12. Global Freund's Adjuvant Revenue by Application (2019-2024)
- Table 13. Global Freund's Adjuvant Revenue Market Share by Application (2019-2024)
- Table 14. Global Freund's Adjuvant Sale Price by Application (2019-2024) & (K USD/Kg)
- Table 15. Global Freund's Adjuvant Sales by Company (2019-2024) & (Kg)
- Table 16. Global Freund's Adjuvant Sales Market Share by Company (2019-2024)
- Table 17. Global Freund's Adjuvant Revenue by Company (2019-2024) (\$ Millions)
- Table 18. Global Freund's Adjuvant Revenue Market Share by Company (2019-2024)
- Table 19. Global Freund's Adjuvant Sale Price by Company (2019-2024) & (K USD/Kg)
- Table 20. Key Manufacturers Freund's Adjuvant Producing Area Distribution and Sales Area
- Table 21. Players Freund's Adjuvant Products Offered
- Table 22. Freund's Adjuvant Concentration Ratio (CR3, CR5 and CR10) & (2019-2024)
- Table 23. New Products and Potential Entrants
- Table 24. Mergers & Acquisitions, Expansion
- Table 25. Global Freund's Adjuvant Sales by Geographic Region (2019-2024) & (Kg)
- Table 26. Global Freund's Adjuvant Sales Market Share Geographic Region (2019-2024)
- Table 27. Global Freund's Adjuvant Revenue by Geographic Region (2019-2024) & (\$ millions)
- Table 28. Global Freund's Adjuvant Revenue Market Share by Geographic Region (2019-2024)



- Table 29. Global Freund's Adjuvant Sales by Country/Region (2019-2024) & (Kg)
- Table 30. Global Freund's Adjuvant Sales Market Share by Country/Region (2019-2024)
- Table 31. Global Freund's Adjuvant Revenue by Country/Region (2019-2024) & (\$ millions)
- Table 32. Global Freund's Adjuvant Revenue Market Share by Country/Region (2019-2024)
- Table 33. Americas Freund's Adjuvant Sales by Country (2019-2024) & (Kg)
- Table 34. Americas Freund's Adjuvant Sales Market Share by Country (2019-2024)
- Table 35. Americas Freund's Adjuvant Revenue by Country (2019-2024) & (\$ Millions)
- Table 36. Americas Freund's Adjuvant Revenue Market Share by Country (2019-2024)
- Table 37. Americas Freund's Adjuvant Sales by Type (2019-2024) & (Kg)
- Table 38. Americas Freund's Adjuvant Sales by Application (2019-2024) & (Kg)
- Table 39. APAC Freund's Adjuvant Sales by Region (2019-2024) & (Kg)
- Table 40. APAC Freund's Adjuvant Sales Market Share by Region (2019-2024)
- Table 41. APAC Freund's Adjuvant Revenue by Region (2019-2024) & (\$ Millions)
- Table 42. APAC Freund's Adjuvant Revenue Market Share by Region (2019-2024)
- Table 43. APAC Freund's Adjuvant Sales by Type (2019-2024) & (Kg)
- Table 44. APAC Freund's Adjuvant Sales by Application (2019-2024) & (Kg)
- Table 45. Europe Freund's Adjuvant Sales by Country (2019-2024) & (Kg)
- Table 46. Europe Freund's Adjuvant Sales Market Share by Country (2019-2024)
- Table 47. Europe Freund's Adjuvant Revenue by Country (2019-2024) & (\$ Millions)
- Table 48. Europe Freund's Adjuvant Revenue Market Share by Country (2019-2024)
- Table 49. Europe Freund's Adjuvant Sales by Type (2019-2024) & (Kg)
- Table 50. Europe Freund's Adjuvant Sales by Application (2019-2024) & (Kg)
- Table 51. Middle East & Africa Freund's Adjuvant Sales by Country (2019-2024) & (Kg)
- Table 52. Middle East & Africa Freund's Adjuvant Sales Market Share by Country (2019-2024)
- Table 53. Middle East & Africa Freund's Adjuvant Revenue by Country (2019-2024) & (\$ Millions)
- Table 54. Middle East & Africa Freund's Adjuvant Revenue Market Share by Country (2019-2024)
- Table 55. Middle East & Africa Freund's Adjuvant Sales by Type (2019-2024) & (Kg)
- Table 56. Middle East & Africa Freund's Adjuvant Sales by Application (2019-2024) & (Kg)
- Table 57. Key Market Drivers & Growth Opportunities of Freund's Adjuvant
- Table 58. Key Market Challenges & Risks of Freund's Adjuvant
- Table 59. Key Industry Trends of Freund's Adjuvant
- Table 60. Freund's Adjuvant Raw Material



- Table 61. Key Suppliers of Raw Materials
- Table 62. Freund's Adjuvant Distributors List
- Table 63. Freund's Adjuvant Customer List
- Table 64. Global Freund's Adjuvant Sales Forecast by Region (2025-2030) & (Kg)
- Table 65. Global Freund's Adjuvant Revenue Forecast by Region (2025-2030) & (\$ millions)
- Table 66. Americas Freund's Adjuvant Sales Forecast by Country (2025-2030) & (Kg)
- Table 67. Americas Freund's Adjuvant Revenue Forecast by Country (2025-2030) & (\$ millions)
- Table 68. APAC Freund's Adjuvant Sales Forecast by Region (2025-2030) & (Kg)
- Table 69. APAC Freund's Adjuvant Revenue Forecast by Region (2025-2030) & (\$ millions)
- Table 70. Europe Freund's Adjuvant Sales Forecast by Country (2025-2030) & (Kg)
- Table 71. Europe Freund's Adjuvant Revenue Forecast by Country (2025-2030) & (\$ millions)
- Table 72. Middle East & Africa Freund's Adjuvant Sales Forecast by Country (2025-2030) & (Kg)
- Table 73. Middle East & Africa Freund's Adjuvant Revenue Forecast by Country (2025-2030) & (\$ millions)
- Table 74. Global Freund's Adjuvant Sales Forecast by Type (2025-2030) & (Kg)
- Table 75. Global Freund's Adjuvant Revenue Forecast by Type (2025-2030) & (\$ Millions)
- Table 76. Global Freund's Adjuvant Sales Forecast by Application (2025-2030) & (Kg)
- Table 77. Global Freund's Adjuvant Revenue Forecast by Application (2025-2030) & (\$ Millions)
- Table 78. InvivoGen Basic Information, Freund's Adjuvant Manufacturing Base, Sales Area and Its Competitors
- Table 79. InvivoGen Freund's Adjuvant Product Portfolios and Specifications
- Table 80. InvivoGen Freund's Adjuvant Sales (Kg), Revenue (\$ Million), Price (K
- USD/Kg) and Gross Margin (2019-2024)
- Table 81. InvivoGen Main Business
- Table 82. InvivoGen Latest Developments
- Table 83. Creative Diagnostics Basic Information, Freund's Adjuvant Manufacturing
- Base, Sales Area and Its Competitors
- Table 84. Creative Diagnostics Freund's Adjuvant Product Portfolios and Specifications
- Table 85. Creative Diagnostics Freund's Adjuvant Sales (Kg), Revenue (\$ Million), Price (K USD/Kg) and Gross Margin (2019-2024)
- Table 86. Creative Diagnostics Main Business
- Table 87. Creative Diagnostics Latest Developments



Table 88. Merck Basic Information, Freund's Adjuvant Manufacturing Base, Sales Area and Its Competitors

Table 89. Merck Freund's Adjuvant Product Portfolios and Specifications

Table 90. Merck Freund's Adjuvant Sales (Kg), Revenue (\$ Million), Price (K USD/Kg) and Gross Margin (2019-2024)

Table 91. Merck Main Business

Table 92. Merck Latest Developments

Table 93. Advanced Biomart Basic Information, Freund's Adjuvant Manufacturing Base, Sales Area and Its Competitors

Table 94. Advanced Biomart Freund's Adjuvant Product Portfolios and Specifications

Table 95. Advanced Biomart Freund's Adjuvant Sales (Kg), Revenue (\$ Million), Price (K USD/Kg) and Gross Margin (2019-2024)

Table 96. Advanced Biomart Main Business

Table 97. Advanced Biomart Latest Developments

Table 98. Geno Technology Basic Information, Freund's Adjuvant Manufacturing Base, Sales Area and Its Competitors

Table 99. Geno Technology Freund's Adjuvant Product Portfolios and Specifications

Table 100. Geno Technology Freund's Adjuvant Sales (Kg), Revenue (\$ Million), Price (K USD/Kg) and Gross Margin (2019-2024)

Table 101. Geno Technology Main Business

Table 102. Geno Technology Latest Developments

Table 103. Aviva Systems Biology Basic Information, Freund's Adjuvant Manufacturing Base, Sales Area and Its Competitors

Table 104. Aviva Systems Biology Freund's Adjuvant Product Portfolios and Specifications

Table 105. Aviva Systems Biology Freund's Adjuvant Sales (Kg), Revenue (\$ Million),

Price (K USD/Kg) and Gross Margin (2019-2024)

Table 106. Aviva Systems Biology Main Business

Table 107. Aviva Systems Biology Latest Developments

Table 108. Santa Cruz Biotechnology Basic Information, Freund's Adjuvant

Manufacturing Base, Sales Area and Its Competitors

Table 109. Santa Cruz Biotechnology Freund's Adjuvant Product Portfolios and Specifications

Table 110. Santa Cruz Biotechnology Freund's Adjuvant Sales (Kg), Revenue (\$

Million), Price (K USD/Kg) and Gross Margin (2019-2024)

Table 111. Santa Cruz Biotechnology Main Business

Table 112. Santa Cruz Biotechnology Latest Developments

Table 113. Thermo Fisher Scientific Basic Information, Freund's Adjuvant

Manufacturing Base, Sales Area and Its Competitors



Table 114. Thermo Fisher Scientific Freund's Adjuvant Product Portfolios and Specifications

Table 115. Thermo Fisher Scientific Freund's Adjuvant Sales (Kg), Revenue (\$ Million),

Price (K USD/Kg) and Gross Margin (2019-2024)

Table 116. Thermo Fisher Scientific Main Business

Table 117. Thermo Fisher Scientific Latest Developments

Table 118. MP Biomedicals Basic Information, Freund's Adjuvant Manufacturing Base,

Sales Area and Its Competitors

Table 119. MP Biomedicals Freund's Adjuvant Product Portfolios and Specifications

Table 120. MP Biomedicals Freund's Adjuvant Sales (Kg), Revenue (\$ Million), Price (K

USD/Kg) and Gross Margin (2019-2024)

Table 121. MP Biomedicals Main Business

Table 122. MP Biomedicals Latest Developments

Table 123. Life Technologies Basic Information, Freund's Adjuvant Manufacturing Base,

Sales Area and Its Competitors

Table 124. Life Technologies Freund's Adjuvant Product Portfolios and Specifications

Table 125. Life Technologies Freund's Adjuvant Sales (Kg), Revenue (\$ Million), Price

(K USD/Kg) and Gross Margin (2019-2024)

Table 126. Life Technologies Main Business

Table 127. Life Technologies Latest Developments

Table 128. Pacific Immunology Basic Information, Freund's Adjuvant Manufacturing

Base, Sales Area and Its Competitors

Table 129. Pacific Immunology Freund's Adjuvant Product Portfolios and Specifications

Table 130. Pacific Immunology Freund's Adjuvant Sales (Kg), Revenue (\$ Million), Price

(K USD/Kg) and Gross Margin (2019-2024)

Table 131. Pacific Immunology Main Business

Table 132. Pacific Immunology Latest Developments

Table 133. Chondrex Basic Information, Freund's Adjuvant Manufacturing Base, Sales

Area and Its Competitors

Table 134. Chondrex Freund's Adjuvant Product Portfolios and Specifications

Table 135. Chondrex Freund's Adjuvant Sales (Kg), Revenue (\$ Million), Price (K

USD/Kg) and Gross Margin (2019-2024)

Table 136. Chondrex Main Business

Table 137. Chondrex Latest Developments

Table 138. Abcam Basic Information, Freund's Adjuvant Manufacturing Base, Sales

Area and Its Competitors

Table 139. Abcam Freund's Adjuvant Product Portfolios and Specifications

Table 140. Abcam Freund's Adjuvant Sales (Kg), Revenue (\$ Million), Price (K USD/Kg)

and Gross Margin (2019-2024)



Table 141. Abcam Main Business

Table 142. Abcam Latest Developments

Table 143. Creative Biolabs Basic Information, Freund's Adjuvant Manufacturing Base,

Sales Area and Its Competitors

Table 144. Creative Biolabs Freund's Adjuvant Product Portfolios and Specifications

Table 145. Creative Biolabs Freund's Adjuvant Sales (Kg), Revenue (\$ Million), Price (K

USD/Kg) and Gross Margin (2019-2024)

Table 146. Creative Biolabs Main Business

Table 147. Creative Biolabs Latest Developments

Table 148. Beyotime Basic Information, Freund's Adjuvant Manufacturing Base, Sales

Area and Its Competitors

Table 149. Beyotime Freund's Adjuvant Product Portfolios and Specifications

Table 150. Beyotime Freund's Adjuvant Sales (Kg), Revenue (\$ Million), Price (K

USD/Kg) and Gross Margin (2019-2024)

Table 151. Beyotime Main Business

Table 152. Beyotime Latest Developments

Table 153. BD Basic Information, Freund's Adjuvant Manufacturing Base, Sales Area

and Its Competitors

Table 154. BD Freund's Adjuvant Product Portfolios and Specifications

Table 155. BD Freund's Adjuvant Sales (Kg), Revenue (\$ Million), Price (K USD/Kg)

and Gross Margin (2019-2024)

Table 156. BD Main Business

Table 157. BD Latest Developments



# **List Of Figures**

#### **LIST OF FIGURES**

- Figure 1. Picture of Freund's Adjuvant
- Figure 2. Freund's Adjuvant Report Years Considered
- Figure 3. Research Objectives
- Figure 4. Research Methodology
- Figure 5. Research Process and Data Source
- Figure 6. Global Freund's Adjuvant Sales Growth Rate 2019-2030 (Kg)
- Figure 7. Global Freund's Adjuvant Revenue Growth Rate 2019-2030 (\$ Millions)
- Figure 8. Freund's Adjuvant Sales by Region (2019, 2023 & 2030) & (\$ Millions)
- Figure 9. Product Picture of Complete Freund's Adjuvant
- Figure 10. Product Picture of Incomplete Freund's Adjuvant
- Figure 11. Global Freund's Adjuvant Sales Market Share by Type in 2023
- Figure 12. Global Freund's Adjuvant Revenue Market Share by Type (2019-2024)
- Figure 13. Freund's Adjuvant Consumed in Research
- Figure 14. Global Freund's Adjuvant Market: Research (2019-2024) & (Kg)
- Figure 15. Freund's Adjuvant Consumed in Medical
- Figure 16. Global Freund's Adjuvant Market: Medical (2019-2024) & (Kg)
- Figure 17. Global Freund's Adjuvant Sales Market Share by Application (2023)
- Figure 18. Global Freund's Adjuvant Revenue Market Share by Application in 2023
- Figure 19. Freund's Adjuvant Sales Market by Company in 2023 (Kg)
- Figure 20. Global Freund's Adjuvant Sales Market Share by Company in 2023
- Figure 21. Freund's Adjuvant Revenue Market by Company in 2023 (\$ Million)
- Figure 22. Global Freund's Adjuvant Revenue Market Share by Company in 2023
- Figure 23. Global Freund's Adjuvant Sales Market Share by Geographic Region (2019-2024)
- Figure 24. Global Freund's Adjuvant Revenue Market Share by Geographic Region in 2023
- Figure 25. Americas Freund's Adjuvant Sales 2019-2024 (Kg)
- Figure 26. Americas Freund's Adjuvant Revenue 2019-2024 (\$ Millions)
- Figure 27. APAC Freund's Adjuvant Sales 2019-2024 (Kg)
- Figure 28. APAC Freund's Adjuvant Revenue 2019-2024 (\$ Millions)
- Figure 29. Europe Freund's Adjuvant Sales 2019-2024 (Kg)
- Figure 30. Europe Freund's Adjuvant Revenue 2019-2024 (\$ Millions)
- Figure 31. Middle East & Africa Freund's Adjuvant Sales 2019-2024 (Kg)
- Figure 32. Middle East & Africa Freund's Adjuvant Revenue 2019-2024 (\$ Millions)
- Figure 33. Americas Freund's Adjuvant Sales Market Share by Country in 2023



- Figure 34. Americas Freund's Adjuvant Revenue Market Share by Country in 2023
- Figure 35. Americas Freund's Adjuvant Sales Market Share by Type (2019-2024)
- Figure 36. Americas Freund's Adjuvant Sales Market Share by Application (2019-2024)
- Figure 37. United States Freund's Adjuvant Revenue Growth 2019-2024 (\$ Millions)
- Figure 38. Canada Freund's Adjuvant Revenue Growth 2019-2024 (\$ Millions)
- Figure 39. Mexico Freund's Adjuvant Revenue Growth 2019-2024 (\$ Millions)
- Figure 40. Brazil Freund's Adjuvant Revenue Growth 2019-2024 (\$ Millions)
- Figure 41. APAC Freund's Adjuvant Sales Market Share by Region in 2023
- Figure 42. APAC Freund's Adjuvant Revenue Market Share by Regions in 2023
- Figure 43. APAC Freund's Adjuvant Sales Market Share by Type (2019-2024)
- Figure 44. APAC Freund's Adjuvant Sales Market Share by Application (2019-2024)
- Figure 45. China Freund's Adjuvant Revenue Growth 2019-2024 (\$ Millions)
- Figure 46. Japan Freund's Adjuvant Revenue Growth 2019-2024 (\$ Millions)
- Figure 47. South Korea Freund's Adjuvant Revenue Growth 2019-2024 (\$ Millions)
- Figure 48. Southeast Asia Freund's Adjuvant Revenue Growth 2019-2024 (\$ Millions)
- Figure 49. India Freund's Adjuvant Revenue Growth 2019-2024 (\$ Millions)
- Figure 50. Australia Freund's Adjuvant Revenue Growth 2019-2024 (\$ Millions)
- Figure 51. China Taiwan Freund's Adjuvant Revenue Growth 2019-2024 (\$ Millions)
- Figure 52. Europe Freund's Adjuvant Sales Market Share by Country in 2023
- Figure 53. Europe Freund's Adjuvant Revenue Market Share by Country in 2023
- Figure 54. Europe Freund's Adjuvant Sales Market Share by Type (2019-2024)
- Figure 55. Europe Freund's Adjuvant Sales Market Share by Application (2019-2024)
- Figure 56. Germany Freund's Adjuvant Revenue Growth 2019-2024 (\$ Millions)
- Figure 57. France Freund's Adjuvant Revenue Growth 2019-2024 (\$ Millions)
- Figure 58. UK Freund's Adjuvant Revenue Growth 2019-2024 (\$ Millions)
- Figure 59. Italy Freund's Adjuvant Revenue Growth 2019-2024 (\$ Millions)
- Figure 60. Russia Freund's Adjuvant Revenue Growth 2019-2024 (\$ Millions)
- Figure 61. Middle East & Africa Freund's Adjuvant Sales Market Share by Country in 2023
- Figure 62. Middle East & Africa Freund's Adjuvant Revenue Market Share by Country in 2023
- Figure 63. Middle East & Africa Freund's Adjuvant Sales Market Share by Type (2019-2024)
- Figure 64. Middle East & Africa Freund's Adjuvant Sales Market Share by Application (2019-2024)
- Figure 65. Egypt Freund's Adjuvant Revenue Growth 2019-2024 (\$ Millions)
- Figure 66. South Africa Freund's Adjuvant Revenue Growth 2019-2024 (\$ Millions)
- Figure 67. Israel Freund's Adjuvant Revenue Growth 2019-2024 (\$ Millions)
- Figure 68. Turkey Freund's Adjuvant Revenue Growth 2019-2024 (\$ Millions)



- Figure 69. GCC Country Freund's Adjuvant Revenue Growth 2019-2024 (\$ Millions)
- Figure 70. Manufacturing Cost Structure Analysis of Freund's Adjuvant in 2023
- Figure 71. Manufacturing Process Analysis of Freund's Adjuvant
- Figure 72. Industry Chain Structure of Freund's Adjuvant
- Figure 73. Channels of Distribution
- Figure 74. Global Freund's Adjuvant Sales Market Forecast by Region (2025-2030)
- Figure 75. Global Freund's Adjuvant Revenue Market Share Forecast by Region (2025-2030)
- Figure 76. Global Freund's Adjuvant Sales Market Share Forecast by Type (2025-2030)
- Figure 77. Global Freund's Adjuvant Revenue Market Share Forecast by Type (2025-2030)
- Figure 78. Global Freund's Adjuvant Sales Market Share Forecast by Application (2025-2030)
- Figure 79. Global Freund's Adjuvant Revenue Market Share Forecast by Application (2025-2030)



### I would like to order

Product name: Global Freund's Adjuvant Market Growth 2024-2030

Product link: https://marketpublishers.com/r/G448F6BDE2C7EN.html

Price: US\$ 3,660.00 (Single User License / Electronic Delivery)

If you want to order Corporate License or Hard Copy, please, contact our Customer

Service:

info@marketpublishers.com

# **Payment**

First name:

To pay by Credit Card (Visa, MasterCard, American Express, PayPal), please, click button on product page <a href="https://marketpublishers.com/r/G448F6BDE2C7EN.html">https://marketpublishers.com/r/G448F6BDE2C7EN.html</a>

To pay by Wire Transfer, please, fill in your contact details in the form below:

Last name:	
Email:	
Company:	
Address:	
City:	
Zip code:	
Country:	
Tel:	
Fax:	
Your message:	
	**All fields are required
	Custumer signature

Please, note that by ordering from marketpublishers.com you are agreeing to our Terms & Conditions at <a href="https://marketpublishers.com/docs/terms.html">https://marketpublishers.com/docs/terms.html</a>

To place an order via fax simply print this form, fill in the information below and fax the completed form to +44 20 7900 3970