

Global Fresh Air Purifier Market Growth 2023-2029

https://marketpublishers.com/r/GE14D78016BFEN.html

Date: August 2023

Pages: 102

Price: US\$ 3,660.00 (Single User License)

ID: GE14D78016BFEN

Abstracts

The report requires updating with new data and is sent in 48 hours after order is placed.

According to our (LP Info Research) latest study, the global Fresh Air Purifier market size was valued at US\$ million in 2022. With growing demand in downstream market and recovery from influence of COVID-19 and the Russia-Ukraine War, the Fresh Air Purifier is forecast to a readjusted size of US\$ million by 2029 with a CAGR of % during review period.

The research report highlights the growth potential of the global Fresh Air Purifier market. With recovery from influence of COVID-19 and the Russia-Ukraine War, Fresh Air Purifier are expected to show stable growth in the future market. However, product differentiation, reducing costs, and supply chain optimization remain crucial for the widespread adoption of Fresh Air Purifier. Market players need to invest in research and development, forge strategic partnerships, and align their offerings with evolving consumer preferences to capitalize on the immense opportunities presented by the Fresh Air Purifier market.

Key Features:

The report on Fresh Air Purifier market reflects various aspects and provide valuable insights into the industry.

Market Size and Growth: The research report provide an overview of the current size and growth of the Fresh Air Purifier market. It may include historical data, market segmentation by Type (e.g., Wall-mounted, Suspended Ceiling), and regional breakdowns.

Market Drivers and Challenges: The report can identify and analyse the factors driving



the growth of the Fresh Air Purifier market, such as government regulations, environmental concerns, technological advancements, and changing consumer preferences. It can also highlight the challenges faced by the industry, including infrastructure limitations, range anxiety, and high upfront costs.

Competitive Landscape: The research report provides analysis of the competitive landscape within the Fresh Air Purifier market. It includes profiles of key players, their market share, strategies, and product offerings. The report can also highlight emerging players and their potential impact on the market.

Technological Developments: The research report can delve into the latest technological developments in the Fresh Air Purifier industry. This include advancements in Fresh Air Purifier technology, Fresh Air Purifier new entrants, Fresh Air Purifier new investment, and other innovations that are shaping the future of Fresh Air Purifier.

Downstream Procumbent Preference: The report can shed light on customer procumbent behaviour and adoption trends in the Fresh Air Purifier market. It includes factors influencing customer ' purchasing decisions, preferences for Fresh Air Purifier product.

Government Policies and Incentives: The research report analyse the impact of government policies and incentives on the Fresh Air Purifier market. This may include an assessment of regulatory frameworks, subsidies, tax incentives, and other measures aimed at promoting Fresh Air Purifier market. The report also evaluates the effectiveness of these policies in driving market growth.

Environmental Impact and Sustainability: The research report assess the environmental impact and sustainability aspects of the Fresh Air Purifier market.

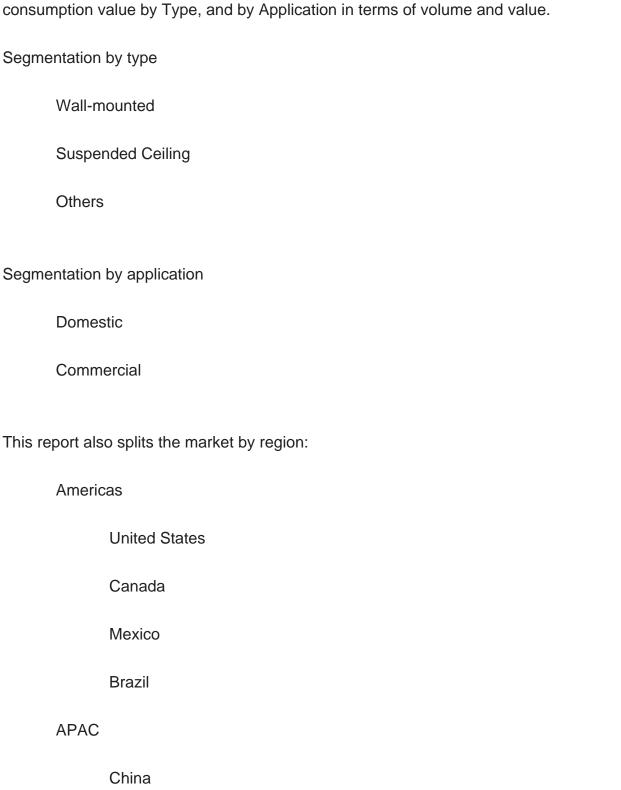
Market Forecasts and Future Outlook: Based on the analysis conducted, the research report provide market forecasts and outlook for the Fresh Air Purifier industry. This includes projections of market size, growth rates, regional trends, and predictions on technological advancements and policy developments.

Recommendations and Opportunities: The report conclude with recommendations for industry stakeholders, policymakers, and investors. It highlights potential opportunities for market players to capitalize on emerging trends, overcome challenges, and contribute to the growth and development of the Fresh Air Purifier market.

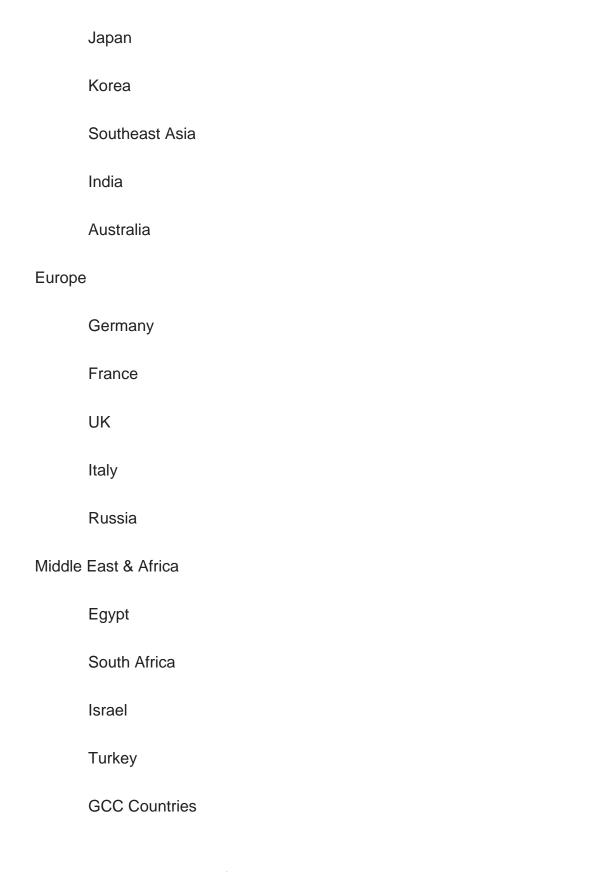


Market Segmentation:

Fresh Air Purifier market is split by Type and by Application. For the period 2018-2029, the growth among segments provides accurate calculations and forecasts for consumption value by Type, and by Application in terms of volume and value.

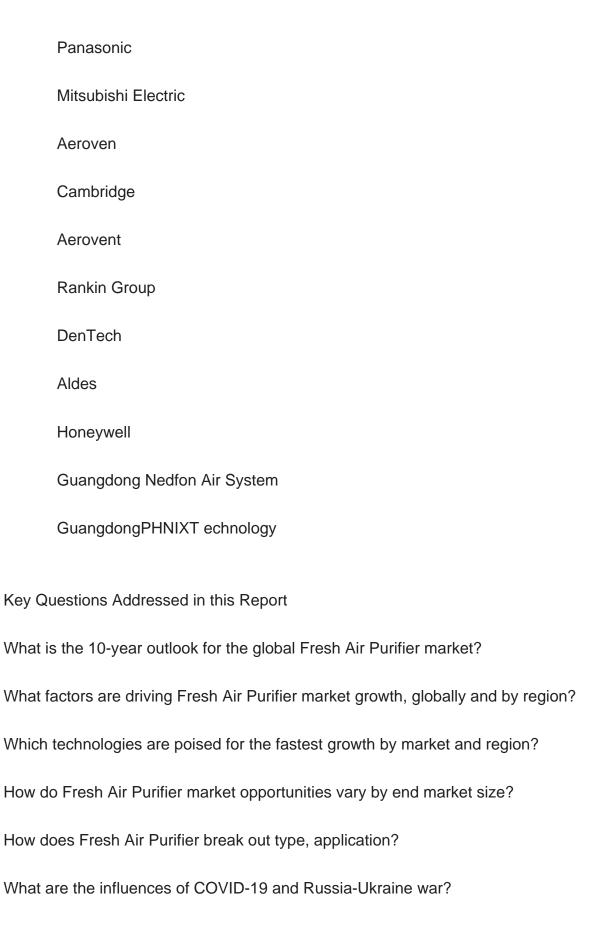






The below companies that are profiled have been selected based on inputs gathered from primary experts and analyzing the company's coverage, product portfolio, its market penetration.







Contents

1 SCOPE OF THE REPORT

- 1.1 Market Introduction
- 1.2 Years Considered
- 1.3 Research Objectives
- 1.4 Market Research Methodology
- 1.5 Research Process and Data Source
- 1.6 Economic Indicators
- 1.7 Currency Considered
- 1.8 Market Estimation Caveats

2 EXECUTIVE SUMMARY

- 2.1 World Market Overview
 - 2.1.1 Global Fresh Air Purifier Annual Sales 2018-2029
- 2.1.2 World Current & Future Analysis for Fresh Air Purifier by Geographic Region, 2018, 2022 & 2029
- 2.1.3 World Current & Future Analysis for Fresh Air Purifier by Country/Region, 2018, 2022 & 2029
- 2.2 Fresh Air Purifier Segment by Type
 - 2.2.1 Wall-mounted
 - 2.2.2 Suspended Ceiling
 - 2.2.3 Others
- 2.3 Fresh Air Purifier Sales by Type
 - 2.3.1 Global Fresh Air Purifier Sales Market Share by Type (2018-2023)
 - 2.3.2 Global Fresh Air Purifier Revenue and Market Share by Type (2018-2023)
 - 2.3.3 Global Fresh Air Purifier Sale Price by Type (2018-2023)
- 2.4 Fresh Air Purifier Segment by Application
 - 2.4.1 Domestic
 - 2.4.2 Commercial
- 2.5 Fresh Air Purifier Sales by Application
 - 2.5.1 Global Fresh Air Purifier Sale Market Share by Application (2018-2023)
 - 2.5.2 Global Fresh Air Purifier Revenue and Market Share by Application (2018-2023)
 - 2.5.3 Global Fresh Air Purifier Sale Price by Application (2018-2023)

3 GLOBAL FRESH AIR PURIFIER BY COMPANY



- 3.1 Global Fresh Air Purifier Breakdown Data by Company
 - 3.1.1 Global Fresh Air Purifier Annual Sales by Company (2018-2023)
- 3.1.2 Global Fresh Air Purifier Sales Market Share by Company (2018-2023)
- 3.2 Global Fresh Air Purifier Annual Revenue by Company (2018-2023)
 - 3.2.1 Global Fresh Air Purifier Revenue by Company (2018-2023)
- 3.2.2 Global Fresh Air Purifier Revenue Market Share by Company (2018-2023)
- 3.3 Global Fresh Air Purifier Sale Price by Company
- 3.4 Key Manufacturers Fresh Air Purifier Producing Area Distribution, Sales Area, Product Type
 - 3.4.1 Key Manufacturers Fresh Air Purifier Product Location Distribution
 - 3.4.2 Players Fresh Air Purifier Products Offered
- 3.5 Market Concentration Rate Analysis
 - 3.5.1 Competition Landscape Analysis
 - 3.5.2 Concentration Ratio (CR3, CR5 and CR10) & (2018-2023)
- 3.6 New Products and Potential Entrants
- 3.7 Mergers & Acquisitions, Expansion

4 WORLD HISTORIC REVIEW FOR FRESH AIR PURIFIER BY GEOGRAPHIC REGION

- 4.1 World Historic Fresh Air Purifier Market Size by Geographic Region (2018-2023)
- 4.1.1 Global Fresh Air Purifier Annual Sales by Geographic Region (2018-2023)
- 4.1.2 Global Fresh Air Purifier Annual Revenue by Geographic Region (2018-2023)
- 4.2 World Historic Fresh Air Purifier Market Size by Country/Region (2018-2023)
 - 4.2.1 Global Fresh Air Purifier Annual Sales by Country/Region (2018-2023)
 - 4.2.2 Global Fresh Air Purifier Annual Revenue by Country/Region (2018-2023)
- 4.3 Americas Fresh Air Purifier Sales Growth
- 4.4 APAC Fresh Air Purifier Sales Growth
- 4.5 Europe Fresh Air Purifier Sales Growth
- 4.6 Middle East & Africa Fresh Air Purifier Sales Growth

5 AMERICAS

- 5.1 Americas Fresh Air Purifier Sales by Country
 - 5.1.1 Americas Fresh Air Purifier Sales by Country (2018-2023)
 - 5.1.2 Americas Fresh Air Purifier Revenue by Country (2018-2023)
- 5.2 Americas Fresh Air Purifier Sales by Type
- 5.3 Americas Fresh Air Purifier Sales by Application
- 5.4 United States



- 5.5 Canada
- 5.6 Mexico
- 5.7 Brazil

6 APAC

- 6.1 APAC Fresh Air Purifier Sales by Region
 - 6.1.1 APAC Fresh Air Purifier Sales by Region (2018-2023)
 - 6.1.2 APAC Fresh Air Purifier Revenue by Region (2018-2023)
- 6.2 APAC Fresh Air Purifier Sales by Type
- 6.3 APAC Fresh Air Purifier Sales by Application
- 6.4 China
- 6.5 Japan
- 6.6 South Korea
- 6.7 Southeast Asia
- 6.8 India
- 6.9 Australia
- 6.10 China Taiwan

7 EUROPE

- 7.1 Europe Fresh Air Purifier by Country
 - 7.1.1 Europe Fresh Air Purifier Sales by Country (2018-2023)
- 7.1.2 Europe Fresh Air Purifier Revenue by Country (2018-2023)
- 7.2 Europe Fresh Air Purifier Sales by Type
- 7.3 Europe Fresh Air Purifier Sales by Application
- 7.4 Germany
- 7.5 France
- 7.6 UK
- 7.7 Italy
- 7.8 Russia

8 MIDDLE EAST & AFRICA

- 8.1 Middle East & Africa Fresh Air Purifier by Country
 - 8.1.1 Middle East & Africa Fresh Air Purifier Sales by Country (2018-2023)
 - 8.1.2 Middle East & Africa Fresh Air Purifier Revenue by Country (2018-2023)
- 8.2 Middle East & Africa Fresh Air Purifier Sales by Type
- 8.3 Middle East & Africa Fresh Air Purifier Sales by Application



- 8.4 Egypt
- 8.5 South Africa
- 8.6 Israel
- 8.7 Turkey
- 8.8 GCC Countries

9 MARKET DRIVERS, CHALLENGES AND TRENDS

- 9.1 Market Drivers & Growth Opportunities
- 9.2 Market Challenges & Risks
- 9.3 Industry Trends

10 MANUFACTURING COST STRUCTURE ANALYSIS

- 10.1 Raw Material and Suppliers
- 10.2 Manufacturing Cost Structure Analysis of Fresh Air Purifier
- 10.3 Manufacturing Process Analysis of Fresh Air Purifier
- 10.4 Industry Chain Structure of Fresh Air Purifier

11 MARKETING, DISTRIBUTORS AND CUSTOMER

- 11.1 Sales Channel
 - 11.1.1 Direct Channels
 - 11.1.2 Indirect Channels
- 11.2 Fresh Air Purifier Distributors
- 11.3 Fresh Air Purifier Customer

12 WORLD FORECAST REVIEW FOR FRESH AIR PURIFIER BY GEOGRAPHIC REGION

- 12.1 Global Fresh Air Purifier Market Size Forecast by Region
 - 12.1.1 Global Fresh Air Purifier Forecast by Region (2024-2029)
 - 12.1.2 Global Fresh Air Purifier Annual Revenue Forecast by Region (2024-2029)
- 12.2 Americas Forecast by Country
- 12.3 APAC Forecast by Region
- 12.4 Europe Forecast by Country
- 12.5 Middle East & Africa Forecast by Country
- 12.6 Global Fresh Air Purifier Forecast by Type
- 12.7 Global Fresh Air Purifier Forecast by Application



13 KEY PLAYERS ANALYSIS

	_						
1	.7	1	Pa	na	00	n	
- 1	.)		Га	110		,, ,,	и.

- 13.1.1 Panasonic Company Information
- 13.1.2 Panasonic Fresh Air Purifier Product Portfolios and Specifications
- 13.1.3 Panasonic Fresh Air Purifier Sales, Revenue, Price and Gross Margin (2018-2023)
 - 13.1.4 Panasonic Main Business Overview
 - 13.1.5 Panasonic Latest Developments

13.2 Mitsubishi Electric

- 13.2.1 Mitsubishi Electric Company Information
- 13.2.2 Mitsubishi Electric Fresh Air Purifier Product Portfolios and Specifications
- 13.2.3 Mitsubishi Electric Fresh Air Purifier Sales, Revenue, Price and Gross Margin (2018-2023)
 - 13.2.4 Mitsubishi Electric Main Business Overview
 - 13.2.5 Mitsubishi Electric Latest Developments

13.3 Aeroven

- 13.3.1 Aeroven Company Information
- 13.3.2 Aeroven Fresh Air Purifier Product Portfolios and Specifications
- 13.3.3 Aeroven Fresh Air Purifier Sales, Revenue, Price and Gross Margin (2018-2023)
 - 13.3.4 Aeroven Main Business Overview
 - 13.3.5 Aeroven Latest Developments
- 13.4 Cambridge
 - 13.4.1 Cambridge Company Information
 - 13.4.2 Cambridge Fresh Air Purifier Product Portfolios and Specifications
- 13.4.3 Cambridge Fresh Air Purifier Sales, Revenue, Price and Gross Margin (2018-2023)
 - 13.4.4 Cambridge Main Business Overview
 - 13.4.5 Cambridge Latest Developments
- 13.5 Aerovent
 - 13.5.1 Aerovent Company Information
 - 13.5.2 Aerovent Fresh Air Purifier Product Portfolios and Specifications
- 13.5.3 Aerovent Fresh Air Purifier Sales, Revenue, Price and Gross Margin (2018-2023)
 - 13.5.4 Aerovent Main Business Overview
 - 13.5.5 Aerovent Latest Developments
- 13.6 Rankin Group



- 13.6.1 Rankin Group Company Information
- 13.6.2 Rankin Group Fresh Air Purifier Product Portfolios and Specifications
- 13.6.3 Rankin Group Fresh Air Purifier Sales, Revenue, Price and Gross Margin (2018-2023)
 - 13.6.4 Rankin Group Main Business Overview
 - 13.6.5 Rankin Group Latest Developments
- 13.7 DenTech
 - 13.7.1 DenTech Company Information
 - 13.7.2 DenTech Fresh Air Purifier Product Portfolios and Specifications
- 13.7.3 DenTech Fresh Air Purifier Sales, Revenue, Price and Gross Margin (2018-2023)
 - 13.7.4 DenTech Main Business Overview
- 13.7.5 DenTech Latest Developments
- 13.8 Aldes
 - 13.8.1 Aldes Company Information
 - 13.8.2 Aldes Fresh Air Purifier Product Portfolios and Specifications
 - 13.8.3 Aldes Fresh Air Purifier Sales, Revenue, Price and Gross Margin (2018-2023)
 - 13.8.4 Aldes Main Business Overview
- 13.8.5 Aldes Latest Developments
- 13.9 Honeywell
 - 13.9.1 Honeywell Company Information
 - 13.9.2 Honeywell Fresh Air Purifier Product Portfolios and Specifications
- 13.9.3 Honeywell Fresh Air Purifier Sales, Revenue, Price and Gross Margin (2018-2023)
 - 13.9.4 Honeywell Main Business Overview
 - 13.9.5 Honeywell Latest Developments
- 13.10 Guangdong Nedfon Air System
 - 13.10.1 Guangdong Nedfon Air System Company Information
- 13.10.2 Guangdong Nedfon Air System Fresh Air Purifier Product Portfolios and Specifications
- 13.10.3 Guangdong Nedfon Air System Fresh Air Purifier Sales, Revenue, Price and Gross Margin (2018-2023)
 - 13.10.4 Guangdong Nedfon Air System Main Business Overview
 - 13.10.5 Guangdong Nedfon Air System Latest Developments
- 13.11 GuangdongPHNIXT echnology
 - 13.11.1 GuangdongPHNIXT echnology Company Information
- 13.11.2 GuangdongPHNIXT echnology Fresh Air Purifier Product Portfolios and Specifications
 - 13.11.3 GuangdongPHNIXT echnology Fresh Air Purifier Sales, Revenue, Price and



Gross Margin (2018-2023)

13.11.4 GuangdongPHNIXT echnology Main Business Overview

13.11.5 GuangdongPHNIXT echnology Latest Developments

14 RESEARCH FINDINGS AND CONCLUSION



List Of Tables

LIST OF TABLES

- Table 1. Fresh Air Purifier Annual Sales CAGR by Geographic Region (2018, 2022 & 2022) 8 (\$\text{\$\pi}\$ \size 1000) 8 (\$\text{\$\pi}\$
- 2029) & (\$ millions)
- Table 2. Fresh Air Purifier Annual Sales CAGR by Country/Region (2018, 2022 & 2029) & (\$ millions)
- Table 3. Major Players of Wall-mounted
- Table 4. Major Players of Suspended Ceiling
- Table 5. Major Players of Others
- Table 6. Global Fresh Air Purifier Sales by Type (2018-2023) & (K Units)
- Table 7. Global Fresh Air Purifier Sales Market Share by Type (2018-2023)
- Table 8. Global Fresh Air Purifier Revenue by Type (2018-2023) & (\$ million)
- Table 9. Global Fresh Air Purifier Revenue Market Share by Type (2018-2023)
- Table 10. Global Fresh Air Purifier Sale Price by Type (2018-2023) & (US\$/Unit)
- Table 11. Global Fresh Air Purifier Sales by Application (2018-2023) & (K Units)
- Table 12. Global Fresh Air Purifier Sales Market Share by Application (2018-2023)
- Table 13. Global Fresh Air Purifier Revenue by Application (2018-2023)
- Table 14. Global Fresh Air Purifier Revenue Market Share by Application (2018-2023)
- Table 15. Global Fresh Air Purifier Sale Price by Application (2018-2023) & (US\$/Unit)
- Table 16. Global Fresh Air Purifier Sales by Company (2018-2023) & (K Units)
- Table 17. Global Fresh Air Purifier Sales Market Share by Company (2018-2023)
- Table 18. Global Fresh Air Purifier Revenue by Company (2018-2023) (\$ Millions)
- Table 19. Global Fresh Air Purifier Revenue Market Share by Company (2018-2023)
- Table 20. Global Fresh Air Purifier Sale Price by Company (2018-2023) & (US\$/Unit)
- Table 21. Key Manufacturers Fresh Air Purifier Producing Area Distribution and Sales Area
- Table 22. Players Fresh Air Purifier Products Offered
- Table 23. Fresh Air Purifier Concentration Ratio (CR3, CR5 and CR10) & (2018-2023)
- Table 24. New Products and Potential Entrants
- Table 25. Mergers & Acquisitions, Expansion
- Table 26. Global Fresh Air Purifier Sales by Geographic Region (2018-2023) & (K Units)
- Table 27. Global Fresh Air Purifier Sales Market Share Geographic Region (2018-2023)
- Table 28. Global Fresh Air Purifier Revenue by Geographic Region (2018-2023) & (\$ millions)
- Table 29. Global Fresh Air Purifier Revenue Market Share by Geographic Region (2018-2023)
- Table 30. Global Fresh Air Purifier Sales by Country/Region (2018-2023) & (K Units)



- Table 31. Global Fresh Air Purifier Sales Market Share by Country/Region (2018-2023)
- Table 32. Global Fresh Air Purifier Revenue by Country/Region (2018-2023) & (\$ millions)
- Table 33. Global Fresh Air Purifier Revenue Market Share by Country/Region (2018-2023)
- Table 34. Americas Fresh Air Purifier Sales by Country (2018-2023) & (K Units)
- Table 35. Americas Fresh Air Purifier Sales Market Share by Country (2018-2023)
- Table 36. Americas Fresh Air Purifier Revenue by Country (2018-2023) & (\$ Millions)
- Table 37. Americas Fresh Air Purifier Revenue Market Share by Country (2018-2023)
- Table 38. Americas Fresh Air Purifier Sales by Type (2018-2023) & (K Units)
- Table 39. Americas Fresh Air Purifier Sales by Application (2018-2023) & (K Units)
- Table 40. APAC Fresh Air Purifier Sales by Region (2018-2023) & (K Units)
- Table 41. APAC Fresh Air Purifier Sales Market Share by Region (2018-2023)
- Table 42. APAC Fresh Air Purifier Revenue by Region (2018-2023) & (\$ Millions)
- Table 43. APAC Fresh Air Purifier Revenue Market Share by Region (2018-2023)
- Table 44. APAC Fresh Air Purifier Sales by Type (2018-2023) & (K Units)
- Table 45. APAC Fresh Air Purifier Sales by Application (2018-2023) & (K Units)
- Table 46. Europe Fresh Air Purifier Sales by Country (2018-2023) & (K Units)
- Table 47. Europe Fresh Air Purifier Sales Market Share by Country (2018-2023)
- Table 48. Europe Fresh Air Purifier Revenue by Country (2018-2023) & (\$ Millions)
- Table 49. Europe Fresh Air Purifier Revenue Market Share by Country (2018-2023)
- Table 50. Europe Fresh Air Purifier Sales by Type (2018-2023) & (K Units)
- Table 51. Europe Fresh Air Purifier Sales by Application (2018-2023) & (K Units)
- Table 52. Middle East & Africa Fresh Air Purifier Sales by Country (2018-2023) & (K Units)
- Table 53. Middle East & Africa Fresh Air Purifier Sales Market Share by Country (2018-2023)
- Table 54. Middle East & Africa Fresh Air Purifier Revenue by Country (2018-2023) & (\$ Millions)
- Table 55. Middle East & Africa Fresh Air Purifier Revenue Market Share by Country (2018-2023)
- Table 56. Middle East & Africa Fresh Air Purifier Sales by Type (2018-2023) & (K Units)
- Table 57. Middle East & Africa Fresh Air Purifier Sales by Application (2018-2023) & (K Units)
- Table 58. Key Market Drivers & Growth Opportunities of Fresh Air Purifier
- Table 59. Key Market Challenges & Risks of Fresh Air Purifier
- Table 60. Key Industry Trends of Fresh Air Purifier
- Table 61. Fresh Air Purifier Raw Material
- Table 62. Key Suppliers of Raw Materials



- Table 63. Fresh Air Purifier Distributors List
- Table 64. Fresh Air Purifier Customer List
- Table 65. Global Fresh Air Purifier Sales Forecast by Region (2024-2029) & (K Units)
- Table 66. Global Fresh Air Purifier Revenue Forecast by Region (2024-2029) & (\$ millions)
- Table 67. Americas Fresh Air Purifier Sales Forecast by Country (2024-2029) & (K Units)
- Table 68. Americas Fresh Air Purifier Revenue Forecast by Country (2024-2029) & (\$ millions)
- Table 69. APAC Fresh Air Purifier Sales Forecast by Region (2024-2029) & (K Units)
- Table 70. APAC Fresh Air Purifier Revenue Forecast by Region (2024-2029) & (\$ millions)
- Table 71. Europe Fresh Air Purifier Sales Forecast by Country (2024-2029) & (K Units)
- Table 72. Europe Fresh Air Purifier Revenue Forecast by Country (2024-2029) & (\$ millions)
- Table 73. Middle East & Africa Fresh Air Purifier Sales Forecast by Country (2024-2029) & (K Units)
- Table 74. Middle East & Africa Fresh Air Purifier Revenue Forecast by Country (2024-2029) & (\$ millions)
- Table 75. Global Fresh Air Purifier Sales Forecast by Type (2024-2029) & (K Units)
- Table 76. Global Fresh Air Purifier Revenue Forecast by Type (2024-2029) & (\$ Millions)
- Table 77. Global Fresh Air Purifier Sales Forecast by Application (2024-2029) & (K Units)
- Table 78. Global Fresh Air Purifier Revenue Forecast by Application (2024-2029) & (\$ Millions)
- Table 79. Panasonic Basic Information, Fresh Air Purifier Manufacturing Base, Sales Area and Its Competitors
- Table 80. Panasonic Fresh Air Purifier Product Portfolios and Specifications
- Table 81. Panasonic Fresh Air Purifier Sales (K Units), Revenue (\$ Million), Price (US\$/Unit) and Gross Margin (2018-2023)
- Table 82. Panasonic Main Business
- Table 83. Panasonic Latest Developments
- Table 84. Mitsubishi Electric Basic Information, Fresh Air Purifier Manufacturing Base, Sales Area and Its Competitors
- Table 85. Mitsubishi Electric Fresh Air Purifier Product Portfolios and Specifications
- Table 86. Mitsubishi Electric Fresh Air Purifier Sales (K Units), Revenue (\$ Million),
- Price (US\$/Unit) and Gross Margin (2018-2023)
- Table 87. Mitsubishi Electric Main Business



Table 88. Mitsubishi Electric Latest Developments

Table 89. Aeroven Basic Information, Fresh Air Purifier Manufacturing Base, Sales Area and Its Competitors

Table 90. Aeroven Fresh Air Purifier Product Portfolios and Specifications

Table 91. Aeroven Fresh Air Purifier Sales (K Units), Revenue (\$ Million), Price (US\$/Unit) and Gross Margin (2018-2023)

Table 92. Aeroven Main Business

Table 93. Aeroven Latest Developments

Table 94. Cambridge Basic Information, Fresh Air Purifier Manufacturing Base, Sales Area and Its Competitors

Table 95. Cambridge Fresh Air Purifier Product Portfolios and Specifications

Table 96. Cambridge Fresh Air Purifier Sales (K Units), Revenue (\$ Million), Price (US\$/Unit) and Gross Margin (2018-2023)

Table 97. Cambridge Main Business

Table 98. Cambridge Latest Developments

Table 99. Aerovent Basic Information, Fresh Air Purifier Manufacturing Base, Sales Area and Its Competitors

Table 100. Aerovent Fresh Air Purifier Product Portfolios and Specifications

Table 101. Aerovent Fresh Air Purifier Sales (K Units), Revenue (\$ Million), Price (US\$/Unit) and Gross Margin (2018-2023)

Table 102. Aerovent Main Business

Table 103. Aerovent Latest Developments

Table 104. Rankin Group Basic Information, Fresh Air Purifier Manufacturing Base,

Sales Area and Its Competitors

Table 105. Rankin Group Fresh Air Purifier Product Portfolios and Specifications

Table 106. Rankin Group Fresh Air Purifier Sales (K Units), Revenue (\$ Million), Price (US\$/Unit) and Gross Margin (2018-2023)

Table 107. Rankin Group Main Business

Table 108. Rankin Group Latest Developments

Table 109. DenTech Basic Information, Fresh Air Purifier Manufacturing Base, Sales Area and Its Competitors

Table 110. DenTech Fresh Air Purifier Product Portfolios and Specifications

Table 111. DenTech Fresh Air Purifier Sales (K Units), Revenue (\$ Million), Price (US\$/Unit) and Gross Margin (2018-2023)

Table 112. DenTech Main Business

Table 113. DenTech Latest Developments

Table 114. Aldes Basic Information, Fresh Air Purifier Manufacturing Base, Sales Area and Its Competitors

Table 115. Aldes Fresh Air Purifier Product Portfolios and Specifications



Table 116. Aldes Fresh Air Purifier Sales (K Units), Revenue (\$ Million), Price (US\$/Unit) and Gross Margin (2018-2023)

Table 117. Aldes Main Business

Table 118. Aldes Latest Developments

Table 119. Honeywell Basic Information, Fresh Air Purifier Manufacturing Base, Sales Area and Its Competitors

Table 120. Honeywell Fresh Air Purifier Product Portfolios and Specifications

Table 121. Honeywell Fresh Air Purifier Sales (K Units), Revenue (\$ Million), Price (US\$/Unit) and Gross Margin (2018-2023)

Table 122. Honeywell Main Business

Table 123. Honeywell Latest Developments

Table 124. Guangdong Nedfon Air System Basic Information, Fresh Air Purifier Manufacturing Base, Sales Area and Its Competitors

Table 125. Guangdong Nedfon Air System Fresh Air Purifier Product Portfolios and Specifications

Table 126. Guangdong Nedfon Air System Fresh Air Purifier Sales (K Units), Revenue (\$ Million), Price (US\$/Unit) and Gross Margin (2018-2023)

Table 127. Guangdong Nedfon Air System Main Business

Table 128. Guangdong Nedfon Air System Latest Developments

Table 129. GuangdongPHNIXT echnology Basic Information, Fresh Air Purifier Manufacturing Base, Sales Area and Its Competitors

Table 130. GuangdongPHNIXT echnology Fresh Air Purifier Product Portfolios and Specifications

Table 131. GuangdongPHNIXT echnology Fresh Air Purifier Sales (K Units), Revenue (\$ Million), Price (US\$/Unit) and Gross Margin (2018-2023)

Table 132. GuangdongPHNIXT echnology Main Business

Table 133. GuangdongPHNIXT echnology Latest Developments



List Of Figures

LIST OF FIGURES

- Figure 1. Picture of Fresh Air Purifier
- Figure 2. Fresh Air Purifier Report Years Considered
- Figure 3. Research Objectives
- Figure 4. Research Methodology
- Figure 5. Research Process and Data Source
- Figure 6. Global Fresh Air Purifier Sales Growth Rate 2018-2029 (K Units)
- Figure 7. Global Fresh Air Purifier Revenue Growth Rate 2018-2029 (\$ Millions)
- Figure 8. Fresh Air Purifier Sales by Region (2018, 2022 & 2029) & (\$ Millions)
- Figure 9. Product Picture of Wall-mounted
- Figure 10. Product Picture of Suspended Ceiling
- Figure 11. Product Picture of Others
- Figure 12. Global Fresh Air Purifier Sales Market Share by Type in 2022
- Figure 13. Global Fresh Air Purifier Revenue Market Share by Type (2018-2023)
- Figure 14. Fresh Air Purifier Consumed in Domestic
- Figure 15. Global Fresh Air Purifier Market: Domestic (2018-2023) & (K Units)
- Figure 16. Fresh Air Purifier Consumed in Commercial
- Figure 17. Global Fresh Air Purifier Market: Commercial (2018-2023) & (K Units)
- Figure 18. Global Fresh Air Purifier Sales Market Share by Application (2022)
- Figure 19. Global Fresh Air Purifier Revenue Market Share by Application in 2022
- Figure 20. Fresh Air Purifier Sales Market by Company in 2022 (K Units)
- Figure 21. Global Fresh Air Purifier Sales Market Share by Company in 2022
- Figure 22. Fresh Air Purifier Revenue Market by Company in 2022 (\$ Million)
- Figure 23. Global Fresh Air Purifier Revenue Market Share by Company in 2022
- Figure 24. Global Fresh Air Purifier Sales Market Share by Geographic Region (2018-2023)
- Figure 25. Global Fresh Air Purifier Revenue Market Share by Geographic Region in 2022
- Figure 26. Americas Fresh Air Purifier Sales 2018-2023 (K Units)
- Figure 27. Americas Fresh Air Purifier Revenue 2018-2023 (\$ Millions)
- Figure 28. APAC Fresh Air Purifier Sales 2018-2023 (K Units)
- Figure 29. APAC Fresh Air Purifier Revenue 2018-2023 (\$ Millions)
- Figure 30. Europe Fresh Air Purifier Sales 2018-2023 (K Units)
- Figure 31. Europe Fresh Air Purifier Revenue 2018-2023 (\$ Millions)
- Figure 32. Middle East & Africa Fresh Air Purifier Sales 2018-2023 (K Units)
- Figure 33. Middle East & Africa Fresh Air Purifier Revenue 2018-2023 (\$ Millions)



- Figure 34. Americas Fresh Air Purifier Sales Market Share by Country in 2022
- Figure 35. Americas Fresh Air Purifier Revenue Market Share by Country in 2022
- Figure 36. Americas Fresh Air Purifier Sales Market Share by Type (2018-2023)
- Figure 37. Americas Fresh Air Purifier Sales Market Share by Application (2018-2023)
- Figure 38. United States Fresh Air Purifier Revenue Growth 2018-2023 (\$ Millions)
- Figure 39. Canada Fresh Air Purifier Revenue Growth 2018-2023 (\$ Millions)
- Figure 40. Mexico Fresh Air Purifier Revenue Growth 2018-2023 (\$ Millions)
- Figure 41. Brazil Fresh Air Purifier Revenue Growth 2018-2023 (\$ Millions)
- Figure 42. APAC Fresh Air Purifier Sales Market Share by Region in 2022
- Figure 43. APAC Fresh Air Purifier Revenue Market Share by Regions in 2022
- Figure 44. APAC Fresh Air Purifier Sales Market Share by Type (2018-2023)
- Figure 45. APAC Fresh Air Purifier Sales Market Share by Application (2018-2023)
- Figure 46. China Fresh Air Purifier Revenue Growth 2018-2023 (\$ Millions)
- Figure 47. Japan Fresh Air Purifier Revenue Growth 2018-2023 (\$ Millions)
- Figure 48. South Korea Fresh Air Purifier Revenue Growth 2018-2023 (\$ Millions)
- Figure 49. Southeast Asia Fresh Air Purifier Revenue Growth 2018-2023 (\$ Millions)
- Figure 50. India Fresh Air Purifier Revenue Growth 2018-2023 (\$ Millions)
- Figure 51. Australia Fresh Air Purifier Revenue Growth 2018-2023 (\$ Millions)
- Figure 52. China Taiwan Fresh Air Purifier Revenue Growth 2018-2023 (\$ Millions)
- Figure 53. Europe Fresh Air Purifier Sales Market Share by Country in 2022
- Figure 54. Europe Fresh Air Purifier Revenue Market Share by Country in 2022
- Figure 55. Europe Fresh Air Purifier Sales Market Share by Type (2018-2023)
- Figure 56. Europe Fresh Air Purifier Sales Market Share by Application (2018-2023)
- Figure 57. Germany Fresh Air Purifier Revenue Growth 2018-2023 (\$ Millions)
- Figure 58. France Fresh Air Purifier Revenue Growth 2018-2023 (\$ Millions)
- Figure 59. UK Fresh Air Purifier Revenue Growth 2018-2023 (\$ Millions)
- Figure 60. Italy Fresh Air Purifier Revenue Growth 2018-2023 (\$ Millions)
- Figure 61. Russia Fresh Air Purifier Revenue Growth 2018-2023 (\$ Millions)
- Figure 62. Middle East & Africa Fresh Air Purifier Sales Market Share by Country in 2022
- Figure 63. Middle East & Africa Fresh Air Purifier Revenue Market Share by Country in 2022
- Figure 64. Middle East & Africa Fresh Air Purifier Sales Market Share by Type (2018-2023)
- Figure 65. Middle East & Africa Fresh Air Purifier Sales Market Share by Application (2018-2023)
- Figure 66. Egypt Fresh Air Purifier Revenue Growth 2018-2023 (\$ Millions)
- Figure 67. South Africa Fresh Air Purifier Revenue Growth 2018-2023 (\$ Millions)
- Figure 68. Israel Fresh Air Purifier Revenue Growth 2018-2023 (\$ Millions)



- Figure 69. Turkey Fresh Air Purifier Revenue Growth 2018-2023 (\$ Millions)
- Figure 70. GCC Country Fresh Air Purifier Revenue Growth 2018-2023 (\$ Millions)
- Figure 71. Manufacturing Cost Structure Analysis of Fresh Air Purifier in 2022
- Figure 72. Manufacturing Process Analysis of Fresh Air Purifier
- Figure 73. Industry Chain Structure of Fresh Air Purifier
- Figure 74. Channels of Distribution
- Figure 75. Global Fresh Air Purifier Sales Market Forecast by Region (2024-2029)
- Figure 76. Global Fresh Air Purifier Revenue Market Share Forecast by Region (2024-2029)
- Figure 77. Global Fresh Air Purifier Sales Market Share Forecast by Type (2024-2029)
- Figure 78. Global Fresh Air Purifier Revenue Market Share Forecast by Type (2024-2029)
- Figure 79. Global Fresh Air Purifier Sales Market Share Forecast by Application (2024-2029)
- Figure 80. Global Fresh Air Purifier Revenue Market Share Forecast by Application (2024-2029)



I would like to order

Product name: Global Fresh Air Purifier Market Growth 2023-2029

Product link: https://marketpublishers.com/r/GE14D78016BFEN.html

Price: US\$ 3,660.00 (Single User License / Electronic Delivery)

If you want to order Corporate License or Hard Copy, please, contact our Customer

Service:

info@marketpublishers.com

Payment

First name:

To pay by Credit Card (Visa, MasterCard, American Express, PayPal), please, click button on product page https://marketpublishers.com/r/GE14D78016BFEN.html

To pay by Wire Transfer, please, fill in your contact details in the form below:

Last name:					
Email:					
Company:					
Address:					
City:					
Zip code:					
Country:					
Tel:					
Fax:					
Your message:					
	**All fields are required				
	Custumer signature				

Please, note that by ordering from marketpublishers.com you are agreeing to our Terms & Conditions at https://marketpublishers.com/docs/terms.html

To place an order via fax simply print this form, fill in the information below and fax the completed form to +44 20 7900 3970